INE SITES FOR MOVIE BUFFS MAY 1998 Jular Electro **AM Receiver** A Beginner's Guide to *Improvements* Radio Propagati Discover the basic principles of RF propagation and see how you can use this information as a ham or SWL **Build this** Portable CD Amp Construct this amplifier and use your portable CD player to fill the patio, backyard, or any room with your favorite music Gizmo Goes to Vegas! A look at hot new products and technologies unveiled at the 1998 International **Consumer Electronics Show** \$4.50 U.S. Plus: \$4.99 CAN. National Electronics **Technician's Day** #BXBDCCH CAR-RT SORT ** CO17 #98178ADE822SZ005# FE899 P32 How Many Volts to Light a Jube? LOWELL ANDERSON

150

98178-4941

8225 S 128TH ST

• The Quad Loop Revisited

Microcontrollers II

Better Designs - Faster

With the Personal Design Solution


The Design Solution Includes: Electronics Workbench Personal Edition + EWB Layout



Electronics Workbench Layout

Full-featured schematic capture and SPICE 3F circuit simulation!


The world's best selling circuit design software. With analog, digital and mixed A/D SPICE simulation, a full suite of analyses and over 4000 devices. Imports netlists. Seamlessly integrated with EWB Layout or exports to other popular PCB programs. Still the standard for power and ease of use. Still the same effective price.



\$299 Version 5

Power-packed PCB layout with autorouting and real-time DRC!

EWB Layout is a powerful board layout package for producing high-quality, multi-layer printed circuit boards. Offering tight integration with our schematic capture program, you can incorporate board layout and design and quickly bring well-designed boards to production.



\$299 Version 5

HIGH-END FEATURES

III TI LITE I LATERILE
TRUE MIXED ANALOG/DIGITAL
FULLY INTERACTIVE SIMULATION
PRO SCHEMATIC EDITOR
HIERARCHICAL CIRCUITS
VIRTUAL INSTRUMENTS
ON-SCREEN GRAPHS
ANALOG AND DIGITAL MODELS
FREE TECHNICAL SUPPORT
DC OPERATING POINT
AC FREQUENCY
TRANSIENT
FOURIER
NOISE
DISTORTION

YES YES YES YES YES YES OVER 4,000 YES YES YES YES YES YES YES YES
YES

POWER-PACKED FEATURES

I OWER I AGRED I LAIORES	
AUTOROUTING	YES
REROUTE WHILE MOVE	YES
LAYERS	32 ROUTING LAYERS
BOARD SIZE	50" X 50"
LIBRARY SHAPES	OVER 3,500
BLIND AND BURIED VIAS	YES
EXTENSIVE OUTPUT	YES
SELECTIVE NET HIGHLIGHTING	YES
USER DEFINED PADS	YES
REAL TIME DESIGN RULE CHECK	YES
DENSITY HISTOGRAMS	YES
FREE TECHNICAL SUPPORT	YES
THE TECHNICAL CONTORY	120

30-DAY MONEY-BACK GUARANTEE Join over 85,000 customers and find out why more circuit designers by Electronics Workbench than any other circuit design tool.

CALL FOR INFORMATION AND PRICING ON OUR PROFESSIONAL EDITION.

ELECTRONICS WORKBENCH Personal Edition \$299.00

EWB LAYOUT Personal Edition

\$299.00

BUY BOTH AND SAVE

PERSONAL DESIGN SOLUTION

\$598.00 \$548.00

CALL 800-263-5552

For a free demo, visit our website at http://www.interactiv.com

INTERACTIVE IMAGE TECHNOLOGIES LTD., 908 Niagara Falls Boulevard, #068, North Tonawanda, New York 14120-2060 / Telephone 416-977-5550.

TRADEMARKS ARE PROPERTY OF THEIR RESPECTIVE HOLDERS. OFFER IS IN U.S. DOLLARS AND VALID ONLY IN THE UNITED STATES AND CANADA. ALL ORDERS SUBJECT TO \$15 SHIPPING AND HANDLING CHARGE

Fax: 416-977-1818 E-mail:ewb@interactiv.com CompuServe: 71333,3435 / BBS:416-977-3540



May 1998, Popular Electronics

Popular Electronics

COVER STORY

21 A Beginner's Guide to Radio Propagation

This article presents some of the basic principles of RF propagation and gives some pointers on how you can use this information as a radio amateur or SWL—Karl T. Thurber, W8FX

CONSTRUCTION

39 Build this Portable CD Amp

With nothing more than a pair of low-wattage speakers and this little amplifier, you can use your portable CD player to fill your patio, backyard, or any room in your home with your favorite music—Homer L. Davidson

FEATURES

33 National Electronics Technician's Day

Join the ranks of the electronics professionals

PRODUCT REVIEWS


8 Gizmo

Gizmo goes to Vegas!—A look at the hot new products and technologies shown at the 1998 International Consumer Electronics Show

MAY 1998

Vol. 15, No. 5





Page **21**



Page 39



Page 8

POPULAR ELECTRONICS (ISSN 1042-170-XI Published monthly by Gernsbock Publications, Inc. 500 BI-County Boulevard. Farmingdale, NY 11735 Periodicals postage paid at farmingdale. NY and at additional mailing offices. One-year, twelve issues, subscription rate U.S. and possessions \$2195, Canada \$28.84 (includes G.S.T. Canadian Goods and Services Tax Registration No. R125166280), all other countries \$29.45, Subscription orders payable in U.S. funds only. International Pastal Money Order or check drawn on a U.S. bank U.S. single copy price \$4.50. Capyright 1998 by Gernsback Publications, Inc. All rights reserved. Honds on Electronics and Gizmo trademarks are registered in U.S. and Canada by Gernsback Publications, Inc. Popular Electronics trademark is registered in U.S. and Canada by Electronics Technology Taday, Inc. and is licensed to Gernsback Publications, Inc. Printed in U.S.A.

Postmaster: Please send address changes to Popular Electronics Subscription Dept. P.O. Box 338, Mount Marris, E. 61054-9932

A stamped self-addressed envelope must accompany all submitted manuscripts and/ar artwork or photographs if their return is desired should they be rejected. We disclaim any responsibility for the loss or damage of manuscripts and/ar artwork or photographs while in our possession or otherwise.

As a service to readers, Popular Electronics publishes available plans or information relating to newsworthy products, techniques, and scientific and technological developments. Because of possible variances in the quality and condition of materials and workmanship used by readers. Popular Electronics disclaims any responsibility for the safe and proper functioning of reader-built projects based upon or from plans or information published in this magazine.

COLUMNS

43 Computer Bits

Microcontrollers II—Jeff Holtzman

44 Multimedia Watch

A DVD ROM Kit, a Wireless PC, and New Software —Marc Spiwak

47 Net Watch

Sites for Movie Buffs—Konstantinos Karagiannis

49 Ham Radio

The Quad Loop Revisited—Joseph J. Carr

52 Circuit Circus

AM Receiver Improvements—Charles D. Rakes

55 Think Tank

Something for Everyone—Alex Bie

59 Scanner Scene

Base-Station Trunking Scanner—Marc Saxon

60 DX Listening

Shortwave Newscasts—Don Jensen

62 Antique Radio

How Many Volts to Light a Tube?—Marc Ellis

DEPARTMENTS

4 Editorial	
-------------	--

6 Letters

36 Electronics Library

37 New Products

65 Popular Electronics Market Center

92 Advertising Index

92A Free Information Card

Popular Electronics

Larry Steckler, EHF, CET, editor-in-chief and publisher

EDITORIAL DEPARTMENT

Edward Whitman, managing editor Julian Martin, editorial advisor Robert Young technical editor Evelyn Rose, assistant editor Teri Scaduto, assistant editor Debbie Cybula, editorial assistant Alex Bie, contributing editor Joseph J. Carr, K4IPV, contributing editor

Marc Ellis, contributing editor Jeffrey K. Holtzman,

contributing editor

Don Jensen, contributing editor Konstantinos Karagiannis, contributing editor

Charles D. Rakes, contributing editor Marc Saxon, contributing editor Marc Spiwak, contributing editor

PRODUCTION DEPARTMENT

Ruby M. Yee, production director Ken Coren, desktop production director Lisa Baynon, desktop production Melissa Giordano, desktop production Kathy Compbell, production assistant

ART DEPARTMENT

Andre Duzant, art director Russell C. Truelson, illustrator

CIRCULATION DEPARTMENT

Theresa Lombardo, circulation manager

Gina L. Gallo, circulation assistant

REPRINT DEPARTMENT

Christina M. Estrada, Reprint Bookstore

BUSINESS AND EDITORIAL OFFICES

Gernsback Publications, Inc. 500 Bi-County Blvd Farmingdale, NY 11735 516-293-3000 FAX: 516-293-3115


President: Larry Steckler Vice-President: Adria Coren Vice-President: Ken Coren

SUBSCRIPTION CUSTOMER SERVICE/ ORDER ENTRY

800-827-0383 7:30 AM - 8:30 PM EST

Advertising Sales Offices listed on page 92

Composition by Mates Graphics Cover Illustration by David Miller



Since some of the equipment and circuitry described in POPULAR ELECTRONICS may relate to or be covered by U.S. patents. POPULAR ELECTRONICS disclaims only liability for the infringement of such patents by the making, using or selling of such equipment or circuitry, and suggests that anyone interested in such projects cansult a patent attorney.

May 1998, Popular Electronics

One scientist's vision revolutionizes the hearing industry, benefiting millions of people...

Crystal Ear® uses sophisticated electronics to provide affordable, cosmetically-pleasing and easy-to-use hearing amplification.

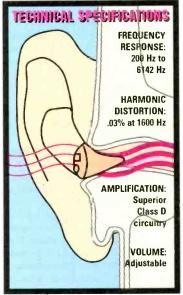
by Harold Sturman

ne day a friend asked my wife Jill if I had a hearing aid. "He certainly does," replied Jill, "Me!" After hearing about a remarkable new product, Jill finally got up the nerve to ask me if I'd ever thought about getting a hearing aid. "No way," I said. "It would make me look 20 years older and cost a fortune." "No, no," she replied. "This is entirely different. It's not a hearing aid...it's Crystal Ear!"

No one will know. Jill was right. Crystal Ear is different—not the bulky, old-styled body-worn or over-the-ear aid, but an advanced personal sound system so small it's like contacts for your ears. And Crystal Ear is super-sensitive and powerful, too. You will hear sounds your ears have been missing for years. Crystal Ear will make speech louder, and the sound is pure and natural.

I couldn't believe how tiny it is. It is smaller than the tip of my little finger and it's almost invisible when worn. There are no wires, no behind-the-ear devices. Put it in your ear and its ready-to-wear mold fits comfortably. Since it's not too loud or too tight, you may even forget that you're wearing it! Use it at work or at play. And if your hearing problem is worse in certain situations, use Crystal Ear only when you need it.

A fraction of the price. Hearing loss is the world's number-one health problem, but in



Innovative, breakthrough technology solves common problem...

Hearing loss, which typically begins prior to teenage years, progresses throughout one's lifetime, Nearly 90 percent of people suffering the type of loss Crystal Ear was designed for choose to leave the problem untreated. Crystal Ear is now available to help these people treat their hearing loss with a small and very affordable Class I in-the-canal hearing amplifier.

most cases it goes completely untreated. For many millions of people, hearing devices are way too expensive, and the retail middlemen want to keep it that way. What's more, treating hearing loss the old retail way can involve numerous office visits, expensive testing and adjustments to fit your ear. Thanks to Crystal Ear, the "sound solution" is now affordable and convenient. Almost 90% of people with mild hearing loss, and millions more with just a little hearing dropoff, can be dramatically helped with Crystal Ear. Plus, its superior

design is energy-efficient, so batteries can last months, not just weeks.

You'll feel years younger! Wear Crystal Ear indoors, outdoors, at home and at work. Crystal Ear arrives ready to use, complete with batteries, two different fitting sleeves, a cleaning brush and even a carrying case. Crystal Ear is a breakthrough advance in the hearing device field. It is made in the USA, using state-of-the-art micro-manufacturing techniques that cut costs dramatically—savings that we can

pass on to you. The conventional companies, domestic and foreign, don't like that!

Don't be fooled by high prices. No hearing device, no matter how expensive, can eliminate background noise, despite claims by the manufacturers. Crystal Ear does not promise miracles—just an affordable, sound solution to many common hearing problems.

DON'T TAKE OUR WORD FOR IT...

"My father spent over \$5000 on another brand. I showed him my Crystal Ear, he tried it, and he decided it worked better than his brand, even though it was a small fraction of the cost!"



—A satisfied Crystal Ear user

"Over 32 million Americans experience some loss of hearing. Though most cases go untreated, over 90 percent of these people would be disappointed to learn from their doctor that there is no medical or surgical cure. There is, however, an effective treatment: electronic amplification."

-Dr. Dale Massad, MD

Risk-free. Try Crystal Ear and hear what you've been missing. It comes with a 90-day manufacturer's limited warranty as well as our risk-free home trial. If you're not satisfied, return it within 30 days for a full refund.

Crystal Ear®:

Three credit-card payments of \$99.95 \$12 S&H If not purchasing a pair, please specify right or left ear.

Please mention promotional code 3461-12617.

For fastest service, call toll-free 24 hours a day





COMPARE CRYSTAL EAR AND SEE THE DIFFERENCE CRYSTAL EAR BRANDS Require fitting Yes No Require testing 320 hours **Battery life** 160 hours **Excellent** Impact resistance **Average** Limited Whistling/feedback Frequent Telephone use Yes Excellent \$1,000-2,000 \$299.85 Retail price

Accredited B.S. Degree in **Computers or Electronics**

by studying at Home

Grantham College of Engineering offers 3 distance education programs:

- B.S.E.T. emphasis in Electronics
- B.S.E.T. emphasis in Computers
- B.S. in Computer Science

NEW-Electronics Workbench Professional 5.0 included in our B.S.E.T curriculums -Approved by more than 200 Companies. VA and Dantes, (tuition assistance avail.)

For your free catalog of our programs dial

1-800-955-2527

http://www.grantham.edu

Your first step to help yourself better your future!



Grantham College of Engineering 34641 Grantham College Road Slidell, LA 70460-6815

ANTIQUE RADIO CLASSIFIED Free Sample!

Antique Radio's
Largest Circulation Monthly
Articles, Ads & Classifieds.



6-Month Trial: \$18.95. 1-Yr: \$38.95 (\$55.95-1st Class) A.R.C., P.O. Box 802-L18, Carlisle, MA 01741 Phone:(508) 371-0512 VISA/MC Fax:(508) 371-7129





We're on the web FREE


http://www.poptronix.com

Editorial

They're Baaaack!

What's back? Terminator II, the ghosts from Poltergeist? No...it's the sunspots! That's right, after being relatively dormant for about five years, old Sol is finally starting to come back to life. Our cover story, opening on page 21, features "A Beginner's Guide to Radio Propagation"-just to whet your appetite to discover more about this amazing Earth phenomenon.

Funny, when DXers get together amongst themselves they talk about rare countries, DXpeditions, band openings, and of course, the sunspots. Some old-timers recall past sunspot cycles with such reverence, it almost sounds like war veterans recalling their fiercest campaigns. Let me tell you about my "campaign."



I was fortunate to have gotten started in ham radio at the onset of one of the highest sunspot cycles in recent times (Cycle 19). My friend Mike and I had just got our Novice licenses, and we hung out mainly on the 80- and 40-meter bands. We had an on-going competition on who could work the furthest "DX" from Brooklyn, NY. We were both on a somewhat even playing field. He was running a Heathkit AT1, about 40 watts to a 100-foot end-fed antenna on top of a two-story home. I was pushing about the same power from my Johnson Viking Adventurer on the roof of a six-story apartment house, to a "sort of" 80-meter dipole. I say "sort-of" because the wire ran zig-zag through the TV antennas on the roof (let's not talk about TVI at this time!). I believed the antenna favored the east-west direction (I used the light towers of Ehbets Field as my reference).

Mike and I had not yet worked anyone west of the Mississippi at that time. We would track our "DX" on his wall map and stick colored pins in some of our further contacts. Then one day Mike called me and said he had just worked a station in St. Louis, MO. I was devastated—I couldn't get past Chicago. One afternoon after school, I was experimenting with my rig and noticed that I could load up on the relatively new 15-meter Novice band (my frequency was 21,150 kHz exactly-Novices were crystal-controlled then). I listened around this frequency, called a slow CQ (in Morse code, of course) and listened—nothing but noise. Over the next few afternoons I actually worked a few stations, but all local contacts. The following weekend I called CO and listened patiently. Out of the noise, I heard a slow methodical (--- • •--- ••-• -). He repeated his callsign about a dozen times. I was panicky, I never copied a station that did not start with a K or W. I composed myself, acknowledged his call, exchanged some information, and he faded away. I looked at my station notebook and saw I copied the call OE1FT, name Franz, and QTH (location) Vienna-in AUSTRIA!

I ran over to Mike's house, and when I told him I just worked Vienna, he replied, "Sure Vienna, Virginia!" He disbelieved me and said, "Where's his QSL card?" I ran to the library, looked up OE1FT's address in the callbook and sent him my QSL card...and waited. Over the next few weeks I worked stations in FA8 (Algeria), ON4 (Belgium), PAØ (Netherlands), G3 (England) and EA1 (Spain). Mike's walls of disbelief were gradually eroding. Then the coup d'état-OE1FT's QSL card arrived. My pin was off the map! As the other QSLs arrived, our DX competition was over-I had won. I never realized until later how important sunspots are to amateur radio, and how lucky I was to get on a great DX band just as the solar flux was on a major upswing. By the way, Mike (who now lives in California) and I still keep in contact on the air. He never got into DX, but works 2 meters.

For those hams out there, tune your rigs to the 15- and 10-meter bands and work the world. And for SWLs-for the thrill of a lifetime, get your ham license and participate in the last sunspot roller coaster ride of this millennium—Cycle 23.

Ed Whitman Managing Editor New clock from Arcron uses radio signals from the U.S. Atomic Clock in Colorado to display the precise time, within a billionth of a second.

Wall Clock

by Jake Prine

These days, timing is everything. Between meetings and appointments, deadlines and conference calls, my schedule requires that I know the time down to

the minute. Even on weekends, I've got Little League games to coach, shows to tape and planes to catch. If I'm late, I'm sunk. The problem is that it's hard if my clocks aren't correct. Even the digital clocks can display time inaccurately. Power outages, dead batteries, time changes...any of these can cause a clock to be inaccurate. The next thing you know, you're strolling into that important conference...an hour late. Now there's no need to worry, because advanced radio technology has produced a clock which gets the time directly from the U.S. Atomic Clock in Fort Collins, Colorado, the standard for time-keeping the world over. The Atomic Clock by Arcron is the most accurate, reliable and convenient timepiece you can buy.

The most accurate clock on Earth.
Every morning at 1:00 a.m., this "smart"

clock tunes in to the radio time signal emitted by the U.S. Atomic Clock in Colorado and automatically resets itself to the exact hour,

minute and second. The U.S. Atomic Clock is accurate to ten billionths of a second per day. Using molecular technology, it measures the vibration rate of atoms—a constant—to calibrate time. This means that the clock deviates less than one second over a one

million year peri-

Every morning at 1:00 a.m., this "smart" clock tunes in to the radio time signal emitted by the U.S. Atomic Clock in Colorado and automatically resets itself to the exact hour,

minute and sec-

Atomic Clock is

accurate to ten

second per day.

ond. The U.S.

billionths of a

od! The Atomic Clock even adjusts automatically for daylight savings time, so you don't have to remember to "spring forward" or "fall back". This clock is the only atomic clock with an internal calibrator that creates "intelligent" adjustments based on the latest signal readings. The desktop model is the only clock that will not lose time with low power or when you change its batteries.

An easy time. The most accurate clock in the world is of no use if it is difficult to operate. The Arcron Atomic Clock is engineered in Germany using the latest scientific technology. It comes in two styles, the wall clock and the executive

desktop model. Both are designed to be functional *and* easy to use.

Desktop Alarm Clock

The desk clock's display features the exact time (in hours, minutes and seconds). month and date, or you can choose to display any two U.S. or world time zones. It features a sleek, European design, and, at only eight ounces, is the

perfect travel

clock. It also has dual alarms, perfect for couples, and one-touch illumination for nighttime viewing.

The handsome wall clock comes with temperature and humidity gauges. After you install the batteries, watch the hands spin at 20 times their normal rate, until the clock has adjusted to the precise time. Both the executive desktop and the wall model have an internal antenna for superior reception sensitivity, without unattractive wires.

Imagine having the ability to know the exact time, all the time. The Atomic Clock probably costs less than most of the clocks and watches you own, but you'll be able to use it to set them all correctly. Isn't it about time you had a clock you can trust?

The time to buy is now! Act now and you can own the world's most precise timepiece. Both the executive desktop and the wall model come with a one-year manufacturer's limited warranty and Comtrad's risk-free home trial. If you are not completely satisfied, return your purchase within 90 days for a full "No Questions Asked" refund.

Atomic Wall Clock \$99 \$8 S&H
Atomic Desktop Alarm Clock \$99 \$8 S&H

Please mention promotional code 2761-12618.

For fastest service call toll-free 24 hours a day

800-992-2966



To order by mail, send check or money order for the total amount including S&H. To charge it to your credit card, enclose your account number and expiration date.

Virginia residents only—please add 4.5% sales tax.



LETTERS

THE ANSWER IS SAFETY

In the *Letters* column (**Popular Electronics**, March 1998), Joseph Carr, author of the article "Safety for Electronic Hobbyists" (**Popular Electronics**, October 1997), answered a reader's question on grounding. I have a different answer.

"Why is the center tap on the power service grounded?" **SAFETY!!** My teacher in school (a long time back) explained it this way.

Let's look at what could happen if this 110/120-volt system is ungrounded. The power line feeds several homes. In your home, the power system is now floating-there should be no shock hazard touching any line to ground. Let's say now, that your neighbor has a defective appliance. The appliance shorts one end of the service to around: no fuses blow or circuit breakers trip. Back at your home, everything looks normal, but, unknown to you, you now have a lethal situation at some outlets in your home. Instead of having a maximum of 110V to ground (hazardousyes, lethal-occasionally), you now have 220 volts to ground (hazardousyes, lethal-yes). That was how he explained it.

E.M.

via e-mail

UNSUNG INVENTOR

I've just read Larry Lisle's article "Before Their Time" (Popular Electronics, March 1998). One other inventor whose idea fell by the wayside was Professor Woodyard of University of California-Berkeley (UCB).

In 1942, he put two points onto a piece of germanium and found he was getting a larger signal out of it than he was putting in. In other words, he had made a solid-state amplifier. He submitted a patent application through UCB's legal department. Since UCB was only interested at that time in cyclotrons, the reaction was what does a germanium amplifier have to do with cyclotrons? And no revelation of his solid-state amplifier (later called a solid-state transistor) was announced.

I came to learn about this at an IEEE

meeting in 1967 in Palo Alto, CA on the 20th anniversary of the invention of the silicon transistor. On the panel were William Shockley *et. al.*, plus Dr. Woodyard, who told this story of how the transistor was really invented about five years earlier than its official date. R.G.R.

Phoenix, AZ

A FLYBACK TESTER, ANYONE?

Every month I look forward to receiving my copy of **Popular Electronics** because it presents such an interesting overview of developments in the electronics field. As I am an electronics technician with my own repair shop, I especially appreciate the unique projects offered in each issue. I would like to suggest a project for future publication.

I repair audio/video equipment with television comprising a large portion of my business. In talking with fellow repairmen, I can attest that there is a definite need for a reliable flyback tester. While there are such testers currently available, they are either cost-prohibitive for the small businessman or, when they are economical to obtain, they simply don't work properly. Since a flyback tester is also an integral component of computer monitor repair, instructions for building one's own tester would probably be greatly appreciated by those in the computer industry.

Thank you in advance for considering this idea.

D.B.

Kenmore, NY

Well, here is another possible construction idea for those "would-be" designers out there. Add this project to the list started in the March Letters column.—Editor

BATTERY QUESTION

I found January's issue of your product test review on AA alkaline batteries to be very informative. You provided a concise, unbiased review on a number of the leading battery suppliers. The data presented was more

than superficial, but not detailed to the depth which required an engineering degree. I look forward to similar reviews on other battery cells/types in the future.

I do have one question, however, which I have never seen addressed. I usually use the *Duracell*-brand of alkaline cell (which came out the best in your tests) in a number of toys and electrical gadgets in my house. It seems that after a few weeks of use, the metal contacts on the battery holder in the toys start building up some corrosion, or chemical reaction, with the battery terminals. This requires me to remove the battery and clean off these contacts. This effect is not noticed with similar batteries from other manufacturers. Do you have any suggestions?

J.S.

Lauderdale Lakes, FL

We are not sure what this chemical reaction could be caused by with the Duracell brand of alkaline cells. Perhaps the humid conditions of Florida might have an effect on this corrosion, or maybe it is some strange reaction with the battery-holder material. We do know that Duraceli, along with all the major battery manufacturers, has removed mercury from their alkaline cells, making them safer for the environment, but we are not experienced in identifying possible chemical effects between battery terminals and the holder. Readers—any similar experiences or possible explanations on this effect?--Editor

GUITAR AMPLIFIER IMPROVEMENTS

I really enjoyed the "Guitar Amplifier" article by Rodrick Seely (Popular Electronics, December 1997). I remember the first guitar amplifier project you did: the "M/M/M Instrument Amplifier" in the April and May 1968 issues—and each one you publish gets better. It is a shame you did not provide a circuit description for the complementary-symmetrical power amplifier section of Mr. Seely's design, since it is quite interesting. In addition to the

short-circuit protection provided by Q5 and Q6, he uses a differential input stage consisting of Q2 and Q3, with Q2 cascoded by transistor Q1. Instead of just using diodes to bias the output stage transistors, he incorporates Q4 as a V_{BE} multiplier, which allows precise adjustment of the output stage bias current. These features are not always incorporated even in professional units, and they can greatly improve the performance of an audio amplifier.

One standard circuit which I noticed was not included is a Zobel network across the speaker. A loudspeaker is a series R-L circuit whose impedance increases with frequency. While the amplifier can drive a resistive load without any problems, inductive loads can cause an amplifier to oscillate at high frequencies because the inductance appears as an open circuit. This is aggravated because there is no capacitor across R21 to roll-off the high frequency response. A Zobel network is a series RC compensation circuit which is connected across the speaker. With properly selected resistor and capacitor values (a stable film capacitor should be used), the impedance seen by the amplifier output stage can be made to appear constant. This can be shown specifically in the formula, C₂R₂ = L_s/R_s—where the subscript "z" represents the Zobel values and the subscript "s" refers to the speaker values.

As an example, let's assume the speaker has a DC resistance of 8 ohms and an inductance of 10 μ H (the actual values should be available from the speaker supplier). In order to have the amplifier load appear as a constant 8 ohms, you select:

 $C_Z = L_S/(R_ZR_S) = 10 \mu H / (8 \times 8) = 0.156 \mu F$

Thus, by connecting a series combination of an 8-ohms resistor and 0.15µF capacitor across the speaker, the amplifier will be unconditionally stable at all frequencies.

C.H.

Tinton Falls, NJ

HAVES & NEEDS

I would like to ask my fellow **Popular Electronics** readers for some help. I am looking for a circuit diagram for a device that indicates when the telephone line is busy.

Any response will be greatly appre-

ciated. Thank you for any help you can give me.


Brenden McNeil 203 S. Cleveland Ave.


Elsmere, DE 19805 e-mail: brenden_mcneil@hotmail.com

I am looking for a circuit which shows you how to interconnect two telephones to make an intercom. I think I saw something in **Popular Electronics** about ten years ago. Any references provided will be appreciated.

Al Conforti

via e-mail: xalbex@aol.com





May 1998, Popular Electronics

A look at the hot new products and technologies shown at the 1998 International Consumer **Electronics Show**

Amidst the hustle and bustle, hype and hoopla of the 1998 International Consumer Electronics Show (ICES) this January in Las Vegas, video technologies took center stage. Don't get us wrong; there was plenty happening in the worlds of audio, computers, telecommunications, and personal electronics. Throughout the Las Vegas Convention Center, the Sands Convention Center, and several surrounding hotels, manufacturers displayed a huge variety of consumer-electronics gear, ranging from such mundane items as carrying cases and home-theater furniture to high-end audio and video products. But you couldn't turn around without coming face to face with demonstrations of Digital TV (DTV) and High-Definition TV (HDTV)-often displayed on large-screen, hung-on-the-wall plasma-display monitors that are as little as 4-inches thick.

In our ICES 98 roundup, we'll take close-up looks at DTV, HDTV, and plasma-display devices, and then describe some of the other neat technologies displayed at the show. Next month, we'll present a broader picture of ICES with a special "Wish List" of products that brought home Innovations 98 awards in various product categories.

HDTV VS. DTV

Drawing crowds to more than a dozen booths at ICES 1998 were high-definition televisions that were showing actual, realtime, real-life HDTV broadcasts, provided by two local stations: KLAS-TV (CBS) and KLVX (PBS). At previous shows, HDTV 8 sets displayed prerecorded Japanese pro-





Displays of HDTV sets drew crowds at a dozen booths in the Las Vegas Convention Center, including Pioneer's, shown here.

gramming. The 1998 ICES marked the debut of the first live U.S. HDTV broadcasts, generating plenty of excitement and more than a little confusion.

The experimental HDTV feeds are forerunners of the HDTV rollout that's scheduled to begin this fall, which is also when the first HDTV sets are expected to



The Consumer Electronics Manufacturers Association hopes the new DTV certification logo, which signifies that a product is capable of receiving and displaying all ATSC video formats, will help reduce consumer confusion A CEMA/ATSC certification program will allow manufacturers to assess their products for conformance to the ATSC standard.

become available. That doesn't necessarily mean that you'll be able to see any HD broadcasts, however, even if you do have the big bucks needed to buy one of the first-generation HDTVs. First, initial broadcasts will reach only the top ten U.S. markets (Atlanta, Boston, Chicago, Dallas, Detroit, New York, Philadelphia, Los Angeles, San Francisco, and Washington, D.C.). Second, no one has quite reached a consensus on HDTV standards (although the finalized HDTV standards might be released by the time you read this). Third, broadcasters must decide how much bandwidth they're willing to allocate to HDTV and how much to digital standard-definition TV (SDTV).

As we go to press, this much is known: HDTV will deliver about twice the resolution of National Television Systems Committee (NTSC) TVs. At the minimum, HDTV will offer a vertical display resolution of 720 progressive/1080 interlace (or higher): the ability to display a 16:9 image at that resolution; the ability to receive all Advanced Systems Television Committee (ATSC) table formats; and the ability to receive, reproduce, and/or output Dolby Digital (AC-3) audio. The Federal Communications Commission has mandated that broadcasters must begin the transition to digital in the top ten markets by May 1999 and in the top 30 markets by November 1999. Analog signals will continue to be sent at least through 2006. Some cable operators, such as HBO, and satellite providers, such as DirecTV, have announced that they will broadcast HDTV

Gizmo is published by Gernsback Publications, Inc., 500 Bi-County Blvd., Farmingdale, NY 11735. Senior Writers: Christopher Scott and Teri Scaduto. Copyright 1998 by Gernsback Publications, Inc. Gizmo is a registered trademark. All rights reserved.



Thomson's ProScan PS3800 multimedia monitor is an interim product, providing peak video performance from today's DVD players and Internet access devices, and tomorrow's digital set-top converters.

programming later this year.

But the "transition to digital" doesn't necessarily mean the broadcasting of HDTV. Digital TV is a broad umbrella term that encompasses not only HDTV, but also digital standard definition TV and several other potential systems. The SDTV format, as you'd expect, delivers lower resolution than HDTV and doesn't have a specified aspect ratio. An SDTV product or system must have the ability to receive all ATSC Table III formats and to produce "usable audio" and "a usable picture." There is no specified aspect ratio for SDTV.

Under the FCC ruling, broadcasters must switch to digital. However, they still have a lot of options. For example, given its new channel assignments, a TV station could choose to broadcast one or two highdefinition signals, or multiple SDTV signals. It boils down to quality vs. quantity, because several SDTV broadcasts take up the same bandwidth as one HDTV signal. Will HDTV stations demand (and get) higher advertising revenues? Or will broadcasters fare better economically with more stations and less resolution? Those questions are yet to be answered.

What does all this mean to you as a consumer? First, if your old TV is on the fritz, or you've been considering making the move to a big-screen set, don't put off the purchase while awaiting a digital set. Television sets have an average life-span of 8 years. So if you buy one now, by the time it needs replacing, DTV sets will be a well-established, and perhaps even reasonably priced, commodity. (Right now, they're running from \$2000 to \$5000 more than comparable analog models. Current estimated prices for first-generation HDTVs are even more prohibitive, with starting prices between \$8000 and \$10,000! Consumer-electronics products generally cost half their "introductory" price-in some recent instances, much less-by their tenth anniversary.) If digital TV really takes off in the meantime, you'll be able to buy a less expensive set-top converter box that will allow your 1998 or older set to receive digital broadcasts as well as analog ones.

Keep in mind that it was a full decade after color TV's introduction that the onemillionth color set was sold. HDTV is expected, by some, to have a much slower acceptance rate due to initially prohibitive retail costs, limited programming options, and the fact that today's viewers, who already enjoy better pictures and sound than ever before from a range of digital sources, don't perceive the same urgent need that spurred color-TV sales.

According to the Consumer Electronics Manufacturers Association (CEMA), conservative estimates predict that 30% of U.S. households will have digital sets by 2006. On the other hand, consumer acceptance of such formats as digital satellite transmissions, DVD, and Dolby Digital might indicate that we are getting primed for HDTV.

The consumer-electronics and broadcasting industries face a number of hurdles in the race to deliver HDTV to the American viewing public. First and foremost, perhaps, is convincing less technologically aware viewers that they might want and need digital TV-a challenge in light of the fact that, according to a study on DTV conducted by the Verity Group, most Americans have little or no idea what DTV is and what HDTV can mean to them, and that some confuse DTV with other technologies, such as DVD and Digital Satellite System (DSS). Clearly, an all-out public-education campaign is needed. The Verity study also found that if peo- 9 ple are going to spend the money on a DTV set, enhanced picture quality is not enough. The set had better offer increased functionality-for instance, computer capabilities and interactivity-and improved sound quality, as well as excellent programming choices, or the buying public won't buy.

Broadcasters, on the other hand, face huge initial expenses in building large HDTV transmission towers and purchasing the necessary equipment, and have worries about new interference sources. Perhaps that's why, out of all the stations in the top ten markets, only 26 have adopted the accelerated production schedule needed to begin digital broadcasting by year's end.



Sharp's 36-inch DTV-ready analog set has 800 lines of resolution, and component video inputs for use with DVD players and DTV converters.

What if you just have to be the first one on your block to have a digital TV or HDTV set-and you have deep pockets or a terrific credit line? If you can wait until the fall, you're in luck. More than a dozen manufacturers showed prototypes or actual products or announced marketing plans for such. To resolve the current standards confusion, virtually all of the DTVs shown have the ability to receive 1080i HDTV signals as well as the 17 other formats that fall under the DTV heading. (No, 1080i is not another form you have to complete and mail to the IRS by April 15. It refers to 1080 interlaced lines of resolution—as compared to today's 525 interlaced lines—and if it's not found in a DTV's specifications, that set is not HDTV compatible.)

Thomson Consumer Electronics not only showed HDTV hardware but, along with DirecTV, hosted a demonstration of the first-ever HDTV direct-to-home satellite feed. DirecTV announced that it would begin transmitting two HDTV channels nationwide over the DSS satellite system 10 sometime this year. At the joint press con-

ference, the companies pointed out that if just one percent of the current 4 million DSS subscribers decided to purchase a high-definition television, that would translate to 40,000 sets. Thomson hopes some of those bought will be its ProScan 61000 61-inch, 2,073,600-pixel (1920 × 1080 interlaced) HDTV set. The 61000 HD set has a suggested retail price of \$8000. Thomson also displayed two ProScan multimedia TVs that are converter-box-ready and offer data-grade picture tubes. They will be available later this year at prices yet to be announced.

Mitsubishi hopes to introduce three or four models in its HD-1080 series before the end of this year. The mid- to largescreen sets will have suggested retail prices ranging from \$8000 to \$11,000. In addition to 1080i HDTV signals, the sets will provide full Dolby Digital 5.1 channel output, and enhanced NTSC processing to dramatically improve analog images.

Sharp was displaying a variety of DTV prototypes on the show floor. Said Robert Scaglione, director of product planning, "We are taking a broad approach that will provide consumers with a variety of options, from set-top boxes that will let consumers receive DTV signals on their existing sets to widescreen HDTV projection sets capable of tapping DTV's full potential. Prototypes displayed at the show included a 1080i front projector with a 100-inch screen, digital set-top boxes, and direct-view and rear-projection DTVs." In terms of real products, Sharp plans to make available early this year DTV-ready component-input analog televisions, in 27to 36-inch sizes, as well as several DTVready Sharp Vision LCD projectors.





Zenith's digital HDTV receiver/decoder (top), combined with the company's Pro900 high-definition front-projection monitor (bottom), provides a full HDTV home-theater or commercial package, delivering high-definition images up to 200 inches diagonal.

Zenith is also taking several different approaches to HDTV. The company plans to begin marketing its Digital HDTV Receiver/Decoder this spring. The Zenith-Inteq model IQADTV1W is a stand-alone unit that includes the Zenith-developed vestigial sideband (VSB) demodulation system, MPEG-2 video decoding, and



The Zenith-Integ 64-inch widescreen HDTV set will be available this fall.

Dolby Digital audio decoding. Combine it with Zenith's PRO900 high-definition front-projection monitor for a complete HDTV package, with images up to 200 inches diagonal. The company's first integrated HDTV set is a 64-inch diagonal widescreen rear projector, Zenith-Inteq model IQA64W10W, which will be available this fall for "more than \$10,000." It will provide 1920 × 1080 HDTV resolution, Dolby Digital audio processing, and a 15-pin VGA computer input (along with three S-Video jacks, 15 composite video jacks, and four RF inputs).

John Briesch, president of Sony's Consumer Audio/Video Products Group, speaking from Sony's "unique vantage point as the only company involved in virtually every aspect of the digital television chain-from broadcasting and content creation to TV set manufacturing" noted, "We believe the transition to digital TV ... will not take place overnight. It will certainly be more complex than when consumers switched from black-and-white TVs to color sets." During the transition period, Sony plans to introduce a "total range of home entertainment solutions" including HDTV products this fall in the ten markets scheduled to receive HDTV broadcasts, converter boxes, and a flat-display

AMECO's 25th Year of Serving You

Special Prices for Popular Electronics Readers. Please mention VIP #5P8!

Price

Component Cabinet Kits

Kits include the most popular components with extra space for your customized expansion. Each kit includes a 20 drawer component cabinet.



More	e kits available – call for deta	ils!
Part No.	Description	Price
84953	330 pc. 7400 series IC kit\$1	159.95
84961	420 pc. 74LS series IC kit1	19.95
84970	300 pc. CD4000 series IC kit	.84.95
84988	385 pc. Linear series IC kit	159.95
108329	540 pc. 1/8 watt Resistor kit	.29.95
81832	540 pc. 1/4 watt Resistor kit	.28.95
107879	540 pc. 1/2 watt Resistor kit	.32.95
108433	2200 pc. Electr. Hardware kit	.39.95
81867	110 pc. Radial Capacitor kit	.34.95
81859	320 pc. Ceramic Capacitor kit	.29.95
81883	160 pc. Mylar Capacitor kit	.34.95
81841	129 pc. Tantalum Capac. kit	.49.95
82587	270 pc. Diode kit	
82595	180 pc. Transistor kit	.49.95
		-

75MHz Barebones Pentium^e



- 16MB of RAM upgradeable to 128MB
- . 256KB cache RAM, upgradeable to 512K Hard disk and floppy I/O controller card
- Four exposed bays (two 5.25°, two 3.5°); one internal 3.5° bay 3.5° floppy drive
- Includes keyboard, mouse and cables
 Four PCI slots and three ISA slots

Part No. Description

146499 75MHz Pentium® Sys. Special \$299.95

Ultrasonic Motion Detector Kit



- · Detects motion from 4-7m away
- Switchable latch, red LED indicator Solder pad output to drive external relay or circuits
- Requires 9V battery (not included)

Part No. Description

125090 Ultrasonic alarm kit \$29.95

DC to Pulse Width Modulator The circuit converts a DC voltage into a series of pulses,

such that the pulse duration is directly proportional to the value of the DC voltage.

· Operating voltage: 8 to 35VDC • PWM range: 0 to 100% Part No. Product No. Price

120539 K8004 \$20.95

JE 2206 Function Generator Kit

Produces sinusoidal. triangular (saw-tooth), and square waveforms at frequencies continuously variable



Price

from 1Hz to 100kHz. Requires 12VDC supply or ±6VDC split supply

· 21 piece kit (chip, components. PC board, hardware)

Part No. Description Price Function generator. 20685 \$19.95

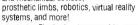
METEX* 31/2-Digit Digital Multimeter

- 31/2-digit LCD (.5" high digits) • AC voltage: 200mV, 2V, 20V, 200V, 700V
- DC voltage: 200mV, 2V. 20V, 200V, 1000V · AC & DC current: 20µA, 200uA, 2mA, 20mA, 200mA, 2A, 20A
- Resistance: 200Ω, 2KΩ. 20ΚΩ, 200ΚΩ, 2ΜΩ.
- 20MΩ Input impedance: 10MΩ · Auto zeroing · One-year warranty

Part No. Product No. 1.4 \$39.95 \$35.95 27115 M3800.

Muscle Wires Project Book & Deluxe Kit

Get the facts behind the unusual properties of Muscle Wires. Study their uses in heat engines, industrial, medical and aerospace applications, electronic and mechanical devices




 Includes Flexinol, crimps and instructions Part No. Description 1-4

141348 Muscle Wires kit ... \$59.95 \$53.95

ViTRAX Programmable Controller

Control, Measurement, Data **Collection Self-Contained Development System**



148697

Kit or Fully Assembled

- 24 digital I/O lines
- . Two serial channels to 19.2K baud: DF9 interface
- Four external interrupts for instant response . 8KB RAM (expand to 32KB)
- 16KB EPROM space for application code
- · Built-in EPROM programmer
- Optimized BASIC language in ROM—fast! 80 commands
- sup. float point, strings, integers, arrays
- interrupt service commands
- serial channel data manager and buffer
- Power: 5VDC regulated; 250mA
- Size: 4.5"L x 6.5"W One-year warranty
- Part No. Description Price 148700 ViTRAX controller kit. \$129.95
- 148697 ViTRAX assembled. .159.95 148734 A/D converter module, 10-bit, 8-ch 39.95
- 148726 RealTime calendar clock module39.95 148718 LCD interface port: 2 x 7 pin mod...19.95 134658 Novation power supply.

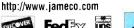


Order Toll Free 24-Hours 7-Days a Week!









Call 1-800-831-4242 day or night!

mission PC-Multiscope 2

- · 20MHz sampling rate; 10Mhz analog bandwidth: built in external trigger
- 1mV/div to 10V/div; built in adjustable DC power supply output
- Frequency analyzer (FFT) and transient

signai	modes	
Part No.	Description	Price
142834	PC-Multiscope 2	\$399.95

Hand-held תאַתאַדאַם **EPROM Programmer/ Emulator**

- 512Kbits of RAM Supports EPROMs, EEPROMs and Flash
- memories up to 8Mbits Self-powered and completely portable -
- ideal for field service work Maximum nins: 32

	Description
12/1003	EDDOM programmer

\$749.95 **FX:om** 48-Bit Digital I/O Card



- 48 TTL/DTL compatible digital I/O lines
- arranged into 8-bit ports Software programmable for inputs/outputs
 Emulates 8255 PPI mode 0

Price Part No. Description







Basic Stamps are small computers using a variation of Basic, called PBASIC to control execution of many applications. The BS1-IC has 8 I/O lines, while the BS2-IC has 16 I/O lines which can be connected directly to buttons, LEDs, registers, and many other TTL level devices. • One-year warranty

Part No.	Description	Price
127693	Basic stamp BS1-IC	\$34.95
130892	Basic stamp BS2-IC	49.95

Easy Photo Reader Scanner 133 dpi color

- optical resolution · Up to 1200 dpi color
- enhanced resolution
- 24-bit true color TWAIN compliant · Single pass scanning
- . Photo reader with feeder 5.5" x 6" x 3", feeds up to a 5" x 7" photo
- · Easily plugs into a parallel port

Part No. Description 147264 Photo scanner ... Special

\$69.95 Call for your FREE catalog! 1355 Shoreway Road Belmont, CA 94002-4100

FAX: 1.800.237.6948 (Domestic) FAX: 650•592•2503 (International) E-mail: info@jameco.com

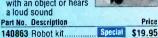


Price



Hyper Peppy Robot Ki

· Changes course when it comes in contact with an object or hears a loud sound



Jameco Solderless **Breadboards**

- Low static plastic body - CMOS safe
- Nickel plated clips designed

to with	istano up) (0 3,000 111	Sertion	ycies
Part	Contact	Size		
Number	Points	L x W	1.9	10-49
94457	100	6.5 x 0.4	\$2.49	\$2.25
20600	400	3.3 x 2.1	4.95	4.49
136901	1,600	5.5 x 2.3	SALE	19.95
20669	630	6.5 x 1.4	5.49	4.95
20722	830	6.5 x 2.1	7.95	6.95
20757	1,360	6.5 x 3.1	11.95	10.95
20773	1,660	6.5 x 4.3	17.95	15.95
20790	2,390	6.9 x 5.8	22.95	20.49
20811	3,220	7.3 x 7.5	30.95	27.95

EDWin NC (CAD/CAE) Software

The first truly seamlessly integrated suite of software running in all Windows® formats...simulation, schematics, and PCB design. Large start-up libraries.



Part No. Description 141680 EDWin NC \$149.95 \$134.95

Weller 40-Watt Electronic **Soldering Station**


Price

- 40 watts, 120V @ 60Hz Lighted on/off
- switch Adjustable power from
- 5 watts -40 watts
- Temperature is electronically controlled
- from 350°F to 850°F UL listed Includes ST3 1/8" screwdriver tip, soldering station, soldering handle and manual

Part No. Description Price 146595 40 watt soldering station....\$44.95

Power Authority II

· Master power switch and 5 auxilliary switch for each outlet



- · Heavy duty 8' cord with 3 line AC protection · Ground indicator · EMI/RFI filtering
- Static discharge plate (will eliminate static charge once touched)
- · UL approved telephone line protection Maximum spike current @ 96,000 amps
- UL1499 clamping voltage: 330 volts

• \$15,000 connected equipment manufacturer's warranty

Part No. Description Price 147011 Power base \$24.95

SHARP Camera Board

Black and White EIA system 512(H) x



lines resolution 1/50 to 1/1000 sec. shutter speed

2.1mm female center positive

Part No. Description 1-4 5-9 127263 Camera board\$129.95 \$116.95



Philips' 64-inch rear-projection HDTV set features full ATSC and NTSC decoding, maximum display of 1080 × 1925 interlaced lines of resolution, and Dolby Digital surround sound.

Trinitron "Wega" TV.

Philips Consumer Electronics Company president and CEO, Robert Minkhorst, expressed a more optimistic view: "1998 will be a historical year as the television industry enters the Digital Era, and Philips is excited to be a leader in this transition with our first HDTV offering"-a 64-inch widescreen rear projection set slated for fall availability. "The transition to digital marks a paradigm shift in how consumers will experience television in their homesmuch the same way that the transition from black-and-white to color changed television in the 1950s and 60s."

Panansonic, which had already introduced a "digital-ready" SVGA TV/monitor, displayed at ICES a prototype 36-inch widescreen direct-view DTV, a 56-inch widescreen rear-projection TV, and a settop converter box, all still under development but expected to be available this fall. JVC's top-of-the-line front-projector will be capable of delivering HDTV signals. Samsung's SVP-555JHD 1080i HDTV features an MPEG-2 video decoder, a universal format converter to translate any DTV or NTSC signal to 1080i or 720 or 480 progressive scan, and a Dolby Digital decoding system for HDTV and DVD.

Unity Motion, which bills itself as "HDTV programmers and equipment integrators," plans to provide both HDTV programming and a satellite dish capable of receiving it, along with direct-view and rear-projection HDTV sets. Initial tests are slated to begin in February, four to six channels are expected by summer, and as many as a dozen by fall. The company will market complete packages, consisting of, for instance, a 28-inch widescreen set, Ku-12 band dish, and integerated receiverdecoder (IRD) (\$5500). Substitute the 72inch rear-projector, and the price jumps to about \$10,000. Programming will run about \$50 a month.

In other HDTV satellite news, EchoStar reacted to the DSS HDTV demo with an "anything you can do we can do better" attitude. EchoStar is currently the only U.S. Direct Broadcast Satellite (DBS) provider to use an MPEG2 world standard transport. It also claims "twice" the capacity of any of its competitors, even before the March 1998 launch of another satellite. EchoStar promises to begin HDTV transmissions as soon as the digital TV sets and programming are out there.

On the business end of DTV, Philips Semiconductors demonstrated the first in a series of TriMedia DTV reference platforms, a complete reference design for developing Advanced Television Systems Committee (ATSC) TVs, set-top boxes, and PCs, supporting all 18 ATSC standards from SDTV to HDTV and easily programmed to provide custom features and to support additional applications such as video e-mail, video telephony, Internet access, and communications. The platform includes both hardware and software to allow manufacturers to quickly develop ATSC products. So far, Philips Electronics Sound & Vision Group and Samsung Information Systems America have announced plans to use the TriMedia DTV reference platform.



Philips Semiconductors' TriMedia programmable DTV reference platforms allow hardware and software manufacturers to quickly develop ATSC products.

Zenith chose the ICES venue to declare its collaboration with Intel Corporation in the development of demodulator cards that will allow PCs to receive DTV broadcasts, including data services. Intel's Tom Galvin, director of market development, digital broadcast and broadband, said the joint development effort "supports Intel's vision of bringing exciting digital content and broadband services to millions of Intel Architecture-based computers around the world." Intel has integrated Zenith's VSB



The electronics for Philips FlatTV plasma television are housed in a separate unit, shown in front. The 4.5-inch thick set features datalvideo display capability, multistandard display compatibility, and a 160degree viewing angle.


technology into a prototype PCI board design for cost-effective PC implementation. Zenith's VSB digital transmission system was adopted by the FCC as part of the ATSC DTV broadcast standard. Any consumer product that receives an ATSC DTV signal will use Zenith's patented technology. Now, in addition to licensing VSB to DTV manufacturers, Zenith plans to license its DTV technology to the PC industry, under terms that have yet to be disclosed.

Just before the Consumer Electronics Show, Sony announced that it plans to work with NextLevel Systems Inc. to jointly develop digital TV technologies and HDTV products for cable TV users. At its ICES presentations, Sony emphasized its deep involvement in behind-thescenes aspects of DTV, from supplying broadcasters with HD cameras, monitors, editing and special-effects equipment to transferring an archive of more than 200 films to high-definition digital video.

What does it all come down to? The technologies are there, ready for use. And the end result is terrific. (We particularly enjoyed Runco's elaborate high-definition home theater. Granted, all its varied components probably cost more than the average house, and the speaker arrays were the size of a small car. Even the non-HDTV digital source material (DVD) looked and sounded great, but the step up to HDTV was a noticeable improvement.) But it will take several more years, at best, for HDTV to hit the mainstream. Meanwhile, we'll be hearing a lot more about digital and high-definition television, as the consumer-electronics indusReasons why NRI Training in PC Servicing puts the emphasis on you

Real-World Technology...
New Course Features...

Hands-On Experience...



Convenience



Real-World Technology

- You get a customized 200 MMX Pentium® computer to train with and keep.
- You use your new computer's 33,600 baud or faster fax/modem in conjunction with Netscape Navigator™ Web browser software.
- You train with a digital multimeter, for quick and easy testing.
- You learn to take advantage of PC communications and the Internet.

New Course Features



- You can move up to an even more feature-packed computer system at special student prices, with NRI's new PC Options Plan.
- You get a free upgrade to Windows 98.
- You receive an exciting multimedia CD-ROM from Norton Interactive

 You gain computer aided electronics troubleshooting experience with

diskettes covering four key areas: AC electronics, DC electronics, semiconductors, and electronic circuits.

Hands-On Experience

- You establish a solid foundation with a review of basic electronics.
- You learn how to troubleshoot and maintain today's sophisticated PCs.
- You train with the NRI Discovery Lab to experience circuit design and modification.
- You explore the features you've chosen for your computer, from memory chips to high-speed CD-ROM drive.
- You explore the applications and accessories of Windows 95, then move up to new Windows 98.



- You work one-on-one with an experienced instructor.
- You can call NRI's TeleService hotline, for 24-hour answers to your questions.
- You get immediate feedback with NRI's TeleGrading service, featuring 24-hour exam grading.
- You can continue receiving advice and feedback from your instructor after you graduate.
- You can turn to NRI for letters of recommendation, transcripts, tips on resume writing, and more.

Convenience

- You don't need any experience to get started.
- You study at home, at your own pace.
- Your company may pay for all or part of your tuition.
- You can reach your instructors easily by mail, phone, fax, or online.
- You can tailor your training to meet your immediate interests or professional goals.

A Division of The McGraw-Hill Companies



CALL 1-800-321-4634 FOR FREE CATALOG!

Schools 4401 Connect NW, Washing Check one FREE catalog only	Ask for Ext.300
PC SERVICING Game Programming Fundamentals Troub eshooting Personal Computers Computer Programming TV/Video/Audio Servicing	 Desktop Publishing with PageMaker Networking with Windows NT Bookkeeping and Accounting Mastering Microsoft Office Multimedia Programming
Name (please	print) Age

Accredited Member, Distance Education and Training Council _______0018-0598

State

10

ADCOM

10 Timber Lane Marlboro, NJ 07746 Tel: 732-390-1130 Web: www.adcom.com

AUDIO DESIGN ASSOCIATES (ADA)

602-610 Mamaroneck Avenue White Plains, NY 10605
Tel: 914-946-9595
Web: www.ada-usa.com

BOSTON ACOUSTICS

300 Jubilee Drive P.O. Box 6015 Peabody, MA 01961-6015 Tel: 978-538-5000 Web: www.bostonacoustics.com

CONSUMER ELECTRONICS MANUFACTURERS ASSOCIATION (CEMA)

2500 Wilson Boulevard Arlington, VA 22201-3834 Tel: 703-907-7674 Fax: 703-907-7690 Web: www.eia.org/cema

DENON ELECTRONICS

222 New Road Parsippany, NJ 07054 Tel: 973-575-7810 Web: www.denon.com

DIREC TV, INC.

2230 East Imperial Highway El Segundo, CA 90245 Tel: 310-726-4656 Web: www.directv.com

DOLBY LABORATORIES LICENSING CORP.

100 Potrero Avenue San Francisco, CA 94103-4813 Tel: 415-558-0200 Web: www.dolby.com

ECHOSTAR COMMUNICATIONS CORPORATION

90 Inverness Circle East P.O. Box 6552 Englewood, CO 80155 Tel: 303-799-8222 Web: www.dishnetwork.com

FISHER

21604 Plummer Street Chatsworth, CA 91311 Tel: 818-998-7322

Web: www.audvidfisher.com

FUJITSU GENERAL AMERICA, INC.

353 Route 46W Fairfield, NJ 07004 Tel: 888-888-3424 Web: www.plasmavision.com

HITACHI HOME ELECTRONICS (AMERICA)

3890 Steve Reynolds Blvd. Norcross, GA 30093 Tel: 770-279-5600 Web: www.hitachi-ce.com

MANUFACTURERS

JAMO HI-FI USA, INC.

1177 Corporate Grove Drive Buffalo Grove, IL 60089 Tel: 847-465-0005 Web: www.jamospeakers.com

JVC COMPANY OF AMERICA

41 Slater Drive Elmwood Park, NJ 07407 Tel: 201-794-3900 Fax: 201-523-3601 Web: www.jvc.com

LEXICON, INC.

3 Oak Park Street Bedford, MA 01730-1141 Tel: 781-280-0300 Web: www.lexicon.com

LUCASFILM LTD, THX DIVISION

P.O. BOX 10327 San Rafael, CA 94912 Tel: 415-492-3900 Web: www.thx.com

MADRIGAL AUDIO LABORATORIES

2081 South Main Street Middletown, CT 06457-0781 Tel: 860-346-0896 Web: www.madrigal.com

MARANTZ AMERICA INC.

440 Medinah Road Roselle, IL 60172-2330 Tel: 630-307-3100 Web: www.marantzamerica.com

MCINTOSH SALES CORPORATION

661 West Redondo Beach Blvd. Gardena, CA 90247-4201 Tel: 888-979-3737 Web: www.mcintoshlabs.com

MERIDIAN AUDIO

3800 Camp Creek Parkway Building 2400, Suite 122 Atlanta, GA 30331 Tel: 404-344-7111 Web: www.meridian-audio.com

MITSUBISHI ELECTRIC AMERICA

5665 Plaza Drive Cypress, CA 90630 Tel: 800-823-6372 Web: www.mitsubishi-tv.com

PANASONIC CONSUMER ELECTRONICS COMPANY

One Panasonic Way Secaucus, NJ 07094-2999 Tel: 201-348-7000 Web: www.panasonic.com/pcec

PHILIPS ELECTRONICS, N.V.

64 Perimeter Center East Atlanta, GA 30346-6401 Tel: 770-821-2400 Web: www.philipsmagnavox.com

PHILIPS TRIMEDIA

811 East Arques Avenue Sunnyvale, CA 94088 Tel: 408-991-2646 Web: www.semiconductors.philips.com

PIONEER ELECTRONICS (U.S.A.) INC.

2265 East 220th Street Long Beach, CA 90810-1639 Tel: 310-952-2260 Web: www.pioneerelectronics.com

RUNCO INTERNATIONAL

2463 Tripaldi Way Hayward, CA 94545 Tel: 510-293-9154 Web: www.runco.com

SAMSUNG ELECTRONICS AMERICA, INC.

105 Challenger Road Ridgefield Park, NJ 07660 Tel: 201-229-4000 Web: www.sosimple.com

SHARP ELECTRONICS CORPORATION

Sharp Plaza Mahwah, NJ 07430 Tel: 201-529-8200 Web: www.sharp-usa.com

SHERWOOD AMERICA

14830 Alondra Blvd. La Mirada, CA 90638 Tel: 714-521-6100 Web: www.sherwoodusa.com

SONANCE

961 Calle Negocio San Clemente, CA 92673 Tel: 714-492-7777 Web: www.sonance.com

SONY ELECTRONICS INC.

One Sony Drive Park Ridge, NJ 07656-8003 Tel: 201-930-1000 Web: www.sony.com

TECHNICS (see PANASONIC)

THOMSON CONSUMER ELECTRONICS

10330 North Meridian Street INH-310 Indianapolis, IN 46290 Tel: 317-587-3000 Web: www.rca-electronics.com

UNITY MOTION

1201 Crooked Creek Drive St. Charles, MO 63304 Tel: 314-447-0524 Web: www.unitymotion.com

ZENITH ELECTRONICS CORPORATION

1000 Milwaukee Avenue Glenview, IL 60025 Tel: 847-391-7000 Web: www.zenith.com try puts its public awareness campaigns into full swing.

VIDEO HANG-UPS

Another one of those technologies that the industry has been promising for decades now is a television that is flat enough to hang on the wall like a picture. Well, they're here. Flat-screen TVs were hanging from the walls at booths all around ICES 98. The good news is: They look really great-wide screen, slim profile, very high "cool" factor. The bad news is: The picture quality still ranges from soso to very good (with high-definition feeds), and the price is still sky high.



A sampling of some of the MD products Sony is rolling out in 1998, which it has dubbed "the year of the MiniDisc."

Basically, a plasma set uses a layer of fluorescent gas sandwiched between two thin glass panels in which rows and columns of electrodes are embedded. When a relative low-voltage is applied to the electrodes, the pixels at their junctions emit light, the color of which is determined by which phosphor pigment (red, green, or blue) is being addressed. The result is a very flat array of individually addressable pixels, providing for precise image control. The depth requirements of traditional cathode-ray tube or CRT-with its electron gun and large, heavy glass envelope required to contain a high vacuum-are eliminated. Thus, plasma sets can use much thinner, lighter, flatter screens. That, combined with the fact that light is evenly distributed all over the entire screen, allows the flat TVs to be viewed from angles of up to 180 degrees.

Various manufacturers are involved in the development of a number of different gas plasma technologies. A hybrid technology known as PALC, (for plasmaaddressed liquid crystal) was developed originally by Tektronix and has been licensed by Sony, Sharp, and Philips. Those companies are now striving to create a flat-screen display that will be less expensive to produce than similar plasma or thin-film transistor (TFT) LCD monitors while offering better picture quality.

It was difficult to turn around on the



Sharp's MD-X8 minisystem lets you download audio from the Internet and record it to a MiniDisc. An optional digital sound card is required for connection to a PC or laptop, which can then be used to control the music system and to edit and title discs and tracks.

show floor without encountering flat-screen TV. Mitsubishi, Fujitsu, Hitachi, JVC, Thomson, Sony, Philips, Panasonic, Sharp, Samsung, and Pioneer were all showing them, although not all of the demo models are currently available to the public or even have definite marketing plans.

Fujitsu, the first company to sell plasma displays in the U.S., unveiled its secondgeneration Plasmavison 42 at ICES 98. It offers a 400:1 contrast ratio (the original model was only 70:1), component video input, SVGA compatibility, 42-inch-wide screen (diagonal) and is less than 6 inches deep. Its suggested list price is \$10,999.

Test marketing of Mitsubishi's DiamondPanel Television began last Christmas. Two dealers in Los Angeles were offering the 40-inch-wide, 4-inch thick, flat-panel plasma-display TVs (a wallmount and a table-mount)—the first to be marketed in the U.S.—for about \$10,000 apiece. A separate control unit functions as the TV tuner, input selector, and audio amplifier. At ICES, Mitsubishi displayed a 46-inch DiamondPanel DTV-ready television, which will be ready in the second half of 1998.

Philips' 42-inch widescreen FlatTV Plasma television is 4.5-inches thick and has a 160-degree viewing angle. It offers video and data display capability and a complete Dolby Pro Logic surround-sound system with nine speakers built into a frame around the display (a stand-alone subwoofer and rear speakers are also included). Compatible with NTSC, PAL, and SECAM standards, the FlatTV is HDTV-ready with the addition of a set-top converter box. The electronics, power supply, and connectors are housed in a separate TV receiver. The complete system is slated for delivery early this year, with a suggested retail price of \$14,999.

Thomson's prototype plasma TV has a depth of just 4-inches. Intended for both home-theater and conference-room use, the set is scheduled to reach dealers in time for Christmas 1998, with prices to be announced.

Sharp displayed a 42-inch PALC-based set, which the company hopes to market this fall, followed by a high-definition version by the end of 1999. Sony, which is already selling PALC-based Plasmatrons in Japan, took a different route at ICES 98, introducing the "Wega" (pronounced "Vega") Trinitron, a flat-screen tube-based set. It uses the FD Trinitron tube, which is flat both horizontally and vertically for



Philips Audio CD Recorder, which premiered in "select" audio shops last fall, will be available through mainstream retailers this year at a suggested retail price of \$649.

"minimal glare and virtually no distortion." A larger deflection yoke and longer electron gun than those found in previous Trinitron sets promise precise corner-tocorner focus. Wega also uses two new Sony technologies: Direct Reality Creation, said to "effectively double a picture's horizontal and vertical resolution," and Multi Image Driver, which converts most standard video source signals to a 17



The DR-700 CD-R/CD-RW recorder from Marantz offers direct-to-digital and analog dubbing capabilities on record-once and re-writeable CDs.



The first Dolby Digital-equipped audio minisystem is Sharp's CD-C492, with 240-watt amp, three-disc CD changer, AMIFM digital tuner, double cassette deck, and six speakers.

higher resolution level.

Cool as they might look, don't expect plasma sets to make any inroads on traditional CRT and projection sets in the next few years.

THE HEAR AND NOW

Meanwhile, back in the real world, several new and not-so-new technologies are being refined and even redefined. Hot audio technologies include recordable digital audio and a slew of home-theater audio solutions.

DIGITAL RECORDING OPTIONS

Sony has declared 1998 "the year of the MiniDisc"—which basically means it's spending big bucks to promote a format that has, so far, been less than a roaring market success in the U.S. We've always liked the format for its sound quality, portability, and, of course, recordability. So have consumers in Japan and Europe. But, other than a prototype of a computer-based CD-to-MD recording/editing system, Sony displayed revamped and expanded lines of the basic home, car, and portable models.

Sharp, on the other hand, was showing (and is currently selling) a truly innovative

18 MD product. Its MD-X8 minisystem

allows users to digitally download and store audio from the Internet to a MiniDisc. Record companies and music services offer music on their home pages, and more than 40,000 Web sites broadcast Real Audio and Webcasts. You can find simulcast concerts, college sporting events, and recording samples of signed and unsigned bands on the Internet. The MD-X8 connects to a computer through an optional PCMCIA adapter. Once connected, the PC or laptop can be used to control many of the minisystem's functions, and to edit and title tracks using the computer keyboard. The system can also record music from other digital sources, such as DSS, Digital-Audio Tape (DAT), and, of course, CDs. The MD-X8, with three-disc CD changer, AM/FM digital tuner with 40 presets, front-loading MD player/recorder, and 80 watts of total power, has a suggested retail price of \$899.95. The Digital Sound Card with cable costs \$299.95.

One of the reasons that consumers have been reluctant to buy MiniDisc products is their unwillingness to begin collecting another whole set of hardware and software—car, home, and portable tape decks, CD players, and MD recorder/players. Now, however, it's possible to record your own CDs and play them back, with no loss of quality, on the equipment you already own. CD-Recordable (CD-R) recorders are still scarce, but they're out there, as are

CD-ReWritable (CD-RW) devices.

Although they offer CD-quality sound, in contrast with MiniDisc's "near-CD quality," CD-RWs can't match the editing or playback capabilities of MDs. For example, you can only re-write the last track on the disc—to replace an earlier track, you have to also erase all the tracks that follow it on the disc. Worse yet, because of CD-RW discs' low reflectivity, they can't be played back on most conventional CD players. (CD-Rs don't have that problem.)

Starting next year, Philips plans to redesign its whole line of CD players so that they will be MultiRead-compatible and will play CD-RWs. Pioneer's new DVD players also will play back CD-RWs (and presumably other manufacturers will follow suit). So, if you really want to buy a CD-RW recorder now, you can use it to record CD-Rs until you are ready to buy, and the manufacturers to sell, a new CD or DVD player that is compatible with CD-RW media. Finally, consumer audio CD-RW machines (but not PC CD-RW drives) require the use of special "consumer" blank discs that are more expensive because their cost includes a royalty payment. They also contain some anti-piracy features to prevent digital bootlegging.

Philips' Audio CD-Recorder, which has been available since last fall, allows you to make your own CD mixes, is compatible with both CD-R and CD-RW media, and has a suggested price of \$649. Philips also exhibited its OMNIwriter/12 CD-ReWriteable storage solution at ICES 98. The PC peripheral device allows users to read, write, and rewrite their CDs, and also can be used for true backup of large-capacity media. OMNI/12 can create CD-R and CD-RW audio discs, and can read CD-ROMs. CD-RW media can be read by DVD-ROM drives and can record DVD readable discs. The OMNI/12 has a suggested list price of \$499.

Pioneer, which has been selling CD-R recorders for the last four years, introduced the PD-R55RW re-writeable CD recorder at ICES. The unit features a sampling frequency converter for easy digital-to-digital recording of non-CD sources, such as MD, Digital-Compact Cassette (DCC), and DAT, and track-by-track digital synchronization. When recording from analog sources, an automatic level control system maintains a steady input level. The PD-R55RW is expected to be available this summer.

Marantz also introduced a CD-R/CD-RW deck. The DR-700 CD recorder automatically converts digital audio recorded at

different sampling rates to the 16-bit, 44.1 kHz CD standard when transferring data to disc. Optical and coaxial digital inputs and outputs are provided, as are analog connections for recording tapes or LPs. The DR-700 will ship in mid-1998; prices have yet to be announced.

HOME THEATER— SOUNDING GOOD!

Other audio news at ICES revolved around home-theater sound: Dolby Digital, THX, DTS, and Virtual Dolby.

The big news in 5.1-channel Dolby Digital is price drops. Sherwood, for instance, plans to have a \$399 Dolby Digital receiver on the market in late summer. Several other companies have models with expected street prices of less than \$450. Sharp displayed the first Dolby Digital mini-system. The CD-C492 features a 240-watt amplifier, a three-disc CD carousel changer, AM/FM digital tuner, double cassette deck, and six speakers. It will be available in May with a suggested retail price of \$699.95. Dolby Digital-



Technics' SH-AC500D can decode both Dolby Digital- and DTS-encoded source materials for playback through an audio system with 5.1 discrete channels.

ready receivers were also seen in abundance, with street prices as low as \$199.

DTS, or Digital Theater System, is making some inroads in the home-theater market. DTS delivers six channels of masterquality audio. The DTS algorithm encodes six channels of 20-bit digital audio information into the space previously allotted for only two channels of 16-bit linear PCM. Then, during playback, the DTS decoder reconstructs the original six channels of 20bit digital audio, said to be audibly superior to a CD's 16-bit linear PCM audio.

Dolby Digital is a standard audio type in the DVD-Video format, which means that all DVD players are DD-ready (although not all of them feature on-board Dolby Digital decoders, and not all DVD discs feature Dolby Digital soundtracks). DTS, on the other hand, is an option that is available to the developers of DVD discs.

Technics unveiled its SH-AC500D DTS/Dolby Digital Decoder, which, when connected to a DTS-ready source and an

audio system with 5.1 discrete channels (left, center, right, left surround, right surround, and subwoofer), will deliver six channels of "sonic excellence" from any DTS-encoded DVD, Laser Disc (LD), or CD. A DD-ready sound system and a DDencoded source are required to hear Dolby Digital material. The DTS/DD decoder will be available in May with a suggested retail price of \$399.99.

Meanwhile, the first DTS-capable DVD players were introduced at ICES 98. The DVD-890 from Marantz, for instance, can handle both Dolby Digital 5.1-channel soundtracks and six-channel DTS-encoded DVD, when the player is hooked up to a DD- and/or DTS-equipped receiver. (The first DTS-encoded DVDs are currently becoming available.) The DVD-890, with a suggested price of \$699.99, will be shipping in the second quarter of 1998.

Also unveiled at ICES 98 were a variety of THX-certified Dolby Digital/DTS products-and Dolby Digital and DTS are credited with spurring the awareness, acceptance, and even sales of Home THX products. "As more and more Dolby Digital and DTS products come to market, it's interesting-and encouraging-to see that a growing proportion of those products are part of the Home THX Program," noted Marc Spector, director of marketing for the THX Division of Lucasfilm Ltd. "It certainly seems that manufacturers are responding to the growing sophistication of the home-theater market by further enhancing the sophistication of their products with THX Certification."

A small sampling of the new THX-certified products include DVD players from Denon, Meridian, Pioneer, and Runco, which showed a 200-disc DVD changer PC-based controller: Dolby Digital/DTS-capable system controllers from Adcom, Audio Design Associates (ADA), Lexicon, Madrigal, McIntosh, and Meridian; an integrated Dolby Digital home theater system from Denmark-based Jamo, which includes six active speakers and a digital controller; and in-wall speakers from the newest THX licensee, Sonance.

In related news, Lucasfilm announced its intentions to introduce later this year a new set of THX certification standards that could be applied to mid-priced audio products. Spector said that the new standards, still in the development phase, might have a different logo than that carried by standard THX-certified products.

What if you want the home-theater experience without the fuss, the muss-or the alphabet soup? Two companies displayed "simple solutions" to home theater. Boston Acoustics' SoundBar Cinema places three speakers (right, left, and center) in a rectangular set-top box that also contains amplification, equalization, a Dolby Pro Logic Decoder, and Q-Sound processing, which widens the front image. A single separate speaker handles the surround channel. The SoundBar Cinema.





Sonance has joined the roster of THX licensees and is offering a pair of THX-certified in-wall home-theater speaker systems featuring polypropylene and aluminum cone drivers, plus a directable midrangel tweeter assembly.

with preprogrammed remote control, is available at a suggested list price of \$799.

Each of the two initial offerings in Pioneer's SimpleSolution HTV Series consists of a single slim-line unit that sits atop a TV and uses Virtual Dolby to create the illusion that specific sounds come from any point surrounding the listener. The main unit contains two high-power amplifiers that power two full-range speakers and a subwoofer. The HTV-1, with a 30-wattper-channel amplifier and a 60-watt amp for the subwoofer, and a preset remote control, will be available in June with a suggested price of \$429. The 40/120-watt HTV-2, with learning remote, will be available in September with a suggested price of \$499.

DVD-AUDIO

During the 1998 ICES, the DVD WG-4 Audio Working Group announced that it had released a draft of its DVD audio specifications to DVD Consortium members, major music industry associations, the Recording Industry Association of America (RIAA), the Recording Industry Association of Japan, the International Federation of the Phonographic Industry, and WG-4 members. The Group hopes that feedback from those associations will help shape the final specifications for the DVD-Audio format, which will have to address copy-protection issues in a manner that is acceptable to the recording industry 19



You can enjoy DVD video on-the-go with Panasonic's DVD-L1 portable DVD player with built-in 5.8-inch widescreen LCD monitor.

as well as consumers.

WG-4's goal is to "create the music industry's next-generation format using the superior disc storage capacity of DVD." In contrast to the current DVD format, the audio specifications utilize the disc capacity by emphasizing improved next-generation digital sound quality rather than the playback of 135 minutes of video. When the specifications are finalized, DVD Audio will join DVD Video and DVD ROM as a "compatible family of formats."

DVD AND DIVX NEWS

DVD video hardware and software have been selling quite well for a new product category, although sales have not been as brisk as manufacturers had initially hoped. From last March, when they were introduced, through the end of 1997, manufacturers shipped more than 300,000 DVD players. It is estimated that 40% to 45% of those units were actually purchased, which means that about 125,000 U.S. households now have DVD players. For comparison's sake, 35,000 CD players sold in 1983, the first year they were on the market; VCRs were introduced in 1975 and the 200,000th unit sold in 1977.

At least a dozen manufacturers were exhibiting DVD players at ICES 98. Most showed second-generation units, although there were some new players in the DVD field, including Hitachi and Sharp. Some of the latest DVD players feature DTScompatibility, others add virtual surroundsound enhancements to two-channel 20 audio, and several offer component video outputs. There are also a couple of new DVD product categories: portables and changers.

Panasonic's DVD-L1 is a portable DVD player with a 5.8-inch widescreen LCD and built-in stereo speakers. It offers 10-bit video DAC and 96 kHz/24-bit DAC for linear PCM audio. Its rechargeable battery provides two hours of play time, and an included AC adapter allows it to be used as a home DVD player as well. Available this spring, the DVD-L1 has a suggested retail price of \$1299.

Samsung calls its P-Theater "the world's smallest portable DVD player." We won't argue with that, considering it weighs in at two pounds and measures approximately $8 \times 6\frac{1}{2} \times 2$ inches. Resembling a portable CD player, the P-Theater comes with a headset viewer, similar to virtual-reality goggles, that is said to create the sensation of looking at a 40- to 70-inch screen. The P-Theater will ship later this year; no price has been announced.

Sharp's DVD-550 is not portable, but it is smaller than most. Designed as a companion piece to the company's Dolby Digital minisystem, mentioned above, it has a 270mm-wide footprint. The player has a built-in Dolby Digital decoder, and component-video and digital optical outputs. It will be available this spring at a suggested price of \$749.

At the show, Runco debuted its THXcertified SAR-200, a 200-disc DVD changer that comes with the Runco Theater Manager, a single-zone controller for home multimedia systems. Compatible



Sharp's small-footprint DVD player is designed to go with the company's Dolby Digital minisystem.

with CDs as well as DVDs, the SAR-200 is currently available at a suggested retail price of \$14,995. A 60-disc DVD changer from Fisher will ship to the professional and institutional markets this fall, at a price that has yet to be announced.

Also making news-and waves-at ICES 98 was Digital Video Express, a.k.a Divx. The company was at the show promoting its pay-per-view version of DVD, which is backed by Circuit City. Divx displayed prototypes in a nearby hotel suite, and manufacturers including Zenith, Panasonic, and Thomson announced plans to sell Divx players this year.

Divx DVD players are compatible with all DVD titles and CD audio discs, but Divx discs won't play on today's "open" DVD players. Divx movies will be available as rentals, costing between \$5 and \$7 for a 48-hour period, during which time they can be watched as often as you like. After that, you can keep the disc. But if you want to watch it again, you must pay for each additional 48-hour viewing period. An on-screen menu and on-board modem will allow you to order more time, and view your billing record, and will allow the authorization center to "unlock"

Said Divx chairman Richard Sharp, who is also the chairman of Circuit City, "Divx is a feature and not a format. A Divx player starts as a fully functioning DVD player, and adds this capability to it." It allows the consumer to "watch movies at home in a substantially different model," he added.

IT'S A WRAP!

All this talk of new technologies barely scratches the surface of the Consumer Electronics Show. Computers, communications, home-office products, accessories, mobile electronics, home theater, camcorders, and much more are all represented at the show. For a glimpse at the "best of the rest," see next month's Innovations '98 Wish List round-up.



A BEGINNER'S PROPAGATION

How do radio waves get from here to there? In this article we will present some of the basic principles of RF propagation and give pointers on how you can use this information as a radio amateur or SWL.

KARL T. THURBER. W8FX

ave you ever wondered why a signal generated several hundred or thousand miles away reaches your location without the aid of connecting wires? After reading this article you should have a pretty good understanding of how and why this is possible. In addition to discussing basic radio propagation principles and techniques, we will also cover the electromagnetic spectrum; the nature of radio waves; the regions of the Earth's atmosphere; sunspots and how the sun affects propagation; radio propagation modes and parameters; VHF and UHF propagation modes; using propagation charts and making forecasts; the role of personal computers (PCs) in forecasting; and sources of solar, geomagnetic, and propagation indices and data. Before we get into propagation details, let's start with what constitutes the electromagnetic spectrum.

The Electromagnetic Spectrum. The radio spectrum extends from a frequency of a few hertz (Hz), or 108 meters in wavelength, to about 300 gigahertz (GHz), or $1 \text{ mm} (10^{-3} \text{ m})$. That is but a small part of the total electromagnetic spectrum, which extends to about 1 attometer (10⁻¹⁸ m), or a wavelength of one-quintillionth of a meter. Figure 1 shows the total electromagnetic spectrum in terms of increasing wavelength (or decreasing frequency).

Frequency-wise, those frequencies in the lowest portion of the spectrum (ranging from zero to 3 Hz) are known as ultra-low frequencies (ULF). Just above ULF lies another band called extremely low frequencies (ELF), which cover a range of 3 Hz to 3 kHz. Above that arouping, ranging from 3 kHz to 30 kHz, is the very low-frequency (VLF) range. Next are the low frequencies (LF), from 30 kHz to 300 kHz. The medium frequencies (MF) extend from 300 kHz to 3000 kHz (3 MHz).

From 3 MHz to 30 MHz are the high frequencies (HF). Above HF are the very high frequencies (VHF), from 30 MHz to 300 MHz. The ultra-high frequencies (UHF) extend from 300 to 3000 MHz, or 3 GHz. From 3 GHz to 30 GHz are the super high frequencies (SHF), and from 30 GHz to 300 GHz, the extremely high frequencies (EHF).

In this article, we'll be concerned with but a small portion of the total electromagnetic spectrum—covering long wave (LF) through the AM broadcast band and medium wave (MF), shortwave, VHF and UHF, and the microwave frequencies (low end starts at about 1 GHz).

The Fundamental Nature of Radio Waves. Radio communication is accomplished via electromagnetic waves, which travel through the Earth's atmosphere, Like light, radio waves are propagated as electromagnetic radiant energy.

Reflection, refraction, and diffraction, or some mix thereof, play an important role in radio-wave propagation, Reflection can occur at any boundary between materials with a different dielectric (non-conducting) constant. Radio waves can be reflected by ionized atmospheric layers, buildings, air mass boundaries, water, or the ground. Atmospheric reflection plays a large part in communication. Without an atmosphere, such as on the Moon or on other planets, we would not be able to enjoy the type of radio propagation we currently experience.

Refraction—the bending of radio waves as they pass at an angle from one medium to another-is common at boundaries between air masses; it is particularly noticeable at VHF, UHF, and microwave frequencies.

The term diffraction refers to the irregular spreading of waves due to interference of one part of the wave with another part. It also describes a change in the direction and intensity of radio waves as they pass by an obstacle or aperture. Diffraction is related to scattering a "disordered" change in the direction of propagation when waves encounter matter, something like what happens when light tries to penetrate fog.

A practical way to classify radio waves is by propagation: ionospheric, tropospheric, or ground waves. Ionospheric waves (also known as sky waves) make up most of the transmitted electromagnetic radiation. HF radio waves are propagated as sky waves or ground waves, or a combination of both modes. Sky waves reflected from the ionosphere can traverse great distances, and enable global communication. Ground wave refers to signals that travel close to the Earth (though not necessarily touching it) and do not leave the lower atmosphere. Ground waves, which can include waves that follow the Earth's curvature by bending in the lower atmosphere or troposphere a propagation form known as tropospheric bending—are not very useful for long-distance communication because they are greatly attenuated if they travel more than few dozen miles.

The term surface wave often is considered synonymous with ground wave, but, strictly speaking, the surface wave is a wave that travels in contact with the Earth's surface. Because of high attenuation, its propagation range is limited to about 100 miles or so, depending on wavelength and several other factors. Since attenuation increases with frequency, surface waves are of little value on HF. Such waves are most useful for low- and mediumfrequency transmissions, such as the standard AM broadcast band.

of air surrounding the Earth, reaching elevations of more than about 500 statute miles. The atmosphere is divided into several regions or layers—the troposphere, stratosphere,

The Earth's Lower Atmosphere.

The Earth's atmosphere is the body

and ionosphere. (There are other layers, but those listed are the ones with which we are most concerned.) Beyond the ionosphere lies the magnetosphere, as shown in Fig. 2. (All distances and distance conversions listed are approximate.) For the moment, we will concern ourselves with only the two lowest regions; the troposphere and the stratosphere.

The troposphere—which lies between the surface of the Earth and the tropopause (the region that separates the troposphere

from the stratosphere and varies in height from about 5 miles at the poles to 11 miles at the equator)—is the lowest layer of the atmosphere. The troposphere plays a major role in VHF and higher frequency propagation. Immediately above the troposphere lies the stratosphere, a relatively calm region of the atmosphere that is located from about 5-30 miles above the Earth's surface. The stratosphere shows little temperature change throughout its height. About 99 percent of all atmospheric gases are found within the troposphere and the stratosphere.

The Upper Atmosphere. The ionosphere is divided into three major regions or layers: D. E. and F. in order of increasing altitude and electron density. Each layer plays a distinct role in ionospheric propagation, and each reflects or refracts radio waves depending upon the frequency and angle of arrival of the incident energy. The two lower layers of the ionosphere, the D and E regions, are absorbing layers, while the F layers are reflecting layers. The D layerwhose electron density is under direct solar control and in proportion to the sun's height or zenith angle forms at from 30 to 55 miles above the Earth in daylight. The D layer peaks at about noon and mostly dissipates after sunset; it is also higher in summer than in winter. The D layer absorbs energy at the low end of the HF spectrum. The signal-strength reduction can be considerable.

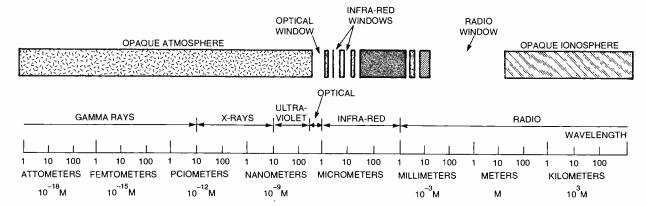


Fig. 1. The electromagnetic spectrum is an array of radiant energies. In order of increasing wavelength (smallest to longest) or decreasing frequency (highest to lowest), the types of electromagnetic radiation are gamma radiation, x-rays, ultraviolet radiation, visible light, infrared radiation, microwaves, and radio waves. The illustration shows the total spectrum in terms of wavelength and depicts the atmosphere's relative transparency-very important in understanding propagation concepts.

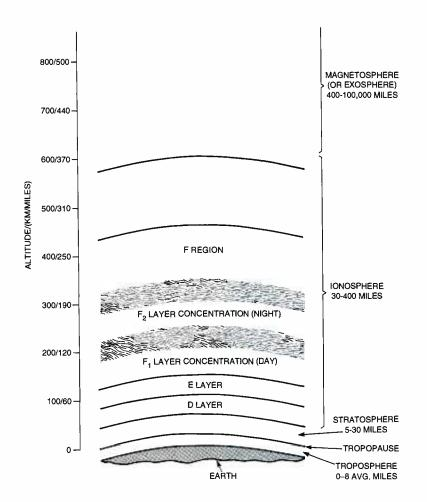


Fig. 2. Depicted here are the major regions of the Earth's atmosphere—ranging from the troposphere (the lowest region) through the stratosphere, ionosphere, and magnetosphere.

especially during daytime.

The E layer—the lowest layer that can refract HF signals—develops during the day at between about 60 to 70 miles above the Earth. It, too, is under strong solar control, with its ionization density reaching its maximum after noon and falling to a low nighttime level after sunset. However, the E layer does not completely disappear at night. The E layer has daily and seasonal variations that are similar to those exhibited by the D layer. Signals can propagate between two points via the E layer, as they do via the F layers. However, the maximum ground distance in one E-layer hop is only about 1200-1300 miles. Thus, more hops are usually required on DX paths. The DX, or long-distance HF communication, often is the result of both the F and E layers getting into the act in a variety of "mixed" propagation modes.

At elevations ranging between about 130 and 260 miles above the

Earth's surface, the F layer is the highest ionospheric region. Long-distance HF communication is most influenced by F-layer ionization. In the daytime, the F layer splits into two parts: F_1 (at roughly 140 miles), and F_2 (at about 200 miles). At night and during the wintertime, the F_1 and F_2 layers recombine into a single F layer.

The F_1 layer, like the E layer, is under strong solar control and reaches maximum ionization about an hour after noon. When the $\ensuremath{\mathsf{F}}_1$ region exists as a separate layer, its propagational effects are similar to those of the E layer. The F2 layer is the highest layer. It usually has the highest electron density and is of great value in HF ionospheric propagation, but it is characterized by much variability. The height of the F2 layer and its density depend on a variety of factors, including local time, season, sunspot cycle, latitude, and lonaitude. The maximum electron density of the F₂ layer usually occurs well after noon, sometimes even in the evening. The layer decays slowly at night. At mid-latitudes, the height of maximum electron density is higher at night than in the daytime, while at equatorial latitudes, the opposite occurs. The maximum Earth distance of one F_2 layer hop is about 2500 miles, readily enabling global communication via multiple hops.

While we're most concerned with the ionosphere, let us not forget what lies beyond—the magnetosphere, at roughly 400 to 100,000 miles above the Earth. This shell is an asymmetrical magnetic envelope which shelters the Earth from solar wind (a stream of ionized particles ejected from the Sun at high speeds) by deflecting it into space. The ionosphere lies closer to the Earth, but there is considerable coupling (both electric and magnetic) between these two layers.

How The Sun Affects Propagation.

Solar dynamics have everything to do with propagation, just as they have a great deal to do with everything on Earth. The density and nature of the ionosphere is directly dependent on the amount of solar radiation that reaches the Earth. Sunspots are the sun's easiestobserved characteristic. (You may even have seen these dark spots or blemishes that appear periodically in groups on its surface.) They are probably caused by intense, localized magnetic fields trapped below the sun's surface. Sunspots are the source of flares, which are violent solar events that produce a variety of radiation, including high-energy particle cosmic radiation, low-energy particle radiation, and electromagnetic radiation, each of which has an effect on propagation.

Since the earliest days of observing solar activity, our measure of that phenomena has been based on counting sunspots. Radio propagation conditions vary with sunspot number and size, affecting both maximum usable frequency (which is the upper frequency at any given time for which a particular propagation path is possible) and signal absorption (which increases as the ionizing radiation increases). The sunspot number and solar flux are used as indirect




Fig. 3. Pacific-Sierra Research's HFx is a popular Windows HF propagation prediction program. The HFx Hop Mode model generates field strength, mode, availability, and signal-to-noise ratio (S/NR) for a given date, transmitter and receiver pair, frequency, and antenna type. The program displays the data in several formats, including a graphic of sky wave ionospheric hops for each frequency at one-hour intervals, as shown here.

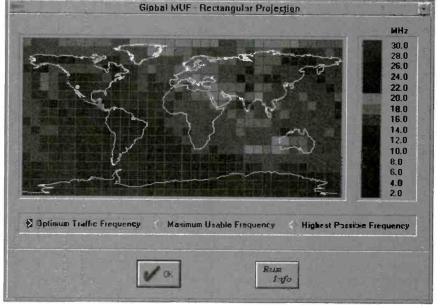


Fig. 4. The HFx Global MUF model generates a color map of Maximum Usable Frequency (MUF). Frequency of Optimum Traffic (FOT), or Highest Possible Frequency (HPF). Using this model, you can determine the best frequencies to reach any part of the world. Global MUF geometry is depict-24 ed here on a rectangular projection.

measures of that radiation.

The International Sunspot Number (ISN) is used as an approximation of general solar activity. However, the ISN isn't just a simple count of visual spots, but instead involves a complex formula that takes into account other factors, such as sunspot grouping and size. The variation of ISN falls into well-documented long-term yearly patterns or sunspot cycles. The ISN can vary from near zero at sunspot minima to well over 200 at the peak. Most propagation models and programs require that the sunspot number be specified, while others let you use solar flux. Generally, the 2800 MHz (10.7 cm) solar flux, which varies from about 60 to 300, is considered to be a somewhat more dependable (yet still indirect) measure of radio noise coming from the sun.

Although both sunspot number and solar flux are used as activity measures, there isn't an exact mathematical relationship, especially if daily data is examined. But there is a fairly close correlation between the two if a 12-month running average (smoothed sunspot number, or SSN) for both sunspots and solar flux is used. Episodes of solar activity have a number of terrestrial effects. Ionospheric propagation is susceptible to several kinds of short-term disturbances, which upset the ionospheric electron configuration, thereby affecting propagation. The disturbances weaken signal levels and, in some cases, make them disappear entirely. A sudden ionospheric disturbance or SIDs—which can last from just a few minutes to several hoursor shortwave fadeout (SWF) occurs when x-rays emitted by a solar flare reach the sunlit portion of the D layer, increasing the electron density and absorption rate of that layer.

An event known as Polar Cap Absorption (PCA), caused by high energy protons from large solar flares, occurs as a result of intense ionization of the polar ionosphere. PCAs, which begin about 15 minutes to several hours after protons are ejected from the Sun, may last from about an hour to 60 hours or more. lonospheric storms are caused by a variety of solar phenomena, such as coronal hoies, coronal mass electlons, and solar flares. The storms last

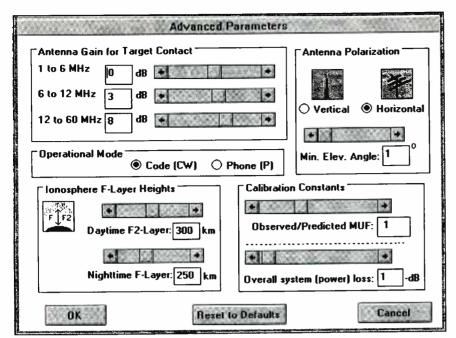


Fig. 5. SKYCOM 2.0, from Fuentez Systems Concepts, Inc., is an easy-to-use Windows program that presents a "quick-look" prediction for "yes-no-maybe" contact possibilities; you can also obtain a detailed report. Shown here is the Advanced Parameters Window, where you can fine tune the program to better reflect prevailing conditions or set up "what if" scenarios.

from a few hours to several days, and some disturbances recur in step with the Sun's 27.5-day rotation on its axis. Although ionospheric storms are difficult to predict, they occur in conjunction with geomagnetic storms, so aeomagnetic field disturbances are an indicator of ionospheric disturbances. Severity is indicated by the A and K indices included in the geophysical alert (Geoalert) broadcasts from the National Institute of Standards and Technology (NIST) radio stations WWV and WWVH, In general, maximum usable frequencies or MUFs decrease and absorption increases as geomagnetic field activity increases. Ionospheric and magnetic disturbances may be accompanied by visible auroras. Solar radiation is not constant by any means. There are both relatively short- and long-term solar cycles that must be dealt with.

Sunspot Cycles. The first solar cycle is short-term, based on the sun's own approximate 27.5-day rotation period, which can be observed visually by noting the periodic appearance of sunspots on the surface. Generally, sunspots reappear every 27.5 days, so that ionospheric propagation conditions tend to recur with that cycle. Since both

geomagnetic activity and solar flux reflect the rotation period, you can make good short-term predictions for up to about a month in advance.

The number of sunspots reaches a maximum every 11 years (10.7 vears to be precise), although the period varies from about 7 to 17 vears. Cycle 19, which peaked in 1958, was the highest cycle recorded, with an average SSN of over 200. Experts generally agree that we passed through the trough or low point between Cycle 22 (which began in September 1986) and the current dawning Cycle 23, in mid-1996. Presently sunspots are again beginning their awaited climb, and DX conditions are starting to improve.

Long term predictions, such as deciding when a sunspot cycle has ended and another has begun, or even forecasting next year's conditions, is problematic. Doing so is a complex scientific endeavor that involves a variety of sophisticated techniques, all of which are beyond the scope of this article. Luckily, forecasting the next day's, week's, or month's radio conditions isn't all that difficult. The task has been simplified by easy-to-use propagation charts in popular radio journals, as well as some excellent computer software developed for that purpose.

High Frequency Communications. Most long-distance HF communication depends on the bending (refraction) of waves in the ionosphere, which consists of ionized regions caused by the Sun's x-ray and UV radiation. That ionization is intense enough to affect the properties of electromagnetic waves propagated through it. Upon entering the ionosphere, HF waves are refracted in proportion to the layer's ionization and the signal's wavelength. If the ionization is large enough, waves reaching the ionosphere are bent back toward the Earth as if they had been reflected, thereby enabling distant reception. However, there is a maximum frequency, at a given elevation angle, for which a transmitted signal will be refracted back to Earth. Higher frequencies, at the same elevation angle, penetrate this layer and may travel into space.

The highest frequency at which a wave is returned to Earth at vertical incidence (at ninety degrees or zero ground distance) is known as the vertical incidence critical frequency (or simply critical frequency). For communication between two points on Earth, vertical incidence serves no purpose-oblique propagation is necessary, and this method is directly related to the critical frequency. At transmissions above the critical frequency, the steepest angle at which a signal is reflected back to Earth is called the critical angle. Signals transmitted at angles greater than the critical angle pass through the ionosphere and do not return to Earth. Thus, depending on the critical angle and signal frequency, there is some distance beyond which there are no signal return, hence no sky wave. The area between the limit of ground wave range and the innermost edge of signal returned from the ionosphere is called the skip region (also known as the skip zone or dead zone), since sky wave signals simply skip over it.

The length of the skip zone is the skip distance—i.e., the shortest distance that can be reached by a refracted wave at a given frequen- 25 cy, or the distance between the transmitter site and the ionospheric signal return. To reach shorter distances, you must use lower frequencies, although the signal may be heard weakly within the zone due to scattering effects.

Radio Propagation Modes and Parameters. Signals can travel from transmitter to receiver by one, two, or multiple hops. Propagation configuration modes can involve one or more F-layer (F2) hops, one or more E-layer hops, or a combination of the two, with a ground reflection between adjacent hops. If the wave simply is reflected midway between points, it is referred to as one-hop mode. Two-hop mode is when the signal is reflected twice by the ionosphere and once by the around. The reflecting layer can be the F2 or the E layer—the E layer often is ionized sufficiently to reflect waves at low frequencies. Over long distances, different ionospheric conditions exist at each reflection point, so multiple hops can be quite complex.

Multihop paths that span the day/night boundary often involve a combination of E- and F-layer reflections, and are referred to as either Flayer modes, E-layer modes, or mixed modes. Recall that the maximum single-hop F₂-layer distance is about 2500 miles, while E-layer reflection is about 1250 miles; longer paths require multiple hops.

The range of frequencies that support communication between two particular points are of areat interest to radio amateurs and shortwave listeners (SWLs). The MUFwhich is influenced by absorption, transmitter power, antenna gain, receiver characteristics, type of service, and noise conditions—is the highest frequency at which a radio wave can propagate between two points at a given time by ionospheric refraction alone. Because of the great variability in the Earth's ionosphere, predicted MUFs on a given path aren't absolute values; rather, they are statistical. Predicted MUFs are median values: the actual value exceeds the predicted MUF 50 percent of the time; the other 50 percent of the time, it is less than that predicted. In general, transmission 26 just below the MUF for a particular

FOR MORE INFORMATION

Suggested Readings

The ARRL Antenna Book. Eighteenth Edition, 1997. The American Radio Relay League, Inc., Newington, CT.

The ARRL Handbook for Radio Amateurs, Seventy-Fifth Edition, 1998. The American Radio Relay League, Inc., Newington, CT.

The ARRL Operating Manual, Sixth Edition, 1997. The American Radio Relay League, Inc., Newington, CT.

Boithias, Lucien. Radiowave Propagation, 1988. McGraw-Hill, Inc., New York.

CQ Amateur Radio Almanac, 1997. CQ Communications, Inc., Hicksville, NY Davies, K. lonospheric Radio, 1990. Peter Peregrinus, Ltd., London, U.K.

Fiedler, LTC David M. and Ed Farmer, AAZM. Near Vertical Incidence Skyware Communication, Worldradio Books, P.O. Box 189490, Sacremento, CA 95818.

Jacobs, George, W3ASK, Theodore J. Cohen, N4XX, and Robert B. Rose, K6GKU. The NEW Shortwave Propagation Handbook, 1995. CQ Communications, Inc., Hicksville, NY.

Lee, J.G., W6VAT. An Introduction to Radio Wave Propagation, 1991. Bernard Babani Ltd., London, U.K. (distributed by Electronic Technology Today Inc., Box 240, Massapequa Park, NY 11762-reference publication BP293).

McNamara, L. F. Radio Amateurs Guide to the Ionosphere, 1994 Melbourne, FL: Krieger Publishing Co.

NIST Special Publication 432, NIST Time and Frequency Services. Boulder, CO. Time and Frequency Division, National Institute of Standards and Technology, June 1991.

NISTIR 5042-2, NIST Time and Frequency Bulletin. Boulder, CO: Time and Frequency Division, National Institute of Standards and Technology, February 1996 (published monthly).

NOAA Technical Memorandum ERL SEL-80. A Radio Frequency User's Guide to the Space Environment Services Center Geophysical Alert Broadcasts. Boulder, CO. Space Environment Laboratory, June

Pocock, Emil, W3EP. Beyond Line of Sight: A History of VHF Propagation from the Pages of QST. 1992. The American Radio Relay League, Inc., Newington, CT.

Thurber, Karl T., Jr. "Long Delayed Echoes: Fact or Fancy?" Popular Electronics, August 1995.

Names and Numbers

Here are the names, addresses, and telephone numbers for related products and services. Also included is contact information on several popular propagation prediction software programs (note the several programs with similar names)-information may be subject to change.

Collins Avionics & Communications Division, 350 Collins Road N.E., Cedar Rapids. IA 52498. Tel. 800-321-2223. (PropMan program).

Jacques d'Avignon, VE3VIA, 965 Lincoln Drive, Kingston, ON Canada K7M 4Z3. Tel. 613-634-1519. (North American distributor for the ASAPS program developed by IPS Radio and Space Services, P.O. Box 5606, West Chatswood, N.S.W. 2057, Australia).

Engineering Systems, Inc., P.O. Box 939, Vienna, VA 22180. Tel. 703-687-3000. (Skycom. DOS-based program).

Fuentez Systems Concepts, Inc., 11781 Lee Jackson Highway, Suite 700, Fairfax, VA 22033. Tel. 800-989-1447. (SKYCOM 2.0. Windows-based program).

Kangaroo Tabor Software, Rt. 2, Box 106, Farwell, TX 79325. e-mail: ku5s@ wtrt.net. Web: www.wtrt.net/~ku5s. (Wizard2. Communications analysis prediction).

Pacific-Sierra Research Corporation, 2901 28th Street, Santa Monica, CA 90405. Tel. 800-820-4PSR. Web: www. psrv.com/hfx/. (HFx program).

Skywave Technologies (Jacob Handwerker, W1FM), 17 Pine Knoll Road, Lexington, MA 02173; Tel. 617-862-6742. (IONSOUND and IONSOUND PRO pro-

W6EL Software, Sheldon C. Shallon, 11058 Queensland St., Los Angeles, CA 90034. (MINIPROP PLUS program).

Xantek. Inc., P.O. Box 834, Madison Square Station. New York, NY 10159. Tel. 212-566-8240. (Super DX EDGE grayline computer program and slide rule based grayline calculator).

Websites

http://solar.uleth.ca/solar/-Solar Terrestrial Dispatch (in Canada), home

www.dxlc.com/solar-for various solar activity reports (courtesy DX Listeners Club of Norway)

www.ngdc.noaa.gov-National Geophysical Data Center

www.sel.noaa.gov/-Space **Environment Center**

Also check numerous programs found on assorted ham-related bulletin boards.

"I needed a refresher in fundamenals and a piece of paper that said I ad a degree. CIE gave me both."

Louis P. Briant Senior Engineer Sentel Corp.

"CIE allowed me to use my G I. Bill benefits and independent-study allowed me to continue my studies while deployed."
Charles Hooper

Electronics Senior Chief U.S. Navy

The tack that I intended to continue cursuing my Associate Degree with CIE was a key facto; in being considered for my current position."

Annamarie Webster

Pro ect Engineer -Instrumentation Ketchikan Pulp

My associates at work recomrended CiE...The 'essons were tructured so they were easy to emprehend.

Vincent R. Buescher Communications Technician

reenro. ed and received my A.A.S. gree from CIE because of the od experiences I had in one of Es career courses

Maurice M. Henthorn, Jr. Electronic Technician The Denver Post

It's Not Just Training

Independent study from CIE will give you the skills you need to win your own

independence in a successful career.

At CIE, we pride ourselves in keeping pace with the latest developing technologies. In turn, this assures our students that upon graduation they can mesh seamlessly into a variety of exciting and rewarding technologybased careers.

Back in the 1930's. we specialized in teaching radio and television sciences. Today, it's computer technology, programming, robotics, broadcast engineering, information systems management, and the electronics behind it all.

But some things have not changed, like the desire of CIE's faculty and staff to see their graduates succeed.

That is why at CIE we teach not only the hands-on, practical aspects of electronics technology, but also delve into the "why" behind today's technology. Why does it work the way it does?

The insights to be gained from such a broad, rich and comprehensive

education at CIE matches or exceeds those gained through

traditional commuter institutes while providing an education schedule to match your commitments and lifestyle.

Our patented learning program is specifically tailored for independent study and backed up by a caring team of professional educators who are at your call whenever you need their help.

At CIE, we'll match our training with your background and career goals and help you decide which of the many career courses that we offer suits you best. We offer an Associate Degree Program and through our affiliation with World College a Bachelor Degree



Computer Programming



Electronics Technician

Program.

If you have the sincerity, the smarts and the desire, CIE can make it happen. CIE is already the institute of choice for many Fortune 1000 companies. Why shouldn't you be next?

....It's an Education.

	_
	1 -
477	

1776 East 17th Street Cleveland, OH 44114 (216) 781-9400 • 1-800-243-6446

YES! Please s	end me more information on):
CIE's Associate Degre	e Program	

CIE's Associate Degree Program

□ CIE's Career Courses

☐ World College's Bachelor Degree Program

Address____

_____ State _____ Zip___

Check for G.I. Bill

Active Duty Veteran

AH 116

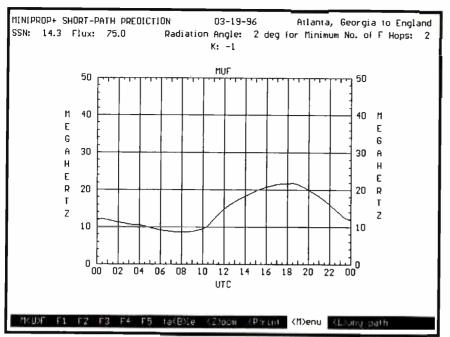


Fig. 6. MINIPROP PLUS 2.5 has significant graphical capabilities. Shown here a display of predicted MUF with a resolution of 30 minutes. The prompt line selections on the graph screen also allow you to view a graph of predicted signal levels or signal-to-noise ratio (S/NR) on each prediction frequency.

path produces the strongest signals. But for long paths, the true feasibility of communication is determined mainly by the MUFs of hops close to the transmitter and receiver. The MUF for the entire path is the lowest MUF.

There are also lower limits to useful communications frequencies over a given path. The lowest usable frequency (LUF)—which is determined by many of the same types of factors that govern the MUF—is the lowest frequency that is effective for ionospheric propagation between two points. If the LUF exceeds the MUE you have a "radio" blackout" and will probably be unable to maintain communication over the path.

The highest possible frequency (HPF) is often given in addition to the MUF. The predicted frequency supported by the ionosphere is higher than the predicted MUF 10 percent of the time. Ninety percent of the time the predicted frequency is lower than the MUF and is called the frequency of optimum traffic (FOT).

Unusual HF Propagation Modes. Here you have the basic modes of propagation; however there are some unusual propagation phenomena—such as F-layer grayline 30 and long path propagation, nonreciprocal communication, ionospheric fading, auroral propagation, backscatter, sidescatter, and ducting, to name just a few—that may be encountered.

F-layer grayline propagation is a special form of propagation surrounding the unusual ionospheric configuration along the fuzzy "twilight zone" between day and night. The grayline (terminator), which generally runs north-south but can vary, extends completely around the Earth. Grayline propagation is very efficient, so it can be one of the best HF-communication modes, even with low power transmitters and modest antennas. However, at any given location, grayline conditions exist for only about two hours a day: when one station is in sunrise and the other in sunset (or vice versa)—one hour in the morning (plus and minus 30 minutes from sunrise) and one hour in the evening (plus and minus 30 minutes from sunset).

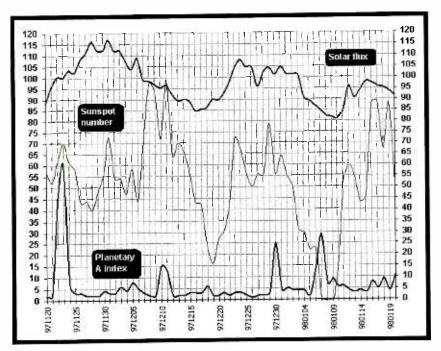
Usually, long-distance HF communication takes place along the shortest great circle path (the "short path") between points, which is always less than about 12,400 miles, or half the Earth's circumference. But you can sometimes make contact in the opposite direction, the long way around the Earth ("long

path"). Although the great circle distance traveled by the radio waves may be longer, the absorption is less (due to the path traveled being in darkness). That type of propagation can be useful if the short path isn't open for communication. However, when both paths are open at the same time, you may hear an echo in the received signal due to the phase differences between the paths traveled by the incoming waves.

Normally, radio propagation is a two-way street. But because of atmospheric anomalies, especially differences in the junctions between ionospheric layers at the path ends, it is possible for signals to travel only one way over the path; that phenomena is called non-reciprocal communication, or one-way skip. It is more common to have a significant difference in signal strength at one end of the path, rather than the complete absence of the signal.

lonospheric fading is the variation in signal strength caused by a gradual change in the nature of the transmission medium, where signals rise and fall over a few seconds to a few minutes. That phenomenon is usually caused by the interaction of several radio waves from the same source arriving (essentially out of phase) via different propagation modes. Stronger signals result from radio waves that arrive in phase and thus combine, while weaker signals are a result of out-of-phase sianals arriving together. A variety of ionospheric phenomena can cause fading. Even signals arriving over a single path can fade due to changes in the ionospheric medium over the path.

Auroral propagation (aurora) is caused by sudden outbursts of solar activity wherein particles are ejected from the Sun. Some of those particles reach the Earth's atmosphere about 24 to 36 hours later, where they are channeled to the polar regions by the Earth's magnetic field. That causes a reaction with the Earth's magnetosphere and its magnetic field. The upshot often is a visible auroral display (the northern and southern lights) as well as a radio aurora—a sort of fluorescence of the E layer which tends to reflect radio signals above about 20 MHz.



The solar terrestrial activity report (updated January 21 1998 at 0410 UTC)—downloaded (www.dxlc.com/solar) partially from data of the Sunspot Index Data Center in Brussels, and reproduced courtesy of Jan Alvestad.

Backscatter—the scattering of a signal at the point where the ionospherically propagated signal arrives—helps to fill in skip zones. Sidescatter is similar, but the groundscatter zone is somewhat off the direct line between the two stations. Both effects are particularly noticeable on the amateur 10meter (28-MHz) band.

Ionospheric and magnetospheric ducting also may occur. In ionospheric ducting, signals may even become trapped in a duct (similar to a waveguide), possibly between the E and F layers, perhaps circling the world several times, traveling from one end of the ionospheric duct to the other. That phenomenon may be a major cause of so-called "Long Delayed Echoes" (LDEs) on HF signals. Ducting on VHF, UHF, and microwave signals may occur in the magnetosphere, rather than in the ionosphere, which largely is transparent to such higher frequencies.

VHF and UHF Propagation Modes.

At one time people believed that communication on VHF and higher frequencies would be strictly line-ofsight, but that belief has been proven wrong. Many tropospheric and ionospheric modes and phenomena tend to make VHF and higher frequency propagation very exciting. Certain weather conditions can cause tropospheric refraction, producing greatly increased VHF and UHF signal coverage, and stronger signals than expected. The tropospheric phenomenon known as ducting takes place when refraction is so high that radio waves are bent back to the Earth. Ducting tends to occur when weather conditions involving temperature inversions are present.

All radio waves propagate at least partly through the troposphere, where they are subject to refraction, scattering, and other phenomena. While tropospheric conditions usually are not very significant below about 30 MHz, they're quite important at VHF and higher frequencies. You'll find a common but highly significant form of tropospheric propagation to be tropospheric scatter, sometimes called troposcatter. In fact, most VHF communication beyond the radio horizon out to about 300 miles is the result of signal scattering in the troposphere. One of the best features of troposcatter is that it is present most of the time, and it doesn't necessarily require special equipment—although high-gain directional antennas and high

transmitter power are helpful.

The ionosphere's layers are most important at HE but some ionospheric irregularities and modes are significant at VHF, especially in the range 30-100 MHz. One of these is D-layer ionospheric forward scatter. That mode is fairly uncommon and usually causes weak signals, but it can produce VHF communication of up to about 1000 miles. It is most noticeable when other forms of propagation aren't present.

Embedded at times within the E layer is the sporadic-E layer—an anomalous ionization layer that is sometimes patchy and irregular and, at other times, as smooth as silk. Many experts believe that intense sporadic-E ionization is caused by wind shear. Sporadic-E layer properties vary greatly with latitude and time of day. "Shortskip" openings on the amateur 6and 2-meter bands often result from one-hop sporadic-E ionization.

Another E-layer propagation phenomenon is auroral E, which is noticeable on the amateur 28-, 50-, and (sometimes) 144-MHz bands. It is common across the northern third of the US and southern Canada at about the same time as auroral activity is diminishing. Signals, much like sporadic-E, sometimes have a "hollow" sound. Effects are found mostly on east-to-west paths over distances up to about 1400 miles. Auroral E openings usually last for an hour or two.

F-layer trans-equatorial spread-F, sometimes known as trans-equatorial (TE) propagation—possibly due to irregular "bulges" in the F2 layer near the equator—can result in signals propagating between 3100 and 5000 miles across the equator; the signals tend to move westward with the setting sun. The effects have been noticed as low as the 10-meter amateur band and as high as 432 MHz. Trans-equatorial signals have a rough, auroral character, sometimes called "flutter fading," which some texts describe as trans-equatorial field-aligned irregularities.

Large numbers of meteors, or "shooting stars," enter the atmosphere every day. The number increases at certain periods of the year during "meteor showers." The larger meteors leave a long, ionized 31

trail behind them, especially prominent in the E layer, which allows the reflection or scattering of VHF sianals. Meteor-burst openings affect VHF to 200 MHz signals or higher traveling at altitudes between 300 and 1450 miles. You'll find meteor scatter contacts usually very short. It is not too difficult to literally bounce VHF and higher frequency signals off the moon (over what are known as Earth-Moon-Earth, or EME paths) across a wide range of VHF, UHF, and microwave frequencies. In fact, it's been done by amateurs since 1960 (1953 if you count "one-way" EME echoes of an amateur's own signals). Since the moon reflects only a few percent of the signal that reaches it, high-power and highgain antennas on both ends generally are needed for success.

Using Propagation Charts And Making Forecasts. All this knowledge is little more than academic esoterica unless you have some idea of how to convert theory into practice. Amateur-radio operators, SWLs, VHF/UHF scanner buffs, and others are all interested in predicting ionospheric radio conditions. An easily-obtained solar flux or sunspot number is all that's needed to plua into a propagation prediction program to see when and if the band(s) will be open to a given location. Some like to keep up with expected conditions via the propagation column of their favorite amateur radio magazine. Still others like to have the raw data to "roll their own" propagation estimates.

However, predicting propagation conditions is something like predicting the weather—it is not an exact science. Particularly dauntina is that the underlying phenomena and relationships are complex and involve many variables. Experience and a knowledge of predicted and actual propagation conditions are required to make realistic and useful forecasts.

Luckily most of us focus on practical, short-term forecasting, since it's impossible to accurately predict propagation conditions far ahead. We're interested in whether today or this week or this month is going to give us conditions good enough to 32 warrant participating in a DX radio contest, or we want to know what time of day we're likely to hear or "work" a DX station. Several vehicles exist for doing this.

Direct observation, although not really forecasting, is a technique that requires you to scan the band(s) of interest to see what DX is rolling in, and where it is coming from. It is similar to the meteorologist looking out his window to check the weather. That method is fine as a real-time technique and for extrapolating very near-term conditions. but reveals little about radio conditions in a few hours or days. Direct observation works well for real-time SWLing (provided that you know which stations from which areas should be on the air at a given time). However, that technique has a disadvantage for radio amateurs. For hams, conditions might be open to particular areas of the world, but no one is transmitting from them. Thus a band may appear "dead" when it's really just dozing.

A more polished form of direct observation involves systematically scanning known operational HF beacon stations in various areas of the world. A variety of organizations operate beacons, which are mostly clustered on the 10- and 20meter amateur bands; many are on 6 meters. For example, the Northern California DX Foundation (NCDXF) operates a network of beacons on 14,100 MHz in the 20meter band, and the International Telecommunication Union (ITU) operates beacons in Australia and Norway on frequencies adiacent to several HF amateur bands.

Using Computers In HF Propagation Prediction. Until recently, radio hamshack and SWL PC software was focused mainly on QSO (contact) and contest logging. Today, however, software has been developed that lets your PC perform many other chores, and most can be customized for your QTH. You can even produce timely predictions of sky wave conditions (or MUF) between any two points. Some programs can handle such chores as estimating LUF and other propagation parameters such as HPF and FOT, as well as signal strength, signalto-noise ratio (S/NR), number and

configuration of hops, long- and short-path distance and heading. radiation angle, time zones, and other parameters.

Pacific-Sierra Research's HFx is a popular Windows HF propagation prediction program. The HFx Hop Mode model generates field strength, mode, availability, and S/NR for a given date, transmitter and receiver pair, frequency, and antenna type. The program displays the data in several formats, including a graphic of sky wave ionospheric hops for each frequency at one-hour intervals, as shown in Fig. 3.

. The HFx Global MUF model aenerates a color map of maximum usable frequency, frequency of optimum traffic, or highest possible frequency, as shown in Fig. 4. Using this model, you can determine the best frequencies to reach any part of the world. Global MUF geometry is depicted here on a rectangular projection.

SKYCOM 2.0, from Fuentez Systems Concepts, Inc., is an easy-touse Windows program that presents a "quick-look" prediction for "yes-nomaybe" contact possibilities; you can also obtain a detailed report. Shown in Fig. 5 is the Advanced Parameters Window, where you can fine tune the program to better reflect prevailing conditions or set up "what if" scenarios.

MINIPROP PLUS 2.5 has significant graphical capabilities. Shown in Fig. 6 is a display of predicted MUF with a resolution of 30 minutes. The prompt line selections on the graph screen also allow you to view a graph of predicted signal levels or signal-to-noise ratio (S/NR) on each prediction frequency.

Summary. We have covered some of the more basic aspects of radio wave propagation: the electromagnetic spectrum; the nature of radio waves; the regions of the Earth's atmosphere; sunspots; propagation modes; the role of personal computers in forecasting; etc. This primer wasn't intended to make you a propagation pro, but with the information we've presented, you should be well on the way to understanding how propagation works and making the most of your newfound skills.

May 1998, Popular Electronics

NATIONAL ELECTRONICS TECHNICIAN'S DAY

National Electronics Technician's Day is the perfect time to join the ranks of the certified service professionals.

or over 30 years, the International Society of Certified Electronics Technicians (ISCET), has developed and implemented programs and services to help the working technician remain competent and to continue to develop skills and technical expertise. During that time, ISCET has certified over 44,000 technicians nationwide and in over 40 foreign countries, provinces, and territories, while continu-

ing to set industry standards to assure this country's continued technological and economic leadership. To recognize that achievement, to honor the technicians who have demonstrated their skill and high performance by becoming Certified Electronics Technicians (CETs), and to encourage working technicians to join the ranks of their colleagues who have attained the CET designation, ISCET established

National Electronics Technicians Day in 1986 as a special day set aside for the certification of technicians worldwide. For this year, that special day, officially declared as "T-DAY," is set for Tuesday, April 21, 1998.

ISCET invites all technicians to celebrate National Electronics Technicians Day during the Week of April 21 through April 25, 1998, which has been designated T-WEEK. If you are planning to take

VOLUNTEER CET EXAMINERS

Cindy Johnson, CA 280 West Vly Ave Birmingham, AL 35209 205-916-2800 205-916-2807

Alfred Jones, CET, CA Lawson St Comm College 3060 Wilson Rd Birmingham, AL 35221 205-925-2515 DJones@klbanet.com

James Lockhart, CET, CA ITT Tech Inst 500 Riverhills Business Pk Birmingham, AL 35242 205-991-5410 205-991-5025

Susan Gann, CA ITT Tech Inst 500 Riverhills Business Pk Birmingham, AL 35242 205-991-5410 205-991-5025

Tony Jetton, CET, CA Wallace St College Box 2000 Hanceville, AL 35077-2000 205-352-8160

Ricky Reaves, CET, CA Shoals Comm College Box 2545 Muscle Shoals, AL 35662 205-331-5201 205-331-5200 205-331-5222

David Bryan, CET, CA AL Aviation College Box 1209 Ozark, AL 36360 W-205-774-5113 H-205-774-0163

800-645-8967

R.T. Van Iderstine, CET, CA 14563 South Blvd Silverhill, AL 36576 334-945-5942

Daniel McCAnn, CET, CA QMS Inc 30949 WellIngton Ct Spanish Ft, AL 36527 W-334-633-4300 X-2047 H-334-621-8163 dmcCAnn@rd.qms.com

Kristi Lashlee, CA PO Box 909 Searcy, AR 72143 501-268-6191

Dennis Blum, CET, CA 8730 W Hazelwood Phoenix, AZ 85037 602-872-8564 602-279-2999 schemati@aztec.asu.edu

HJ Paine, CET, CA 4631 E 8th St Tucson, AZ 85711 520-881-6784 520-795-1209 kirshna@azstamet.com

Parviz Shams, CA So CA Inst Of Tech 1900 W Cresent-Bldg B Anaheim, CA 92801 714-520-5552

Romualdo Malarayap, CET, CA 4249 Filhurst Baldwin Park, CA 91706 626-962-3631 Jim Hlnes, CA Fresno Tech 731 W Shaw Ave Clovis, CA 93612-3217 209-442-3500

Michael Maxwell, CET, CA St Agnes Med Cntr 1303 E Herndon Ave Ms 040 Fresno, CA 93720 209-449-3512 209-449-3030 maxwm@samc.com

David Marson, CET, CA Mac Doctor 1040 W Kettleman Ln#1b339 Lodi, CA 95240-6056 209-944-6191 X6698 Macdoc@CAlweb.com

Jerry Mendoza, CET, CA 4601 Lexington #111 Los Angeles, CA 90029 213-667-1732

Michael Miller, Vo Instr 1205 Bay Oaks Dr Lososos, CA 93402 805-547-7900 X 7143

John Craig, CET, CA NSWC 531 W Hueneme Rd Oxnard, CA 93033 805-982-9803 805-986-2504

George M Kirby, CA ITT Tech Inst 10863 Gold Center Dr Rancho Cordova, CA 95670-6034 916-851-3900 916-851-9225 gikir@irreach.com Jon Sturtz, CET, CA 10840 Alandale Way Rancho Cordova, CA 95670 916-635-6000

Steven Thomas, CET, CA 2306 Marilyn Ave Redding, CA 96002-2304 916-222-2541 916-243-2267 pilotst@nstate.net

Peter Moreno, CET, CA ITT Tech Inst 630 E Brier Dr #150 San Bernardino, CA 92408 909-889-3800

Dr Kenneth Wilson, CET, CA San Diego Cty College 1313 12th Ave San Diego, CA 92101 619-230-2601

Charles Trout, CET, CA Service Concepts Inter Inc 563 N Fairview St Santa Ana, CA 92703 714-836-4981 714-569-0204

Don Winchel, CET, CA M & D Elect Box 123 Smartville, CA 95977 530-639-2477 530-639-2477 dwinchel@mako.com

Howard Bardach, CET, CA 13251 Ventura Blvd #D Studio Cty, CA 91604-1838 818-995-8648 818-995-8647 Marjorie Lona, CA Colorado Aero Tech 10851 West 120th Ave Broomfield, CO 80021 303-466-1714 X-273 800-888-3995

Ken Hill, CET, CA 400 CR 230 Durango, CO 81301 970-247-3032 970-565-8457

George Shaiffer, CET, CA 38 N Dartmouth Widefield, CO 80911 719-540-7458 719-392-1000 719-540-7453

Daniel Shea, CET, CA CT School Of Elect 586 Ella T Grasso Blvd New Haven, CT 06519 203-624-2121

Scott Latino, CET, CA Bombardier Aviation Serv 1 Bradley InternationI Airport Windsor Locks, CT 06096 860-292-7219

Albert Moses, CET, CA Box 188 Cheswold, DE 19936 W-302-736-3816 H-302-653-5648

Karl Hunter, CET, CA 13850 Ketch CV Dr Jacksonville, FL 32224-1143 W-904-633-8143 H-904-223-5289 Edward Guary, Sr, CET, CA Eddy's Car Radio 2505 US 60 E Lake Wales, FL 33853 941-679-7507

John S Richards, CET, CA ITT Tech Inst 2600 Lake Lucien Dr Ste 140 Maitland, FL 32751 407-660-2900 407-660-0694 wlzsteve@gte.com

James Sullivan, CET, CA ITT Tech Inst 7955 NW 12th St #119 Miami, FL 33126 305-477-3080 305-477-7561

James D Drennen, CET, CA Pensacola Jr College 1000 College Blvd Pensacola, FL 32504 904-484-2592 850-484-2597 jdrennen@pic.cc.fl.us

Ronald Handlon, CET, CA Tampa Tech Inst 2410 E Busch Blvd Tampa, FL 33617 W: 813-935-5700 H: 813-898-3970

Dennis Abell, CET, CA 3433 Royal Oak Dr Titusville, FL 32780 407-269-4208

Alan Besore CET, CA New England Inst Of Tech 1126 53rd Ct W Palm Beach, FL 33407 800-826-9986 561-842-9509 Robert Laquerre, CET, CA New England Inst Of Tech 1126-53rd Court W Palm Beach, FL 33407 561-842-8324 boblaq@earthlink.net

Donald K Dahms, CA Atlanta Tech Inst 1550 Metropolitan Pkwy SW Atlanta, GA 30310 404-756-3786 404-752-0180 ddahms@admin1.Atlanta. Tec.ga.us

Dan Mundy, CET, CA Norman's Elect 3653 Clairmont Rd NE Atlanta, GA 30341 404-373-8037 71241.336@COM PUSERV COM

James Vansant, CET, CA Pickens Tech 100 Pickens Tech Dr Jasper, GA 30143 706-692-4500 706-692-4510 jvansant@admin1.pick ens.tec.ga.us

John Carolus, CET, CA Matsushita 1225 Northbrook Pkwy 2-380 Suwanee, GA 30174-2933 770-338-6875

Joe Reese, CET, CA Reese Elect Inc Box 499 301 South Main St Swainsboro, GA 30401 912-237-7010 912-237-7463 ireese@pinelanl.neti

William Doi, CET, CA Doi's Elect Svc 105-a N Kainalu Dr Kailua, HI 96734 808-261-6911

Leonard Bowdre, CET, CA 125 SE Thornton Ave Des Moines, IA 50315 W-515-964-6484 H-515-282-3028 lebowdre@dmarc.cc.ia.us

West IA Tech Comm College Box 265-4647 Stone Ave Sioux City, IA 51102-0265 712-274-8733 X-1392

Donnin Custer, CET, CA

Bruce Tietjen, CET, CA 204 Northgate Mile Idaho Fls, ID 83401 208-523-5045

Dr Harvey Franklin, CA 500 Eighth Ave Lewiston, ID 83501 208-799-2220

Eddie Lane, CET, CA 1501 Honeysuckle Champaign, IL 61821 W-217-333-1070 H-217-356-6996 Fred Schwarzkopf, CET, CA 3708 W 83 Place Chicago, IL 60652 773-767-4126 X-563

Paul R Trowbidge, CA Drive Controls Inc 3232 Skokie Rd Highland Park, IL 60035 847-433-0755 847-662-1563

Paul Tan, CET, CA 915 Augusta St#1 Oak Park, IL 60302-1678 708-848-6327

Lonnie Lewellen, CA Ivy Tech State College 4475 Central Ave Columbus, IN 47203 812-372-9925

Matthew A Dillman, CA lvy Tech State College 3501 First Ave Evansville, IN 47710 812-429-1479

Paul F Maglinger, CET, CA 901 Dover Ct Evansville, IN 47710 812-464-2523 812-421-2170 pmagling@clrtechnol.com

Don Williams, CET, CA Vincennes Univ-TB10 1002 N First St Vincennes, IN 47591 812-885-5801 812-92-5670

Christopher Smith, CA Purdue Univ-N Central 1401 South US 421 Westville, IN 46391 219-785-5256 219-785-5539 csmith@purduenc.edu

Stanley Creitz, CET, CA Comm Services Rr 4 Box 72 Beloit, KS 67420 913-738-5095 screitz@nckcn.com

Keith Knos, CET, CA Knos Elect 1206 Elm Blvd Liberal, KS 67901 316-624-5908

Sharon West, CA Johnson Cnty Comm College 12345 College Blvd Overland Park, KS 66210 913-469-4439

John Hardin, CET, CA KT Tech-Ashland Rtc 4818 Roberts Dr Ashland, KY 41102 606-928-6427 606-329-7136

Danny Keeton, CET, CA 55 W Airview Dr Elizabethtown, KY 42701 502-769-6606 502-769-8278

Lamarr Ritchie, CET, CA Hazard Reg Tech Cntr 101 Vo-tech Dr Hazard, KY 41701 606-435-6101 606-476-8714 lamarr@geocitlps.com

VOLUNTEER CET EXAMINERS

Jerry Sipes, CA Spencerian Colge-Lexington 3330 Partner PI Ste 1 Lexington, KY 40503 606-223-9608 606-224-7744 S4744@gte.com

Edward Kimmel, CET, CA Kimmel Elect 2061 Eastern Pkwy Louisville, KY 40204 502-451-3457

Donald Johnson, CA Inst Of Elect Tech 509 S 30th St Paducah, KY 42001 502-444-9679

Jesse Adkison, CET, CA Inst Of Elect Tech 509 S 30th St Paducah, KY 42001 502-444-9676 502-345-2061

Michael Dixon, CET, CA KY Tech-Somerset Campus 230 Airport Rd Somerset, KY 42501 606-679-4303

Dr I F Creel, CET, CA Louisiana Tech College 1710 Sullivan Dr Bogaliusa, LA 70427 504-732-6640 504-732-6603 fcreel@communique.net

Don Creech, CET, CA 712 Ronson Dr Kenner, LA 70065 504-467-4644

Jeffrey Luminais, CET, CA 4014 Arkansas Kenner, LA 70065 504-888-6848

James Sorrels, CET, csm, CA Polytronics 8101 Kingston Rd #102a Shreveport, LA 71108-5745 318-688-2952 318-688-4888 polytronics@internetmci.

Frank Serra, CET, CA Audiosonics Inc 159 Mass Ave Arlington, MA 02174 781-648-2430 781-648-2431

Don Harris, CA RETS Elec Sch 965 Commonwealth Ave Boston, MA 02215 617-783-1197

Robert Braunston, CET, CA RETS Elec School 965 Commonwealth Ave Boston, MA 02215 617-783-7197

Earl Tickler, CET, CA RETS Tech Trng Cntr 1520 S Caton Ave Baltimore, MD 21227 410-644-6400 410-644-6481 Carl Miller, CET, CA TESST 5122 Baltimore Ave Hyattsville, MD 20781 301-864-5750

Bob Bellers, CET, CA Washtenaw Comm College 4800 E Huron Riv Dr Ann Arbor, MI 48106 313-973-3316 BBEL373@orchard.washt enow.cc.mi.us

Naomi Ludman, CA Southwestern Michigan Colge 58900 Cherry Grove Rd Dowagiac, MI 49047 616-782-1329

John Thennes, CET, CA 2102 10th Ave S Escanaba, MI 49829 906-786-1413

Gerald Heyn, CET, CA WNMU-TV, WNMU-FM 132 Blueberry Gwinn, MI 49841 906-346-6396H gheyn@nmu.edu

Walter Reilly,III, CET,CSM, CA WER Inc 2727 E Kalamazoo Lansing, MI 48912 517-485-1737 517-485-9555 RSZK23A@PRODIGY.COM

Larry Geissler, CET, CA 3706 Chambersburg Duluth, MN 55811 218-722-9356 Igeiss@theonramp.net

Jim Hunsucker, CET, CA N Cntrl Area Vo Tech Hwy 69 Spur N Bethany, MO 64424 816-425-2196 jhunsucker@shr2.k12.mo. us

William Tharp, CET, CA Grand River Tech Sch 1200 Fair Chillicothe, MO 64601 816-646-3414 816-646-3568 tharpbil@grt.chillicothe.k12 .mo.us

Annabel Gooch, CA MAVTS 905 N Wade St Mexico, MO 65265 573-581-7084 AGOOCH@mexicok12.m o.us

Michelle A Stein, CA Moberly Area Vo Tech 1625 Gratz Brown Moberly, MO 65270 816-269-2631 816-269-2692

Marlon Denny, CET, CA Rapid TV-Elect Repair 1909 6th St Meridian, MS 39301 601-485-8453 601-485-2102 rodtor@intop.net Joseph Sloop, CET, CA Surry Comm College Dobson, NC 27017 910-386-8121 X-301

Linda Dickinson, CA Craven Comm College Ste 22 E Plaza Professional Cnt Havelock, NC 28532 919-444-6005 919-444-1918

Earl Fosler, CET, CA Southeast Comm College 4236 Ridge Lea Rd Milford, NE 68405 402-761-8266 402-761-2324 erfosler@sccm.cc.ne.us

Jack Hopson, CET, CA First Telev Svc 5214 Center Omaha, NE 68106 402-556-4018 402-551-4870

Franklin Davy, CET, CA PO Box 1889 Hillsboro, NH 03244-1889 603-478-5716

Edward Leduc, CET, CA 319 S Hall St Manchester, NH 03103-3955 603-669-1533

Joseph Szumowski, CET, CA JTS Elect 412 Pomona Rd Cinnaminson, NJ 08077 609-829-9669 cinntron@aol.com

Anthony Baratta, CET, CA RETS Inst 103 Park Ave Nutley, NJ 07110 973-661-0600 X-30 973-661-2954

Antonio Mares, CET, CA Luna Vo Tech Inst PO Box 2969 Las Vegas, NM 87701 505-425-5600

Fred Freeman, Jr, CA 550 Tabany Ave Henderson, NV 89015 702-564-9163

David Law, CET, CA Alfred St College 222 Brown Hall Alfred, NY 14802 607-587-3468 607-587-3291 Laws L@alfredtech.edu

Carl Meyer, CET, CA AFPS Inc Test Lab 4236 Ridge Lea Rd Amherst, NY 14226 716-835-6664

Gregory Reiber, CET, CA 9553 Bantry Rd Brewerton, NY 13029-9543 315-668-9936 Larry Steckler, EHF, CET, CA Gernsback Publications 500 Bi-County Blvd Farmingdale, NY 11735 516-293-3000 X-201

Hubert West, CET, CA 20 Schuyler St Lake George, NY 12845 518-668-9285 hwest789@concentric.net

Richard Mildenberger, CET, CA Quaritius TV 147 Merrick Ave Merrick, NY 11566 516-379-3970

Gary Rathbun, CET, CA Cleveland Inst Of Elect 1776 E 17th St Cleveland, OH 44114 216-781-9400 216-781-0331 instruct@cie-wc.edu

Richard Ackerman, CET, CA 3603 Steeplechase Ln #3d Loveland, OH 45140-3246 W-513-573-4704 H-513-583-1402

Lawrence Delonais, CET, CA NEC 1660 Martin Rd Mogadore, OH 44260 330-923-9959

Joseph Carney, III, CET, CA Malthus Diagnosis 35888 Center Ridge Rd N Ridgeville, OH 44039 330-327-2585 330-327-7286 Joecarney@aol.com

Michael Beaver, CET, CA Univ Of Rio Grande School Of Technolgy Rio Grande, OH 45674 740-245-7314 740-245-7440 mbeaver@urgrgcc.edu

A C Falcione, CET, CA Falcon Elect Inc 3266 Kent Rd Stow, OH 44224 330-688-2451 330-688-8747

Joe Harris, CA Tulsa Tech Cntr 3850 N Peoria Tulsa, OK 74106-1691 918-428-2261 X-264

Noah Harrelson, CAt, CA Tulsa Tech Cntr 3850 N Peoria Tulsa, OK 74106-1691 918-428-2261 X-241

Roy Yonce, CA 5103 S Sheridan Rd #214 Tulsa, OK 74145-7627

Vern Hartshorn, CET, CA Mt Hood Comm College 26000 SE Stark St Gresham, OR 97030 503-667-7117 Thomas Gaudiello, CET, CA Chi Inst (RETS Campus) W Chester Pike/Malin Rd Broomal, PA 19008 610-353-7630 tomg@inet.net

L.A. Leibensperger, CET, CA 5225 Camp Meeting Rd Center Vly, PA 18034 610-866-4114

William Margut, CA Elect Inst 19 Jamesway Plaza Middletown, PA 17057-4851 717-944-2731

Gene Hedgepeth, CET, CA, CMAT Techtronics Svcs 2165 Alberdeen Rd Moutaintop, PA 18707-9059 717-868-6566 717-821-0509 717-868-3444

Thomas Plant, CET, CA ETG Of Rhode Isl 29 Dean St Pawtucket, RI 02861 401-725-8719

Stanley Salter, CET, CA Stan Salter Music Svc 826 Bay Blossom Sumter, SC 29150 803-469-3022

Don Multerer, CET, CA Sencore Inc 3200 Sencore Dr Sioux Fls, SD 57107 605-339-0100 800-736-2673 Ronald Rackley, CET, CA Tenn Inst Of Elect 3203 Tazewell Pike Knoxville, TN 37918-2530 423-688-9422 423-688-2419

William Warren, CET, CSM, CA Warren Elect Svc 2540 Sutherland Ave Knoxville, TN 37919 423-546-1128 423-524-5362

John Weaver, CA 3334 Nonesuch Rd Abilene, TX 79606-1924 915-698-5785 915-622-7091 jweaver@tstc.edu

Francis E Cave, CET, CA 6303 Lotus Dr Arlington, TX 76001 817-468-8706 817-640-7100 cave@arlington.net

Fred Duck, CET, CA Austin Comm College 1212 Rio Grande Austin, TX 78701-1785 512-223-3044 512-247-5763 512-495-7400 Duck2021@juno.com

Alan Green, CET, CA ITT Tech Inst 6330 Hwy 290 East Austin, TX 78723-1061 512-467-6800

Henry Corrie, CET, CA 1460 CR 3413 Chandler, TX 75758 903-852-4140 903-593-0220

Tom Underwood, CET, CA Tomtronics Inc 10424 Remington Ln Dallas, TX 75229 214-357-0644 Jomund@aol.com

VOLUNTEER CET EXAMINERS

Rodger W Minatra, CA Grayson Cnty College 6101 Grayson Dr Denison, TX 75020-8299 903-463-8670 903-463-5284 rminatra@grayson.edu

Robert Griffin, CET, CA TCJC 5301 Campus Dr Ft Worth, TX 76119 817-531-4529

Arthur Fluppert, CET, CA 30217 St Andrews Georgetown, TX 78628 512-863-9157

James Harris, CET, CA 1505 Tanglewood Dr Harker Hts, TX 76548 817-698-2331 817-526-1257 harrisj@hoodemh3.Army.Mil.

Alden Walther, CA ITT Tech Inst 2950 S Gessner Rd Houston, TX 77063-3751 713-952-2294

Gordon Davis, CA 6934 Drowsy Pine Houston, TX 77092 713-462-8764

Frank Ureno, CA Texas A&M Univ-Kingsville Box 122 Kingsville, TX 78363 512-593-2111 512-593-3605 fureno@tamuk.edu

Marlys A Hendershot, CA 1317 East Hulsache Kingsville, TX 78363 H-512-592-0853 W-512-592-3608

Gerald Martin, CET, CA Lucent Technologies 107 W Nakoma San Antonio, TX 78216 210-527-3347 210-527-3347 glmartin@lucent.com Earl Hines, CET, CA 1710 Lamar Lot#2 Sweetwater, TX 79556 915-235-1849 915-235-7404 915-235-7369 ehines@selib.tstc.edu

Sandra Woodman, CA TSTC 300 College Dr Sweetwater, TX 79556 915-235-7406 800-592-8783

Dickie Lide, CET, CA Texas State Tech College 3801 Campus Dr Bldg 7-05 Waco, TX 76705 254-867-4883 254-867-3631

Sandra L Herinckx CET CA Texas State Tech College

3801 Campus Dr Bidg 7-5 Waco, TX 76705 254-867-4883 254-867-3631 sherinck@tstc.edu

Dick Kimberley, CA Salt Lake Comm College 4600 S Redwood Rd Salt Lake Cty, UT 84130-808 801-957-4235 801-280-9590

Norman F Gresfey, CET, CA 52 Hancock PI NE Leesburg, VA 22075 703-443-0185 540-347-8978

801-965-8008

Charles Spiro, CET, CA Lord Fairfax Comm College Box 47 Middletown, VA 22645 540-869-7881 cspiro@shentel.net Ted Rodriquez, CET, CA Skagit Vly College 2405 College Way Mt Vernon, WA 98273 360-416-7757 360-416-7843 rodriquez@skagit.ctc.edu

Roberta Wells, CA ITT Tech Inst N 1050 Argonne Rd Spokane, WA 99212 509-926-2900

Del Dressel, CET, CA Oakland Radio & TV 3901 S Center St Tacoma, WA 98409-3148 206-840-4975 206-840-5099

David Bates, CET, CA Western Wi Tech College 304 N 6th St Lacrosse, WI 54602 608-785-9290 608-785-9407 BatesD@western.tec.wi.us

Duane Busby, CET, CA BC&D Ent 2027 Sherman Ave Madison, WI 53704-5934 608-244-0339

Jeff Paschke, CET, CA 1011 Jefferson St New London, WI 54961 414-982-3641 414-982-3641 JPASC5871@aol.com

Jacob Klein, CET, CA Northcentral Tech College 1000 W Campus Ave Wausau, WI 54401 715-675-3331 X-4395 715-675-4917

C Stephen Triplett, CA NITC 5514 Big Tyler Rd Cross Lanes, WV 25313 304-776-6290 304-776-6262 David L Woodruff,Jr NITC 5514 Big Tyler Rd Cross Lanes, WV 25313 304-776-6290

Egon Strauss, CET, CA V. De Obligado 2376 Buenos Aires Argentina 1428 541-781-8564 541-782-2088 egon@laufquen.com.ar

Richard M Hopkins CA Napanee Dist School 245 Belleville Rd Napanee, Ontario Canada K7I 3M7 613-354-3381

Gary Memory, CET. CA Amer Emby Paris, France PSC-116 Rm# A314 APO AE 09777 33-1-47.53.82.55 101365.1113@com puserve.com

Antonlo M Avellanosa, CA MPITI 45 Tecson St Baguio City, Philippines 2600 74-442-8170 74-442-6532

Jose M T Bigornia, CA do Cebu Tech Sch Osmena Bw Cebu City, Philippines 6000 (063-32) 2542434 (063-32)2538797 ctsinc@webling.com

Julius Blssessar, CET, CA Quarry Vlg P.O. Quarry Vlg-Via Siparia Trinidad-Tobago, West Indies 809-649-6127

the CET exams, now is the time as during T-WEEK, ISCET's dedicated network of Certified Test Administrators will be providing opportunities for interested technicians to obtain their certification. Whether you are interested in completing your Associate or Journeyman Certificate, gaining continuing education units, or want to sit for one of many FCC elements, call one the examiners listed below for assistance. These test administrators are dedicated to the continued growth of the CET program and anxiously await your calls.

For more information on the CET program, visit ISCET's home page at www.iscet.org.



"No! No! No! That's not what I meant by trouble-shooting!"


Popular Electronics, May 1998

Electronics Library

ALTERNATIVE ENERGY: AN INTRODUCTION TO ALTERNATIVE & RENEWABLE ENERGY SOURCES

by Mark E. Hazen

The world's energy needs are greater than ever before as populations increase and Asian countries awaken industrially and economically. As the demand for oil-based energy is increasing, the world supply is decreasing. Demand for fuel is outpacing the world's ability to produce it. Now more than ever, it is important to understand the energy problem and the alternatives that are available.



The author begins with a broad overview of electricity, explaining its various mechanisms from electromechanical and electromagnetic to thermo-, photo-, and piezo-electric. The second chapter defines energy and discusses the basics of potential, kinetic, thermal, chemical, and nuclear energy. Further chapters go into depth on these topics, introducing the reader to energy sources that draw from such supplies as wind, sun, water stored in reservoirs, ocean tides, ocean currents, ocean heat storage, and more.

Organized in a very clear, easy-toread manner, each chapter has review questions and Web sites relevant to the subject of that chapter. An excellent reference, the book provides a comprehensive listing of Web sites about alternative forms of energy and the organizations devoted to them, a glossary of terms, an index, and a bibliography.

Alternate Energy costs \$18.95 and

is published by Prompt Publications, Howard W. Sams & Company, 2647 Waterfront Parkway, East Drive, Indianapolis, IN 46214-2041; Tel. 800-428-7267 or 317-298-5400; Fax: 317-298-5604: Web: www.hwsams.com.

CIRCLE 90 ON FREE INFORMATION CARD

I WANT MY WEB TV

by David Fox

Designed for anyone who has a television and wants to hook up to the Web, this book is written in a witty and conversational style. An invaluable road map explaining what Web TV is and how to navigate it, it shows readers how to tune in, turn on, and hook up within minutes. The author also gives advice on surfing the Web, exploring cutting-edge places that Web TV can go.



Advanced features are covered, such as using e-mail, searching, creating favorites lists, blocking mature screens, and how to use credit cards safely on the Web. Guidance is provided on exploring travel, games, entertainment, news, sports, and shopping on the Web.


I Want My Web TV costs \$19.99 and is published by Waite Group Press, 200 Tamal Plaza, Corte Madera, CA 94925; Tel. 415-924-2575; Fax: 415-924-2576; Web: www.waite.com/waite.

CIRCLE 91 ON FREE INFORMATION CARD

To order books in this magazine or, any book in print. Please call anytime day or night: (800) BOOKS-NOW (266-5766) or (702) 258-3338 ask for ext. 1454 or visit on the web at http://www.BooksNow.com/popular-electronics.htm.

LASERS, RAY GUNS & LIGHT CANNONS: PROJECTS FROM THE WIZARD'S WORKBENCH by Gordon McComb

In this 413-page book, there are over 88 laser and optics projects. Hobbyists, either expert- or student-level, are shown how to build the fun projects, using inexpensive, easy-to-obtain components. Projects include putting on a professional light show, creating holograms, performing dozens of experiments, and building a laser-ray gun. In other construction projects, the reader will learn how to detect intruders around a perimeter, measure precisely the speed of light, perform laser "snooping," transmit data with lasers, and carry voices over a beam of light.



Organized into 25 independent modules, the book presents the scientific history and theory, as well as both basic and advanced instructions for the projects themselves. In addition, there are chapters on tools for laser experimentation, buying laser parts, and computer-controlled laser projects.

Lasers, Ray Guns & Light Cannons: Projects from the Wizard's Workbench costs \$21.95 and is published by McGraw-Hill, Inc., 11 West 19th St., New York, NY 10011; Tel. 800-2MCGRAW or 212-337-5951.

CIRCLE 92 ON FREE INFORMATION CARD

1997/98 ELECTRONIC INTERCONNECT GUIDE

from 3M Electronics Division

This 116-page catalog is a condensed (Continued on page 42)

New Products

COMPUTER MONITOR

In keeping with concerns for environment issues. ViewSonic Corporation's G773 17-inch Monitor meets the safety, emissions and power management standards set by TCO '95 and NUTEK. Designed for SOHO and business graphics users, this monitor offers excellent screen performance and implements automatic power-savings mode during periods of inactivity.



With its super-fine 0.26mm dot pitch and Invar shadow mask, the View Sonic G773 produces clear, sharp images. This clarity is enhanced by advanced SuperClear screen technology that combines exceptional focus found in high-contrast conventional CRTs with the bright, vivid colors associated with aperture grille CRT monitors, creating crisp, color-rich images. A special screen treatment reduces annoying glare and reflection.

Featuring a horizontal scan rate of 30-70 kHz, a vertical scan rate of 50-160 Hz, and a refresh rate of 87Hz at a resolution of 1024 × 768, this monitor operates in both PC and Mac environments. The G773 offers easy-to-use controls, a user-friendly on-screen menu for all screen adjustments, and Plug&Play+, which supports Windows 95 requirements, for easy configuration and set up.

The estimated street price is \$510. For more information, contact View-Sonic Corporation, 20480 Business Parkway, Walnut, CA 91789; Tel. 800-888-8583 or 909-869-7976; Fax: 909-468-3756; Web: www.viewsonic.com.


> **CIRCLE 80 ON FREE** INFORMATION CARD

UNIVERSAL HORIZONTAL ANALYZER

This product-test equipment works with all computer monitors, televisions, proiection TVs. and other CRT video displays-all in one instrument. Providing everything you need to localize horizontal and B+ supply defects in computer monitors, the HA2500 Universal Horizontal Analyzer does it in less time and more efficiently than ever before.

The HA2500 offers a unique frequency lock and variable horizontal frequency system that allows quick servicing of all horizontal circuits no matter the frequency (15 kHz to 125 kHz). It also provides a "Horizontal Output Load Test" that makes set up and testing a snap, allowing a circuit to be tested without even applying AC power. This guarantees accurate estimates, reduces the number of damaged replacement parts, and speeds the technician's diagnosis and repair.

In addition, the unit incorporates a patented "Ring" test for analyzing IHVTs, flybacks, and yokes in seconds. The "Dynamic Tests" feature analyzes horizontal circuits in a powered-up condition to catch even subtle defects in the power supply and drive signal. This test can eliminate call-backs and reworks associated with horizontal circuits. A special variable-current limited and protected B+ substitute supply is bundled with the HA2500, and this allows the technician to test and troubleshoot even when the power supply of the unit being tested is dead.



The HA2500 Universal Horizontal Analyzer costs \$2895. Contact Sencore. Inc., 3200 Sencore Drive, Sioux Falls, SD 57107; Tel. 800-SENCORE or 605-339-0100; Fax: 605-339-0317.

> **CIRCLE 81 ON FREE INFORMATION CARD**

AN INTERFACE **MULTIMETER**

Permitting data logging directly to a personal computer via a built-in RS-232 interface port, the handheld Model 2880 digital multimeter is an all-in-one instrument. The 2880 DMM measures true RMS values and is a cost-effective device.



The triple LCD display with 4000 count resolution and a fast update analog bargraph that are incorporated makes measurements easy to read. Min, Max, and Present readings can be displayed simultaneously, or the mode can be changed to display Min, Max, and Average readings simultaneously instead. The triple display function can also be used in the Compare Mode, where high and low limits may be set and displayed, while the main display indicates PASS or FAIL when measurements are compared to the preset limits. In the Dual Display Mode, the LCD can also simultaneously display AC voltage and Frequency (200 Hz-200 kHz with 20,000 count display).

Measurement functions include AC/DC volts, AC/DC current, resistance (auto/manual ranging), continuity and diode test, capacitance (400 nF-40 µF) 10-megohm input impedance, and overload protection at 1000-volt peak (600volt peak on 40-mV range.) Priced at \$189, the Model 2880 DMM comes with

software diskette, as well as the RS-232 interface cable.

All B&K Precision products are available worldwide through a global network of authorized distributors. For more information, contact B+K Precision, 4353 W. Lawrence Avenue, Precision, 4353 W. Lawrence Avenue, Chicago, IL 60630; Tel. 773-725-9252; Fax: 773-725-9385; Web: www.bkpre cision.com.

> **CIRCLE 82 ON FREE** INFORMATION CARD

CAMERA/CAMCORDER

Designed specifically for customers seeking specialty equipment storage and portability, these five nylon camera/camcorder bags are loaded with pockets that carry 35mm SLR cameras or compact camcorders, and all the accessories the photographer needs. The CBV-1 and CBV-2 Camera/Video bags are padded for extra protection, feature a shoulder strap, compartments for film, and adjustable dividers.



The CBV-10, -11, and -12 are targeted for camcorder users. Features include thick padding, a panel for business cards, inner panel pockets, nylon mesh pockets on both ends for batteries and film, and a protective armored and waterproofed bottom. In addition, the CBV-11 has a detachable case so when all the extra accessories aren't needed, the camcorder carrier can be used alone. The CBV-12 offers extra protection with pull-over security flaps and safety buckles.

Prices range from \$19.99 for the CBV-1 to \$49.99 for the CBV-12. Contact Case Logic, 6303 Dry Creek Parkway, Longmont, CO 80503; Tel. 800-925-8111 or 303-530-3800; Fax: 303-530-3822; Web: www.caselogic. com for more information.

CIRCLE 83 ON FREE INFORMATION CARD

SCOPE ON A DISK

The uScope is one of a series of eight multifunctional computer-controlled measuring instruments available from T P Engineering. It is a single-channel unit with eight-bits resolution that plugs into the printer port of a desktop, laptop, or notebook computer. Measurements are derived by sampling the input signal; digitizing the values; and processing, saving, and displaying them.

Performing effective sampling at 100,000 samples per second, the uScope can be used as an oscillo-38 scope, storage oscilloscope, spectrum



analyzer, true RMS voltmeter, or transient recorder—with the accompanying software. Other values, such as temperature, pressure, and frequency, can be measured as well, since the software allows the instrument to be reconfigured to do so.

The program can be controlled by mouse or by cursor keys. Collected data can be directly recorded onto disk or printed out. There is an option to write additional software in C, Pascal, or Basic.

The uScope with disk and manual costs \$170. For more information, contact T P Engineering, 239 Park Avenue, Berkeley Heights, NJ 07922; Tel. 908-464-5486.

> **CIRCLE 84 ON FREE** INFORMATION CARD

ACCESSORY KITS

ITT Pomona recently introduced an assortment of Test Companion Kits specially designed for the most popular Fluke, Hewlett-Packard, Tektronix, and Wavetek benchtop DMMs. The durable, lightweight accessory pouch mounts easily on top of the instrument. Multiple zippered compartments for convenient accessory storage are included.



The 6176 Test Companion Kit is specifically designed for use with Fluke 45, 8840, 8842, and PM2525 benchtop multimeters. The kit includes a safety


sheath style flexible test lead set, test probe handle set with banana plug tip, medium alligator clip set, Maxigrabber with pincer tip, and insulated spade lug set. The 6177 Test Companion Kit. which is compatible with the same Fluke multimeters, includes a wider selection of lab and benchtop accessories.

The Test Companion Kits range in price from \$88 to \$112. Contact ITT Pomona Electronics, 1500 E. Ninth Street, Pomona, CA 91766-3835; Tel. 909-469-2900; Fax: 909-629-3317; Web: www.ittpomona.com.

> **CIRCLE 85 ON FREE** INFORMATION CARD

MINI-STICK METERS

Traditional handheld DMMs have to be laid aside while the technician is holding the test leads. Wavetek's uniquely shaped digital multimeters, the ST75 and TM45, allow the user to simultaneously hold the meter safely and read the display.



A complete volt/ohm stick DMM, the ST75 features digital and analog bargraph display, 3200-count resolution, autoranging, data hold, quick continuity checking, and diode testing. It measures DC and AC voltage up to 600 volts and resistance up to 32 megohms. Geared to commercial and industrial applications, the TM45 is a digital thermometer with a wide temperature range up to 2000° Fahrenheit and 1300° Celsius and is capable of data and maximum display hold. Temperature measurement is switchable between Fahrenheit and Celsius, and the device is compatible with Type K-thermocouples.

(Continued on page 54)

Build This PORTABLE CD AMP



With nothing more than a pair of low-wattage speakers and this little amplifier, you can use your portable CD player to fill your patio, backyard, or any room in your home with your favorite music.

HOMER L. DAVIDSON

ike the Walkman, personal CD players have become an intricate part of the exercise regimen of the health conscious. But once you've finished that two mile jaunt, it would be nice to just sit back and, while unleashed from your CD player, listen to some good music. Of course, portable CD players can be connected to your full-size audiocomponent system. But that often requires climbing over furniture or moving furniture around in order to get at the line inputs at the rear of vour audio system. And what if you want to sit out on the patio or in your backyard while you relax to some soothing sounds—do you lug your full-size speakers, connected to your in-house stereo system through about a "mile and a half" of speaker cable, out back so that you can lounge in your hammock while the music takes you away?

With the Portable CD Amp described in this article, you needn't deal with any of the difficulties that might be encountered when trying to connect a portable CD to a stationary audio system. The stereo outputs of the Portable CD Amp pumps out plenty of volume for its size—four watts of crisp clean audio that can be used to drive a

pair of small 8-ohm speakers—and features a dual-tone control. Best of all, this small amplifier, which can be built for less than 20 bucks, allows you to enjoy your portable CD player unencumbered by its "mooring lines."

Circuit Description. A schematic diagram of the Portable CD Amp is shown in Fig. 1. At the heart of the circuit is an LM2877 dual four-watt audio power amplifier (IC1), which is designed to deliver 4 watts of continuous power per channel into an 8-ohm load, Each of the amplifiers within that single-inline monolithic chip—which can be operated from a 12- to 20-volt power source and requires few external componentsis biased from a common internal regulator to provide high powersupply rejection.

The stereo output of the portable CD player is applied to the Portable CD Amp through a stereo patch cord that connects to J1 and J2 (the left and right channel inputs to the stereo amplifier). The volume for the two channels is controlled via a pair of 100k potentiometers (R1 for the left channel and R10 for the right channel). From the volume controls, the left- and right-channel signals are coupled through a pair of capacitors (C1 and C6) to pins 4 and 8 of IC1. Those capacitors allow the audio signals to pass, while blocking any DC component that may be present in the audio input. Note that the input to IC1-a is applied to its inverting-input terminal at pin 4, while the input to IC1-b is applied to its non-inverting terminal at pin 8.

The other inputs to the two amplifiers (at pin 5 and pin 7) are connected to a dual tone-control circuit—one built around R3-a (the left channel) and the other built around R3-b (the right channel). Since the two channels are nearly identical (except that one channel uses the non-inverting input to the amplifier, while the other uses the amplifier's inverting input), from here we'll refer only to the left channel of the circuit. However, anything said about the left channel also applies to the right channel.

The output of the amplifier (IC1a) divides along two paths. In one path, the amplified output of IC1 is fed back to the left channel tonecontrol network, which is comprised of R2, R3-a, R4-R6, and C2-C4. The circuit, which is essentially a variable passive RC filter, is used to select the 39

frequency of the feedback signal. The selected feedback frequency is applied to the non-inverting input of IC1-a at pin 5. That decreases that frequency's presence in the output signal. (In the right channel, the feedback signal is applied to the inverting input at pin 7, and the direct signal is applied to the noninverting input at pin 8 and produces a similar effect in that channel.) In the other path, the frequency-adjusted output of the amplifier at pin 2 is fed through a 470-µF capacitor (C12) to the output jack (J3), and is used to drive an 8-ohm speaker.

The Portable CD Amp can be powered from an appropriate 12volt battery source or from a DC power supply like that shown in Fig. 2, which is comprised of a 12-volt, step-down transformer (T1), a fullwave bridge rectifier (consisting of four 1N4002 1-amp, 100-PIV rectifier diodes, D1-D4), and a 6800-µF, filter capacitor (C16). The circuit in Fig. 2 provides an output of 18.6 volts to

operate the Portable CD Amp (draws under 100 mA at mid-volume). You can build a similar power supply or operate the circuit from a plug-in DC power pack. When \$1 is closed, power is fed through the switch to pin 11 of IC1, energizing the circuit.

Construction. The Portable CD Amp was assembled on a printed circuit board, measuring 3 by $5^{1}/_{16}$ inches. A template of the author's printedcircuit layout is shown in Fig. 3. That layout can be copied from the page and used to etch your own printed-circuit board. Once you've etched your board and obtained all of the components listed in the Parts List, construction can begin.

The parts-placement diagram for the author's printed-circuit layout is shown in Fig. 4. Start by installing the passive components, and then connect lengths of hookup wire where off-board components are indicated.

Carefully mount and solder IC1

exception of the LM2877, can be found at your local electronic sup-PL1 SOURCE D1-D4 1N4002 00000000000 D1 12V D3 C16 >

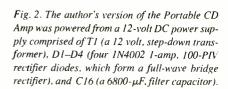
to the circuit board in the location

indicated in the parts-placement

diagram. IC1 is soldered directly to

the printed-circuit board. All of the

components, with the possible



6800µF

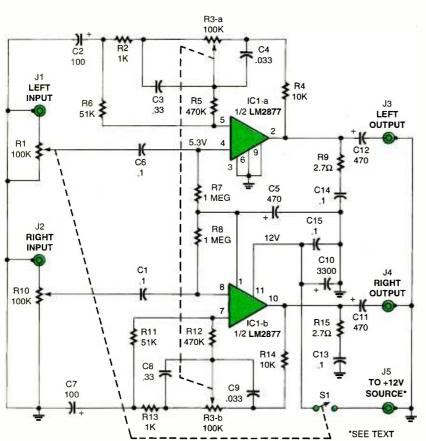


Fig. 1. At the heart of the Portable CD Amp is an LM2877 dual four-watt audio-power amplifier (IC1), a single-inline monolithic chip that requires few external components and can be operated from supply voltages ranging from 12- to 20-volts.

PART LISTS FOR THE PORTABLE CD AMP

RESISTORS

(All fixed resistors are 1/2-watt, 5% units.) R1, R10-100,000-ohm, audio-taper potentiometer (see text) R2, R13-1000-ohm R3-100,000-ohm dual-gang

potentiometer (see text)

R4, R14-10,000-ohm

R5, R12-470,000-ohm

R6, R11-51,000-ohm

R7, R8—1-megohm R9, R15-2.7-ohm

CAPACITORS

C1, C6, C13, C14, C15—0.1-µF, ceramic-

C2, C7-100-µF, 35-WVDC, electrolytic

C3, C8-0.33-µF, ceramic-disc

C4, C9-0.033-µF, ceramic-disc

C5-47-µF, 35-WVDC, electrolytic

C10-3300-µF, 35-WVDC, electrolytic

CH, C12-470-µF, 35-WVDC,

electrolytic

C16-6800-µF, 50-WVDC, electrolytic

ADDITIONAL PARTS AND MATERIAL

IC1-LM2877 dual 4-watt, audio-power amplifier, integrated circuit

J1-J4—Shielded RCA jack

J5-Insulated power jack

S1-SPST switch (part of R1, see text) Printed-circuit material, pair of 4 × 6-

inch (or larger) 8-ohm speakers, $3^{1}/16^{2} \times 6^{1}/4^{2} \times 4^{1}/8$ -inch metal enclosure, heatsink, wire, solder, hardware, etc.

ply house. If your local supplier does not carry the LM2877, it can be obtained by mail-order from either Digi-Key Corporation (701 Brooks Avenue South, Thief River Falls, MN 56701-0677, Tel. 800-344-4539) or Jameco Electronic Components (1355 Shoreway Road, Belmont, CA 94002-4100, Tel. 800-831-4242). After soldering IC1 to the printed-circuit board, check between each terminal with an ohmmeter for shorted connections. You should have no measurement below 1k between any two terminals. If you find two terminals that are soldered together, remove the excess solder with the soldering iron and solder wick. Once that is done, connect the tab of the IC to a large heatsink with a couple of screws and secure the heatsink to the board with appropriate hardware.

Next wire the off-board components to the circuit through appropriate lengths of hookup wire. Note that while R1, R3, and R10 have the same value, they are not interchangeable; R3 is a dual-gang 100k unit, R10 is a plain ol' vanilla component, and R1 has switch \$1 piggybacked to it. Of course, the R1/\$1 combination could be replaced by separate units if desired. The choice is yours. In any event, connect a pair of RCA jacks (for J1 and J2) to one end of both R1 and R10, and ground the other ends of the potentiometers as well as the free terminals of the jacks. Then connect the wipers of the two potentiometers to the appropriate points on the circuit board. Connect another pair of RCA jacks to the circuit where J3 and J4 are indicated. Connect the final jack (J5) to S1.

Testing. Double check all wiring before testing the amplifier. Apply a +12-volt source to J5. Connect a pair of 8-ohm speakers to the leftand right-channel outputs, J3 and J4. Always have both speakers connected before powering up the Portable CD Amp as the CM2877 may be damaged if the volume is turned up and the speakers are missing. Set the volume controls to about midrange, and flip \$1 to the on position. You should hear a very low hum in each speaker. Lightly touch one of the shielded input jacks (J1 or J2). Touching the jack should cause the volume of the hum in that channel to increase. Test the second channel input in the same manner.

If the circuit does not respond as expected—i.e., no hum is heard at either speaker—check the voltage at the positive terminals of C10 and C15; you should get a reading of 12 volts at both points. Suspect a leaky IC or improper IC connections if the voltage at pin 11 is low. If you get a proper reading, check the voltage at each terminal of IC1. The voltage at pins 5 and 7 should be 5.9 volts; pins 4 and 8 should be at 5.3 volts; and pins 2 and 10 should be at 5.97 volts. If those points check out, turn off the power and measure the circuit's resistance from the power supply input (J5) to ground; you should get a reading of over 5k. Check the printed-circuit wiring for poor solder connections. When one channel is dead or has minimum volume, suspect a defective IC, connecting part, or improper connection. The voltage and resistance should be the same for each channel.

Once the circuit is functioning properly, prepare the enclosure that will house the circuit board. The @ author's unit was housed in a $31/16^{-}$ X $6^{1}/_{4^{-}} \times 4^{1}/_{8}$ -inch metal cabinet. Three appropriate sized holes were drilled in the front panel of the enclosure to accommodate the three potentiometers, R1, R3, and R10. Five holes were drilled in the rear panel to accommodate the jacks: four for the left and right channel input and output jacks, and one for the power jack. Additional holes were drilled in 41

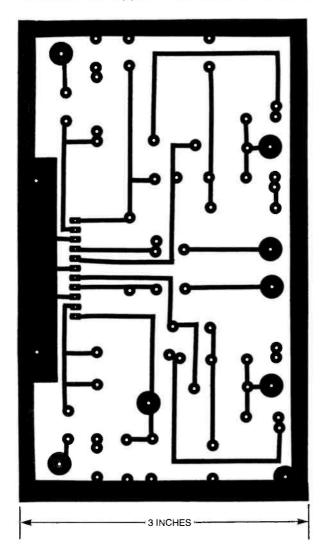


Fig. 3. The Portable CD Amp was assembled on a printed-circuit board, measuring 3 by 51/16 inches. A template of the author's printed-circuit layout is shown here full-size.

the floor of the enclosure for mounting hardware for the printed-circuit board. The board was mounted on $^{1}/_{4}$ -inch spacers to the bottom of the cabinet.

The front and rear panels of the

Portable CD Amp's enclosure can be labeled using dry-transfer lettering. Labeling the rear panel jacks will help to prevent the amplifier from being hooked up improperly. Labeling the front and rear panels of the unit helps to enhance its appearance.

Once the circuit has been test

Once the circuit has been tested and mounted in its enclosure and you have made any cosmetic adjustment that you care to make to the enclosure, the Portable CD Amp is ready to pump out your favorite tunes in any location that you choose.

ELECTRONICS LIBRARY

(continued from page 36)

version of the full 3M catalog. It has information on interconnect system connectors; assembly equipment; cable; fiber-optic products; heat-shrink products; tape, terminals, and tools; wire connectors; and wire identification products. It includes product descriptions and photos, as well as complete ordering information. The catalog is three-hole drilled for convenient storage.



Organized by application, it includes 3M distributor and international location contact information. The catalog contains several indexes for ease of use, including a part number index, a general index, and a technical service drawing index. For those who require them, the latest technical service drawings can be downloaded from the 3M Web site.

1997/98 Electronic Interconnect Guide is free upon request and is published by 3M Electronic Products Division, 6801 River Place Blvd., Austin, TX 78726-9000; Tel. 800-328-0016, ext. 114; Web: www.mmm.com/ interconnects.

Books Now

this magazine or, any book in print. Please call anytime day or night: (800) BOOKS-NOW (266-5766) or (702) 258-3338 ask for ext. 1454 or visit on the web at http://www.BooksNow.com/popular-electronics.htm.

To order books in

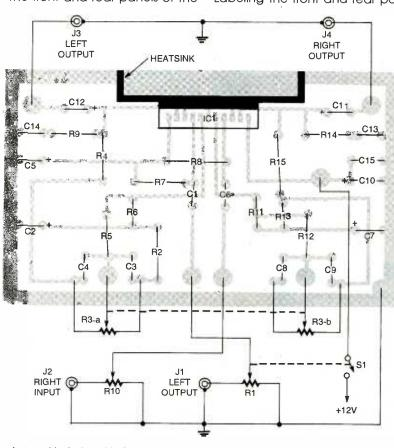



Fig. 4. Assemble the Portable CD Amp guided by this parts-placement diagram. Since the LM2877 is mounted directly to the board, be careful the chip is properly oriented before soldering it into place; when soldering the IC to the circuit board, be extra careful not to overheat the leads of the component, as overheating the leads can cause damage to the chip.



When taking resistance measurements, be sure to turn power to the Portable CD Amp off; failing to do so will damage the resistance measuring circuitry of the meter. When taking voltage measurements be sure that the meter is set to the DC scale and on a range that is higher than the anticipated voltage in the circuit.

May 1998, Popular Electronics

COMPUTER BITS

Microcontrollers II

JEFF HOLTZMAN

y original concept for this series on microcontrollers was to cover the extremely popular PIC series. However, I am unquestionably late to the party. There is lots of good information to be had on the PIC, including the books (discussed last month) published by Square One Electronics, and tons of sources all over the Internet.

Instead, I have decided to change gears and talk about a different chip family: Atmel's AVR series, in particular, the *AT90S1200*. I didn't pick that device at random. The chip itself has an amazing set of capabilities, it is (relatively) new, and it hasn't been fully dissected like the PIC family. This month I'll give an overview of the 1200. Next time—I promise—we will start getting our hands dirty.

OVERVIEW

The AT90S1200 is a 20-pin device available in 0.3-inch Dual-In-Line Package (PDIP) form, in Shrink Small Outline Package (SSOP), and in Small Outline Integrated Circuit (SOIC) packages. It is fully CMOS—the clock may range from 0–16 MHz, and power source ranges from 2.7–6.0 VDC.

Other features include a built-in 1-MHz (approximate) RC oscillator (so the chip can literally run stand-alone, with no external components), and optional operation with a crystal or ceramic resonator. In addition, the 1200 includes: 15 latched general-purpose I/O lines (each with 20 mA of current-sinking capability, or 140 mA total), 1K bytes of flash, 64 bytes of EEPROM, internal and external interrupts, a watch-dog timer, an 8-bit counter/timer (with prescaling), two low-power modes, and an analog comparator.

Architecturally, the 1200 contains 32 8-bit registers, an 8-bit data bus, and a three-level hardware stack (I hate that). It has four separate memory spaces: flash (where programs run); EEPROM (data storage); and an I/O space for accessing interrupt control registers, port control registers, timer/counter, watch-dog timer, comparator functions,

and so on. The fourth memory space contains three registers with device-code information, such as manufacturer, device type, and flash size. The program space (flash) is 16 bits wide, so the 1K of flash is somewhat misleading. It actually provides 512 words of program code. The program counter is 9-bits wide, as is the stack.

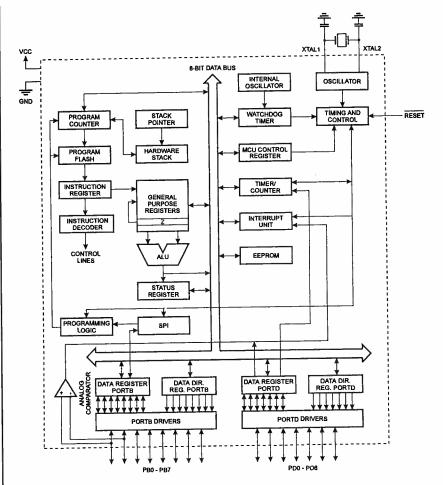
The 1200 can be programmed in two ways—via serial (SPI) and parallel interfaces. Serial mode is designed for in-circuit updates; only normal V_{CC} is required. Parallel mode requires a +12-VDC source (used as an enable signal and not to power anything heavy-duty), provides faster operation, and allows

access to the 1200's "fuse bits," which cannot be changed otherwise.

The fuse bits (RCEN and SPIEN) control two aspects of operation. RCEN enables the on-board RC oscillator. SPIEN enables serial programming mode. By default, RCEN is erased, disabling the oscillator, and SPIEN is programmed, enabling serial programming. The 'A' version of the 1200 comes with RCEN programmed.

A separate set of bits provides three program locking modes: unlocked (default), locked, and locked plus verify disabled. When locked, flash cannot be programmed. The program memory

(Continued on page 46)



The Atmel/MVS 1200 microcontroller block diagram. This microcontroller can run with no (!) external components, provides 15 bits of I/O, has 512 words of flash program memory, 64 bytes of EEP-ROM, an analog compactor, and supports in-circuit programming. With care, you can program it directly via the serial or parallel port of a PC.

Multimedia Watch

A DVD-ROM Kit, a Wireless PC, and New Software

MARC SPIWAK
ASSOCIATE TECHNICAL EDITOR
COMPUTER RESELLER NEWS

s I've mentioned before, one of the best things about writing this column is getting all of the new equipment to test. But the downside is that I usually have to return the hardware. Such was the case with my *Hi-Val DVD* upgrade kit that I had to return recently. That single package let me play DVD movies on my PC, transmit them to my home entertainment system and watch them on a big-screen TV.

Fortunately for me, I'm always getting new gadgets, and the new stuff is usually better than what it replaces. I recently received two new products that let me duplicate the functions of the Hi-Val DVD kit, and do a lot more as well. I'm talking about Creative Labs' *PC-DVD Encore Dxr2* DVD-ROM kit and RF Link Technology's *Wireless PC@TV* system.

PC-DVD ENCORE DXR2

Creative Labs' new PC-DVD Encore Dxr2 is a complete DVD upgrade kit for the PC. It includes a second-generation DVD-ROM drive that runs at 2× (for DVD that is), and it also doubles as a 20× CD-ROM drive that can read CD-R discs as well as most other formats. It also has a fast access time of 100 milliseconds. The DVD-ROM drive in the Hi-Val kit was a first-generation 1× DVD-ROM drive that could not read CD-R discs, and its maximum CD-ROM speed was only 8x. I receive a lot of software on CD-R discs, so it's a real pain in the neck for me if a drive can't read them. The drive in the Creative bundle can substitute for a regular CD-ROM drive.

Creative's DVD-ROM drive is bundled with a PCI-based Dxr2 card that includes MPEG-2 and Dolby Digital decoding plus picture enhancement technology. DynamicXtended Resolution (Dxr2) uses vertical and horizontal interpolation filters and double-scanning up to 60 fields/second to eliminate artifacts at Windows resolutions up to 1280 \times 1024. The Dxr2 card also



Creative Labs' PC-DVD Encore Dxr2 includes a second-generation DVD-ROM drive that runs at 2× (for DVD) and doubles as a 20× CD-ROM drive that can read CD-R discs.

provides Dolby Digital AC-3 audio decoding for cinema-like surround-sound. The audio is down-mixed to two channels on a PC, or it can be decoded into 5.1-channel surround sound, using a Dolby Pro Logic decoder.

Creative's Encore bundle is a DVD player for a PC, with a resolutionenhanced image that plays in a resizeable window. But it's also a DVD player for a TV, because the Dxr2 card has Svideo and composite outputs. Connectors on the card bracket include an RCA jack S/PDIF output, a VGA output, VGA input, and S-Video and composite video outputs. There are onboard connectors for an audio output to a sound card, an audio input from the DVD-ROM drive, and an audio input from a regular CD-ROM drive. An easy-to-use software control panel features a directional pad, status display, playback buttons, volume control, and menus for customizing settings such as audio. color, and display mode. DVD-ROM games such as Claw and Wing Commander IV are bundled with the package. The Creative DVD bundle will run you \$379.99.

WIRELESS PC@TV

Creative Labs' DVD bundle puts me back in business as far as DVD is concerned, but it can't transmit video to my TV, and it comes with a relatively short video output cable for connecting to a TV. Enter RF Link Technology and its


Wireless PC@TV. This package includes the same Wavecom Sr. wireless audio/video transmitter that came with the Hi-Val DVD kit, so I can again broadcast DVD video—or any video—to my TV set. But the Wireless PC@TV bundle also lets me enjoy the Internet, computer games, and more, all on my TV set.

The Wireless PC@TV bundle includes the wireless audio/video transmitter and a wireless keyboard/mouse. Wavecom Sr. transmits a computer's video and audio through walls to a television in another room. One of the Wavecom Sr.'s more advanced features is that it can also relay infrared remote control signals to a device in another room. PC@TV takes advantage of that feature by sending commands from a wireless keyboard to the PC. So the user can sit in the living room watching the video output from the PC on a big-screen TV while controlling the PC with the wireless keyboard and its built-in mouse. Special software by Vidam Communications, Inc. conditions web pages and text for clear viewing on a TV set.

Aside from being couch-potato friendly, *Wireless PC@TV* is also very useful for delivering business presentations. It has a transmission range of up to 100 feet through walls, floors, and ceilings, and the PC@TV bundle includes all necessary hardware, software, and accessories. It's a very useful bundle for \$599.99.

SLIMSCSI

Notebook computers are quite powerful these days, and it would be nice if you could use fast desktop SCSI peripherals with them. Of course you can, with Adaptec's *SlimSCSI 1480* PC Card SCSI adapter. It connects to any SCSI device and delivers PCI desktop performance to the portable PC with data transfer rates up to 20 MB/second with UltraSCSI devices, and up to 10 MB/second with Fast SCSI devices. Up



NHL Powerplay '98 features the actual styles and abilities of every player in the NHL. Accurate skating physics create realistic action.

to three SCSI devices can be daisy-chained. The Type II PC Card will work in any notebook computer with a CardBus-enabled PC Card slot. It's not every day that I need to use SlimSCSI, but if I ever need to connect a tape backup, CD-R drive, or other SCSI peripheral to my notebook computer, SlimSCSI will let me do it. The manufacturer's suggested retail price (MSRP) is \$239.

NEW SOFTWARE

Symantec's Norton Uninstall Deluxe is a safe way to make changes on any Windows 95 or Windows NT 4.0 system, including both removing and adding programs and files. InstallGuard lets you remove the last installation and return a system to its original state. SafetyScan ensures accurate knowledge of your system and configuration for a safe and complete Remove, Move. Copy and Store of all applications and files-even ones that were on the system before Norton Uninstall Deluxe. Autoclean automatically frees up space on a hard disk by removing unnecessary files each time the system boots. This program will remove \$39.95 (MSRP) from your wallet.

If you've had your share of computer problems, *CheckIt* (version 5) for Windows 95 from TouchStone Software provides tools to help pinpoint and solve those problems, backup and restore system files, install new hardware, uncover conflicts, and optimize system performance. *CheckIt* offers comprehensive information displays identifying everything users need to know about their motherboard, memory, modem, drives, video, ports, printer,

and Internet connections. Checklt monitors all system resources, highlights conflicts, and guides the user through the repair. Checklt automatically saves Windows Registry and critical system files so users always have a recent backup. Checklt version 5 is \$49.95.

If you like to play Monopoly but would rather watch Star Wars, then maybe Star Wars Monopoly can pry you away from the big screen. This neat game from Hasbro Interactive has you playing a multimedia version of the famous real-estate trading game. But instead of trading depression-era real estate on earth, you are in a galaxy far, far away, vying for your favorite Star Wars real estate on a quest to conquer the galaxy. C-3PO is there in his everpolite form as an intergalactic banker. Galaxy trading starts at \$49.99.

Sabre Ace: Conflict Over Korea from Virgin Interactive gives you a chance to

be a fighter pilot during the Korean War. Battle in an F-86 Sabre jet or choose from four other planes: the F-51 Mustang, the F-80 Shooting Star, the MiG-15, or the YAK-9. You fly as a U.S. fighter pilot in the Mustang, Shooting Star, and Sabre, or in the Soviet military aboard the YAK-9 and MiG-15. You can even engage in dogfights with friends via modem, serial, or LAN connections. Design your own dogfights or jump right into combat—it's all up to you. For an estimated street price (ESP) of \$44.99, you too can enter the dogfights.

NHL Powerplay '98, also from Virgin, is just what hockey fans have been waiting for. This sequel to NHL Powerplay '96 is better than ever. Different players have their own particular styles in the game, and the action is modeled after the real players' styles. The actual styles and abilities of every player in the NHL delivers the most realistic PC hockey

WHERE TO GET IT

Activision

11601 Wilshire Blvd., Suite 1000 Los Angeles, CA 90025 310-255-2000 www.activision.com

CIRCLE 60 ON FREE INFORMATION CARD

Adaptec, Incorporated

691 South Milpitas Boulevard Milpitas, CA 95035 408-945-8600 www.adaptec.com

CIRCLE 61 ON FREE INFORMATION CARD

Creative Labs

1901 McCarthy Blvd. Milpitas, CA 95035 800-998-5227, 408-428-6600 www.creativelabs.com

CIRCLE 62 ON FREE INFORMATION CARD

Hasbro Interactive

50 Dunham Road Beverly, MA 01915 508-921-3700 www.hasbro.com

CIRCLE 63 ON FREE INFORMATION CARD

LucasArts Entertainment Company

PO Box 10307 San Rafael, CA 94912 415-472-3400 www.lucasarts.com

CIRCLE 64 ON FREE INFORMATION CARD

RF Link Technology, Inc.

411 Amapola Ave. Torrance, CA 90501 310-787-2328 www.rflinktech.com

CIRCLE 65 ON FREE INFORMATION CARD

Symantec Corporation

10201 Torre Avenue Cupertino, CA 95014 800-441-7234 www.symantec.com

CIRCLE 66 ON FREE INFORMATION CARD

TouchStone Software

2124 Main Street Huntington Beach, CA, 92648 800-932-5566, 714-969-7746 www.touchstonesoftware.com.

CIRCLE 67 ON FREE INFORMATION CARD

Virgin Interactive Entertainment

18061 Fitch Avenue Irvine, CA 92714 714-833-8710 www.vie.com

CIRCLE 68 ON FREE INFORMATION CARD

VtechSoft

5 Corporate Park Drive, Suite 210 Irvine, CA 92606 800-742-1050 www.vtechsoft.com

CIRCLE 69 ON FREE INFORMATION CARD

game ever created. Accurate skating physics create realistic action, and there are five playable camera angles to select from. A multiplayer mode lets you play with up to five friends. The ESP for this game is \$34.99.

Fans of Lucasarts' first two Monkey Island games will find more of the same good fun in The Curse of Monkey Island. This time buccaneer LeChuck is attempting to woo Elaine into becoming his undead bride. But a cursed ring slipped on her finger turns her into a gold statue. LeChuck must find a way to remove the curse while battling villains and pirates. This third installment of the Monkey Island game series has players finding objects and solving puzzles in order to finish the game. This installment costs about \$39.95 ESP.

Activision's Zork Grand Inquisitor centers around restoring magic to the ailing Great Underground Empire so its inhabitants may be freed from the Dark Ages of Zork. Magic has been outlawed, so players must join forces with the Magic Resistance to battle the Grand Inquisitor's regime. Players travel back to classic Zork eras to recover three magical treasures-the Skull of Yoruk, the Cube of Foundation, and the Coconut of Quendor. Grand Inquisitor has a suggested retail price of \$49.95.

Also from Activision comes Dark Reign (MSRP of \$49.95), a sci-fi adventure where two armies duel for interplanetary domination. Set in a distant future, players are immersed in a struggle of war, loyalty, and rebellion. Another game from Activision, Net Storm, integrates leading-edge game design and sophisticated online capability. The MSRP is \$39.95.

VtechSoft's Book Buddies presents classic animated tales to children ages 4 to 7. The CD-ROM features Jack & the Beanstalk, The Three Little Pigs, Three Billy Goats Gruff, and Little Red Riding Hood. The package also includes a 51/2-inch plastic figurine character from each story. The characters stand on top of a speaker base that plugs into your sound card, and your PC speakers plug into the base. Somehow the base cuts out the signal going to your speakers at times, and only the character speaks with its voice coming from the base. Kids can also print coloring books, board games, and recipes. Book Buddies costs \$39.95.

That's about it for this month—see 46 you in my next column.

COMPUTER BITS

(continued from page 43)

lock bits can only be erased (thereby unlocking program memory) via a Chip Erase operation, which can only be performed in parallel programming mode.

The hardware required to implement either serial or parallel programming is simple. In fact, it is possible to implement programming solutions simply by connecting the appropriate lines of the 1200 to the correct pins of a standard serial or parallel port. Not to forget software, of course details on this next time.

FOR MORE INFORMATION

Atmel Corporation 2325 Orchard Parkway San Jose, Ca 95131 Tel. 408-441-0311

Web: www.atmel.com

MVS

Box 850

Merrimack, NH 03054Tel. 508-792-9507 Web: www.star.net/people/~mvs

COMPETITION

The 1200 competes against the PIC family by providing in-circuit programming, more versatile memory, more registers, more I/O, and higher speed. Architecturally, the 1200 is simpler. For example, PICs typically require bank switching to access various memory pages; the 1200 provides free access to all memory at all times.

On the other hand, PICs have plain RAM for temporary storage. However, the 1200's 32 registers compensate pretty well for that. The 1200's 64-byte EEPROM space might seem comparable, but it cannot be accessed at clock speed; typical read and write time runs 2-4 ms, depending on supply voltage. PICs also have an eight-level stack (whew!), as compared with the 1200's three-level stack.

It seems that every microcontroller must have some curious architectural lapse. So far, the only one I've found for the 1200 is that it has no command to load a register from program memory. It can load an "immediate" value, which is really encoded by an assembler as part of the opcode. But there is no way to

create a table of data and index through it. That is a bad characteristic. Why, with so much else going for it, would the designers of this chip do such a thing? Ah well.

WHERE DO I GET IT?

Sound good? I thought so. Now you want to know how to buy one. Getting an Atmel chip may not be so easy. However, a company called MVS is selling, in small (and large) quantities. a variant known as the MVS1200. According to an MVS spokesperson. the MVS1200 is "backwards-compatible" with Atmel's variant. Both devices are based on the same basic design; the MVS version adds a few instructions, but is otherwise totally compatible. We'll be looking more at the differences in future installments: for now, the MVS1200 will suit our purposes just fine. The MVS1200 comes with RCEN programmed, so you can literally apply power and run the chip. Contact MVS directly for details and ordering information.

Also, check Atmel's Web site at www.atmel.com for data sheets and application notes. MVS's documentation is Spartan at best, but the Atmel information is pretty well done. See you next time. Meanwhile I will be posting information and links on my Ingeneering Web site (www.ingeninc.com), or contact me at jeff@ingeninc.com.





A public service of this magazine

NET WATCH

Sites for Movie Buffs

KONSTANTINOS KARAGIANNIS

e all love movies right? They're a part of our pop culture, an integral piece of our history, and a perfect way to tell a story in a dramatic way. And, oh yeah, there are a lot of them out there. Whether you're planning on doing the whole dinner-and-a-movie outing, trying to decide which summer blockbuster to see, or just want a good video to rent, you could easily find yourself overwhelmed with all the choices. Friends' recommendations can only go so far. no?

This month we'll take a look at some great sites on the Net that are so full of film information, it would take an entire lifetime to read just a fraction of the information found on them! And, as films keep coming out, the sites are being updated.

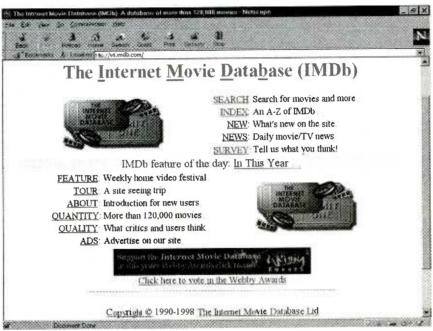
Want to see what movies a particular actor is in? Enjoy a particular director's style and feel like checking out his or her other work? You'll be amazed at how easy the Web makes tasks like these. Further, as we hinted at a moment ago, deciding what movie to see can be difficult at times. That's where reviews come in. Sure, new films are reviewed in just about every newspaper, but what about the ones you missed in the theater?

Enough preamble, though, Hollywood's a fast-paced place, so let's get rolling!

INTERNET MOVIE DATABASE

While there are few sites you can say this about, I find myself tempted to say this of the Internet Movie Database (or IMDb)-if you can't find it here, it might not be out there.

This is the absolute largest database of film information on the Internet and is basically the first place I ever look if I want to know who was in what, etc. The opening page might not look like a whole lot graphically, but the site makes up for it with a killer amount of info. As it says at the top of the home page, the site has data on over 120,000 movies! I found it hard to believe there were even



It may not look like much at first, but the Internet Movie Database houses more film information than you could read in a lifetime.

that many films in existence when I first read the figure.

Like all good databases, online or not, the IMDb has an excellent search engine. Click on Search and choose what type of information you are looking for. You can enter title words, actors, directors, and even genre with an amazing amount of specificity allowed (i.e., you can type in "vampire movie" and not just "horror").

When you finally find the movie you're looking for, you'll usually find that there's a plot synopsis/review. A few obscure movies don't have this, but you could always add your own. Some of the descriptions are a little vague, but

HOT SITES

Internet Movie Database www.us.imdb.com

Boxoffice Online www.boxoff.com

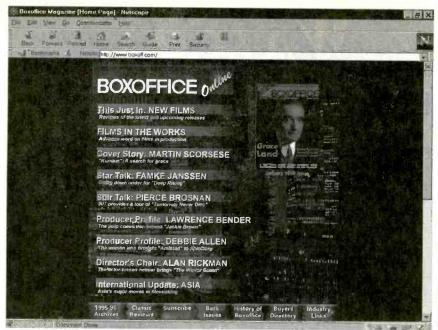
99 Lives: The Video Magazine www.99lives.com

as we just implied, they aren't written by pros. Anyone can submit opinions and corrections. It's amazing all the fine details the site crams into each film's description. You can learn the name of most everyone in the cast, and even find out who the people behind the scenes were.

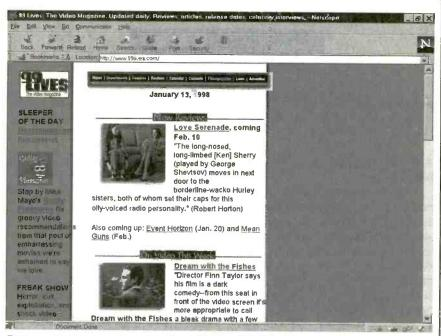
Next time someone tells you there was this great action movie with soand-so in it, that came out in such-andsuch a year, look no further than the IMDb. I don't think I've ever been able to stump it with a query, and I've searched for some pretty bizarre lowbudget films, too.

Finally, there's a neat rating system used at the site. Rather than accepting what one critic decided should be the film's star rating (for example, five stars for excellent), the site uses a one through ten system based on people's votes. Could the majority be wrong about a film? Well, okay, they could be, but it's still safer than trusting one person.

The biggest drawback to the site is it doesn't have any images. In this mul- 47



Get current or old movie reviews and a whole lot more at the Boxoffice Online site. The articles and interviews are definitely worth a visit.



For those who like to watch movies at home, 99 Lives: The Video Magazine is the site to visit. You'll find release dates, reviews, and articles about the people making movies of all types and budgets.

timedia age, Web surfers just love eve candy or maybe even sound clips. But we'll give the Database a little leeway here-housing multimedia files for over 120,000 movies would challenge even the most impressive Web servers.

BOXOFFICE ONLINE

Sometimes you want deeper information about movies than just who's in them. Want to get more of an inside track to what's happening in Hollywood, 48 check out Boxoffice On-line, the Web

presence of Boxoffice magazine. The site contains most of the content from the past three years' worth of issues. Each online issue has articles about upand-coming films (the link called FILMS IN THE WORKS), and the ones making news today (click NEW FILMS). The Cover Story focuses on a big name or big movie phenomenon in the industry. Star Talk articles are interviews with actors, while Producer Profile and Director's Chair are chats with, well, producers and directors.

If you don't feel like searching through past issues online, you can simply go to the 1995-1997 Review Archives. Or, to speed things up even more, try the downloadable Infoscout software. It's an offline movie-review browser that works with Internet Explorer. New reviews are automatically downloaded regularly into the program, allowing you to search reviews offline at your leisure. The Infoscout software and service is free for 30 days and then costs a one-time license fee of \$14.95.

99 LIVES

A similar site to Boxoffice Online is 99 Lives: The Video Magazine. As you might have gathered from the title, there is a significant difference between the two-99 Lives is devoted to movies that are now available on videotape. laser disc, and DVD.

Here's the perfect site to consult before heading out to the video store. Most useful is the site's Calendar, which tells you what movies are coming out on video on what day. It looks as if the site gets its information rather quickly and updates it frequently. In other words, if a release date has been set for a particular title, there's a good chance you'll learn about it here. To help you pick which of these new releases (or old ones) you should get, the site also has Reviews. They're written in a more. shall we say, "hip" style than Boxoffice.

The Features here might seem dated in that they're articles about movies that came out half a year to several years ago, but remember, this is a video magazine. When you head out to Blockbuster, you're not looking for information about what's in the theaters. And the Features are pretty interesting. They're usually relevant to the week's new releases, and I think they do a good job of generating a fresh interest in movies just coming out on video.

Some of the articles even deal with technology. I also liked the non-techie Wish List, which is a list of hard-to-find favorites on video and how you can go about actually finding them.

Until next time, hope you have some good experiences checking out the big screen and avoiding the boxoffice flops. Feel free to e-mail me at netwatch@comports.com or send snail mail to Net Watch, Popular Electronics, 500 Bi-County Blvd., Farmingdale, NY 11735.

May 1998, Popular Electronic

HAM RAdio

The Quad Loop Revisited

JOSEPH J. CARR

he quad loop antenna (Fig. 1) is a square loop that can be fed on either a horizontal edge (horizontal polarization) or vertical edge (vertical polarization). This type of loop is a "large loop" because it has an overall perimeter of at least one-half wavelength at the frequency of interest. When the loop is this size, the current in the loop is not constant, but rather varies over the length of the wire (as does the voltage). The example shown in Fig. 1 has a total length of 1λ , and is positioned for horizontal polarization.

These antennas were developed in the late 1930s and continue to be popular today. The large loop came into prominence when Clarence Moore, an engineer at missionary shortwave radio station HCJB in Quito, Ecuador, tried to solve a problem with arcing off the ends of half wavelength elements used in Yagi beams. The thin air of the mountain location of HCJB caused corona to develop, and it destroyed the tips of the antenna elements. The antenna designed by Moore was a two element beam made of square quad loops.

Large loop antennas are commonly found in circular, triangular, and square geometries. The square loop is shown here and is the subject of this column; it is probably the most popular because of its relative ease of construction. It has a gain slightly less than 1.8 dB above isotropic (dBi), which means that it exhibits a bit less than the gain of a half wavelength dipole. The feedpoint impedance is close to 110 ohms. The performance difference between square and circular form factors is small, so it is common in antenna engineering books to see the circular analysis being used as an approximation for the square analysis.

The quad loop also produces (like the dipole) a figure-8 azimuthal pattern, and, at higher frequencies, can be easily made rotatable.

FEEDING THE QUAD LOOP

There are two basic feed configurations for the square loop (Fig. 2). In each case, the loop is fed in the center

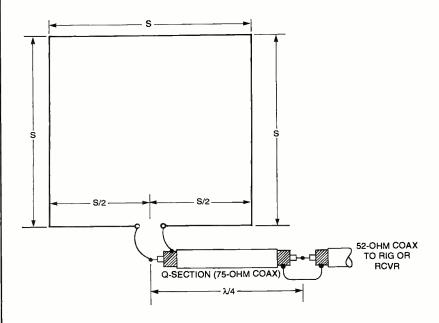


Fig. 1. The one wavelength quad loop antenna is horizontally fed and uses a ($\lambda/4$) Q-section for matching to 52-ohm coax transmission line.

of one side, which becomes a *de facto* current node. The other current node will appear at the middle of the opposite length, while the voltage nodes appear at the middle of the adjacent lengths. If horizontal polarization of the antenna is preferred, then feed the antenna along either the top or bottom horizontal length (Fig. 2A). Alternatively, vertical polarization occurs when the antenna is fed along either vertical length (Fig. 2B).

The feedpoint impedance of the 1λ loop varies from about 100 ohms to 130 ohms. If we feed these antennas directly with 75-ohm coaxial cable, the VSWR will vary from 1.33:1 to 1.7:1. This range is well within what is normally acceptable for a receiver, and with a line flattener antenna tuning unit (ATU), this antenna can be used with a transmitter.

Because the feedpoint impedance of the square loop is a bit over 100 ohms, using 75-ohm coaxial cable in a "Q-section" (or quarter-wave section of electrical length $\lambda/4$) impedance transformer, creates a decent match to 52-ohm coaxial cable. The coaxial cable is connected to the center point of the bottom

edge (the top edge could also be used). The center conductor of the coax is connected to one side of the loop, while the shield of the coax is connected to the other side of the loop.

The length of each side (S in Fig. 1) is one-quarter wavelength, so the overall length, or perimeter (L), is one wavelength (L = 4S). This antenna can be built using 14 gauge copper antenna wire. The values of the lengths are:

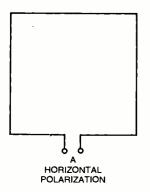
$$L = 1005/f_{\rm MHz}$$

$$S = L/4 = 251.25/f_{MHz}$$

If you don't care to calculate the lengths, then values across the HF amateur bands are given in Table 1. The values for the sides (S), and overall length, L, where L = 4S, are listed (in feet) every 250 kHz. If you want to pick a frequency between these values, then interpolate (split the difference proportionally).

Q-SECTION IMPEDANCE TRANSFORMER

The feedpoint impedance of the one



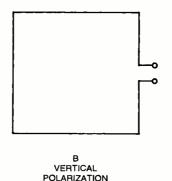


Fig. 2. By feeding the square loop in either horizontal side, as in A, the quad exhibits horizontal polarization; when the feed is changed to either side, as in B, vertical polarization occurs.

wavelength square loop is about 105 ohms, more or less. If you use 75-ohm coaxial cable to feed the antenna, then the VSWR will be (105/65):1 = 1.4:1. This is a reasonable match, and if any particular transmitter is sensitive to this value it can be tuned out using any standard "line flattener" coax-to-coax antenna tuner. If you use 52-ohm coax, the VSWR goes up to 2.1:1.

If you want to make the impedance match closer, then use the Q-section impedance transformer as shown in Fig. 1. The value of the Q-section characteristic impedance is 75 ohms, and the impedance of the line to the transmitter or receiver is 52 ohms. For any Q-section, the value of the impedance required of the coax is:

 $Z_s = \sqrt{Z_0 Z_1}$

where

Z_S is the impedance of the Qsection coax Z₀ is the impedance of the coax to the rig Z₁ is the feedpoint impedance of the antenna

If you work the numbers with $Z_1 =$ 105 ohms, and $Z_0 = 52$ ohms, then the value required of the Q-section (Z_S) is 73.9 ohms, which is close enough to 75 ohms to be considered "right on."

The electrical length of the Q-section is one-quarter wavelength at the frequency of interest. The physical length, however, is a bit less because of the velocity factor of the coaxial cable used for making the Q-section. The velocity factor of polyethylene dielectric coax (the oldest form) is 0.66. while for polyfoam dielectric it is 0.80. Table 2 shows the physical lengths (in 50 feet) for Q-sections at some amateur

radio HF frequencies, for both 0.66 and 0.80 velocity factor coaxial cable.

The quad loop antenna is relatively easy to construct, although more difficult than most dipoles, but a little tricky "to get up in the air." In order to maintain the geometry of the loop, use must be made of dielectric materials or spreaders to support the wire loop above the ground. Many amateurs use the following materials (listed in order of strength and durability): bamboo (cheapest), fiberglass (most popular), or "surplus" pole-vaulting poles (expensive and difficult to find).

THE CUBICAL QUAD BEAM

The quad loop antenna can be formed into a beam antenna by adding a second element. Two forms of constructions are seen, although one is more common than the other. The most common form (Fig. 3) places a second element, a parasitic element, in front of, or behind, the driven element (which is like Fig. 1). If the parasitic element is in front of the driven element (Fig. 3A), then it is a director, and is about 3 percent shorter than the driven element. If the additional element is placed behind the driven element (Fig. 3B), then it is called a reflector (about 3 percent longer than the driven element). In both Figs. 3A and 3B the direction of radiation is shown by the arrow.

The other method of construction places the two loops side-by-side and feeds them in parallel, but 180° out of phase. The loops are generally fed from a 1:1 balun transformer through equal lengths of 300-ohm twin-lead transmission line. Twist the line once on each end to provide the phase reversal.

Put all these three elements together

TABLE 1-QUAD LOOP DIMEN-SIONS (FEET) VS. FREQUENCY

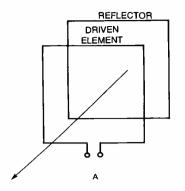
fastz .	L	S	
7.00	143.57	35.89	
7.25	138.62	34.66	
7.50	134.00	33.50	
10.00	100.50	25.13	
10.25	98.05	24.51	
14.00	71.79	17.95	
14.25	70.53	17.63	
14.50	69.31	17.33	
18.00	55.83	13.96	
18.25	55.07	13.77	
21.00	47.86	11.96	
21.25	47.29	11.82	
21.50	46.74	11.69	
24.75	40.61	10.15	
25.00	40.20	10.05	
28.00	35.89	8.97	
28.25	35.58	8.89	
28.50	35.26	8.82	
28.75	34.96	8.74	
29.00	34.66	8.66	
29.25	34.36	8.59	
29.50	34.07	8.52	
29.75	33.78	8.45	

(reflector, driven element, director) and you have a 3-element quad beamwhich some hams say works better than a 4-element Yagi beam.

MY HOBBY HORSE

If you have read my columns over the years you know that I am fond of science fairs for high school and junior high school students. When I was in 7th through 12th grades I entered science fairs (and even took some "paper" home). I now judge science fairs, have counseled a couple of science fair students, and generally support the science fair movement. Recently, a fellow contacted me about the general lack of electronics science fair projects. He is the coordinator of an eight-school district area fair, and a ham radio operator. Although there are lots of computer projects (mostly programming), if it is like our local fair, the number of electronics projects entered is diminishing year after year.

What to do about it? If you are a teacher, or have some other role in the local middle and high schools, then encourage students. If you are a parent or friend of a youngster in the correct age range, then you can also encourage them-and within the limits of the



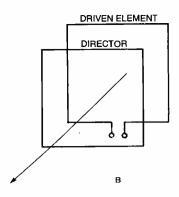


Fig. 3. A two-element cubical quad antenna consists of the driven element and a parasitic element. When the parasitic element is placed in back of the driven one, as in A, it is called a reflector. With the parasitic element placed in front, as in B, it is called a director. Electrical characteristics of both configurations are essentially the same—main beam is perpendicular to the plane of the loops in the direction shown.

TABLE 2—Q-SECTION LENGTH (FEET) VS. FREQUENCY

f _{MHz}	V = 0.66	V = 0.80		
7.00	23.19	28.11		
7.25	22.39	27.14		
7.50	21.65	26.24		
10.00	16.24	19.68		
10.25	15.84	19.20		
14.00	11.6	14.06		
14.25	11.39	13.81		
14.50	11.20	13.57		
18.00	9.02	10.93		
18.25	8.90	10.78		
21.00	7.73	9.37		
21.25	7.64	9.26		
21.50	7.55	9.15		
24.75	6.56	7.95		
25.00	6.49	7.87		
28.00	5.80	7.03		
28.25	5.75	6.97		
28.50	5.70	6.91		
28.75	5.65	6.85		
29.00	5.60	6.79		
29.25	5.55	6.73		
29.50	5.50	6.67		
29.75	5.46	6.62		

rules—assist them in designing and executing a project. This year's science fair season is over by only a few weeks, but the time to start a youngster planning for next year is just beginning.

Even if you are not a teacher or parent of science fair age kids, you can still assist. Contact the science department of your local school, or the science (or science fair) coordinator of your local school board. Schools rarely shun volunteers who want to serve as advisors

or judges.

It is no secret that amateur radio is seeing declining numbers, and that the average age of ham operators is increasing (my average age is certainly increasing!). Technically inclined kids today gravitate towards computers rather than ham radio. Perhaps encouraging the kids to do electronics projects, or better yet radio projects, will help some of them see ham radio as a potential hobby.

I can be reached by snail mail at P.O. Box 1099, Falls Church, VA, 22041, or by e-mail at carrij@aol.com.

BUGGED??

Devices with emizing capebilities can be monitoring your selephone and room conversations RIGHT NOW! Are you sure you're safe? FREE CATALOG talls you fast! Includes Free Bonus details on fantastic opportunities now open in Counter-Surveillance field. Exciting, immensely interesting and EXTREMELY profitable (up to \$250 hr) full partitions income. Call Now!

CABLE TV CONVERTERS

Equipment & Accessories Wholesalers Welcome

Call C&D ELECTRONICS 1-888-615-5757 M-F 10a-6p

WINDOWS 95 —One Step at a Time

Don't know what to do when confronted with Microsoft's Windows 95 screen? Then you need a copy of Windows 95—One Step at a Time. Develop your expertise with the straight-forward presentation of the fre-



quently-used features that make Windows 95 so valuable to the PC user.

To order Book BP399 send \$8.99 plus \$3.00 for shipping in the U.S. and Canada only to **Electronics Technology Today Inc.**, P.O. Box 240, Massapequa Park, NY 11762-0240. Payment in U.S. funds by U.S. bank check or International Money Order. Please allow 6-8 weeks for delivery.



"To satisfy my taste for adventure, I roam the Internet."

Circuit Circus

AM Reception Improvements

CHARLES D. RAKES

ircuiteers, get ready for some radio fun and adventure here at the Circus, as we look over a number of loop antennas, pre-amps, and other receiver enhancement circuits. There's no limit to the information that's flowing around us everywhere in the radio medium, and the easiest way to experience the adventure is on the standard AM broadcast band, where thousands of stations are operating. But, by no means do you have to limit yourself to this very small segment of the radio spectrum. There is information abound from near-audio frequencies to light waves that are just waiting to be tapped. Radio monitoring is a giant wide-open hobby that can supply hours and hours of fun and adventure to all. Buckle your seat belts, and make ready for a journey into radio wonderland!

FULL-SIZE LOOP ANTENNAS

To capture all those radio waves we need antennas, and antennas require a lot of space. Space is the basic requirement for that dream antenna farm we would all love to have, but most of us will have to take our limited area; maximize its use by constructing smaller, more efficient antennas; and use electronic enhancement circuits.

The full-wave horizontal loop antenna is one of the best, least expensive. most efficient, and quiet, multiband receiving or transmitting antennas you can put up. Bar none! Again SPACE is the only real problem with the full-wave loop, as it can take up a large area when designed for the AM broadcast frequencies. However, as the frequency goes up, the size of the loop goes down. Also a higher frequency loop can be "tuned" with an antenna tuner or Transmatch ("Transmitter Matching") for lower frequency operations. If there's any way you can manage to fit one on your property-do it, because once you've put one up and used it, I don't believe you will ever take it down-unless you have figured out how to put up a larger loop in

Figure 1A shows the basic full-wave

circular loop antenna. The math for figuring the loop's total length, or circumference, in feet, is 1005/f (where f is the operating frequency in MHz). The loop's total length for receiving an AM broadcast station operation on a frequency of 1 MHz would be 1005/1, or a total loop circumference of 1005 feet! Granted this would not be practical in most cases, but if the frequency you wanted to receive happened to be 10 MHz, the total length of the loop would be a manageable 100.5 feet. Since it's configured as a square loop, we divide this length by four (see Figure 1B), and each side only takes up about 25 feet ---also do-able.

The ideal construction form for the loop would be a circle, but that is not practical because it would take an infinite number of supports around the loop to maintain the circle pattern. The

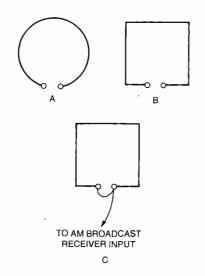


Fig. 1. This figure illustrates three configurations of loop antennas. The balanced loop is circular in (A) and rectangular in (B). In (C), a rectangular loop is shown fed as a single-ended source using ground as a return path.

PARTS LIST FOR FULL-SIZE LOOP ANTENNAS (FIG. 1)

Antenna wire—14-gauge, 7-strand copper (Radio Shack has 70-foot rolls that work great in full-length loops—part number 278-1329) next best and most practical form is the square, where the loop is divided into four equal sides. The loop's actual shape can vary somewhat without greatly affecting its performance, and the feed point can be in any of the corners as well.

I've seen some small lots with a full 80-meter loop and a very small lot supporting a full 40-meter loop. To make it fit on your property, you can even have your house in the middle of the loop. The higher up you place the loop the better it works, but don't let that bother you too much—my full-length, 80-meter loop is only about 15 feet above ground, built on a slope where it performs like gangbusters on all the HF ham bands.

The loop can be used on lower bands and even the AM broadcast band, by tying the ends of the loop together and feeding with a single wire to the receiver's antenna input (see Fig. 1C).

SMALL LOOP

If you have never played with loop antennas, the one shown in Fig. 2 is a good one to try first. This indoor loop may be wound on the outside of a door facing, or supported in mid-air from the ceiling, or any other method you chose. The dimensions and number of turns are not set because it is not likely that any two would be the same. No matter what support method you use, try and keep it away from metal objects; so don't use a door facing that surrounds a metal door. If a door facing is the winding support, try about four turns of any size insulated wire from #12 to #26 gauge.

Connect both sections of an old radio broadcast tuning capacitor (365-pF or larger) in parallel and across the coil. Then place a plastic case AM transistor radio in the loop so the radio's internal loop is parallel to the large loop. Tune the radio to a weak station anywhere in the mid-dial position and adjust the large loop's capacitor for maximum audio output. If the loop's tuning range covers the frequency your radio is tuned to, the audio output and quality will greatly be

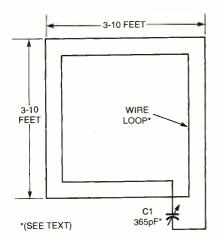


Fig. 2. This indoor loop can be wound on the outside of a door facing or supported in mid-air from the ceiling. It will work wonders in improving AM reception.

PARTS LIST FOR SMALL LOOP ANTENNA (FIG. 2)

Antenna wire-Any size copper wire from #12 to #26 gauge C1-365-pF or larger tuning capacitor

enhanced. If the loop and capacitor combination won't tune to the radio's frequency, the loop's induction might be too small or not have enough turns. Either add a turn or add a 330-pF capacitor across the coil and retune.

SMALLER, ACTIVE LOOP CIRCUIT

Our next loop in Fig. 3 is smallerand to help make up for its reduced size, an RF amplifier is added. The loop is five turns of #22 plastic insulated copper wire, close wound on a 3-foot diameter wood frame. If a circle frame is not available, use a 3-foot square wood frame. The tuning range will depend on the loop's actual size and the value of capacitance of C1. One of the old AM tube-type tuning capacitors (365-pF or larger) with two variable sections tied together is an excellent choice for C1. If a large value tuning capacitor is not available, additional capacitance can be switched across the loop to lower the tuning range. Add capacitance in steps of about 330 pF to cover the lower frequency range of the AM broadcast band.

Transistor Q1, a MPF102 FET, amplifies the tuned RF signal, and its output is buffered by Q2, a 2N2222 transistor, connected in an emitter-follower circuit. Resistor R2 sets the gain of the RF amplifier and drives the signal into the receiver's antenna input terminal.

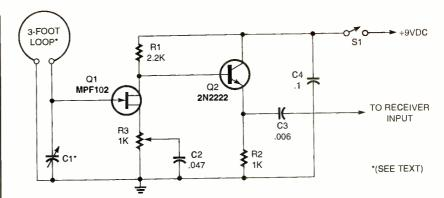


Fig. 3. Short of antenna space? Try this active antenna circuit. The RF amplifier boosts up the gain to reasonable levels.

The amplified loop is best used with a radio that has an external antenna input, but if it doesn't, connect the output to a pull-up antenna. If the receiver has neither an external antenna input or a pull-up antenna, add the coupling coil shown in Fig. 4.

The actual size and number of turns on L1 isn't too important, but the type of ferrite used should be of the same material as found in most AM transistor radios. The ferrite core can be salvaged from most any non-working transistor portable radio. It can be either a round or rectangle-shaped core.

Alian the coupling coil on the outside of the radio's case in parallel with the radio's internal antenna coil. Locating L1 for its best position should be done when receiving a weak signal. Move L1 around the area where the radio's internal loop is located and tape it in place where the greatest output signal is produced.

GETTING THE MOST FROM YOUR AMPLIFIED LOOP

The loop should be positioned vertically to match the polarization of the AM broadcast stations and aimed with the plane of either side of the loop toward the station you want to receive, as shown in Fig. 5A. One of the loop's best features is its ability to null out noise and unwanted stations. Select a station that you don't want to receive and rotate the plane of the loop perpendicular to the direction of that station, and the signal will null to a low signal level (see Fig. 5B). Also the loop may be tilted to help in nulling unwanted signals as well as increasing desired ones.

MICRO-ANTENNA FOR LONGWAVE RECEPTION

As the length of an antenna is reduced, the signal sent to the receiv-

PARTS LIST FOR SMALLER. **ACTIVE LOOP CIRCUIT (FIG. 3)**

C1-365-pF or larger tuning capacitor C2-0.047-µF, 50-WVDC, ceramic-disc or similar capacitor

C3-0.005-µF, 50-WVDC, ceramic-disc or similar capacitor

C4-0.1-uF, 50-WVDC, ceramic-disc or similar capacitor

Q1-MPF102 JFET (RadioShack 276-2062, or equivalent)

Q2-2N2222 NPN transistor (NTE123A, SK3444, or equivalent)

R1-2200-ohm, 1/4-watt, 5% resistor

R2-1000-ohm, 1/4-watt, 5% resistor

R3-1000-ohm potentiometer

S1-SPST switch

Antenna loop-see text

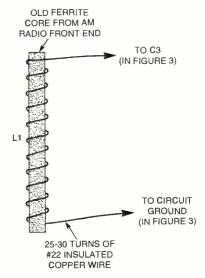


Fig. 4. Without an external or pull-up antenna? Use this coupling antenna as an alternative.

PARTS LIST FOR COUPLING COIL (FIG. 4)

L1-Old ferrite loop core removed from AM transistor radio (see text)

er is also reduced. An amplifier can be added to electronically stretch the antenna's length and bring the RF sig-

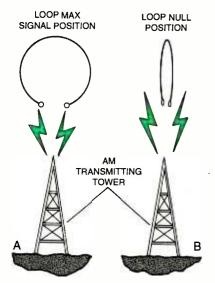


Fig. 5. This figure illustrates the proper positioning for a loop antenna. In (A) when the loop antenna is broadside (maximum area exposed to the incoming RF energy), the reception will be maximized. As the plane of loop is rotated 90 degrees, as in (B), the signal strength is minimized, or nulled out.

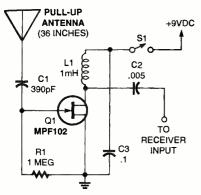


Fig. 6. Here's a simple broadband low-frequency active antenna circuit useful for AM reception.

PARTS LIST FOR MICRO ANTENNA FOR LONGWAVE RECEPTION (FIG. 6)

C1—390-pF, 50-WVDC, ceramic-disc or similar capacitor

C2-0.005-µF, 50-WVDC, ceramic-disc or similar capacitor

C3--0.1-μF, 50-WVDC, ceramic-disc or similar capacitor

Q1—MPF102 JFET (RadioShack 276-2062, or equivalent)

L1-1-mH RF choke

R1-1-megohm, 1/4-watt, 5% resistor

S1-SPST switch

Antenna—36-inch pull-up replacement antenna nal level back up to a level near that of a longer antenna.

A simple broadband low-frequency (AM broadcast band) amplified antenna is shown in Fig. 6. A MPF102 JFET amplifies the RF signals picked up by the 36-inch pull-up antenna and passes it on to the receiver. Since the amplifier is a broadband device, all RF signals, including noise, within the bandwidth of the amplifier is fed to the receiver. If the receiver has a very good front end with excellent selective and dynamic range, the amplifier will help. But if the receiver happens to have a weak front end, look out; the amplified antenna could cause more grief than good.

In any case, the circuit won't cost you too much to build. Experiment with it to see if it can help pull in that desired AM station. The amplifier's gain can be changed somewhat by raising and lowering the pull-up antenna. This could allow the amplifier to be used with a low-cost receiver.

Looks like it's time to go, so until next month—great listening on the AM band.

NEW PRODUCTS

(continued from page 38)

The small, thin style of the meters makes them easy to carry in tool belts or to fit easily into tool boxes. They measure approximately 63/4-inches high by 1 5/8-inches wide at the widest point. Designed especially for electricians, plant and maintenance engineers, and other who need a compact tool, Wavetek's ST75 and TM45 are very useful for applications where space is tight, for quick tracing on wiring panels and circuits, and for blower and motor circuit troubleshooting.

Priced at \$99.95, the meters come complete with batteries, test leads, probes, and a protective carrying case and are available from local distributors and national catalogs. Contact Wavetek Corporation, Instrument Division, 9405 Balboa Avenue, San Diego, CA 92123; Tel. 619-279-2200; Fax: 619-565-9558.

CIRCLE 86 ON FREE INFORMATION CARD

MODERN RABBIT-EAR ANTENNA

The *TV15* from *TERK Technologies* offers the ideal combination of exceptional reception performance on all TV

broadcast frequencies, elegant styling, compact-size (51/4-inches high and 25-inches wide), and durability. It is compact enough to use in almost any A/V cabinet.

For optimum efficiency, the length of an antenna's element should be a specific percentage of the wavelength of each broadcast frequency. Outdoor antennas accomplish this with multielement arrays consisting of longer elements for the lower frequencies, and shorter elements for the higher frequencies. In the 1930s, rabbit-ear indoor antennas were developed to duplicate the physics of the outdoor antenna by permitting the user to physically vary the length of the two telescoping arms. However, rabbit ear antennas have inherent problems. TERK has developed the TV15 to resolve these problems.



This horizontally arrayed non-telescoping dual-rod antenna utilizes newly developed Advanced Frequency Matching Technology, which involves the use of tuned circuits in each arm of the TV15. These circuits extend the effective length of each arm electrically at the lower frequencies, while reducing their effective length for reception of higher frequencies. For even greater efficiency and selectivity. TERK added an additional stage of Pin-Dot Pre-Tuning. Adjustable via a five-position switch on the antenna base, the Pre-Tuning stage enables the user to minimize ghosting and other artifacts in difficult reception conditions. The semicircular base has a curved surface that allows easy access to the Pin-Dot Pre-Tuning control and the Antenna/Video source selector. The two-position source selector makes it easy to switch between off-air reception and other video sources, such as satellite, video games, or camcorders.

The TV15 retails for \$39.95. Contact TERK Technologies, 63 Mall Drive, Commack, NY 11725; Tel. 516-543-1900; Fax: 516-543-8088; Web: www.terk.com.

CIRCLE 87 ON FREE INFORMATION CARD

Think TANK

Something for Everyone

ALEX BIE

n this month's column, we continue exploring the basics of electrical devices-namely the semiconductor. One of the fundamental structures within semiconductor technology is the PN junction (see Fig.1). It has the valuable property that electrons only flow in one direction across it, and as a result, it acts as a rectifier. This means that the PN junction is widely used both with integrated circuits and also as a discrete device for more conventional circuits.

WHAT IS A PN JUNCTION?

In its basic form a PN junction is manufactured from one piece of semiconductor material by making one end P-type and the other end N-type. This means that both ends have different characteristics. One end has an excess of electrons while the other end has a surplus of holes. Where the two areas meet, the electrons fill the "holes," and there are no free holes or electrons. No holes means that there is no way for current to flow in this region. As the area where the two semiconductor types meet is depleted of charge carriers, i.e. there are no holes or electrons, it is called the depletion region.

Even though the depletion region at the junction is very thin, often only a few thousandths of a millimeter, current cannot flow in the normal way. Different effects are noticed depending upon the way in which the DC voltage is applied to the junction. If a voltage is applied (as shown in Fig. 2A) such that the Ptype area becomes positive and the Ntype becomes negative (forward bias), holes are attracted towards the negative voltage and are forced to jump across the depletion layer. Similarly, electrons move towards the positive voltage and jump the depletion layer. Even though the holes and electrons are moving in opposite directions, they

("What is A...?" series reprinted by permission from Practical Wireless, Arrowsmith Court, Station Approach, Broadstone, Dorset BH18 8PW, England.)

carry opposite charges and as a result they represent a high current flow in the same direction.

If the voltage is applied to the PN junction (as shown in Fig. 2B) in the opposite sense, very little current flows. The reason for this is that the holes are attracted towards the negative potential, which is applied to the Ptype region. Similarly the electrons are attracted towards the positive poten-

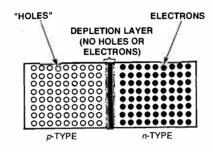


Fig. 1. A PN junction with no voltage applied.

DEPLETION LAYER BECOMES NARROW p-TYPE n-TYPE (A)

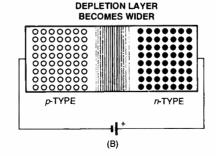


Fig. 2. When a positive voltage is applied (forward bias), as shown in (A), the depletion region becomes narrow and a high forward current flows; when this voltage is reversed (reverse bias), as in (B), the depletion layer becomes wider and very little current flows.

tial, which is applied to the N-type region. In other words the holes and electrons are attracted away from the junction itself, the depletion region increases in width and forms a potential barrier.

Not Ideal Characteristics

The PN junction is not an ideal rectifier having infinite resistance in the reverse direction and no resistance in the forward direction. Instead it has a characteristic like that shown in Fig. 3. From the diagram you'll see that a small amount of current flows in the reverse direction. It has been exaggerated to show it on the diagram, and in normal circumstances it's very much smaller than the forward current. Typically it may be picoamps (pA) or microamps (μA) at the most. However, it's worst at higher temperatures and it's also found that germanium is not as good as silicon. For example, a standard 1N4001 silicon rectifier has an average forward current rating of 1A (I_F) and a reverse current of 30 µA (I_B).

The reverse current results from what are called minority carriers. They are a very small number of electrons found in a P-type region or holes in a N-type region. Nowadays though, the manufacture of semiconductor materials is very much better and the number of minority carriers is much reduced, as are the levels of reverse currents.

Junction Barrier Voltage

In the forward direction it can be seen from Fig. 3 that very little current flows until a certain voltage has been reached. This represents the work that is required to enable the charge carriers to cross the depletion layer. The junction barrier voltage varies from one type of semiconductor to another. For germanium it is around 0.2 or 0.3 volts and for silicon it is about 0.6 volts.

In fact, it is possible to measure a voltage of about 0.6V across most small current diodes when they are forward biased. Power rectifier diodes normally have a larger voltage across them 55

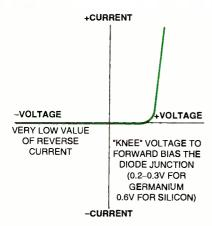


Fig. 3. Voltage-current characteristics of a typical diode.

but this is partly due to the fact that there is some resistance in the silicon, and partly due to the fact that higher currents are flowing and they are operating further up the curve (as shown in Fig. 3).

The PN junction is widely used as a rectifier in a number of applications, but it also has a number of other uses. In the coming months, we will be taking a look at some of these uses before moving on to some other interesting devices. But right now let's get to our readers' circuits. We have different circuits for different folks-in short, something for everyone!

LOW-DISTORTION. LOW-LEVEL AMPLITUDE MODULATOR

This simple diode modulator delivers excellent results when used for high percentage amplitude modulation (AM) at low signal levels. The parts shown in Fig. 4 are designed for an RF carrier input of 10 MHz. With a different tank circuit (L1/C1), this modulator will give excellent results at any frequency below 100 MHz (limited to the characteristics of D1). I used the Hewlett Packard 5082-2800 Schottky barrier diode; however, a standard fast silicon diode, such as the 1N4148 (equivalent NTE519), could also be used. A shunt resistor placed across the tank circuit reduces the "Q" of the circuit. This would permit a high percentage modulation without appreciable distortion.

-Alex Belenky, Brooklyn, NY

Simple but interesting circuit, Alex. By the way, the relationship between the variable capacitor and inductor determines the resonant frequency of 56 the tank circuit ($f = 1/\sqrt{2\pi L1C1}$).

"PESKY CRICKET"

The cricket is well-known for the chirping sound made by the males. They make their distinctive sound by rubbing an up-turned scraper on one forewing against a row of 50-250 teeth on the bottom of another forewing, producing a triple-modulated sound in the 1500-10,000-Hz frequency range. The circuit shown in Fig. 5 produces a pretty authentic triple-modulated cricketchirp, but like a real cricket prefers to oscillate only in the dark. As you can imagine, this circuit makes an excellent practical joke, as your victim discovers a cricket in a room and will stop at nothing to locate and silence the little pest.

In operation, the cadium sulfide (CdS) photoresistor monitors the light level, and then outputs a voltage to the 555 timer, IC1, which is set up as a Schmidt trigger to turn on the rest of the

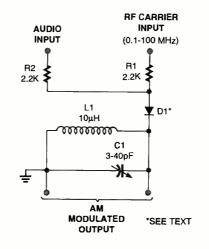


Fig. 4. This simple circuit is a great way to produce amplitude modulation. Experiment with the diode for best mixing characteristics.

circuit if it is dark and to turn it off under lighted conditions. Timer IC2 is an astable multivibrator, adjusted for 1.8 Hz. It modulates IC3, another 555, also configured astable operation and running at 50 Hz. The modulated output of IC3 powers an ordinary piezo-buzzer, which typically has an operating frequency in the 2-3 kHz range, just right for a fairly large cricket! Feed your cricket with a 9-volt battery.

When completed, just place the circuit in a hidden but not too dark spot in a room, and wait for your victim to ask for a flashlight and bug spray! To optimize the circuit for stealthy pranks, choose the smallest possible CdS photo cell and piezo-buzzer, and use surface-mount components, so the board is the same size as the 9-volt battery. Care to make this circuit more authentic? Replace the 100k resistor of IC2 with a thermistor in the 100k range, and you now have a "thermometer cricket," whose chirp rate is proportional to the ambient temperature!

-Nick Cinquino, Schaumburg, IL

I can see lots of fun with this neat circuit, Nick. To make the circuit even smaller, what about using a 556 dual timer or even a 558 quad timer? However, if the configuration gets too authentic you better watch out that you don't attract all the female crickets in the neighborhood!

SIMPLE AUDIO TONE-CONTROL CIRCUIT

A better alternative to all the tonecontrol circuits I have seen in recent years is the Signetics TDA1524 IC. This chip is supplied in a conventional 18-pin package and requires only a handful of support components. The circuit shown

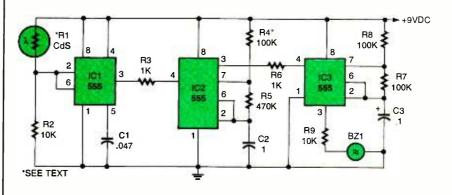


Fig. 5. This fun circuit simulates the chirp of a cricket—complete with a photo cell, which shuts down the circuit when a light shines on the "cricket!"

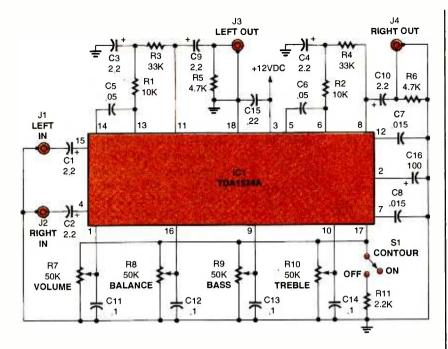


Fig. 6. This simple circuit uses the TDA1524 stereo audio control system IC as the only active component in this great amplifier add-on.

in Fig. 6 shows the TDA1524 in a typical design configuration that provides tone control for stereo inputs. The volume, bass, treble, and balance controls are single 50k linear potentiometers. A feature not found in other tone-control circuits is the loudness contour, which can be switched on or off, depending upon your audio requirements. With a 12-volt DC supply, volume control at maximum, and bass and treble controls centered, an audio input signal of 120 mV will produce a 1.5-volt output. The bass and treble controls allow about 14dB boost or drop at 100 and 10 kHz, respectively.

I constructed the circuit on a small PC board to keep everything neat and compact. All the input/output jacks were RCA-type panel mounts. Since I wanted a stand-alone unit, the board was installed in a metal cabinet along with a small DC supply. This TDA1524 circuit makes an excellent companion to the TDA1554 power amp described in the February 1997 Think Tank column. Robert O. Barg, Rochester, NY

Thanks for this neat circuit, Robert, I am sure that all those audiophiles will want to use this circuit in their stereo system. By the way, Robert indicated that he was able to pick up the TDA1524 IC from DC Electronics for \$5.95, Tel. 800-467-7736. The crossreference to this IC is the SK9884 (stereo audio control system).

AUTOMATED MOTOR **PUMP SWITCH**

I designed a circuit to automatically fill a watering tank to the right level. I do not have a tank, but I tested the circuit using a pail with water, and it works just fine. As you can see from Fig. 7, the circuit is designed around a 2N5060 SCR and a few other components. The secondary of the step-down transformer, T1, is rated at 12-volts, 500-mA minimum and the rectifier assembly, BR1, can be a modular type or derived from 1N4001 diodes.

When switch S1 is closed, if the water is below the level of the lower electrodes, there is no conduction through these electrodes. Since AC line voltage is applied to the pump terminals through the normally closed relay contacts, the motor pump is turned on to start filling the tank with water. When the level reaches the lower electrodes, conduction begins, and the anode of the SCR connects to the positive supply. The SCR is now in its standby mode. When the water level finally reaches the upper electrodes, a new conduction path through these electrodes is formed. The trigger pin of the SCR is now connected to a positive voltage, and the SCR is triggered. At the same instant, relay RY1 is energized, and its contacts pull in, disconnecting one line of the motor pump from the AC potential. The motor pump

is therefore turned off, which stops the water flow. The LED now turns on, indicating that there is plenty of water in the tank. Should the water level fall below the upper electrodes. LED1 and relay RY1 remain latched on by the SCR. When water falls below the lower electrodes, the relay de-energizes and the LED indicator turns off. The water pump is turned on again to repeat this cycle.

Reset switch S2 is used if a blackout occurs. When the electricity comes back, the pump turns on if the water level is between the lower and upper electrodes. To stop the pump, just press S2 to turn it off and activate the LED indicator. Before you go on a vacation, open switch S1, which isolates the circuit from the 117-volt AC line. Switch S3 is for a lamp installed near the motor pump to provide light for repairs.

You can place switches S1, S2, and S3 on the project enclosure, so it will be easier to use them. For the electrodes, use 4-× 4-inch PCBs or plain aluminum stock. You can install the lower electrodes, say, 1-foot from the bottom of the tank. That way you still have some water when the LED indicates an empty tank. Secure each pair of electrodes close to each other for best conduction. All the circuit parts are available at RadioShack.

—Jose Ignatius A. Alea, Philippines

The lamp is a nice touch. I would connect S3 to the other side of S1 instead. That way you can deactivate the circuit (by switching off S1) for safety, but still use the lamp.

MAILBAG, ETC.

Here's some corrections, suggestions, etc. to recent Think Tank circuits.

In the January 1998 Think Tank, page 68. Fig. 2, the component for "D1" is a 1N5464B (equivalent NTE612) or MV2107 (equivalent NTE, SK3326) variable capacitance diode (varactor). The 1N4817 (a standard recovery rectifier diode) shown in the circuit is incorrect.—Editor

I think there is an error in Alex Belnky's, "Twenty-Watt Audio Amplifier" circuit in the July 1997, Think Tank, page 65. In Fig. 2, a short is shown from the top of C1 to the R2, D1 junction, which essentially shorts out R2-does it belong there? Also would a 2N3904 transistor, or 2N2222, substitute for the 57

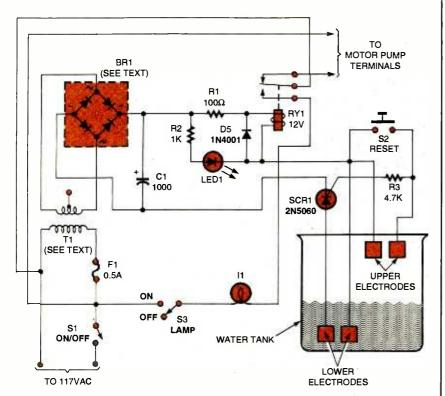


Fig. 7. Here's a useful circuit around the homestead that will always ensure a full water tank. It takes a little skill to set up and adjust those electrodes. Equivalent electrical parts for the circuit are RadioShack 276-1067 for SCR1 and RS 276-1101 for the 1N4001s. You can always use their modular rectifier unit, such as the RS 276-1146, to save some space.

2N5961? Finally, are the internal diodes in the SE9401 Darlington transistors something special, or could 1N4002 diodes be used if different Darlingtons (without internal diodes) were substituted?

-Dennis Share, Plainview, NY

Here are the responses we received from Alex: About that short, it should be removed, sorry! As far as the substitute for the 2N5961. I believe the 2N3904 would be a better choice-but I never tried it. Lastly, I believe the internal diodes of the SE9401 Darlington are especially made for this transistor (temperaturecompensated, etc.). But like I said for the transistor substitution, it would not hurt if you experimented with other parts, just make sure they can handle the requirements of the amplifier. via e-mail (http://idt.net/~alexbel)

In the September 1997 Think Tank, page 74, a question arose as to a guadpackage equivalent to the National Semiconductor LF353 dual JFET opamp used in the "Four-Channel Audio Mixer" circuit (Fig.2). There are actually 58 a few good quad op-amps for audio available. The oldest is the Texas Instrument TL074. The problem with the FET input LF353 and the TL074 is the propensity for latch-up and/or input inversion when the input signal exceeds the power supply rails. This is a possibility when the power supply is only ±9-volts DC. For this reason, it is a good idea to clamp the inputs to the power supply rails with 1N4148 diodes. National also makes two JFET quads, designed about the same time as their LF353, which are also suitable—the LF347N and the LF444CAN.

There are newer BiFET devices. which can withstand input peaks greater than their supply voltages and are suitable for high-quality audio use. The Analog Devices AD713KN (available from Jameco, Tel. 800-831-4242) and the Linear Technology LT1058CN (available from Digi-Key, Tel. 800-344-4539) are two I have used with great success. They have the added advantage in that the input offset voltage is less than 1 mV, so you can direct couple the signals after the input stage and save quite a few film capacitors. For stability reasons, the four input stages should have their high-frequency gains

rolled off at 200 kHz, or so, by adding a high quality 10pF capacitor (polystyrene or NPO ceramic) across the 100k resistors (R3, R7, R11, R14 of Fig. 2).

If the input impedance does not have to be so high, there are also a number of suitable bipolar input quad op-amps. Bipolars tend to have lower input noise, although given the high resistances needed for battery power, the resistor noise may be the higher noise source. Some of these quad audio bipolar op-amps are as follows: PMI(ADC) OP-471GP, National LM837N, NECE µPC4574C, and the Motorola MC3408AP.

-Charles Hanson, Tinton Falls, NJ

Well, that's about it for circuits and comments for this month's column. Just a reminder, as soon as we verify any corrections, we will post them on our Web site: www.gernsback.com, under the Popular Electronics, Forum link. Remember—this is your column—keep those circuits and ideas coming in.

Write me-Alex Bie, Think Tank, Popular Electronics, 500 Bi-County Blvd., Farmingdale, NY 11735.



"How could she fail me for that essay? I copied it right from the Internet."

Get your copy of the CRYSTAL SET HANDBOOK



Go back to antiquity and build the radios that your grandfather built. Build the "Quaker Oats" type rig, vind coils that work and make it look like the 1920's! Only \$10.95 plus \$4.00 for shipping and handling. Claggk Inc., P.O. Box 4099 Farmingdale, NY 11735. USA Funds ONLY! USA and Canadano foreign orders. Allow 6-8 weeks

SCANNER SCENE

Base Station Trunking Scanner

MARC SAXON

ou said you wanted a base station scanner that could wrestle with UHF trunked systems. You've got it! It's *Uniden's Bearcat BC-895XLT Trunk Tracker*, and it's brimming over with features.

There are 300 memory channels in ten banks. The unit covers from 29 to 512 MHz and 806 to 956 MHz (minus the cellular bands, which are permanently factory-blocked as per FCC edict). The BC-895XLT normally searches and scans at nearly 100 channels per second, but can zip through them at an incredible 300 channels per second when placed in Turbo mode.

The unit gives instant one-button access to scanning all NOAA weather channels, and it provides a severe weather alert warning tone. There are service search access buttons for aeronautical, police and fire/emergency services. Users can select ten priority channels, as well as program 20 skip channels for service search scan, plus another 20 for regular search scan. The BC-895XLT allows manual channel access, directly to any specific desired frequency. It provides the option of stepping through the channels or using the rotary tuning control.

The Uniden BC-895XLT scans regular VHF/UHF communications, plus it can also efficiently track Motorola 800 MHz trunked systems. It is not designed to track 400 MHz bond trunked systems, nor GE trunked systems. It can search for all channels used in trunked systems, tracking those using as many as 50 channels. You get to hear both sides of trunked system conversations, even if the trunking frequencies change between replies.

How about a signal strength meter? And a built-in CTCSS (PL tone) board that lets you read the tones that may be in use on the channel being monitored. There's an RS232C port to allow computer control of this scanner, using readily available software/hardware.

The Bearcat BC-895XLT is a good-looking top-grade scanner for the serious user. It's available from Uniden Bearcat dealers nationwide.



Uniden's new Bearcat BC-895XLT Trunk Tracker base station scanner continuously covers 29 through 512 MHz and 806 to 956 MHz.

SCANNER FAMILY TREES

Some scanners look identical from the outside, such as the RadioShack PRO-2005 and PRO-2006, even though they aren't quite the same internally. Others vastly differ physically or mechanically from one another, but may practically be clones from an electronics point of view. Did you know that? This amusing but confusing aspect of scanner technology has vexed members of the hobby for a while, so we thought it might be of interest to pass along some of the family secrets of scanners.

There are major external but only minor internal differences between the PRO-2004 and PRO-2005, yet a few small changes were made to make the PRO-2006 slightly different from its (externally) identical twin, the PRO-2005. The handheld PRO-43 is a close relative of these scanners, but the later identical base station scanners, PRO-2035 and PRO-2042, are even closer in their circuitry to the PRO-2004/5/6 series.

The RadioShack PRO-26 is essentially the same internally as a Uniden Bearcat BC-3000XLT. Other nearly identical twins are the PRO-32 and the PRO-2021, the PRO-34 and the PRO-2032, and the PRO-64 and the PRO-2041. The PRO-62 is most likely a double of the PRO-2037, while the PRO-2035 matches up rather closely with the PRO-2042, with the exception of some CPU differences.

Uniden Bearcat's BC200XLT is the same as the BC-205XLT and the Regency R-4030. Their BC590XLT is identical to the BC-600XLT. Uniden Bearcat's BC-760XLT is a twin to their

BC-950XLT and the Regency R-1600. This information may be useful when evaluating or modifying scanners.

MAILBAG

A reader in New Jersey reports monitoring several DEA surveillance chopper pilots communicating with one another on 120.775 MHz, while directing ground surveillance vehicles on 418.75 MHz. According to the authoritative "Top Secret" Registry of U.S. Government Radio Frequencies, 8th Ed. (CRB Research), 120.775 MHz is a standard DEA air surveillance channel. The book suggests you also try 120.375 MHz for similar traffic. CRB Research's address is P.O. Box 56. Commack, NY 11725. A free catalog is available. Their phone number is 516-543-9169, the e-mail address is crbbooks@aol.com, while their Web site has a URL of www.crbbooks.com.

Many readers who live in Florida, or plan on visiting there, write to ask if we can offer a basic listing of good frequencies to monitor during Space Shuttle launches. Here are some suggestions for the areas of Patrick AFB and Kennedy Space Center that are being reported as active and interesting: 126.65, 133.75, 139.05, 141.30, 143.45, 163.4875, 164.7, 173.025, 259.7, 284.0, 294.6, 344.6, and 372.2 MHz. Undoubtedly there are dozens of other frequencies in use locally during a launch, and you can easily find them by search-scanning. The orbiter uses 259.7 MHz.

Here are two scanner tricks from Pete Levine of Utah. Pete says that on a certain channel he monitors, he wishes that the scan delay function operated for a bit longer than only two seconds. He solved this by programming the desired channel into his scanner (with the delay on) in two different memory positions ten slots apart. This gives the scanner another shot at picking up the reply, if it's just beyond the heels of the first channel's two second delay limit.

Pete's second trick is even better.

(Continued on page 64)

DX Listening

Shortwave Newscasts

DON JENSEN

eginning, I guess, back in the 1930s, news junkies have relied on shortwave radio to tell them what in the world is going on. Even the American radio networks would monitor SW broadcasts from foreign capitals to flesh out their own newscasts with the latest worldwide information. But technology has turned that old world upside-down. CNN and satellite links, "live-from-wherever" video, and the Internet have transformed the way we receive information. So, one might think, the old-fashioned shortwave news broadcast is as out-dated as great-granddad's buggy-whip. One might think that... but, apparently, one would be wrong!

Based on the mail received and contacts I have with SWLs here and overseas, listeners still have plenty of interest in tuning in SW news broadcasts from around the globe. Why, given the virtually instantaneous breaking news capabilities of, say, CNN, do listeners still tune to SW newscasts? Perhaps there are many answers, but a couple seem apparent.

First, there is viewpoint. TV may already be there with live pictures, but how is the big news event playing in Tokyo, in Teheran, in Jerusalem? For that perspective, it helps to listen in to a number of individual newscasts from different countries on shortwave to get a composite "big picture" view.

Secondly, shortwave can offer the "little picture" as well, covering news stories of purely regional or even local impact that global TV newscasts ignore or overlook. Political unrest in Papua New Guinea; stock market skid in South Africa; soccer cup results from Spain—these events may barely flicker the TV screen in the U.S. and Canada,

(CREDITS—Bran Boulden, CA; Bob Fraser, MA; Mark Humenyk, ONT; David Krause, OH; Harold Levison, PA; William McGuire, MD; Jim Moats, OH; Jay Novello, NC; Denis Pasqaule, PA; Ed Rausch, NJ; Jim Renfrew, NY; Chuck Rippel, VA; North American SW Association, 45 Wildflower Road, Levittown, PA 19057).

but knowing about them can, perhaps, make us better informed about the world we live in.



Fifty years ago, Norwegian King Haakon VII spoke to listeners abroad, officially opening the shortwave service known today as Radio Norway International.

It is noteworthy that the respected shortwave annual, *Passport to World Band Radio* (or PWBR—and available from Universal Radio, 6830 Americana Pkwy., Reynoldsburg, OH 43068. Tel. 800-431-3939), includes several news broadcasts among its ten top shortwave programs of 1998. "World band radio is the nerve center for the world's news—real news from everywhere," the publication says. And one of the best is the British Broadcasting Corporation's World Service, "Newshour."

"No other broadcaster offers the same depth and breadth of coverage of what is happening in the world," PWBR says. "And amidst this wealth of riches, the jewel in the crown is 'Newshour,' 60 minutes of news and reports from around the globe. The choice of subjects is wide-ranging and includes national, regional, and international stories. Fast-breaking news is

regularly updated throughout the program, with in-depth analysis of major topics being a regular feature. Not all is politics and crises—lighter stories also are offered, and there are business updates and news of major sporting events. There are two separate daily editions, at 1300 and 2000 UTC."

Those times, of course, are listed in UTC, or universal time, equivalent to Eastern Standard Time+5 hours, CST+6 hours, MST+7 hours, or PST+8 hours. Thus, 1300 and 2000 UTC are the same as 8 AM and 3 PM EST, 7 AM/2 PM CST, 6 AM/1 PM MST, or 5 AM/12 noon PST.

The BBC often changes SW frequencies with the season, but there are a number of channels in use at any given time, and finding one which offers decent signals is not too difficult. Some of the frequencies you may wish to try include 6195, 9410, 9515, 9590, 9740, 11865, 12095, 15220, 15575 and 17640 kHz at 1300 UTC. At 2000 UTC, check out the following—6180, 6195, 7325, 9410, 12095 and 15575 kHz.

REGIONAL COVERAGE

Also making the PWBR's top ten SW program list this year is "NewsLink" on Germany's international broadcaster, Deutsche Welle. It offers, the publication says, good regional—"that mid-ground between national and international reporting"—coverage of Europe.

"Deutsche Welle...has always leaned heavily toward coverage of European affairs, and its pioneering 'European Journal' has been a valuable source of continental news and analysis. Playing to this success in 1997, the station decided to merge its two main news programs—'European Journal' and 'Newsline Cologne'—into the new and more streamlined 'NewsLink."

"The result is a fast-moving 25minute show with the accent squarely on Europe. Granted, important interna-

(Continued on page 64)

RETAILERS THAT SELL OUR MAGAZINE MONTHLY

California

California Electronics 221 N. Johnson Ave. El Cajon, CA 90202

Ford Electronics 8431 Commonwealth Avenue Buena Park, CA 90621

All Electronics 14928 Oxnard Street Van Nuys, CA 91411

Gateway Electronics of CA 9222 Chesapeake Drive San Diego, CA 92123

Mac's Electronics 191 South "E" Street San Bernardino, CA 92401

Electronics Warehouse 2691 Main Street Riverside, CA 92501

Orvac Electronics 1645 E Orangethorpe Ave. Fullerton, CA 92631

Sav-On Electronics 13225 Harbor Blvd. Garden Grove, CA 92643

JK Electronics 6395 Westminster Blvd. Westminster, CA 92683

Kandarian Electronics 1101 19th Street Bakersfield, CA 93301

Whitcomm Electronics 105 W. Dakota #106 Clovif, CA 93612 Minuteman Electronics 37111 Post St., Suite 1 Fremont, CA 94536

HCS Electronics 6819 S. Redwood Drive Cotati, CA 94931

Halted Specialties Co. 3500 Ryder Street Santa Clara, CA 95051

Metro Electronics 1831 J Street Sacramento, CA 95814

HSC Electronics 4837 Amber Lane Sacramento, CA 95841

Colorado

Gateway Electronics of CO 2525 Federal Blvd. Denver, CO 80211

Connecticut

Cables & Connectors 2198 Berlin Turnpike Newington, CT 06111

Electronic Service Prod. 437 Washington Avenue North Haven, CT 06473

Georgia

Norman's Electronics, Inc. 3653 Clairmont Road Chamblee, GA 30341

Illinois

Tri State Elex 200 W. Northwest Hwy. Mt. Prospect, IL 60056

Kansas

Electronic Hobby Shop 309 E. McKay Frontenac, KS 66763

Maryland

Mark Elec. Supply Inc. 5015 Herzel Place Beltsville, MD 20705

Amateur Radio Center 1117 West 36th Street Baltimore, MD 21211

Massachusetts

U-Do-It Electronics 40 Franklin Street Needham, MA 02194

Michigan

Purchase Radio Supply 327 East Hoover Avenue Ann Arbor, MI 48104

The Elec. Connection 37387 Ford Road Westland, MI 48185

Minnesota

Acme Electronics 224 Washington Avenue N. Minneapolis, MN 55401

Missouri

Gateway Electronics Of MO 8123-25 Page Blvd. St. Louis, MO 63130

New Jersey

Lashen Electronics Inc. 21 Broadway Denville, NJ 07834

New York

R&E Electronics 4991 Rt. 209 Accord, NY 12404 Unicorn Electronics Valley Plaza Johnson City, NY 13790

Ohio

Philcap Electronic Suppliers 275 E. Market Street Akron, OH 44308

Oregon

Norvac Electronics 7940 SW Nimbus Avenue Beaverton, OR 97005

Taztronics 257 N. Wasson St. Coos Bay, OR 97420

Pennsylvania

Business & Computer Bookstore 213 N. Easton Road Willow Grove, PA 19090

Texas

Mouser Electronics 958 N. Main Street Mansfield, TX 76063

Tanner Electronics 1301 W Beltine Carrollton, TX 75006

Electronic Parts Outlet 3753 B Fondren Houston, TX 77063

Electronic Parts Outlet 17318 Highway 3 Webster, TX 77598

Washington

Amateur Radio Supply Co. 5963 Corson Ave., Ste 140 Seattle, WA 98108

ANTIQUE RAdio

How Many Volts to Light a Tube?

MARC ELLIS

was originally going to cover this topic in a full-length feature article to be published in a future issue of Popular Electronics. But since we've just finished a very long restoration project (Freed Eisemann NR-5), I'd like to talk about something other than nuts and bolts for now, and I'll bet most of you would agree. The time seems ripe for something more general, so let's go for it!

FILAMENTS VS. HEATERS

Before getting into the story, we'll take a minute to talk terminology. When an incandescent element directly supplies the electrons required to establish a plate current in a tube, it is called a filament. The original filaments were quite visible in the tube and very similar to the fiber or wire filaments Edison used in the first electric lamps—hence the name.

When the incandescent element in a tube is arranged to heat up a surrounding element, termed a cathode, which in turn becomes the electron source for the tube, it is called a heater (though it is still essentially a wire filament). The heater passes through channels inside the cylindrical cathode. It is usually out of sight except for a glowing section visible at the top.

Filamentary tubes were in common use during the battery-set era (most of the 1920s). Tubes with heaters and cathodes were introduced with the first AC ("plug-in") sets, which appeared in the late 1920s. I'll try to be conscientious about my language in referring to the "heating devices" for these two tube types.

Since we will be talking about a transitional era when battery and AC design practices were used in the same radio. and since this is a story about filament (or heater!!) voltages, I'll be discussing both types of tubes frequently, often in the same sentence. Now that you know this, you won't be surprised when I switch back and forth with dizzying frequency between the terms for the two different primary sources of electrons in 62 a vacuum tube.

VOLTAGES AND MORE VOLTAGES!

The battery radios of the 1920s used tubes of various filament voltages, though generally all of the tubes in a specific set were the same type, or at least operated from the same voltage. Commonly used tubes were the 11 and 12 (1.1 volts), 99 and 120 (each 3.0-3.3 volts), and 01-A (5 volts). On the other hand, the early-1930s' battery sets intended for use on farms still not hooked up to rural electrification used tubes with 2.0-volt filaments, such as the types 30, 31, and 32.

Many of you may have noticed there seems to be an unusual and unnecessary variation in the filament or heater voltages required to light the tubes found in the early AC ("plug-in") setsespecially the first ones to come on the market in the late 1920s. To illustrate this point, I've included a detail from the schematic drawing of the power supply for the RCA Radiola 17, an AC receiver that appeared about 1927.

Notice that the power transformer has no less then four filament or heater windings. One lights the filament of the UX-280 rectifier tube. The other three power the filaments or heaters, respectively, of the UX-226, UY-227, and UX-171-A tubes used in the radio proper (we'll refer to these tubes by their moremodern, abbreviated designations: 80, 26, 27, and 71-A from here on out).

Notice also that the RCA draftsman has been conscientious in his use of the terms filament and heater in the labels for the windings. (The single type 27 in this radio is the only tube to have a cathode—and therefore a heater).

The type 80 filament, which operates from 5 volts, must be powered by a separate transformer winding to isolate the set's plate voltage from the rest of the circuitry. But why three windings to power the other tubes? It turns out that the three types used require different heater or filament voltages. The type 26 needs 1.5 volts; the type 27, 2.5 volts; the type 71-A, 5 volts. Most other AC sets of this era had a similar

tube complement and required two or more transformer windings, in addition to the one for the rectifier for filament/heater power.

In more modern transformer-powered sets, say from the late 1930s, the power transformer typically had just two filament or heater windings: one for the rectifier tube (usually 5 volts) and the other for the remainder of the tubes in the radio (all operating from 6.3 volts). Other, non-transformer-powered, sets of the thirties and forties used tubes with heaters operating from much higher voltages, such as 12, 25, 35, or 50 volts.

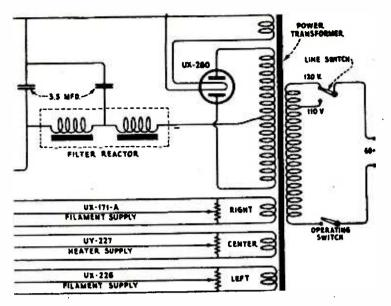
Why were so many different voltages chosen to light these tubes? Well some of the reasons have been lost in the mists of time. However, I think we can make quite a lot of sense out of what at first may seem to have been a whimsical and arbitrary selection process.

STORAGE BATTERY TUBES

We will start with the tubes for battery sets because the logic behind the voltages used to light their filaments is fairly apparent. In the days before radios could be powered from a wall plug, there were two main sources of power for radio tube filaments: (1) the rechargeable auto-style 6-volt storage battery or (2) the large No. 6 1.5-volt dry cells, sometimes called "ignition cells," commonly used to power doorbells in homes without electricity, magneto-phone sets in rural areas and, I suppose, ignition systems in primitive stationary gas engines.

The storage battery was heavy and clumsy, and contained corrosive acid that could ruin floors and carpets. It had to be lugged down to the corner gas station every once in a while for recharging (at least in the days before the trickle charger became a popular living-room accessory). Dry cells were much lighter and far less messy, but were probably more expensive to use because they were not rechargeable and had to be discarded when exhausted.

The storage battery was the filament power source of choice for larger sets,



Detail from schematic of RCA Radiola 17 power supply reveals that power transformer had no less than four (!) filament windings.




Illustration from 1925 ad for RCA Radiotrons shows type 11 (left) and 12 dry-cell tubes.

and the tube developed for storage battery use was the familiar 01-A with its 5volt filament. Why 5 volts for a 6-volt battery? The reason is based on the fact that an auto-style storage battery can deliver usable power even when discharged to the point where it is delivering only five volts.

To get maximum usage between charges, radios were equipped with rheostats for cutting back the voltage of a new battery to this value. As battery voltage declined, the listener would cut more and more resistance out of the circuit to maintain the filament voltages at 5 volts. Once the voltage dipped below five, it was recharging time.

DRY BATTERY TUBES

The selection of filament voltages for

dry-cell tubes followed a similar logic. Two voltage standards eventually emerged. The type 11 (and the identical, but differently based, type 12), intended for smaller sets, was designed to be operated from a single 1.5-volt dry cell. As such, it was designed to have a filament voltage of 1.1, leaving leeway for rheostat adjustment as battery voltage declined.

The type 99, which tended to be used with multi-tube sets, was designed to be used with three 1.5-volt dry cells in series-delivering 4.5 volts. Its filament was built for 3.0-volt operation (later upped to 3.3) to give plenty of "rheostat leeway."

Battery sets were quickly replaced with plug-in models when the technology became generally available in the late 1920s. However, they remained in use quite a bit longer on farms, many of which did not have access to commercial electricity until late in the 1930s. And so, for these farm sets, batteryradio technology had some time to evolve a little further.

For filament power, these "second generation" battery sets used a new dry battery developed by Eveready. The air cell, as it was called, was similar to the "ignition cell" we just discussed, except that its chemical processes required oxygen that was absorbed from the outside air via perforations in its case. The case was made of hard rubber, similar to that of a storage battery, but the air cell was not rechargeable and was discarded after exhaustion.

The air cell delivered two volts at its terminals, and this voltage remained essentially constant throughout its useful life. Power rating was 600 amperehours, which meant that a radio drawing 0.25 amperes could be operated for 2400 hours. The cost of a similar period of operation using No. 6 dry cells was about double. Of course, the special range of tubes developed for air cell use (types 30, 31 and 32) had two-volt filaments.


THOSE EARLY ACTUBES

In order to develop radios that would draw their power from the wall socket rather than from batteries, designers had to find ways to power tube filaments from alternating current. Most battery tubes, such as the heavily used 01-A would introduce excessive hum into the received signal if operated from an AC source.

One exception was the type 71-A "power amplifier." This tube was designed towards the end of the 1920s to get more punchy sound from storage battery sets. It was intended to replace the 01-A used as a second audio amplifier, and so of course it had a 5-volt filament. The 71-A found little use for its intended purpose because battery sets were on the way out. However, it worked very well with AC on its filament in the non-critical second audio position, and so was pressed into service as the second audio tube in most of the early AC sets.

Another exception was the rectifier tube (almost always a type 80). Its job was simply to turn high-voltage AC into DC for the receiver plate supply, and it was no way part of the path traveled by the signal through the receiver. Thus it could have AC on its filament with no consequences. Its 5-volt rating was probably selected to match that of the type 13, which it replaced. And the 13's rating was probably selected by analogy with the type 01-A, which was certainly dominating the tube manufacturing industry in 1925 when the 13 was introduced.

The first tube especially designed to have an AC-powered filament was the type 26, developed as a replacement for the 01-A. In creating this first AC tube, designers found that they could minimize introduced hum by carefully balancing the current passing through the filament with the voltage across it. Their best results were obtained with 63



Close-up of type 27's innards. Top of cathode can be seen poking through plate-support structure.

1.5-volts at 1.5 amperes, and that is the rating of the filament that was put into the type 26. The 26 replaced the 01-A quite successfully as an RF and first AF amplifier, but it introduced too much hum when used in the highly critical detector stage. For that, a new tube design would be needed—one that would be even more efficient in suppressing AC hum than the type 26.

The result was the type 27, the first tube with a cathode—an innovation so successful that virtually all AC tubes from that time on would incorporate it. More on the type 27 and subsequent tube developments, next month.

In the meantime, we'd like to hear from you! While letters cannot be answered directly, your comments and questions are considered very seriously. Most are printed in this column for response by the readership at large. Write me at Antique Radio, Popular Electronics, 500 Bi-County Blvd., Farmingdale, NY 11735.

SCANNER SCENE

(continued from page 59)

Spread out with, say, a separation of 100 channels or more between two entries of the same frequency, it becomes almost the same as adding another priority channel, and less annoying than a regular priority channel inasmuch as it doesn't keep up that infernal "flashing." This way, you'll scan your desired frequency twice as often as normal. Fact is, you can do this fake priority channel trick with several frequencies you want to carefully watch. Are our readers clever, or what?

Our direct e-mail address here is Sigintt@aol.com, or you're invited to snail mail *Scanner Scene* in care of **Popular Electronics**, 500 Bi-County Blvd., Farmingdale, NY 11735.

DX LISTENING

(continued from page 60)

tional stories are not ignored, but it is European news and reports which hold center stage. 'NewsLink' is simply invaluable as a source of information for followers of the European scene."

Look for the North America SW newscast Tuesday through Saturday on 6040, 6085, 6145, 9640, or 11810 kHz at 0106 UTC (which is Monday through Friday evenings in the U.S.—local time). There is a second transmission on 6085, 6185, 9535, 9615, or 9640 kHz at 0306 UTC, and a third airing, perhaps the best bet for West Coast U.S. listeners, on 5960, 6045, 6185, or 9515 kHz at 0506 UTC.

Other SW stations broadcasting in English which tend to include more regional or national news include:

Voice of Greece, Athens, with about 10 minutes of news at 0130 UTC on frequencies which may include 6260, 7448, 9420, 9935, or 11645 kHz.

Albania's Radio Tirana, also with about 10 minutes of English news from this little-known Balkan country at 0145 UTC on 6115 and 7160 kHz.

R.A.E., Radio Argentina al Exterior, airing English news and short features on life in Argentina during its 0200 UTC hour on 11710 kHz.

Kol Israel, with 15 minutes of news in English from Israel Radio's domestic network at 0400 UTC on 7465, 9435, and 17545 kHz.

South Africa's Channel Africa focuses on news affecting and involving that continent. This station can be heard in English at 0500 UTC on 9675 and 11900 kHz.

HAPPY BIRTHDAY NRK

Radio Norway International celebrates its 50th birthday this year. It was on January 3, 1948, when the Norwegian monarch, King Haakon VII officially opened the international broadcasting station. Though Radio Norway International operates on a smaller scale than other European SW broadcasters, this Nordic nation has invested in some high-powered transmitting equipment necessary to provide solid signals to listeners around the world. Programs are broadcast via transmitters based in Sveio, and Kvitsøy, on Norway's west coast.

Its broadcasts are aimed mostly at

Norwegian-speaking listeners abroad, including its own merchant seamen. But it airs a weekly half-hour English program on Sundays only. The program, "Norway Now," is broadcast at 0100 UTC (9 PM EST Saturday night) on 7465 and 7545 kHz; 0200 UTC on 7565 kHz; 0400 UTC on 7520 kHz; 1300 and 1600 UTC Sunday on 13805 kHz, and at 1900 UTC on 9960 kHz. Reception reports may be sent to Radio Norway International, NRK, N-0340, Oslo, Norway; or via e-mail to radionorway@nrk.no.

DOWN THE DIAL

Here are some other SW stations for you to tune:

ARGENTINA—11710 kHz, RAE in Buenos Aires has English at 0205 UTC. This station has been heard advising listeners how to send for a QSL card.

BELGIUM—9925 kHz, Radio Vlanaanderan, broadcasting in English from Brussels at 2330 UTC, has news, a DX program, mailbag, commentary, and identification.

BRAZIL—11805 kHz, Radio Globo, in Portuguese, has been heard with morning programming at 1105 UTC, with an echo announcement, many commercials, and IDs.

FINLAND—15400 kHz, Radio Finland has English programming at about 1240 UTC, with a weather report and regional news and an identification.

HUNGARY—6120 kHz, Radio Budapest has English programming at 0100 UTC, including a station identification and newscast.

PERU—9675 kHz, Radio del Pacifico in Lima can be heard here with all Spanish programming from 1600 UTC, with a local listener phone-in program, identification, frequency, and a string of commercials.


SAUDI ARABIA—11870 kHz, the Broadcasting Station of the Kingdom of Saudi Arabia is noted here with its 500-kilowatt transmitter. Programming, beginning at about 0300 UTC, is in Arabic.

SLOVAKIA—5930 kHz, Radio Slovakia International can be heard on this frequency after 0100 UTC, with identification and frequencies, then news in English.

SOLOMON ISLANDS—5020 kHz, Solomon Islands Broadcasting Corp. has been noted with fair signals, featuring island music and talk, at about 1045 UTC.

ROUTE, MILL, DRILL, CARVE, ENGRAVE, PAINT IN WOOD, PLASTIC, VINYL, PC BOARD, & LIGHT METALS!

- 4 MOTOR GANTRY MILL CONFIGURATIONS
- PC COMPUTER CONTROLLED CNC/DNC IMPORT/ EXPORT FILES TO OTHER CADS
- AUTO-BACKLASH COMPENSATION
- PRE-MACHINED HEAVY CASTINGS
- SIMULTANEOUS 3 AXIS MOTION
- FREE 3D CAD/CAM SOFTWARE AVAILABLE IN KITS OR ASSEMBLED
- EXPEDITE SERVICE ALSO AVAILABLE
- OPTIONAL ALUMINUM WAY COVERS
- .001" RESOLUTION / AMERICAN MADE



http://www.uscyberlab.com

U.S. CYBERLAB, INC. 14786 SLATE GAP RD., WEST FORK, AR 72774

CALL NOW FOR INSTANT SPECS 501-839-8293 24 HR. FAX-BACK



Add \$4 Ship/Hand US & Caranda

FREE CATALOG!





3 AXIS UNITS

66" X 66" MACH. AREA

FROM 12" X 12" TO



PO Box 2426, Ft. Walton Beach, FL 32549

850-863-5723

STARTING AT

\$695.00

Stackable RS-232 Kits

Digital I/O - 12 I/O pins individually configurable for input or output. DIP switch addressable; stack up to 16 modules on same port for 192 I/O points. Turn on/off relays. Sense switch transistions, button presses, 4x4 matrix decoding using auto-debounce and repeat.

Analog Input - 8 input pins. 12-bit plus sign self-calibrating ADC. Returns results in 1mV steps from 0 to 4095. Software programmable alarm trip-points for each Input. DIP switch addressable; stack up to 15 modules on same port for 128 single-ended or 64 differential inputs.

Home Automation (X-10) - Connects between a TW523 and your serial port. Receive and transmit all X-10 commands with your home-brewed programs. Full collision detection and autore-transmission. \$38.50

Caller ID - Decodes the caller ID data and sends it to your serial port in a pre-formatted ascil character string. Example: *12/31 08:45 850-863-5723 Weeder, Terry < CR>*. Keep a log of all incoming calls. Block out unwanted callers to your BBS or other modern applications. \$34.50

Touch-Tone Input - Decodes DTMF tones used to dial telephones and sends them to your serial port. Keep a log of all outgoing calls. Use with the Caller ID kit for a complete in/out logging system. Send commands to the Home Automation or Digital I/O kits using a remote telephone. \$33.50

Telephone Call Restrictors

Two modes of operation; either prevent receiving or placing telephone calls (or call prefixes) which have been entered into memory, or prevent those calls (or call prefixes) which have 'not' been entered.

Block out selected outgoing calls. Bypass at any time using your password. \$35.00

Block out selected incoming calls. Calls identified using Caller ID data. \$46.00

Phone Line Transponder

7 individual output pins are controlled with 7 individual output pris are controlled with buttons 1-7 on your touch-tone phone. Automatically answers telephone and waits for commands. Monitor room noises with built in mic. "Dial-Out" pin Instructs unit to pick up phone and dial user entered. number(s). Password protected.

IR Remote Control Receiver

Learns and records the data patterns emitted by standard infrared remote controls used by TVs, VCRs, Stereos, etc. Lets you control all your electronic projects with your TV remote. 7 individual output plns can be assigned to any button on your remote, and can be configured for either toggle or "momentary" action. \$32.00

DTMF Decoder/Logger

Keep track of all numbers dialed or entered from any phone on your line. Decodes all touch-tones and displays them on a 18 character LCD. Holds the last 240 digits in a character LCD. Holds the last 240 digits in a non-volatile memory which can be scrolled through. Connect directly to radio receiver's speaker terminals for off-air decoding of repeater codes, or numbers dialed on a radio program. \$54.50

CABLE T.V. EQUIPMENT

Friendly, Knowledgeable Service



ORDERS CALL: 1 - 8 0 0 - 3 6 1 - 4 5 8 6



- All Equipment New
- Convertors & Descramblers
- 30 Day Money Back Guarentee
 - 6 Month Warranty
 - · Visa, MC, C.O.D. Welcome

KDE ELECTRONICS, INC.

P.O. Box 1494 Addison, IL 60101

Info. 630-889-0281

HRS: Mon-Fri, 9-6 CST

Fax 630-889-0283

Sat. 10-2 CST

EPROM+

Uses parallel printer port!' Excellent software!

Supports all standard parts! FIRST GENERATION EPROMS 2708, TMS2716*, 25XX SECOND GENERATION EPROMS (24, 28, 32 PIN) 2716 - 27C080 (8 MEG)

WEBSITE

www.arlabs.com

The Professionals Choice!

16 BIT EPROMS (40. 42 PIN) 27C1024 - 27C160 (16 MEG) FLASH EPROMS (28, 32 PIN) 28F, 29C, 29EE. 29F FAMILIES PLUS BOOT BLOCK DEVICES EEPROMS/NVRAMS (24, 28, 32 PIN) 28CH - 28CH0, X2210/12. ER5901. PLUS DALLAS 12XX SERIAL EEPROMS* (8, 14 PiN) 17XX, 24XX, 25XX, 35XXX, 59XX, 85XX, 93XX, 95XX+ER1400 BIPOLAR PROMS* (16 - 24 PIN) 74SXXX AND 82SXXX FAMILIES

MICROCONTROLLERS* (ALL FAMILIES) 874X, 875X, 87C5XX, 87C75X, 89C5X, 89CX(651 68705, 68711, PIC12XXX - 16CXXX, 17C4X PLUS FLASH AND 14(00)

READ, PROGRAM, COPY, COMPARE FILE LOAD/SAVE (PLUS MUCH MORE!)

FULL SCREEN EDITOR W/25 CMDS + BYTE/WORD MODES

RUNS UNDER DOS, WIN3.1/95 ON ANY SPEED MACHINE

SUPPORTS INTEL HEX, S-RECORD AND BINARY FILES

MADE IN USA • 30 DAY MONEY BACK GUARANTEE

SYSTEM INCLUDES: PROGRAMMING UNIT, PRINTER \$5.00 SHIPPING • \$5.00 C.O.D. PORT CABLE, POWER PACK, SOFTWARE & MANUAL VISA MASTERCARD AMEX

ANDROMEDA RESEARCH, P.O. BOX 222, MILFORD, OH 45150 (513) 831-9708 FAX (513) 831-7562

The Greatest Thing Since Sliced Bread

Our free Consumer Information Catalog lists more than 200 free and low-cost government booklets that are helpful and practical. To get your free copy, send your name and address to:

Consumer Information Center Department GT Pueblo, Colorado 81009

ATM crimes, abuses, vulnerabilities and defeats exposed! 100+ methods detailed, includes: Physical, Reg. E, cipher, PIN compromise, card counterfeiting, magnetic stripe, false front, TEMPEST, tapping, spoofing, inside job, vibration, pulse, high voltage - others, con jobs. Histories, law, security checklist, internal photos, figures. Much more! \$39.

How cellphones operate and are modified. Vulnerabilities to hack attack and countermeasures. Details on programming NAMs, ESNs, etc (cloning), control data formats, computing encoded MINs, ESNs, etc. (Cloning), control data formats, computing encoded MINs, ESNs, etc. (Cloning), control data formats, computing encoded MINs, ESNs, etc. (Cloning), control data formats, computing encoded MINs, ESNs, etc. (Cloning), control data formats, computing encoded MINs, ESNs, etc. (Cloning), control data formats, computing encoded MINs, ESNs, etc. (Cloning), control data formats, computing encoded MINs, ESNs, etc. (Cloning), control data formats, computing encoded MINs, ESNs, etc. (Cloning), control data formats, computing encoded MINs, ESNs, etc. (Cloning), control data formats, computing encoded MINs, ESNs, etc. (Cloning), control data formats, computing encoded MINs, ESNs, etc. (Cloning), control data formats, computing encoded MINs, ESNs, etc. (Cloning), control data formats, computing encoded MINs, ESNs, etc. (Cloning), control data formats, computing encoded MINs, ESNs, etc. (Cloning), control data formats, computing encoded MINs, etc. (Cloning), etc. (Clo SIDHs, operating systems, PROM programming, forcing ACK, test mode and resets, cable diagrams, scanning, tracking, scanner restorations, freq allocations, roaming, Step-by-steps to keypad-reprogram 100+ popular cellphones. More! \$59

How Pagers work, different types and uses, freqs, advantages over and uses with cellphones, and tips and tricks. How Pagers are hacked/countermeasures. And plans for a <u>Per-</u> sonal <u>Pocket Paging System</u> (xmitter and re-ceiver). *More!* \$29

PHREAKING CALLER ID & ANI

How they work and dozens of ways of defeat-ing Caller ID, ANI, *69, *57, Call Blocking, *67 etc. Describes ESS, SS7, CN/A, CAMA, DNR, Diverters, Centrex - more! \$19.

BEYOND VAN ECK PHREAKING

Eavesdropping on TV and computer video signals using an ordinary TV de-scribed in detail. Includes security in-dustry reports. Range up to 1 KM. Plans include both the ours and the original Top Secret Van Eck designs! \$29.

HACKING THE INTERNET

The latest tricks and methods being used on the Net to pirate software (warez) and the newest hacking websites. Up-dated every two months. Includes examples, countermeasures, password defeats, UNIX, Sprintnet, brute force methods, lots of tips, and more! \$25.

COMPUTER PHREAKING

Describes in detail how computers penetrate each other, and how VIRUSES, TROJAN HORSES, WORMS are implemented. Doz-ens of computer crime and abuse methods and countermeasures. Includes disk filled with hacker text files and utilities, and the legendary FLUSHOT+ protection system . Internet advice, password defeats, glossary -much more! Manual + PC Disk! \$39. MAIL \$3 FOR OUR LATEST CATALOG TO: (free w/order)

Hacking Fax Machines - 129 PBX Hacking - \$19 Voice Mail Hacking - \$29 Beyond Phone Color Boxes - \$29 Macking Answering Machines - \$19 By an Order of the Magnitude - \$49 Ultimate Success Manual - 115 Internet Cons & Scams - 119 Internet Tracking & Tracing - *29
Cookie Terminator - *19 Casino Hacking - \$18 Credit Card Scams - 129 Radionics Manual - \$29 Heai Thyself - \$19 Stealth Technology - \$24 High Voltage Devices - \$29 The Hacker Files - \$39 Cons & Scams - \$29 Cryptanalysis Techniques - \$29 Secret & Survival Radio - \$24 Secret & Alternate IDs - \$15 Rocket's Red Glare - \$29 Mind Control - \$29 EM Brainblaster - \$29

SPECIAL PROJECTS SERVICES

We will build just about anything. Ask about our application form!

As reported on "60 MINUTES"! All-new 6th Edition!! Over 45 pages jam-packed with how de-

vices can slow down (even stop) watt-hour meters - while loads draw full power! Device plugs into one outlet and normal loads into other outlets. Describes meter creep, overload droop, etc. Plans only! \$29.

THE 1.G. MANUAL External magnetic ways (applied to meter) to slow down and stop power meters while drawing full loads. Plans \$25.

KW-HR METERS: How watt-hour meters work, calibration, error modes (many), ANSI Standards, etc. Demand and Polyphase Meters. Experimental results to slow and stop meters by others. \$25.

All 3 (above), Only \$59! (Add \$20 for Video)



P.O. Box 23097 ABQ, NM 87192-1097

ORDER TODAY! 505-237-2073

Fax: 505-292-4078 Web Adventure: www.tsc-global.com

Established in 1971. Featured on CBS "60 Minutes," Forbes, New York Times. Add \$5 total S/H (US, Canada). Sold for educational purposes only. Postal M.O. is fastest. VISA, MC OK.



Now its easier to learn about KW-HR Power Meters than ever before! This educational video shows you how they work and their anatomy. Demonstrates SPM device and external magnetic methods used to slow and stop meters! Hosted by a top expert in the field. From the novice to the pro, an excellent source of info on these exciting devices! Great in combo with our SPM related manuals!

Only \$49 for SPM video + SPM manual!!

The Source For All Of Your Electronics Needs

Prices Effective March 19 through May 29, 1998

When ordering, please provide this code:

SOURCE CODE: POP52

These pre-assembled circuit modules are ineal for repairing or refurbishing old equipment, prestotype work or hobby anglications.



One Watt Single Channel Audio Amplifier

Accepts line level input, 50mV, 100Kohm. Output impedance 4-8ohm. Operates with supply voltage from 4~14VDC, 200mA. Optimum 12VDC. Board dimensions 50mm x 35mm x 20mm. Many larger amplifier modules are available.

Order # (ea.) 28-4795



eamp Mod

May be used any amplifier with line level input. Gain is adjustable via board mounted potentiometer. Input level 560ohm, 5mV. Output level 1Kohm, 300mV. Operates with supply voltage from 6~18VDC, 5mA. Board dimensions 50mm x 35mm x 20mm.

Order # 28-4805





Provides digital count from 0 to 99. Contact closure input provides one count up and

reset-to-zero function. Each digit is 0.5" high. Requires 12VDC, 100mA. Dimensions 70mm x 52mm x 46mm.

(ea.) Order # 28-4785 \$14.95

Call for information on many other types of pre-assembled modules including timers, counters, temperature controls, VOX relays, Programmable LCD displays and power supplies.



For over 20 years, MCM has been the leading supplier to the electronics service industry. Huge inventory, rapid delivery and competitive prices have made MCM the choice for:

Hobbyists

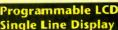
- Service Technicians

Educators

Installers

Discover the MCM difference, call today for your free catalog.

40mm x 30mm.



One or two line x 16 character display is fully programmable and stores up to 14 alpha numeric messages. Backlit display allows viewing in any light. Messages can be individually displayed by closing specific contacts on terminal strip mounted to the board. Programming is easily done via a menu programming, similar to that of VCR or camcorder text. Data can be sent between multiple units to allow fast programming of a many units. Requires 12VDC, 300mA.

Order #		Description	(ea.)
	28-4765	Single line	\$115.00
	28-4766	Two line	140.00
			The same of the sa



Accepts line level input (300mV), and transmits audio to any standard FM radio. Output frequency can be adjusted anywhere in the 88~108MHz FM band. Requires 9~15VDC supply, 150mA. Board dimensions 50mm x 65mm x 20mm.

Order # (ea.) \$24.95 28-4851



Order #

28-4750

28-4751

power supply?

This 13.5VDC, 1 amp AC adaptor is perfect for many hobby applications. Order # (ea.)

58-3330 \$3.99

www.mcmelectrcnics.com Hours: M~F 7 a.m.~9 p.m., Sat 9 a.m.~6 p.m., EST. Same Day Shipping!

In stock orders received by 5:00 o.m. (YOUR TIME), are shipped the same day



MCM ELECTRONICS® 850 CONGRESS PARK DR. CENTERVILLE, OH 45459

A PREMIER FARNELL Company

SOURCE CODE: POP52



of uses. Upon contact closure, the output

amount of time passes, then closes. The

amount of time, then opens again. Both

predetermined times are independently

adjustable by two board mounted

potentiometers. Relay contacts 5A.

dimensions 43mm x 75mm x 30mm. Delay Time

1~180 second

2~45 minute

Requires 12VDC, 500mA. Board

relay remains open, until a predetermined

relay remains closed for a predetermined

5A output relay is energized when audio

10Kohm. Sensitivity is adjusted via a

board mounted potentiometer. Requires

12VI)C. 50mA. Board dimensions 75mm x

(ea.)

\$17.95

signal level is detected. Input level 50mV,

(ea.)

\$19.95

19.95

XK-700 Digital / Analog Trainer

Elenco's newest advanced designed Digital / Analog Trainer is specially designed for school projects. It is built on a single PC board for maximum reliability. It includes 5 builtin power supplies, a function generator with continuously sine, triangular and square waveforms and a 1560 tie point bredboard area. Tools and meter shown optional. (Mounted in a professional tool case made of reinforced metal)

XK-700 **Assembled and Tested**

XK-700 - SEMI KIT w/ Fully Assembled PC Board

4 95

XK-700K - Kit



Made in the USA

Volt Alert™ By FLUKE

Voit Alent™ is the new pocket-sized AC line voltage detector from Fluke. Easy to use - just touch the tip to an outlet or cord. When it glows red, you know there's voltage in the line.

Electrician's, maintenance, service, and safety personel can quickly test for energized circuits and defective grounds on the factory floor, in the shop, or at home.

- · Fits in shirt pocket for con-
- All outer surfaces are unconductive for safety.

Detects voltage metallic contact.

#1AC \$19.50

DIGITAL LCR METER

Model LCR-1810





- Capacitance .1pF to 20µF
- Inductance 1μH to 20H
 Resistance .01Ω to
- 2000ΜΩ
- Temperature -20°C to
- DC Voits 0 20V
- Frequency up to 15MHz
- Diode/Audible
- Continuity Test Signal Output Function
- 3 1/2 Digit Display

20MHz Sweep / Function Generator with Freq Counter

- 0.2Hz to 20MHz
- AM & FM modulation **Burst Operation**
- External Frequency counter to 30MHz
- Linear and Log sweep

10MHz B&K 4017 \$309 5MHz B&K 4011 \$239



\$399

Model M-6100

The M-6100 is Elenco's most sophisticated meter with almost every possible feature available. The M-6100 even has a computer interface for viewing and storing data on a personal comput-It comes complete with software. RS-232 cable, test leads and manual.

\$125

Model XP-581

4 Fully Regulated DC Power Supplies in One Unit 4 DC voltages: 3 fixed - +5V @ 3A, +12V @ 1A, -12V @ 1A 1 Variable - 2.5 - 20V @ 2A

95



SATELLITE FINDER

Model SF-100A

- · Aligns Satelite Dishes
- Range 950-2050MHz Audio Tone
- Compact Size
- Self Power Check

\$39⁹⁵



11 functions including freq to 20MHz, cap to 20µF. Meets UL-1244 safety specs.



Technician Tool Kit TK-1500



28 tools plus a DMM contained in a large flexible tool case with handles ideal for everyone on the go.

95

Kit Corner

over 100 kits available

AK-700 \$14.95 Phone kit with training course.

with training course

Model AM/FM-108K

Transistor Radio Kit

RADIO CONTROL CAR KIT

MODEL AK-870

- 7 functions Remote control included

No Soldering Required

35mm Camera Kit

AK-540

No Soldering Required

Features

DMM916

- 40,000 Count Display
- 0.06% Basic DC Volts Accuracy
- DC Voltage Ranges from 400mV to
- (True RMS)
- · AC and DC Current Ranges from
- Resistance Ranges from 400Ω to 40MΩ
- Frequency Ranges from 400Hz to 2MHz
 Temperature Measurements from
 -50°C to +980°C (DMM916, DMM914)
- 3 Year Warranty



88888

the resolution. And a full range of capability that spans voltage, current, digital multimeters features a dual numeric display, 3-year warranty, and autoranging capability. All backed by the reliability of the Tektronix brand.

DMM912, DMM914,

- 1,0000 V AC Voltage Ranges from 4V to 750V
- 10,000uA to 10A
- Capacitance Ranges from 4nF to 40µ



DMM 912

\$189



DMM 914 \$235



DMM 916 \$275

GUARANTEED LOWEST PRICES ON TEK DMMs

WE WILL NOT BE UNDERSOLD C&S SALES, INC.

29 95 \$14 95

UPS SHIPPING: 48 STATES 5% THERS CALL FOR DETAILS L Residents add 8.25% Sales Tax

150 W. CARPENTER ÁVENUE WHEELING, IL 60090 FAX: (847) 541-9904 (847) 541-0710 http://www.elenco.com/cs_sales/



15 DAY MONEY BACK GUARANTEE FULL FACTORY WARRANTY

Popular Electronics, May 1996

Quality Scopes by Elenco

Lowest Prices of the Year!



PRODUCTS ON SALE



100MHz THREE-TRACE

- Model 2190A

- 1mV/division sensitivity
 Sweeps to 5ns/division
 Dual time base
 Signal delay line
 15KV accelerating voltage

\$1295.00

60MHz DUAL-TRACE

Model 2160

- 1mV/division sensitivity Sweeps to 5ns/division

- Dual time base
 Signal delay line
 V mode-displays two signal ted in frequency.
 Component tester

\$895.00

Model 1541C

- ANMHY DUAL-TRACE
- - de displays two signals unre lated in frequency
 Component tester
 \$695

60MHz, CURSORS & READOUTS, DUAL TIME BASE

Model 2260

- EAULUI S, DUAL TIME BASE

 Cursors and readouts

 Infl/div sensitivity
 25 calibrated ranges relain time base
 Signal tolely time
 Signal tolely
 Signal tolely
 Signal tolely
 Component tester
 Zakis input
 Single sweep

\$1225

20MHz DUAL-TRACE Model 2120B - 2 Year Warranty Special 5375

Model 2125A with delayed sweep

\$539.95



- 1mV/division sensitivity AUTO/NORM triggered sweep operation AC, TVH, TVV and line coupling Calibrated 19 step time-base with x10
- magnifier Compact low-profile design

Affordable Spectrum Analyzers by B&K

500MHz Series odel 2615 - \$1595 generator - \$1895

1.05GHz Series Model 2625 - \$2395 Model 2630 w/ tracking



UPS SHIPPING: 48 STATES 5%

OTHERS CALL FOR DETAILS
IL Residents add 8.25% Sales Tax



Includes **Free Dust** Cover and **Probes**

2021Y

60MHz

DS-603 \$1350

- Analog / Digital Storage
- 20MS/s Sampling Rate

\$749 S-1360

Analog with Delayed Sweep

100MHz

S-1390 \$995

Analog

40MHz

\$569 S-1345

· Analog with Delayed Sweep

\$475 S-1340

Analog

2 Year Warranty 25/30MHz

DS-303 30MHz \$1095

DS-203 20MHz \$725

Analog / Digital Storage

\$439 S-1330

- 25MHz Analog
- Delayed Sweep

\$325 S-1325

25MHz Analog

SIMM MODULE TESTER

B & K 898

\$625

- Tests 72 and 30-pin SIMMs to 36 bits.
 Stand alone and portable. No other equipment
- atically identifies width, depth and speed
- 10 built-in tests identify most memory defects.

 Preheat cycle prior to test.



PORTABLE SEMICONDUCTOR TESTER

B&K 510



. In or out-of-order circuit tests for transistor, FETs, SCRs and dar-

\$199.00

Fluke Multimeters

\$235 \$85 Model 83 Model 70III \$269 Model 85 Model 73III \$115 Model 75III \$139 Model 87 \$289 \$475 Model 77III \$154 Model 863E Model 867BE \$650 Model 79III \$175

B&K Precision Multimeters

Model 391 \$143 Model 388A \$99 Model 390 \$127 Model 2707 \$75 \$109 Model 2860A \$79 Model 389 \$219 Model 5370 Model 5390 \$295 \$195 Model 5380 \$265 Model 5360

MX-9300

Four Functions in One Instrument

Features:

- One instrument with four test and measuring systems:
 - 1.3GHz Frequency Counter
 - 2MHz Sweep Function Generator
 - Digital Multimeter
 - Digital Triple Power Supply
- 0-30V @ 3A, 15V @ 1A, 5V @2A

15 DAY MONEY BACK **GUARANTEE**


C&S SAL

150 W. CARPENTER AVENUE WHEELING, IL 60090 FAX: (847) 541-9904 (847) 541-0710 http://www.elenco.com/cs_sales/



FULL FACTORY WARRANTY

May 1998, Popular Electronics



QUALITY **PARTS**

FAST SHIPPING

DISCOUNT PRICING

CALL, WRITE, FAX or E-MAIL For A Free 96 Page CATALOG. Outside the U.S.A. send \$3.00 postage.

Stepper Motor Controller IC



E-Lab # EDE-1200

Controller IC for unipolar stepper motors. Designed to interface a logic-level signal to a stepper motor. Also capable of running independently (self-clocking). Allows for halfstepping and directional control. TTL/CMOS compatible inputs. TTL-level outputs. 18 pin DIP package. 5 vdc operation. Works for most unipolar stepper motors. Includes specs and hook-up diagram. \$1250

PRICE REDUCTION! SL WABER"PowerMaster Surge/Noise Suppressor

Protect your computer, phone, VCR, TV and stereo equipment from damaging transient voltage surges. Just plug in, and you've got full 3-line protection. Visual indicator lets you know that the device is functioning.

UL, CSA listed. **CAT # PW-103** Formerly \$3.75

S-VHS Tape (Used)



Super VHS tape users! Save a bundle on name-brand S-VHS, T-120 tapes. These tapes were used for a brief period, then bulk erased. The record-protect tabs

piece of tape, but they work great and cost a fraction of the "new" price. Try some, you'll be back for more.

CAT #S-VHS

 $3\frac{00}{900}$

10 for \$28.00 • 100 for \$250.00

Shielded Woofer

Designed for use in Infinity center channel video sound systems. These well constructed woofers have shielded magnets to prevent interference with

picture quality. 5 1/4" 6 OHM

1" voice coil. 8 oz. magnet. 50 watts max power. 3.125" deep.

CAT # SK-7346

 $\mathbf{1}00$

12 for \$96.00

Miniature Temperature Sensor (THERMISTOR)

Keystone (Similar to #RL0503-17-56K-96-MS) 30K ohms @ 25 degree C. (77 degree F.) Negative temperature coefficient. 0.2" long X 0.09" diameter, epoxy insulated bead. 1.13" long teflon insulated AWG#30 wire leads. Prepped with 0.75" long metal tabs.

box of 264 \$150.48 (57¢ each)

3 Volt Lithium Coin Cell

Panasonic # BR2330-1GU 3 volt, 255 mAh coin cell. Lithium batteries have a very long shelf life and are great for memory back-up protection. 0.9" diameter x 0.12" thick 0.7" between positive and negative pc leads

CAT #LBAT-16

20 for \$12.00 100 for \$45.00 1K for \$300.00

Ferrite Bead

TDK # HF70RH 16X28X9 1.1" x 0.63" od x 0.35" id.

CAT # FB-24 \$1.00 each 10 for \$8.50 - 100 for \$70.00



RED Ultrabright LED

PAINFULLY BRIGHT RED LED

2500 to 4000 mcd @ 20 ma. These T 1 3/4 (5 mm diameter) red LEDs are significantly brighter than conventional LEDs. At close range, they are painful to look at. They are great for attention getting displays that can be seen from a distance. Water clear in off-state.

CAT # LED-42 2 for \$1 20

10 for \$5.00 100 for \$45.00 1000 for \$400.00

High Brightness FLASHER LEDS



T 1 3/4 (5mm) high brightness RED LEDs with built-in flasher unit. 3-5 Vdc operation

CAT # LED-4 2 for 90¢ 100 for \$40.00 - 1000 for \$300.00

Stepper Moto

Airpax # LB82246

Unipolar, two-phase, 6 lead stepper motor. 500 ohm coil. 7.5 degrees per step. 1.4" dia. X 0.7" body. Oval mounting flange has holes on 1.65" ctrs. 0.08" (2mm) dia. shaft is 0.4" long and is fitted with a 0.31" dia. gear with 18 teeth. 15" leads. **CAT # SMT-28**

"HI-8" Video Cassette

SONY Hi-8 Top quality, metal particle 120 minute video cassettes. Used for a short time, then bulk-erased. Each cassette has its own plastic storage box.



CAT # VCU-8

10 for \$28.00 100 for \$250.00

ORDER TOLL FREE

MAIL ORDERS TO: ALL ELECTRONICS CORP. P.O. BOX 567 VAN NUYS, CA 91408-0567

FAX (818) 781-2653 • INFO (818) 904-0524 INTERNET http://www.allcorp.com/ E-MAIL allcorp@allcorp.com



NO MINIMUM ORDER • All Orders Can Be Charged to Visa, Mastercard, American Express or Discover • Checks and Money Orders Accepted by Mail • Orders Delivered in the State of California must include California State Sales Tax • NO C.O.D • Shipping and Handling \$5.00 for the 48 Continental United States - ALL OTHERS including Alaska, Hawaii, P.R. and Canada Must Pay Full Shipping • Quantities Limited • Prices Subject to change without notice



MANUFACTURERS - We Purchase EXCESS INVENTORIES... Call, Write, E-MAIL or Fax YOUR LIST.



200V

1000

Range:

200 A 2000 A

20mA

fuse.

200mA

or Peak AC

100mV

100nA

10 A

100 A

Maximum Allowable Input: 1000V DC

DC Current (DCA)

Overload Protection: mA Input. 2A/250V

Resolution: Accuracy:

(1.2%rdg+2dgts)

(1.2%rdg+2dgts)

1 V

Check Out What

Fantastic DMM Offer!!! Don't let the price fool you. This meter is a digital multimeter designed for engineers and hobbyists. Equipped with 5 functions and 19 ranges. Each test position is quickly and easily selected with a simple turn of the FUNCTION/RANGE selector rotary switch.

General Rubber Boot Included Our Rest Offer WILDOW Boot Include
Display: 3-1/2 Digit LCD, 21mm Figure Height
with Automatic Polarity
Overrange Indication: 3 Least Significant Digits Blank
SignifiCant Digits Blank Ever on a Temperature for Guaranteed Accuracy: 23 C 5 C RH<75% High Temperature Ranges:
Operating: 0 C to 40 C (32 F to 104 F)
Storage: -10 C to 50 C (14 F to 122 F) Quality Full Sized 9V Alkaline or Carbon-Zinc DMM any aty Low Battery Indication: BAT on Left of Resistance (Ω) Dimensions:188mm long x 87mm wide x Range: Resolution: Accuracy:

200Ω 100mΩ 20000 (1.2%rdg+2dgts) 20KΩ 200 K O 1000 2000ΚΩ 1ΚΩ 10ΚΩ (2%rdg+10dgts) Maximum Open Circuit Voltage: 2.8V Diode Test

Measures forward voltage drop of a semiconductor junction in mV test current of 1.5mA Max.

ohFE Test Measures transistar hFE. Frequency Range: 45Hz-450Hz Maximum Allowable Input: 750V rms Response: Average Responding. Callbrated in rms of a Sine Wave

AC Voltage (ACV) Range: Resolution: Accuracy (1.2%rdg+10dgts) 200V 750V

DESCRIPTION **PRICE** CATNO 9300G Rugged High Quality DMM with Rubber Boot \$19.00

20 AMP Switching Power SupplyA very special Circuit Specialists offer. This 20 amp continuous switching power supply is available at this fantastic low price! Specifications
Input Voltage: AC 110V +/- 15%, 50Hz/60Hz
Output Voltage: DC9V 15V variable

Output Vollage: DCV 18V Validate
Polarity: Negative ground.
Current (13.8v): 25A peak, 20A continuous
Overvoltage Protection
Cooling fan Inside chassis

DESCRIPTION CATNO 20 Amp Switching Power Supply SPS-1020G

> **Developer** This product is used as the developer on our positive photo-resist printed circuit boards. Includes instructions. 50 gram package, water, makes 1 quart. **PRICE EACH**

DESCRIPTION 10 CATNO 1 25 POSDEV Positive Developer \$.95 \$.80 \$.50

Etching Chemicals/Ferric Chloride
A dry concentrate that mixes with water to make 1 pint of etchant, enough to etch 400 sq. **PRICE EACH** inches of loz board

CAT NO DESCRIPTION 5 \$3.50 \$2.75 FR-3 Makes 1 pint

> 800-811-5203 602-464-2485 602-464-5824(FAX)

WE ACCEPT:



Mucer Pren

PRICE

Positive Photo Resist Pre-Sensitized Printed Circuit Boards

These pre-sensitized printed circuit boards are ideal for small production runs. They provide high resolution and excellent line width control. High sensitive positive resist coated on loz. copper foil allows you to go direct from your computer plot or art work layout. No need to reverse art.

Single-Sided, Toz. Copper Foil on Paper Phenolic Substrate PRICE EACH						
CATINO	DESCRIPTION	1	10	50		
PP101	100mm x 150mm/3.91 x 5.91"	\$2.55	\$1.90	\$1.70		
PP114	114mm x 165mm/4.6" x 6.6"	2.98	2.45	1.98		
PP152	150mm x 250mm/5.91" x 9.84"	5.40	3.98	3.60		
PP153	150mm x 300mm/5.91" x 11.81"	6.15	4.48	4.10		
PP1212	305mm x 305mm/12" x 12"	12.78	10.65	8.52		
Single-S	ided, 1oz. Copper Foll on Fib <mark>erg</mark> lass Su	ıbstrate	PRICE	EACH		
CATNO		1	10	50		
GS101	100mm x 150mm/3.91" x 5.91"	\$ 3.90	\$2.98	\$2.60		
G\$114	114mm x 165mm/4.6" x 6.6"	4.80	3.49	3.20		
GS152	150mm x 250mm/5.91" x 9.84"	8.69	5.98	5.78		
GS153	150mm x 300mm/5.91" x 11.81"	10.20	7.20	6.80		
GS1212	305mm x 305mm/12" x 12"	18.88	15.73	12.59		
Double-	Sided, Toz. Copper Foll on Fiberglass S	Substrate	PRICE	EACH		
CATING		1	10	50		
GD101	100mm x 150mm/3.91" x 5.91"	\$ 5.07	\$3.68	\$3.38		
GD114	114mm x 165mm/4.6" x 6.6"	5.95	4.29	3.99		
GD152	150mm x 250mm/5.91" x 9.84"	10.47	7.39	6.98		
GD153	150mm x 300mm/5.91" x 11.81"	11.95	8.69	8.30		
GD1212	305mm x 305mm/12" x 12"	22.09	18.35	14.68		

Etching Tank This handy etching system will handle PC boards up to 8" x 9", two at a. time. Ideal for etching your PCB's! System includes air pump for etchant agitation, a thermostatically controlled heater for keeping etchant at optimum temperature and a tank that holds 1.35 gallons of

etchant. A tight fitting lid is also supplied to prevent evaporation when system is not being used. Typical etching time is reduced to 4 minutes on loz. copper board!

REDUCES CATNO DESCRIPTION **PRICE** 12-700 ETCHING TIME! Etch Tank System \$37.95

1/3" CCD Board Cameras

Available with PINHOLE LENS with AUDIO: STANDARD LENS with AUDIO: and STANDARD LENS with INFRA-RED. These are the world's smallest commercially available CCD board cameras!

1/3° CCD area Sensor

: 1 Interlace

0.03 LUX

45DB

100mA

KHz x 60 HK 430 Lines

EIA=512(H) x 492(V) EIA=9.6UM (H) x 7.5UM (V)

4.3mm standard, 5mm pinhole

8-12 VDC (9VDC standard)

World's Smallest B&W Board Cameras **Specifications**

Image Pick-Up Device Picture Elements Pixel Pitch Scanning System Scanning Frequency

Resolution Minimum Illumination S/N Rotio Lens Mounting Video Output Power Requirement Power Consumption Operating Temperature Storage Temperature Audio Pick-Up Sensitivity -20C -+ 70 C RH 95% Max -40C -= 85 C RH 95% Max -60 DB (0DB = 1B/UBAR, 1KNZ) Audio Frequency Range 20 Hz to 20KHz More than 35DB IVP-P/600 OHM Audlo S/N Ratio

Audio Output Level **Dimensions**

30mm (H) x 30mm (W) WDP-2000 30mm (H) x 30mm (W) WDS-2005 WDI-4000 44mm (H) x 30mm (W)

CAT NO DESCRIPTION WDP-2000 WDS-2005 WDI-4000

1/3" B&W Pinhole Lens with Audio 1/3" B&W Standard Lens with Audio 1/3" B&W Infra-RED (no audio)

WDPH-55BW Plastic Housing Option for B&W Board Cameras (WDP-2000 & WDS-2005 ONLY)





WDS-2005



WDI-4000 **PRICE EACH**

\$89.00 \$77.00 89.00 77.00 77.00

RECEIVE OUR LATEST 132 PAGE CATALOG! CIRCUIT SPECIALISTS, INC.

It's chock full of all types of electronic equipment and supplies. We've got I.C.'s. capacitors, resistors, pots, inductors, test equipment, breadboarding supplies, PC supplies, Industrial computers, data acquisition products, personal computers and computer parts, plus much, much more. FAX your name and address or call 800-811 5203, ext. 5, to leave a message on our catalog request line



EARN MORE MONEY!



No costly school. No commuting to class. The Original Home-Study course prepares you for the "FCC Commercial Radiotelephone License." This valuable license is your professional "ticket" to thousands of exciting jobs in Communications, Radio-TV, Microwave, Maritime, Radar, Avionics and more... even start your own business! You don't need a college degree to qualify, but you do need an FCC License.

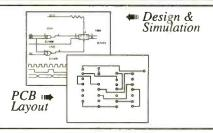
No Need to Quit Your Job or Go To School
This proven course is easy, fast and low
cost! GUARANTEED PASS—You get your
FCC License or money refunded. Send for
FREE facts now. MAIL COUPON TODAY!
Or, Call 1-800-932-4268 Ext. 240

COMMAND PRODUCTIONS

FCC LICENSE TRAINING, Dept. 240 P.O. Box 2824, San Francisco, CA 94126 Please rush FREE details immediately!

NAME			
ADDRESS			
CITY	STATE	ZIP	

Low Cost CAD Software Now In WindowsTM95



- Easy to use schematic entry program (SuperCAD) for circuit diagrams, only \$149. Includes netlisting, bill of materials, extensive parts libraries.
- Digital simulator (SuperSIM) allows you to check logic circuitry quickly before
 actually wining it up. Works directly within SuperCAD and displays results in "logic
 analyzer" display window. Starting at \$149 this is the lowest cost simulator on the
 market. Library parts include TTL, and CMOS devices.
- Analog simulator (mentalSPICE) for \$199. Allows AC, DC and transient circuit
 analysis. Includes models of transistors, discretes, and op amps.
- Circuit board artwork editor and autorouter program (SuperPCB), starting at \$149. Produce high quality artwork directly on dot matrix or laser printers. You can do boards up to 16 layers including surface mount. Includes Gerber and Excellon file output. Autorouter accepts netlists and placement data directly from the SuperCAD schematic editor.
- New!--Complete electronic design package (mentalMAX) including schematic editor, analog and digital circuit simulation, and printed circuit board layout with autorouter for only \$549!.

Write or call for free demo disks:
MENTAL AUTOMATION.ING

5415 - 136th Place S.E. Bellevue, WA 98006 (425) 641-2141 Internet: http://www.mentala.com

Learn MICROCONTROLLERS EMBEDDED SYSTEMS and PROGRAMMING...

...with the AES learning system/
embedded control system.
Extensive manuals guide you
through your development
project. All programming and
hardware details explained.
Complete schematics. Learn to
program the LCD, keypad digital,
analog, and serial I/O. for your applications

THREE MODELS AVAILABLE. Choose from an Intel 8051, Intel 8088, or Motorola 68HC11 based system. All models come with:

• 32K Byte ROM, 32K Byte RAM · 2 by 16 Liquid Crystal Display · 4 by 5 Keypad · Digital, Analog, and Serial I/O · Interrupts, timers, chipselects · 26 pin expansion connector · Built-in Logic Probe · Power Supply (can also be battery operated) · Powerful ROM MONITOR to help you program · Connects to your PC for programming or data logging (cable included) · Assembly, BASIC, and C programming (varies with model) · Program disks with Cross Assembler and many, well documented, program examples · User's Manuals: cover all details (over 500 pages) · Completely assembled and ready to use · Source code for all drivers and MONITOR · Optional Text Book

Everything you need. From \$279. Money Back Guarantee

Call for Free Info Pack, or see WEB at http://www.aesmicro.com 714-550-8094, FAX 714-550-9941



ı

ı

Call 1-800 -730-3232


AES 575 ANTON BLVD., SUITE 300, COSTA MESA, CA 92626, USA

10 EXCITING WAYS YOU CAN EARN UP TO \$2,000 A WEEK IN YOUR OWN BUSINESS.

ow would you like to be your own boss! Call all the shots! Set your own hours! Enjoy financial security and a better life for you and your family! Be highly respected! It's easier and quicker than you think ... With Foley-Belsaw's help.

Here are 10 of the hottest career opportunities of the '90s! Choose any one and you'll be well on your way to owning your own profitable Big Money-Making Business. Thanks to Foley-Belsaw and their easy-to-follow hands-on do-it-vourself technical service training, you can learn at low cost in your spare time at home and start making big money quick! No previous experience or special education necessary.

This is a once-in-a-lifetime opportunity. Take that first step now. Pick the business that interests you the most and send in the coupon for Free Information today! No obligation. No salesman will call. Don't put it off and let your future slip through your fingers!



- 1. LOCKSMITHING With rising crime rates, people are seeking more protection than ever before. Professional locksmiths are in great demand. Course in Burglar and Fire Alarm Systems included at no extra cost.
- 2. SMALL ENGINE REPAIR There's an acute shortage of qualified Small Engine Repairers-many technicians have found this to be a profitable business 52 weeks a year.
- 3. SAW & TOOL SHARPENING 90 cents out of every dollar you take in is cash profit! The work is easy machines do the work for you.
- 4. UPHOLSTERY Instead of buying new furniture, more and more people are re-upholstering to save money. And repairing damaged furniture will add additional big profits in both commercial and consumer markets.
- 5. WOODWORKING Build over \$3,000 worth of fine furniture while you learn. Create heirloom-quality furniture for customers or to sell. Save thousands on your own home repairs alone.
- **6. GUNSMITHING** Collectors and hunters pay big money for professional expertise to keep their guns in tip-top condition. Law enforcement officers have their weapons serviced regularly.
- 7. VCR REPAIR Our unique "Fundamentals Method" concentrates on the mechanics involved in 90% of all repairs, without wasting time learning unnecessary electronics. Our way is faster, simpler, lower cost.

- 8. COMPUTER REPAIR There are over 60 million personal computers in service, 50,000 new ones sold every day! There are just not enough technicians to service them. Customers will pay you big bucks to keep their PCs running.
- 9. SATELLITE DISH/TV/ELECTRONICS SPECIALIST Few technicians are equipped to service this fast emerging field. Foley-Belsaw gives you Satellite Dish technology (including new mini-dish), along with electronic expertise to make big money servicing TVs and other devices.
- 10. PERSONAL COMPUTER PROGRAMMING Drastic shortage of qualified computer programmers can mean big earnings in a career for you. Learn fast at low cost.

MAIL TODAY	FOR FREE	INFORMATION.
------------	-----------------	--------------

Foley-Belsaw Institute 6301 Equitable Road Kansas City, MO 64120-1395

YES! Without obligation send me the following free information kit (please check only one). I understand no salesman will call.

Locks	mithIng	Dept.	1	3091		

- ☐ Small Engine Repair Dept. 52963
- ☐ Saw & Tool Sharpening Dept. 21898 ☐ Upholstery Dept. 81500
- ☐ Woodworking Dept. 43830
- ☐ Gunsmithing Dept. 92591 □ VCR Repair Dept. 62787
- ☐ Computer Repair Dept. 64689 ☐ Satellite Dish/Electronics Dept. 31558
- □ P.C. Programming Dept. 35505

Name,

Address

Call TOLL-FREE 1-800-487-2100

WORLD'S SMALLEST

Wireless Video Transmitters

Used by hundreds of hobbyists and professionals alike in R/C models, Robots, Surveillance Video, movie Special Effects, and Law Enforcement.

"... previously, I used expensive wireless units from Pelco, MVP, and Supercircuits. Nothing approaches the VidLinks In power, picture quality, size, and value. Thank you." R. Leslie, CCTV Installer, NY. "The best... Incredible color, resolution... very easy to use... cool." P. Davis, Movie Props, CA.

Actual Size!!!



Live Remote Video From \$99.00

- Full 100 mW RF Power. Range 500ft. to 1/2mile • Crystal Controlled •
- High-Resolution Full Color/ B&W video
 Fully epoxy encased- no exposed components
- Fully assembled- only two wires to attach
 MONEY BACK GUARANTEE.

VidLink 100: 100mW Power- upto 1/4 Mile \$199.00 New! High-Power!
VidLink 15: 15mW Power- upto 150 Feet

\$99.00 New! Low Price- Same Size!
Covert Camera: 1 1/4" sq. Pinhole Lens
\$169.00 Pro Grade Japanese Quality!
*** Audio Module Now Available. Call. ***

Check/MO, COD +\$5.00, S&H \$5.50

AEGIS RESEARCH #671-1225 E. Sunset Dr. Bellingham, WA 98226-3529 USA

1-604-224-0416

Visit our virtual catalog on the INTERNET at: http://www.lynx.bc.ca/virtualspy



Are you overpaying . . .

. . . your cable company?

You are if . . .



... you are <u>leasing</u> their equipment.

- Forest Electronics, Inc. offers a complete line of New Cable Decoders and Converters that are fully Compatible with your cable system.
- All systems come with: Remote Control, & Parental Guidance Feature. Volume Control is also available.
- All Equipment is fully guaranteed & comes with a 30 day money back option.

For More Information Call Us 24 Hours a Day At:

800-332-1996

FAX: 813-376-7801

Digital Oscilloscope 100 MSa/s



- 2 Ch. Digital Oscilloscope
- 100 MSa/s max single shot rate on both channels
- 32K samples per channel
- Advanced Triggering
- Easy to use Windows and DOS software included
- Small and Lightweight (9 oz and 6.3" x 3.75" x 1.25")
- Parallel Port interface to Laptop or Desktop PC
- Optional FFT Spectrum Analyzer, Advanced Math and TVLine Trigger.



For \$499 you get the model DSO-2102S Oscilloscope, Probes, Interface Cable, Power Adapter, and Windows and DOS Software.



Link Instruments (973) 808-8990

369 Passaic Ave. • Suite 100 • Fairfield, NJ 07004 www.LinkInstruments.compe5 • Email: Sales@LinkInstruments.com

AMAZING PRODUC



ELECTRONIC & SCIENTIFIC DEVIC

LWB50 Ready to Use With Selected Laser Pointer.....\$199.50

LWB70 Above With High Performance Laser Gun Sight, Long Range

USES SCATTERED AND DIRECT REFLECTIONS

Remarkable concept allows user to hear sounds within a premise over a beam of laser light reflected from a window or similar surface. Experimental device provide window of similar surrace. Experimental device provides the following and educational use. Utilizes a visible red laser that simplifies alignment and discourages illegal use. Usable range will vary-expect about 20 to 50 meters. Optional lens will increase range 200 to 400 Further range requires expensive optics. Requires a sturdy video tripod (not Incl.) Caution-check local law in your state if planning to use for accessing oral communication. REQUIRES OPTICAL ALIGNMENT





A FUTURISTIC

CONCEPTU

\$20.00

GUN

DATES JON 780 DETE

HIGH VOLTAGE

....\$39.50

500 Joules Energy Storage Constant Current Charging Triggered Spork Switch Ballistic Velocities Handheld Bathery Operated Labeled A Dangers product

SELECTED FOR COH

BURNING CO2 BENCH LASER

LC7 Plans.....\$20.00

EGUN1 Plans with Parts List......\$20.00

3Mi FM BC TRANSMITTER

All Parts are Individually Available

(INETIC ELECTRIC

PIONEER A FUTURISTIC

TOTYPED IN OUR LABS

Safety Product Allows Listening to Children or Invalids in Hazardous Areas, Pools, Ponds etc. Great Security Intrusion Alerti Uses FM Table Top Radio.

FMV1K Kit/Plans.....

ION RAY

Star Wars

Technology

WEAPONI

NING LASER

UTILIZES LOSSLESS ENERGY CHARGING

AGUN2 Plan

HOTTER THAN

All Ports

ALL PARTS TO BUILD & EXCITING

TRANSMITTER PROJECTS

- Super Sensitive Ultra Clear IMile+ Voice Transmitter
- 2 I Mile + Telephone Transmitter
- Beeper Alert for Above Telephone Transmitter 3
- Tracking/Homing Beacon "Beeping Transmitter" 4
- Transmitter Rebroadcasts Video or Audio Outputs
- Short Range TV/FM Disrupter NEAT PRANKIII Discretion Advised 6

All 6 Above Kits Plus FREE Info

COMBOX Kits and Plans.....\$59.50

Extender Lens and Cushloned Headsets.....\$299.50 ULTRA BRIGHT LASERS

LWB5 Plans.....\$20.00

4 to 7x brighter 650-630 nm Radiation

ALL METAL CONSTRUCTION 1 YEAR WARRANTEE

MANGE BATTERIES INCLUDED LAPN65 15mw equiv 2000 ft...... LAPN63 30mw equiv 3000 ft...... \$69.95

OCUSABLE From a S

Large S

LASER POINTER

LAPN65F Focusable Above LAPN65..\$39.95 RANSISTORIZED TESLA COI

TURNS A LIGHT BULB INTO A SPECTACULAR PLASMA DISPLAY

Transmits Wireless Energy Noiseless Operation Pyrotechnic Effect 12 VDC/5 Amps or Battery 115 VAC Optional Converter Adjustable Frequency Cantrol For Effect



TCL5 Plans	\$8.00
TCL5K Kit/Plans	59.50
TCL50 Ready to Use	99.50
12DC/7 12VDC@7Amps	39.50
	THE RESERVE OF THE PERSON NAMED IN

CYBERNETIC EAR!

nces Most Hearing 3 to 4 Times! stable Volume Control, Fits Easily Into Ear. Many Many Uses!

CYBEREAR Ready to use...\$19.95

3 MI TELEPHONE TRANSMITTER

VWPM7 Plans Only......\$7.00

Uses Readily Available Parts and Pieces

ELECTRIC CHARGE GUN

WITH 15 FOOT RANGE!!

Stuns and Immobilizes

Attackers From a Distance. More Knockdown Power than a Handaunii Check Your State Legality

FREEII 100KV Stun Gun

STUN300 300KV StunGun..

ACOBS LADDER

Observe a pyrotechnical display of "traveling" flet plasma. Starts off as 1/2 and expands to over 3' before evaporating into space. This is an excellent attention and space. This is an excellent attention getting display as well as a winning science project!! With arc control.

JACKI Plans	\$8.00
JACKIK Kit Minus Case	\$129.50
JACK10 Ready to Use	\$249.50
12KVGEN20 Pwr Supply Onl	

LWB5K KIT/PLANS.....\$149.50

20.50 00 5n 12KVGEN2K KIT of Pwr Supply.

250KV TESLA COIL

Bolts of Lightning

Transmit Wireless Energy Strange and Bizarre pyrotechnical effects on Motors Anti-Gravity Size 20" H x 8" So Weight - 25 Pounds



beled "Use Caution"	
TC3 Plans	\$15.00
TC3K Kit/Plans\$	349.50
TC30 Ready to Use	449.50
TC4 Plans, 500kv Unit	\$20.00

10-14' of Explosive

abeled "Use Caution"	
87C3 Plans	\$15.00
BTC3K Kit/Plans	\$349.50
BTC30 Ready to Use	\$449.50
BTC4 Plans, 500kv Unit	\$20.00

HIGH CRIME AREA SECURITY

INFINITY+ TRANSMITTER

OM MONITOR/ LINE GRABBER/CONTROLLER

MONITOR YOUR PREMISES

ACCESS ON GOING CALLS

CONTROL & APPLIANCES

EXTRA ADDED FEATUREIII	
Sedirect Those*COIN HUNGARY* Toll Colls Made From Poy Phonesil	-
TELCON3 Plans	
TELCON3K Kit/Plans	

TELCON30 Ready to Use. it In BEEPER ALERT

\$10.00

PHASOR BLAST WAVE PISTOL

130 db of Directional Sonic Shock Waves Energy Handheld and Battery Operated

ATTENTION!

Battery Powered Mini Sized Modules for research in: HOVERCRAFT, ION GUNS FORCE FIELDS, SHOCKERS etc.



HIGH VOLTAGE EXPERIMENTERS

MINIMAX4 4KV@10ma....



Demonstrates / Weapons Potential! ..\$99.50 IOG7K Kit/Plans.....

No.

0

GUN PROJECTS ENERGY

GRAVITY GENERAT monstrates a unique

phenomera a unique phenomera of electrical reactions that produce the effect of "anti-gravity". You build and levitate a small mock space ship from simple materials. Excellent scientific demonstration of a fascinating method of

levitation. Levitate an Object!

GRA1. Plans and Book.......\$20.00 GRA1K Pwr Sup Kit/Plans...\$99.50 GRA10 Assbied Pwr Sup...\$149.50

ELECTRONIC HYPNOSIS AND MIND CONTROL

Generates Highly Effective Audible and Visual Stimuli Audible and Visual Shmuli With Bio-Feedback That Can Induce Hypnotic as Well as ALPHA Relaxed States of the Mind. Place Subjects " Under" Your Control, Enhances Hidden PSYCHIC Ability in Many People!

MIND Plans..... MIND2K Kit and Plans..... MIND20 Assembled....

\$15.00

3

49.50 TELEPHONE TAPING SYSTEN

EXTENDED X4 PLAY

Topes Phone Conversation 20 Mags Input ZI Check Low

TAP30X Ready to Use......

OBJECT ELECTRIFIER

Hand Shock Balls, Wonds. Electrify Objects. Great Pay SHK1K Kit of Pwr Module \$19.50

CAUTION

ATTENTION!! RAILGUN EXPERIMENTE

HIGH ENERGY PULSER EXPERIMENTORS AND RESEARCHERS

RAIL GUN, COIL GUN, EXPLODING WATER, ANTIGRAVITY, MASS WARPING, LEVITATION, PLASMA PROPULSION, LATTICE SNAPPING, EMP etc.

 Lossless Energy Charging
 Programmable Voltage to 2 KV
 and Energy Control to 3 KJ
 Triggered Spark Switch [IKJ] Universal 12 VDC or 115 VAC

7.5 X 7.5 X 7" Light weight

 HEP3 Plans High Energy Pulser/Ignitor.
 \$15.00

 HEP3K Kit/Plans (Minus Energy Storage)
 \$199.50

 HEP30 Assembled (Minus Energy Storage)
 \$299.50

 HEPCAP 800 Joules Energy Storage....



\$15.00 \$199.50

INFORMATION

ECG10 With STUN 100 \$249.50


STUNGUNS SOLD SEPERATELY \$TUN200 200KV StunGun....\$49.50

UNLIMITED DEPT PE 1097 BOX 716 AMHERST, N.H. 03031

" Line 1-800-221-1705 24 Hr Toll FREE "Orders Only Fax Your Order to 1-603-672-5406 9 to 5 pm EST Information Line 1-603-673-4730 See Our Web Site at http://www.amazing1.com We Accept MC, VISA, Cash, MO, Checks. Please add \$5.00 Shipping. COD Orders Add Additional \$4.75. REQUEST A FREE CATALOGII

New and Pre-Owned Test Equipment





Model OS-9100P --- \$899.00 Full 100 MHz Bandwidth!

- Dual-Channel, High Sensitivity
- TV Synchronization Trigger
- · Calibrated Delayed Sweep
- · Includes Two Probes, 2 Year Warranty

Pre-Owned Oscilloscope Specials

Tektronix 2215 60 MHz \$549.00 Tektronix 465 100 MHz \$579.00 \$729.00 \$829.00 Tektronix 465B 100 MHz Tektronix 475 200 MHz 250 MHz **Tektronix 475A** \$929.00 Tektronix 2465 300 MHz \$2,499.00

- Professionally Refurbished
- Aligned & Calibrated to Original Specifications
- The Industry Standard of Oscilloscopes
- 6 Month Warranty The Longest Available!

JAN BK PRECISION Model 4040 \$499.00 20 MHz Sweep/Function Generator

FREE SHIPPING!

See us on the Web! www.fotronic.com

LOWEST PRICES EVER!

NEW FLUKE MULTIMETERS & TEKTRONIX OSCILLOSCOPES The Industry Standard in Multimeters

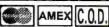
> Fluke Model 87 \$285.00 !!!

We Buy Surplus **Test Equipment**

A FOTRONIC CORPORATION COMPANY

P.O. BOX 708 Medford, MA 02155 (617) 665-1400 • FAX (617) 665-0780

email: afoti@fotronic.com



1-800-996-3837 **TOLL FREE 1-800-99-METER**

LEADE

For Professionals Who **Know The Difference**

- Oscilloscopes
- Video Sync/Test Generators
- Waveform Monitors/Vectorscopes
- EFP/ENG Instruments
- RF Signal Level Meters
- Audio Generators & Meters
- Frequency Counters
- Meters & Bridges
- Power Supplies
- Function Generators
- RF Generators





Call, fax or email for your free test and measurement instrument catalog today! 800-638-2020 * Fax 800-545-0058 Email: SMPRODINTL@aol.com

Test Instruments, Equipment, Tools & Supplies For Electronic Production, Maintenance & Service 8931 Brookville Road, Silver Spring, MD, 20910 * 800-638-2020 * Fax 800-545-0058





LARGE VARIETY SAME DAY SHIPPING

Over 6,000 new items

SHIP UP TO 53.95 UPS 2nd Day Air Plus handling & C.O.D. charge if it applies

Audio/Video Service Parts
Audio/Video Accessories
Professional Audio
Security Products
Connectors
Technician Aids
Chemicals
Test Equipments
Soldering Equipment
Automotive Products

Automotive Installation Kits









» ثنيودلوه

4225 NW 72ND AVE. MIAMI, FLORIDA 33166 TEL: (305) 716-1016 ----- FAX: (305) 594-6588 TO ORDER A CATALOG CALL "258"


1-800-325-2264

77











Cable TV Outlet







Get the Clearest Coverage of Sports, Movies, News, **Main Events and Adult!**

- -Unbeatable Wholesale Pricing--Converters/Descramblers--Filters and Accessories-
- -Premium Channel Coverage--Full Satisfaction Guaranteed-

VIDEO

Open M-F 9a to 5p (CT) 1-800-249-3025

Visa, MC & C.O.D.'s Welcome

ADVANTECH EETOOLS NEEDHAMS DATA VO ICE TECHNOLOGY HILO SYSTEM GENERAL CHROMA MODULAR CIRCUIT TECHNOLOGY XELTEK



EMP-20 MEGAMAX MEGAMAX4 SIMM/SIP TESTER EMUPA

CALL ADVANTECH LABTOOL 599 EETOOLS SIMMAX 629 ICE TECH MICROLV 650 FETOOLS ALLMAY + 409 EETOOLS MEGAMAX 509 EETOOLS MEGAMAX4 369 XELTEK SUPERPRO II 409 XELTEK SUPERPRO II P 249 XELTEX SUPERPRO I 165 XELTEK ROMMASTER II 479 MOD-MCT-EMUPA 739 STAG ORBIT-32

795 CHROMA SIMM/SIP 359 MOD-MCT-EMUPA/R 279 MOD-MCT-EMUP/R 49 EPROM 1G TO 512K 69 EPROM 1G TO 1MEG 99 EPROM 4G TO IMEG 199 EPROM 16G TO 1 MEG

89 EPROM 1G TO 8MEG 129 EPROM 4G TO 8MEG 250 EPROM 8G TO 8MEG

General Device Instruments

Sales 916-393-1655 Fax 916-393-4949 BBS 983-1234

Web www.generaldevice.com E-Mail icdevice@best.com

SURVEILLANCE HIDDEN CAMERAS FROM MANUFACTURER-BEST PRICE IN THE MARKET



Ultra misioture hidden comera, in dome, smolte or motio detector w/ mic. B/W or Color. W/de view angle. Low light sensitivity + super sharp images, plus video and audio or put. From \$159,00. Also 1/3" BAW board Cameras w/mic only \$99.00 USD. Wireless hidden cornera, start at only \$249.00 USD. Plus \$5.95 for S/H, Whole/Retail Welcon COD, Check, Money Orde

BOLIDE INTERNATIONAL CORPORATION PH: (800) 355-0895 or (818) 575-8178 9660 Flair Drive #318, El Monte, CA 91731

Cable TV Converters

Save \$100

Dealers Welcome

30 Day Money Back

Call Us Last!

We will beat any advertised price

2 Pc. Combo \$95.99 Minimum 10 Lot

1-800-842-9670 T.C.V.

7 SECOND IC REMOVER

Remove 100's of good IC's per hour Won't damage IC's or circuit boards



8 Desoldering Tools (Remove 6 thru 40 pin IC's) 10 Desoldering Tools (Remove 6 thru 64 pin IC's)

\$ 89.95 \$114.95

FRANKS ELECTRONICS

P. O. BOX 357 - GLEN, MISS. 38846 Orders By Mail Only. No COD's.

68HC11 Modules for Solderless Breadboards

miniature 2.0" by 2.8" module

plugs vertically into solderless readboard for easy development

BOOT/RUN switch for easy rogramming via PC serial port

all I/O lines on dual row connector mplete modular prototyping system! Expansion accessories available!



Epparsion accessories available!

For Just U574.95, our Starter Package (ADIISP) provides everything you need to get going fast! Now you can harness the power
of the popular 68HC11 in your projects! Includes ADAPT-11 with
SBIICBIEZ_providing 2K EPFROM (ex-programmable), 8 channel
8-bit Analog: 10-Digital Converter (ADC), hardware timers, countres, interrupts. Serial Peripheral Interface (SPJ), Serial Communications Interface (SCI), & more! On-board RS-232 interface (sable
included). Swith regulator, 8MHz crystal, reset circuit, and convenient program/run switch. Comes with non-cotomercial versions of
'IICTI Assembler: BASIC, & C, as well as Inandy utilities & example code. Includes Motorola 68HC11 Pocket Programming Reference Guide and manual with schemais. All you need is a PC to
write & program your software, a Dr. power supply, and a soldertess breadboard (or protoboard) to bally gour application circuits less breadboard (or protoboard) to beild your application circuits on (or use our modular accessories).

TECHNOLOGICAL ARTS

309 Aragona Blvd., Suite 102, Box 418, Va. Beach, VA 23462 1644 Bayview Avenue, Box 1704, Toronto, ON M4G 3C2 voice/fax:[416] 963-8996 www.interlog.com/~techart

Slot Machines \$ 449 00



Free Shipping Slot Machine Demo Video \$ 5.99 40 - Minutes

33" High 20" Wide 14" Deep Brochure \$ 1.00

Magic Box Test Chips



Buzz **Notch Filters**

Video Media www.nutnet.com P.O. Box 93/6025 Margate, Fl. 33093 VISA

(954)-752-9202

DMM-10 (\$19.95) 31/2 digit, DC/AC V, Ω, hFE, diode, signal output(+3V,-0.5Vsq.,50%duty) DMM-17B (\$39.95): 31/4 digit, DC/ACV, contin., DC/ACA, Ω, Capacitance,hFE, diode, Freq DMM-20 (\$74.95): AC/DC (V, A), Freq, cont., Capac, Induct., Ω, hFE, diode, duty cycle

DMM-22 (\$89.95): 4000counts, bar graph, Freq, AC/DC(V,A), Ω, Capacitance, diode, contin DMM-23T (\$99.95): 41/2 digit, high resol. (10uV, 10nA, 10mΩ), hFE, diode, contin., true rms DMM-89S (\$179.00): true rms, AC/DC (V,A), Q,


bar graph, freq, capac., dBm, logic, diode DMM-113 (\$24.95): Pocket Size, DC/ACV, Ω, diode, Continuity beeper

DMM-120 (\$24.95): economy type, DCV,ACV. DCA O.hFE diode

DMM-122 (\$59.95): DC/AC(V,A), Ω, hFE, diode capacitance, freq, logic, continuity

DMM-123 (\$44.95): DMM + capacitance, DC/AC(V,A), Ω, hFE, diode, continuity DMM-124 (\$69.95); Electrical+Temp,DC/ACV,

, capacitance, freq, 3 phase, diode, contin. DMM-125C (\$54.95); Autorange + bar graph, DC/ACV, Cep,Ω, diode, continuity beeper



LCR METER

CAP-15 (\$49.95): 3½ digit, 0.1pF-20mF, 9 Ranges, 0.1pF resolution zero adjustment.

LCR-195 (\$89.95): 1uH-200H (induct.), 0.1pF-200uF(Capac.), 0.01Ω-20M Ω(resistance)

LCR-814 (\$189.95): 0.1uH-200H, 0.1 pF-20 mF, $0.1 \Omega-20 M\Omega$, Q Factor, dissipation, zero adjust

LCR-131D (\$229.95): autorange, 0.1uH-10kH, 0.1pF-10mF, 1mΩ-10MΩ, Q Factor, serial/parallel, 120Hz/1kHz testing mode

FLUKE DMM

Scope Meter

92B \$1.399

96B \$1.699

99R \$1.999

105B \$2,499

263F. \$469

867E \$659

0 1

HandHeld

78-II \$ 75.95

71.II \$ 97.95

75-II \$129.00

76-II \$175.00

77-II . \$155.00

79/29-II \$175.00

\$ 84.95

12

FREQ. COUNTER

FC-1200 (8129.95): 1.25GHz Handheld, 8 digits display, 10ppm accurary, sensitivity 5mV (130-350MHz), 30mV (440MHz), 22m (800MHz), batteries or 9V adapter.

FC-2506 (\$179.95): 2.5GHz Handheld, 8 digits display, 4ppm accurary, sensitivity <50mV, batteries or 9V adapter.

FC-5279A (\$149.95) 1.2 Ghz bench type, 8 digit, 10 ppm, 35mV sensitivity, 10Vp-p max. input, power by 9V adapter.

C-5700 (\$329.95) 1.3GHz bench type, 8 digit, 1 ppm accuracy, 20mV sensitivity, period 0.lus to 100ms. Ideal for test & repair of audio instrument

SPECIALTY

Sound meter \$169.95 . Watt Meter \$129.95

High Voltgae Probe

pH Meter \$79.95

Light Meter \$80-\$90

Light Adapter \$49.95

Anemometer \$179.95

Anemometer adapter

(And More) \$89.95

\$59.95

EMF Tester \$69.95

Thermometer

Conductivity \$169.95

Humid/Temp meter

Press meter \$299.95

Electr. scale \$89.95

\$69,95-\$89.95

\$169.95



JUST THE R

OCCO.

(0) 1. 0)

■ 0 ¢ •

Dual Trace, Component Test, 6" CRT, X-Y Operation, TV Sync, CH2 Output, Graticule Illum, 2 Probes(x1;x10)

- PS-200 20 MHz Dual Trace \$339.95 PS-205 20 MHz Duai w/ Delay Sweep \$429.95 \$494.95 PS-400 40 MHz Dual Trace PS-405 40 MHz Dual w/ Delay Sweep \$569.95
- PS-605 60 MHz Dual w/ Delay Sweep \$769.95 PS-1000 100MHz Dual Trace

DS-303 30MHz Digital, 20 Samples/sec \$849.95
 DS-303P RS-232 interface, 30Mhz \$1,049.95

HP-9060 (60MHz) \$15, HP-9150 (150MHz) \$22, HP-9250 (250MHz)\$29, HP-9258 (250MHz,100:1)\$39



AUDIO/RF/FUNCT. GENERATOR

RF Generator
• SG-4160 (\$124.95) 100kHz-150MHz sinewaves in 8 ranges, 100mV at 35MHz

• SG-4162 (\$229.95); Generate same signal as SG-4160, but with int. counter (150MHz). Audio Gene

• AG-2601 (\$124.95)10Hz-1MHz, 0-8Vpp sine, 0-10Vpp squarewave • AG-2603 (\$229.95): Same as AG-2601, but

with additional counter and digital display.

Function Consent • FG-2100A(\$169.95).2Hz-2MHz,5mV-20Vpp

• FG-2102AD (\$229.95) same as FG-2100A, but with int. counter and TTL, CMOS output. • FG-2103 (\$329.95) Sweep 0.5Hz-5MHz, linear/log, VCG, GCV, and int. counter



OSCILLOSCOPE

Single Output DC Power Supplies

- · Short Circuit and overload protected · Constant current, constant voltage mode
- . 0.02%+2mV line regulation; 0.02%+2mV load regulate
- Analog Meters Display

PS-303 (\$159.00) 30V/3A PS-305 (\$219.95) 30V/5A PS-8110 (\$289.95) 60V/5A PS-8112 (\$399.95) 60V/5A

PS-1610 (\$289.00) 16V/10A PS-8107 (\$399.95) 30V/10A Digital Voltage, Analog Current PS-8200 (\$179.95) 30V/3A PS-8201 (\$239.95) 30V/5A

Digital Volt & Current Display PS-8300 (\$199.95) 30V/3A

Dual Tracking

- · Short Circuit & overload protected
- Constant current & constant mode

Independent or Tracking Dual Tracking (Analog V & I Displays) PS-303D (\$314.95) 30V/3A/30V/3A PS-305D (\$399.95) 30V/5A/30V/5A PS-8108 (\$549.95) 60V/3A/60V/3A PS-8109 (\$699.95) 60V/5A/60V/5A

Triple Output

• One fixed 5VDC, 3 Amp output · Parallel to double current output (PS-8102 & PS-8103 only)

Triple Output (Analog displays) PS-8102 (\$399.95) 30V/3A/30V/3A PS-8103 (\$489.95) 30V/5A/30V/5A

Digital Displays PS-8202 (\$499.95) 30V/3A/30V/3A PS-8203 (\$549.95) 30V/5A/30V/5A



Test & Measuring Instrument

ISO 9002 Cert. #934163 (2 Years Warranty)

OSCILLOSCOPE

OS-622B \$399.95 OS-653 8699.95

DC POWER SUPPLIES Triple Output Single Output

Programmable

FUNCTION GENERATOR

BENCHTOP $\mathbf{D}\mathbf{M}\mathbf{M}$



- · Dual CH / Delay sweep
- · ALT trigger, trigger lock · 1mV/div sen., delay line
- · Zaxis input,CH1 output
- Hold off, TV svn.
- 2 probes (x1, x10)
- Dual CH/X-Y operation 1 mV/div sensitivity Z-axis input CH1 output TV syn., trigger level
- lock • 2 probes (x1, x10)

Programmable Electronic Load (PEL-308)

(Patent No. 81011/81324)

OS-365 (\$209.95) - 5 MHz One Channel OS-310 (\$324.95) - 10 MHz One channel

Operating Rating: voltage 3-60V, current 6mA-60A,

power 300W, temp 0-40C(operate)/-10-70C (store)

Operation mode: constant voltage, current, resistance

Transient Gen. Frequency 1Hz-1kHz; duty 10-90%

High Resolution: 20mV, 0.2mA, 0.3mΩ

Self-Test and Software Calibration

Over voltage, over current, over power protection



- · 2 variable out 0-30V,0-3A
- One fixed 5V,3A output · Auto track, serial, parallel
- Const. volt, current mode 4 analog or 2 digital display
- PC-3030 (\$499.95) PC-3030D (\$549.95)

* NEW * \$1409.95

- Const voltage, current mod
- Voltage regulation <0.01% Current regulation < 0.2%
- PS: 2 analog or 1 digital dis PR: 2 analog or 2 digital dis Analog Meters Display
- PS-1830 (\$209.95) 18V/3A PS-1850 (\$219.95) 18V/5A PS-3030 (\$224.95) 30V/3A
- PS-6010 (\$209.95)60V/10A PR-3060 (\$314.95)30V/6A PR-6030 (\$314.95)60V/3A
- Digital Meters Display PS-1830D(\$219.95)18V/3A PS-1850D(\$244.95)18V/5A PS-3030D(\$254.95)30V/3A



- High stability, low drift One fixed 5V,3A output
- 100point program(PPS ser) 50point program(PPT ser.)
- Auto serial/parall (PPT ser) Auto track (PPT series). IEEE-488.2 and SCPI compatible command set
- PPS-1860G (\$1,099.95) PPS-3635G (\$1,099.95)
- PPT-1830G (\$1,399.95) PPT-3615G (\$1,399.95)



FG-830 (\$1,499.95) 30MHz Synthesized Function Gen. • Output: sine, tri., square, sync out, arb. waveform



- FG-8015G(\$189.95)Sweep 0.02Hz-2Mhz,no counter Sine/Squ/Tri/pulse/Ramp
- FG-8016G (\$239.95) 0.02Hz-2MHz w/ counter Pulse, function generator
- FG-8017G(\$249.95)Swee 0.02Hz-2Mhz, FM mod. FG-8019 (\$399.95) Sweep • 0.02Hz-2MHz w/counter INT/EXT AM/FM mod
- 0.02Hz-2MHz w/counter FG-8050 (\$499.95) Sweep 0.05Hz-5MHz w/counter INT/EXT AM/FM mod

FG-8819 (\$209.95)

• 20mHz Freq. resolution Linear/log sweep
 Arbitrary modulation
 RS232; IEEE-488(option)



- DM-8034(\$179.95) 31/4 det · AC/DV(VA).C.Q.diode · 1000V, 20A, 0.5% accu.
- DM-8040(\$339.95) 31/2 dgt · ACV to 50kHz, true rms
- DM-8055(\$649.95) 51/2 dgt 0.006% basic accuracy luV,lmΩ,lnA resolution
- dBm,auto,REL, min/max DM-8055G(\$889.95)GPIB Same funct, as DM-8055 Frequency Counters

FC-8131 (\$469.95)1.3GHz

FC-8270 (\$629.95)2.7GHz







PR-6030D(\$399.95)60V/3A TEL: (800)526-ALFA(2532)/(609)897-1135 FAX: 609-897-0206 Email: alfa0168@aol.com

Call/Vrite/Fax/Email for FREE CATALOG Visa, MC, AMEX, COD, PO Accepted. OEM Welcome 1 Year Warranty (2 Years for Instek)

Popular Electronics, May 1998

USE POPULAR ELECTRONICS

READ BY BUYERS OF ELECTRONIC EQUIPMENT ACCESSORIES AND PARTS

INSTRUCTIONS FOR PLACING YOUR AD!

HOW TO WRITE YOUR AD

TYPE or PRINT your classified ad copy CLEARLY (not in all capitals) using the form below. If you wish to place more than one ad, use a separate sheet for each additional one (a photo copy of this form will work as well). Place a category number in the space at the top of the order form (special categories are available). If you do not specify a category, we will place your ad under miscellaneous or whatever section we deem most appropriate.

We cannot bill for classified ads. PAYMENT IN FULL MUST ACCOMPANY YOUR ORDER. We do permit repeat ads or multiple ads in the same issue, but, in all cases, full payment must accompany your order.

WHAT WE DO

The first word and company name of each ad are set in bold caps at no extra charge. No special positioning, centering, dots, extra space, etc. can be accommodated.

RATES

Our classified ad rate is \$1.75 per word. Minimum charge is \$26.25 per ad per insertion (15 words). Any words that you want set in bold are each .40 extra. Indicate bold words by underlining. Words normally written in all caps and accepted abbreviations are not charged anything additional. State abbreviations must be post office 2-letter abbreviations. A phone number is one word.

If you use a Box number you must include your permanent address and phone number for our files. ADS SUBMITTED WITHOUT THIS INFORMATION WILL NOT BE ACCEPTED.

For firms or individuals offering Commercial products or Services. Minimum 15 Words. 5% discount for same ad in 6 issues within one year; 10% discount for same ad in 12 issues. Sorry, no discounts on credit-card orders. Boldface (not available as all caps), add .40 per word additional. Entire ad in boldface, add 20%. Tint screen behind entire ad, add 25%. Tint screen plus all boldface ad, add 45%. Expanded type ad, add \$2.25 per word.

General Information: A copy of your ad must be in our hands by the 13th of the fourth month preceding the date of issue (i.e. Sept issue copy must be received by May 13th). When normal closing date falls on Saturday, Sunday or Holiday, issue closes on preceding work day. Send for the classified brochure.

DEADLINES

Ads not received by our closing date will run in the next issue. For example, ads received by November 13 will appear in the March issue that is on sale January 17. POPULAR ELECTRONICS is published monthly. No cancellations permitted after the closing date. No copy changes can be made after we have typeset your ad. NO REFUNDS, advertising credit only. No phone orders.

710 - Telephone

720 - Test Equipment

CONTENT

All classified advertising in POPULAR ELECTRONICS is limited to electronics items only. All ads are subject to the publishers approval. WE RESERVE THE RIGHT TO REJECT OR EDIT ALL ADS.

AD RATES: \$1.75 per word Minimum \$26.25

Send you ad payments to:

100 - Antique Electronics

130 - Audio-Video Lasers

190 - Cable TV

210 - CB-Scanners

160 - Business Opportunities

POPULAR ELECTRONICS 500 Bi-County Blvd, Farmingdale, NY 11735-3931

CATEGORIES 270 - Computer Equipment Wanted 300 - Computer Hardware 330 - Computer Software 450 - Ham Gear Wanted 480 - Miscellaneous Electronics For Sale 510 - Miscellaneous Electronics Wanted 630 - Repairs-Services 660 - Satellite Equipment 690 - Security

360 – Computer Software 310 – Miscellaneous Electronics Wanter 340 – Education 340 – FAX 570 – Plans-Kits-Schematics

CLASSIFIED AD COPY ORDER FORM

Place this ad	l in Category #_		Spe	cial Category \$20.00 A	dditional		
I - \$26.25	2 - \$26.25	3 - \$26.25	4 - \$26.25	29 - \$50.75	30 - \$52.50	31 - \$ 54.25	32 - \$56.00
5 - \$26.25	6 - \$26.25	7 - \$26.25	8 - \$26.25	33 - \$57.75	34 - \$59.50	35 - \$61.25	36 - \$63.00
9 - \$26.25	10 - \$26.25	11 - \$26.25	12 - \$ 26.25	37 - \$64.75	38 - \$66.50	39 - \$68.25	40- \$70.00
13 - \$26.25	14 - \$26.25	15 - \$26.25	16 - \$28.00	Tota	al words	\$1.75 per v	word = \$
17 - \$29.75	18 - \$31.50	19 - \$ 33.25	20 - \$35.00	Во	ld Face	\$0.40 per v	vord = \$
21 - \$36.75	22 - \$38.50	23 - \$ 40.25	24 - \$42.00	Special I	Teading	\$20.00 :	= \$
25 - \$ 43.75	26 - \$45.50	27 - \$4 7.25	28 - \$49.00		Other	:	\$
Total classi	fied ad paymen	ıt \$	enclosed		TOTAL C	OST OF AD	\$
[] Check	[] Mastercard	[] Visa	[] Discover Card	I#		Expiration Date	/
			Sign	ature			
Name				DI			

_City State Zip _

Address



4 Way Speaker Switch

Control up to 4 pairs of speakers with this compact speaker selector switch. Features circuit protector, heavy duty rocker switches, spring loaded terminals, and silver plated switch connectors. Includes one pair of amplifier inputs. Load to amplifier is minimum 4 chms (with 8 ohm speakers) or 220 ohms with all speakers switched off. Net weight: 1 ib.



\$1500 #PO-309-030 \$22⁵⁰ FACH

"The Sound Bridge" FM Stereo Wireless Transmitter

The Sound Bridge is a mini FM wireless transmitter that can be used to broadcast stereo sound from any audio source like portable CD players, TVS, electronic games, CD-ROM, even computer soundcards, to your home stereo receiver! Adjustable from 89 to 95.5 MHz.

#PO-249-220

Peak Instrument

"The Woofer Tester"

Peak Instrument Co. proudly introduces "The Wooter Tester". Just ask any loudspeaker engineer, and they will tell that the only way to design enclosures of the correct size and tuning is to measure the Thiele-Small parameters for the actual drivers to be used. The reason? Manufacturers published specs can be off by as much as 50%! But until now measuring the parameters. now, measuring the parameters yourself required expensive test equipment and tedious calculations,

equipment and tedious calculations, or super expensive measurement systems (\$1,200 to \$20,000). The Woofer Tester changes all that. Finally, a cost effective, yet extremely accurate way to derive Thiele-Small parameters, in only minutes! The Woofer Tester is a combination hardware and software system that will run on any IBM compatible computer that has E6A or better graphics capability and an RS232 serial port. The Woofer Tester will generate the following parameters. Raw driver data: Fs, Qms, Qes, Qrs, Vas, BL, Re, Le, SPL W/1m, Mmd, Cm, and Rm. Sealed box data: Fsb and system Q. Vented box data: Fsb, ha, alpha, and Q loss. The Woofer Tester system includes hardware, test leads, serial cable, AC wall adaptor, detailed instructions, and software.

#PO-390-800\$249⁰⁰

900 MHz.Wireless Speaker System

900 MHz technology sends signal up to 180 ft., through walls, floors and ceilings.
 Ideal for use as rear surround speak-

ideal for use as rear surround speakers or for adding wireless sound to every room in the house!
Full range, bass reflex design with built-in high power, low distortion amplifier.
Weather resistant cabinet for outdoor use.
Selectable battery (six C size for each speaker) or AC operation, adaptor included. Built-in recharging circuitry for ni-cad batteries.
System includes: 900 MHz transmitter, wireless speaker pair, AG adaptors, and all cables necessary to hook up system.
Limited availability. Net weight 9 lbs.
Frequency response: 20-18KHz.

Weller Professional Irons



Weller'



Perfect for a variety of electronic soldering work, this top quality iron features a long life, double coated tip and a quick change, plug-in heater element. Lightweight handle includes a comfortable cushioned grip. Net weight: 1/2 lb.

\$38% \$3495 #PO-372-112 (35 Watt)

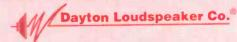
Home Theatre In-Floor Subwoofer

To fully appreciate the potential of movia soundtracks, a dual voice coil subwoofer is a must! Many film special effects are extremely demanding in the low frequency range and require a subwoofer that can duplicate explosions, earthquakes, even the footsteps of Tyrannosaurus Rex! This subwoofer fits the bill by featuring a 10' dual voice coil woofer for true stereo operation and high pass filters for your main speakers. The most unique feature of this subwoofer is the fact that it is designed to be mounted in between the floor joists in new and existing home constructions. Simply mount the in-floor sub to the joists and mount a heat register grill above opening in subwoofer front enclosure. The subwoofer is now totally out of view and ready to rumble! Includes detailed installation manual.

New and ready to furnish includes oberaned installation manual.

Specifications: 10' dual voice coll treated paper cone woofer with poly foam surround ◆Frequency response: 30-100 Hz ◆Nominal impedance: 8 ohms per coll ◆Power handling: 100 watts RMS channel/140 watts max ◆SPL: 89 dB 1W/1m ◆Dimensions: 27' D x 14-5/8' W x 9' H ◆Net weight: 29 lbs.

#PO-300-445 ...









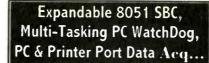


◆30 day money back guarantee ◆\$20.00 minimum order ◆We accept Mastercard, Visa, Discover, and company C.O.D. orders ◆24 hour shipping ◆Shipping charge = UPS chart rate + \$1,90 (\$5.00 minimum charge) ♦ hours \$8.00 am - \$1.00 pm ET, Monday - Friday ◆9:00 am - 5:00 pm Saturday. Mail order customers, please call for shipping estimate on orders ex-ceeding 5 lbs. ◆Foreign destination customers please send \$5.00 U.S. funds for catalog. ◆Quantity pricing available.

340 E. First St., Dayton, OH 45402-1257 Phone: 937-222-0173 ◆ Fax: 937-222-4644 E-Mail: sales@parts-express.com

May 1998, Popular Electronics





Remotely Downloadable, Expandable SBC starts at \$99. Stack on cards expand SBC to fit your needs. Use our I/O cards, our proto board or design your own cards. Projects up in no time!

- Atmel's 89C5X, 11.059MHz, 4.75" x 3.15" Load program via RS232 then run, its that simple!
- RS232 & RS485. Has 5 External Interrupts · Cards: A/D, D/A, DI/O, LCD/Keypad, Counter.
- FREE Assembler, Disassem, Simulator, Basic, C.

We also have...

- UNIQUE PC WATCHDOG.. monitors up to 4 programs, resets PC if any one fails. Only \$80.
- ♦ 8 chan A/D, 24 DI/O, counter for a PC \$65.
- PRINTER PORT, 8 channel 8 bit A/D, 8 TTL D/I, 8 D/O @ 35mA. \$87

Innovation West (626) 309-6085 Fax: 309-9972 inovwest@aol.com http://members.aol.com/Inovwest/



PCB TONER TRANSFER PAPER

PRINT-IRON-PEEL-ETCH No need to soak off transfer!

Brand new paper - based transfers with advanced coating for use with laser printers or photocopiers.



SIMPLE, QUICK & **INEXPENSIVE!** \$7.95 US / 10 Sheets

ROSS TECHNOLOGIES - BOX 26021 WINDSOR, ONT. CANADA N9A-7E9

Soak your laundry ... not your printed circuit boards!

®Smithy / 3-in-1 Lathe-Mill-Drill Benchtop machine shop starting at · Make your own parts and repairs Easy to use, free training Work metal, wood, or plastic

FREE Dept. PE, PO Box 1517 Ann Arbor, MI 48106-1517

Call 1-800-345-6342



Do You Repair Electronics?

Repair Databases for TV, VCR, Monitor, UL Audio, FCC, and more.

- Over 76,000 records
- Private user forums
- Live on-line chat rooms

RenairWorld.com



* ATTENTION CABLE VIEWERS *

CABLE VIEWERS. . . get back to your BASIC Cable Needs

Call 800-577-8775

For information regarding all of your BASIC cable needs.

- 5 GOOD REASONS TO BUY OUR FAR SUPERIOR PRODUCT
- * PRICE
- *** EFFICIENT SALES AND SERVICE**
- **WE SPECIALIZE IN 5, 10 LOT PRICING**
- * ALL FUNCTIONS (COMPATIBLE WITH ALL MAJOR BRANDS)
- * ANY SIZE ORDER FILLED WITH SAME DAY SHIPPING

We handle NEW equipment ONLY - Don't trust last year's OBSOLETE and UNSOLD stock! COMPETITIVE PRICING—DEALERS WELCOME

HOURS: Monday-Saturday 9-5 C.S.T.

It is not the intent of B.E.S.W. to defraud any pay television operator an we will not assist any Company or individual in doring the same

CORPORATION

P.O. Box 8180 Bartlett, IL 60103 800-577-8775

Sun Equipment Corporation

P. O. Box 97903, Raleigh, NC 27624 E-mail: sunequipco@ipass.net To request FREE CATALOG, please call, fax, write, or e-mail us

Quality Test Equipment for Cost-Minded People

LODESTAR Lodestar Electronics Corp. Since 1979

One Year Warranty. 15 Day Money Back Guarantee. 0EM WELCOME.

VISA. Mastercard School purchase order accepted. Bids accepted. SALES REP/DISTRIBUTORS/OEM WANTED. Discover, AmrExpr

1-800-870-1955 / (919)870-1955 Fax:(919)870-5720

DC POWER SUPPLY (CC/CV)

voltage, Constant Current & Voltage (CC/CV) are fully adjustable Regulation: <.01%+3mV (line); <.01%+3mV (load); <1mV ripple.



og Displays PS. 303 \$159.00. 30V/3A. PS-305 \$219.95, 30V/5A. PS-1610S \$289.00, 16V/10A PS. 2243 \$139.00, 12V/24V select, 3A. PS-2245 \$159.00, 12V/24V select, 5A. 8107 \$399.95, 30V/10A. 8110 \$289.95, 60V/3A. 8112 \$399.95, 60V/5A

Dially Voltmeter & Angles Ame 8200(8201) \$179.95(\$239.95), 30V/3A(5A) Digital Displays 8210/8300 \$199.95, 30 V/3A

8211/8301 \$259.95, 30V/5A. DUAL OUTPUTS Independent/Tracking Analog Displays 8108 \$549.95, 60 V/3A 8109 \$699.95, 60V/5A S-303D \$314.95, 30V/3A



PS. 305D \$199.95 30V/5A TRIPLE OUTPUTS, a fixed 5V/3A output, Independ/Tracking Digital Displays 8202(8203) \$499.95(\$549.95), cual 30V/3A(5A)dog Displays 8102(8103) \$399.95(\$489.95), cual 30V/3A(5A),

with Parallel (30V/6A) and Series (60V/3A) Mode operation NTSC/PAL TV COLOR BAR GEN.

CPG-1366A \$159.95, VHF NTSC: Freq: 45.75, 175.25, 187.25 MHz. RF Output: 10mV. Impedance: 75 Ohm; Video Output: BNC. 1V. CPG-1367A \$159.95, VHF PAL



SWR/RF/mW POWER METER



310 \$89.95, 1.8-150MHz, RFP 0-4W/20W/200W 3 ranges; SWR Measurement.; 1.0---, 4W minimum 320 \$89.95, 130-520MHz. Spec. 310.

330 \$119.95, 1.8-520MHz. Spec. see 310. SWR-3P \$26.95 1.7-150MHz, RF Power: 0.5-10W, 0.5W-100W.



SWR-2P \$22.95, 1.7-30MHz; RF Power: 0.5-10W mW RF Power Meter 340 \$219.00, 1.8-500MHz, RF 20mW/200mW/2W 3 ranges; Imped.: 50 Q; Accuracy: ±10% full scale; SWR <1.15; N-type connector; BNC type output

FM STEREO MODULATOR

AC-2011A \$549.00 RF SECTION: Carrier: 98MHz ±2MHz, Output: 10mV, imV & 0.1mV COMPOSITE SIGNALS: Pilot: 19KHz ±2Hz, 0.8Vrms



INT. MODULATION: 400KHz. 1KHz ±1%, 1Vrms, distortion < .5%;L-R Sept EXT. MODULATION: Freq.: 50Hz-15KHz L-R Separation: >45dB 100Hz-3KHz; >35dB 50Hz-15KHz

TOOLKITS - ELECTRONIC/PC

97.45 \$29.99 U.S. Patented, 45-pcs. Contents: IC inserter/extractor with securers & bows, 3-prong part retriever, #0 phillips screwdriver, 1/8" flat srewdriver, self-hold tweezers, metal tweezers, extra parts tube, soldering iron, solder, crimping tool, long-nose plier, cutting plier, zipper vinyl case. Bits include: Phillips: #0/#1/#2/#3; Flat: 1/8"/3/16"/1/4"/9/32"; PZ1/PZ2; T8/T9/T10/T15/T20/T25/ T27/T30/T40/T45; Hex: 5/64"/3/32"/1/8"/5/32"/3/16"; Sockets: 3/16" (5mm)/7/32" (5.5mm)/1/4" (6mm)/9/32" (7mm)/5/16" (8mm). 8G23 \$34.99 23-pcs Contents: IC inserter/extractor with securer & bows, 3-prong part retriever, 3/16"/1/4" nutdriver, 3/16"/1/8" slotbows, 3-pioig partieurer, #0/#1 phillips, reversible T10/T15 bits, re-versible #2 phillips/'/" slotted bits, tweezer, long-nose plier, cutter, 6" adj. wrench, soldering iron, solder, crimping tool, zipper case, manual Different packages available, call write e-mail/ax for detail.

STEREO/ALIGNMENT/SWEEMAR SCOPE

TEREO SCOPE OS-7505B \$369.00, 0-1)MHz/20mV LIGNMENT SCOPE OS-7001A \$369.00, 0-200KHz/1mV



SWEEMAR SM-6225B/C \$1999.95 Freq Range: (AM)490KHz, (FM)10-11.4MHz, Accuracy ± 0.1%; Marker (AM)455KHz, ±5KHz, ±10KHz, (FM)10.7MHz, ±7.5KHz, ±150KHz

RF SIGNAL GENERATOR



SG-4160B \$124.95, 100KHz-150MHz DM-4061 \$89.95 1.5-250MHz. up to 450MHz on 3rd harmonics in 6 ranges; AM modulation; Accuey: ±5%. RF Output: 100m Vrms to 35 MHz, Modulation: Int. 1KHz (AM) =30%; Fat 50Hz-20KHz, at least IV.... input Audio Output: 1KHz, 2V minimum.

SG-4162AD (with Freq. Counter) \$229.95, Spec. see SG-4160B. COUNTER SECTION: 10Hz-150MHz, Max. Input: s3V effective Gate Time: .1, 1sec. Input Sensitivity: 35mV, 10Hz-200MHz. Input Impedance: IMQ(HF), 50Q(VHF). Display: 7-digit LEDs

AM/FM STD SIGNAL GEN.

SG-4110A \$1799.00, Freq: 0.1-110MHz, Display: 6-digit LED; Resolution: I/OHz (0.1-34.999MHz); 1KHz (35MHz-110MHz). Accuracy. <=(5x105 ±1 count); Output: -19dBu-99dBu, 1dB steps. Impedance: 50Q VSWR 1.2; 100 preset frequency & store functions FC-5270 \$149.95

AUDIO GENERATOR



ranges; Output: sinewave 0-8V squ- FC-5700 \$299.95 10Hz-1.3GHz, 10-digit LEDs. Period measure. are 10V, P. Output Imped: 600 Ohm. Distortion: <0.05% 500Hz-50KHz, <0.5% 50KHz~500KHz. AG-2603AD \$229.95, with 6-digit

Int/Ext. Freq Counter, 10Hz~150MHz, utput Control: 0/-20/-40dB & Fine adjuster. Spec. see AG-2601A

FUNCTION GENERATOR



FG-2100A \$169.95, 0.2Hz-2MHz in 7 ranges; ane, square, triangle, pulse & Ramp; Output: 5mV -- 20V -- 1% distortion VCF: 0-10 V/freq. to 1000:1. FG-2102AD \$229.95 see FG-2100A; 4-digit counter display, TTL & CMOS outputs, 30ppm ±1 count accuracy

FG-2020B \$159.00 0.5Hz-500KHz, Sine, Square, Triangle. FG-2103 \$229.95, Digital sweep generator, 0.5Hz-5MHz in 7 ranges. Operating Mode: sweep, AM, gated burst, VCG. Accuracy: 5%-10%; Insert Loss: 3dB Freq. Counter: Int. 0.5Hz-5MHz; Ext. 5HZ-10MHz. Input/Output Imp.: 500; SO-239 plug FG-513 \$769.95, 13 MHz, Microprocessor embedded dgital sweep; Sine, Square, Triangle, Pulse, Ramp, TTL & DC; ±(.01%+1dgt).

Freq. Counser & TCXO: SHz-100MHz, 6.5 digits. x1/x20 attenuate

AC MILLIVOLT METER



MV-3100A \$159.95 wide band 5Hz-1MHz, 3 scales, mV, dB &dBm; 300 µV-100V in 12 ranges, 10 µV resolution; -70-40dB in 12 ranges 0dB=1Vrms,0dBm=0.755V); ±3% accuracy, Input impedance 10MQ; Noise <2%. MV-3201B \$309.95 dual channels, simultaneous measurement

OSCILLOSCOPES



OS-7305B \$249.00 DC-7MHz; 3° CRT; Horz: 25V/div; 10Hz-100KHz in 4 ranges; Vert: 10mV/div; Int. & Ext. Sync.; Input: 1MQ/35pF. OS-7010A \$299.95 10MHz, 5°CRT, Horz: 2V/div, Vert: 10mV~10V /div. OS-622G \$389.95 20MHz, 2 CH/X-Y

Alt trigger, trigger lock, hold OFF, TV syn., 8x10 div., 1mV/div., Herz: 2µs-5s/div, Vert: 1mV-5V/div. OS-653G \$699.95 50MHz, 2 CH/delay sweep, Alt trigger, TV syn. OS-6101G \$1499.95 100MHz, 4ch/8 traces, delay sweep, cursor eadout. 2 years warranty for OS-622G, OS-653G, & OS-6101G.

UHF ATTENUATORS

RT-8815L (50 Q) \$299.00 / RT-8817U (75 Q) \$299.00, 950MHz, 81dB 0.5W max : Steps: 1/2/3/5/10/20/20/20, 8 switches 085E-2 (50Q) \$399.00 / 087E-2 (75Q) \$399.00, 950MHz, 81dB, 0.5W max; Steps: 10dB+7.1dBx10, Electronic adjustment knob.

MICROPROCESSOR TRAINER



nt for school & individual who want to learn about ROM, RAM, I/O ports, programming, & run a RORR Microprocessor, An easy to understand stepby-step manual guides von to achieve your goal 56-key keyboard, LCD display, RS-232, UART

GRID DIP METER

6 bands; 6 plug-in coils, 2 transistor, and 1 diode. Modulation: = 2KHz Sinewave. Crastal Oscillator: 1-15MHz. Wave absorption meter. 9VDC battery



FREQUENCY COUNTER



FC-5250C \$119.95 10Hz-220MHz (HF)10Hz-20MHz, (VHF)10-200MHz. GateTime: .1, 1sec. Max. Input: 10Vp. Input Sensitivity: 35mV/10Hz-200MHz Input Imped: 1MQ(HF), 50Q(VHF). Display: 7-digit LEDs; 9V adapter (\$6)

SALES STATE

FC-5260A \$129.95 10Hz-600MHz. 7-digit LEDs 10Hz-1.2GHz, 8-digit LEDs FC-5600B \$229 95 AG-2601A \$124.95, 10Hz-1MHz in 5 10Hz-600MHz, 10-digit LEDs

SIGNAL TRACER/INJECTOR



SE-6100 \$134.95 (9VDC adapter, \$6.0) TRACER: Gain 60dB maximum. Attenuation: 0/20/40/60dB Input Imped: 100KQ; Meter: Vu 100µA Output Imped.: 6000; Speaker: 8 0. INJECTOR: "IKHZ Squarewave,

y variable 0 - 4.5V 9V battery/adaptor Ou put Level: Continu

LCR METERS

MIC-4070D \$179.95, Induct.: 0.1µ-200H, Capacit.: 0.1p-20mF, Resist.: 1mQ~20MQ, 2Q range, Dissipation factor measurement, Zero adjust; Surface mount device (SMD) test probe: LT-96 \$21.95

DIGITAL MULTIMETER



DMM-120 \$24.95, 31/4 digit, 600VDC, 2ADC 500VAC, 2MQ, hFE/diode/continuity test. DMM-123+Capacitance \$44.95, 3½ digit, 600VDC/600VAC, 10ADC/AC, 2GQ, 20µF, hFE/diode test, continuity beeper. DMM-124+Cap.+Temp.+Freq Cntr \$69.95, 3¼ dig, 600VDC/500VAC, -58~752° F, 2GQ, 20mF, 200KHz, 3\phi phase/diode/continuity test.

DMM-125 \$54.95, Autorange/Bargraph, 32MQ, 600VDC/AC, 10ADC/AC, diode/continuity test. MIC-35 \$59.95, Autorange, 31/2 digit LCD, 1000VDC/750VAC, 20MQ, 20ADC/AC,

diode/continuity check, data hold, free holster. MIC-39 \$129.95, Autorange/Bar Graph, True RMS, 3¼ digit, LCD, 48MQ, 40µF, 1000VDC/750VAC, 20ADC/AC, 600KHz freq. cntr, data hold, drop-prove, sleep mode, memory, read functions, holster

AUTO. CAPACITANCE METER

9mF, fully automatic. CM3300A \$139.00 10 ranges, 99.9pF ~ 99

Resolution: 0.1pF lowest, 0.1% full scale. Accuracy 0.5% of full scale ±1 digit to 99.9 µF, 1% of full scale ±1 digit to 99.9 µF. Display: 3 digit LED.

Unit: pF, nF, µF, mF, Overrange indicator

AUTO DISTORTION

Catego.

BM-3104A \$799.95 DISTORTION MEASURE Range: 0.01% to 30%, 0 1/0 3/1/3/10/30% 6 ranger A 39375; Freq: 400Hz±10%, 1KHz±10%(HPF). input: 3mV-100V; Ratio measure 20dB. Auto. Freq. Switching Ranges: Fundamental Freq. = (fo)±10%; Fund. Rejection: >-80dB at (fo)±5%, >-70dB at (fo)±10%

Harmonie Accuracy: ±0.5dB, 1.8(fo)-20KHz. EVEL MEASURE Range: 0 to 100V in .03/.1/.3/1/3/10/30/100V BGC-8088 \$699.00, learn. Treq Response: ±0.5dB/20-50kHz, ±1dB/20-100kHz. computer theory. Excelle- DM-3204 \$1,599.00 dual channels; Spec see DM-3104A

WOW-FLUTTER METER



Freq. Range: 3KHz±10% JIS/CCIR; 3.15KHz±10% DIN. Measuremi: 03/.1/.3/1/3% full scale. Accuracy. ±5% of full scall. WF-3105A \$799.95, digital display; Function: LIN/WOW/Flutter/WTD. Freq Counter: 10Hz-9.99MHz. Indication, CCIR/DIN/JIS.

Modern computing and standard surge suppressors...a recipe for disaster.

Almost all surge protection devices use MOV's (metal oxide varistors) as their active element. MOV's are sacrificial/wear/ limited life components. Surge suppressors based on this technology are doomed to failure. These surge "suppressors" also don't suppress a thing. They divert powerline surges equally to the ground and neutral wire. When you put current on the common ground wire of interconnected equipment some of that current will flow (through the inherent ground loops) to the data lines. This is a major cause of lock-ups and misoperations that plague today's computer environments. Another fact; all modern computers use switch mode power supplies. During surges the power supply capacitors must charge to the clamping level of the MOV before the MOV turns on. A recent study has shown that it takes a 3000A surge 15 microseconds (15,000 nanoseconds) to charge the typical capacitors of these power supplies to that level. The surge is virtually over before the MOV reacts. (See five things you probably don't know about your surge suppressor at www.fivethings.com.)

THE POINT: Standard surge suppressors allow too much current to hit the computer. Standard surge suppressors divert surge current to the ground wire and disrupt data transfer. Standard surge suppressors eventually fail without warning. Modern computers have logic voltage levels (the signals that transmit the data) and power supply voltages that are dramatically lower than that of their recent predecessors. Modern computers use integrated circuits with transistors of ever decreasing physical geometries. Modern computers are virtually always interconnected to other computers or peripheral equipment. The bottom line; modern computers are much more sensitive and susceptible to powerline anomalies.

INTRODUCING BRICK WALL SURGE FILTERS... The World's Best Surge Suppressor

Initially engineered for critical, non-fail industrial applications, this patented device protects indefinitely and sets a new standard for every measure of surge suppressor and powerline filtering performance.

A Brick Wall 1) Utilizes NO MOV'S or Any Other Sacrificial Components (a two pound inductor and nine capacitors are the heart of the unit) 2) Has No Joule Rating or Surge Current Limitations 3) HAS BEEN TESTED AND CER-TIFIED BY ULTOTHE MOST DEMANDING CLASSIFICATION OF A NEW GOVERNMENT SPECIFICA-TION; CLASS I, GRADE A. Which Means: UL PUT ONE THOUSAND 3000A, 6000V SURGES (this is the largest surge an interior environment can experience) THROUGH A UNIT (at 60 second intervals) AND DOCUMENTED NO FAILURE OR PERFORMANCE DEGRADATION OF ANY KIND WHATSOEVER..

i.e.: A Brick Wall Will Not Fail.

We know of no cord connected, MOV based surge protection device that has, or can pass this test.

A Brick Wall possesses UL's lowest Suppressed Voltage Rating (let-through voltage) of 330V. This is the lowest rating they will grant. In that test of one thousand 6000V, 3000A surges, UL NEVER SAW THE LET-THROUGH VOLTAGE EXCEED 290V. YOU CANNOT DO BETTER THANTHIS FOR A POINT-OF-USE SURGE PROTECTION DEVICE. Once again, we know of no other surge protection device that could come close to this performance level.

A Brick Wall is a current activated Series Mode device. Since it is not wired in parallel, nor voltage activated, it does not have to wait for the capacitors of the power supply to charge before it becomes effective. YOUR EQUIPMENT IS PROTECTED INSTANTANEOUSLY (and indefinitely).

These devices were engineered utilizing a current limiting/surge filtering technology. THEY DO NOT DIVERT ANY SURGE CURRENT TO THE GROUND WIRE. They Will Not Cause Your Computer System To LOCK-UP, CRASH OR MISOPERATE as a consequence of surge diversion. Your current surge "suppressor" will.

Powerline Filtering

In addition to all this, Brick Wall Surge FILTERS are the best AC powerline filters you can buy (that we have been able to find anyway). Industrial machinery, copiers, coffee makers, laser printers, fluorescent lights, refrigerators, etc., all cause powerline noise that can cause your computer to misoperate. A Brick Wall Surge Filter will make powerline noise related problems disappear.

You Can't Buy a Better Surge Protection/Powerline Filtering Device...Anywhere.




BRICK WALL DIV., PRICE WHEELER CORP. 1-800-528-0313

Fax: 1-800-528-6623 E-Mail: info@brickwall.com Web: www.brickwall.com

Visa - MC - AMEX

ASK ABOUT OUR NEW IN-LINE UPS/SERVER PROTECTOR





Available in Modular Form



It would mean the world to them.

Buy recycled.

If he weren't con he might never "Shrimp."

Over 12 million chil

Hunger that is stunti

are suffering for

We can help ti Simply by feed

Call Second I

America's food by at 1-800-532 antly hungry be called

n America

Recycling keeps working to protect their future when you buy products made from recycled materials. For a free brochure, write Buy Recycled, Environmental Defense Fund, 257 Park Avenue South, New York, NY 10010, or call 1-800-CALL-EDF.



- · Super tough, black polyethylene rotationally molded for maximum strength.
- 53 individual hand tools, 31 Series 99 interchange able screwdriver/nutdriver blades and handles, and two specialized screwdriver/nutdriver kits.
- Extra large (3-5/8") roller bearing wheels with wide base for maximum stability and easy transport over rough pavement or stairs.
- · Extra wide, comfortable extension handle is molded into case to prevent wear.
- Dimensions: 18" x 15" x 8" deep.
- Extension handle locks into place automatically when extended and retracted. Easy one-handed release.
- · Two spring loaded tote handles for convenience.
- "D" ring provided for Bunji cords to carry other cases on top.
- · 3-panel hinged tool pallet in lid plus additional pallet in bottom.
- · Extra large all new screen mesh literature/utility
- · Extra large storage space for additional equipment.



MODEL TOMB-100/STW Suggested Price \$1109.80 SUPER SPECIAL \$ 695.00!!!

8931 Brookville Rd * Silver Spring, MD, 20910 * 800-638-2020 * Fx 800-545-0058 Email: SMPRODINTL@aol.com

BEST DEALER PRICING!

CIRCLE 46 ON FREE INFORMATION CARD



The Pocket Programmer



\$129.95 The nortable programmer that uses the printer port of your PC instead of a internal card.

Easy to use software that programs E(E)prom, Flash & Dallas Ram. 27(C)/ 28(C)(F)/29(C)(F)/25 series from 16K to 8 Megabit with a 32 pin socket. Adapters available for MCU's 874X, 875X, Pic, 40-Pin X 16 & Serial Eprom's, PLCC, 5-Gang and Eprom Emulator to 32K X 8.

Same Name, Address & Phone # for 13 Years.... Isn't it Amazing ?

Intronics, Inc. Box 13723 / 612 Newton St. Edwardsville, KS 66113 Add \$4.75 COD Tel. (913) 422-2094 Add \$4.00 Shipping

Fax (913) 441-1623

Visa / Master Charge



2609 S. 156TH CIRCLE . ONA. 1A, NE 68130



electronics today! We have thousands of items ranging from unique, hard-to-find parts to standard production components. Call, write, or fax today to start your free subscription to the most unique catalog in the industry, filled with super values on surplus electronic and hobbyist type items. If you have a friend who would like to receive our catalog, send us their name and address and we will gladly forward them a complementary 100 page catalog.

Why pay more? Call today.



340 East First Street Fax Order Line Dayton, Ohio 45402 1-800-344-6324


Order Toll-Free 1-800-344-4465

May 1998, Popular Electronics

http://www.modernelectronics.com



stores Horizontal Sync Lines from



For Free Information Package and Pricing



Call 219-236-5776 www.south-bend.net/rcd



R.C. Distributing, PO Box 552, South Bend, IN 46624

Turn Your Multimedia PC into a Powerful Real-Time Audio Spectrum Analyzer

Features

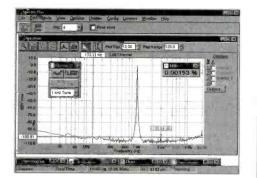
- 20 kHz real-time bandwith
- · Fast 32 bit executable
- · Dual channel analysis
- . High Resolution FFT
- Octave Analysis
- . THD, THD+N, SNR measurements
- Signal Generation
- Digital Filtering
- · Triggering, Decimation
- Transfer Functions, Coherence
- Dynamic Data Exchange (DDE)
- · Time Series, Spectrum Phase, Spectrogram and 3-D Surface plots
- · Real-Time Recording and Post-Processing modes

Applications

- Distortion Analysis
- Frequency Response Testing
- Vibration Measurements
- Acoustic Research

System Requirements

- · 486 CPU or greater
- . 8 MB RAM minimum
- Win. 95, NT, or Win. 3.1 + Win.32s
- · Mouse and Math coprocessor
- . 16 bit sound card



Priced from \$299

(U.S. sales only - not for export/resale)

Professional Quality Sound Cards Available...Call

DOWNLOAD FREE 30 DAY TRIAL!

www.telebyte.com/pioneer

Pioneer Hill Software 24460 Mason Rd. N.W. Poulsbo, WA 98370

Spectra Plus 4.0

Sales: (360) 697-3472 Fax: (360) 697-7717

e-mail: pioneer@telebyte.com

Introducing Eagan Technical Services, Inc. Surface Mount Rework System

The Eagan Technical Services SMT Rework System and Procedures were developed to meet the needs of several high volume computer repair facilities and provide an efficient and economical method for removal and installation of Surface Mount devices. The system includes all tools, supplies, and materials required to perform nondestructive removal and installation of most package/types of surface mount components.



Eagan Technical Services, Inc. 1408 Northland Drive. Suite #304 Mendota Heights, MN 55120

Phone: 612.688.0098 Fax: 612.688.7829

Toll Free: 800.285.1873 Internet Address: www.eagantech.com

SMT Reflow Gun

- Reduction Nozzle
- Set of 3 Probes
- Set of 2 Tweezers
- Cleaning Sponge
- Illuminated Magnifier
- Water-Soluble Flux
- Organic Core Solder
- Flux Applicator
- Tool/Parts Box
- Instructional Video
- Practice PC Board
- Instruction Booklet

http://www.xtronics.com/kits.htm

Join the exciting and profitable world of factory automation via PLCs. First, buy the PLC Primer, a great intro to PLCs & ladder logic programing. It ships with student PLC software and a PLC manual for \$37.94. Next, get our PLC starter kit. It comes with an 8(+2 Pot)in 8 out Toshiba PLC.



\$11.95

\$25.95

cable, software (Win95 &3.1 w/o support) for \$295.00!!

Electronic Kits! See these and more on our WEB site!

Crystal radio

Function Gen w/FM

Function Generator

Pulse Generator

RF Sig Generator

FM Microphone

ultrasonic-sound

Xcelite 170M \$3.75

\$5.75 Glitter-Globe Buckminster Fuller \$28.00 sphere 64 LEDs EN12/92\$45.00 \$14.95 Deluxe IC Radio \$28.00 World Radio \$28.00 Train Sound Module \$3.80

\$6.95 IR Receiver or Xmitter \$3.90 Ultrasonic Translator -- Hear Assembled Metal

\$18.50 Detectors from \$18.50!!

Transtronics

FAX 785 841 0434

ph 785 841 3089

Free catalog

3209 W. 9th Street Lawrence, KS 66049
Minimum Order \$20.00 Shipping - up to 4 lb \$5.00 We ship over seas!



SURVEILLANCE

The Latest High Tech **Professional Electronic Devices**

Our latest catalog offers a HUGE selection of surveillance, countersurveillance/privacy devices: hidden video equipment, pinhole cameras \$14900, telephone

recording systems: 12-Hour \$13900 16-Hour \$19900 touch tone decoders, scanners,

bug/phone tap detectors, voice disguisers, telephone scramblers, locksmithing tools, and more.

Catalog \$5.00

SPY OUTLET

P.O. Box 337, Buffalo, NY 14226 (716) 695-8660/(716) 691-3476



Converters & Descramblers

Compatible with

Jerrold, Scientific Atlanta, Pioneer, Oak, & Hamlin

Equipment

BRAND NEW!

6-MONTH GUARANTEE

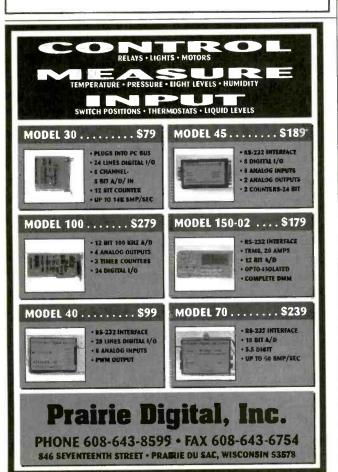
LOWEST PRICES

Volume Control & Parental Lockout Available

Greenleaf Electronics 1-800-742-2567

NO ILLINOIS SALES

It is not the intent of Greenleaf Electronics to defraud any pay television operator and we will not assist any company or individual in doing the same



The World's Largest Source for Home Automation



Help protect our nation's soil and water. Call for your free action packet.

800-SMART-HOME

Dealers/Resellers ask about our HASPRO Dealer Program 800-949-6255

1-800-THE-SOIL WE OWE IT TO OUR CHILDREN

United States Department of Agriculture Soil Conservation Service



SMART LUCK SOFTWARE LOTTERY SYSTEMS

Won 59 Lotto Jackpots Worth 97.4 Million Dollars!

The ONLY Systems with documented JACKPOT WINNERS!

OKS

LOTTO HOW TO WHEEL A FORTUNE

This 397 page book contains the world's most successful lottery wheeling systems including
ALL the systems used by Gail's biggest jackpot winners. Has 162 systems with specific win guarantees. Easy to use as A-B-C. \$24.00 (\$19.50 + \$4.50 S/H)

LOTTERY MASTER GUIDE

The most comprehensive book on lottery strategy ever written. A virtual library of indispen-sable lottery information – everything serious players need to know to win pick-5 and pick-6 Lottos, Identifies the winning patterns that produce winning numbers and tells how to spot the Hot Numbers of tomorrow...TODAY!! \$29.00 (\$24.50 + \$4.50 S/H)

ADVANTAGE PLUS™

Complete drawing results for all 64 pick 5, 6 and 7 Lotto games FREE • Over 50 scientific charts / reports to zero in on the winners

Automatic SMART PICKS selects best Lotto

is instantly • Test past accuracy with one key stroke . Detailed 88 page manual shows how to stroke • Detailed as page manual shows now to identify winning patterns • Use Advantage Plus and you'll trash all of your other lottery software • A \$295,00 value. Your introductory price for a limited time only: \$79.50 + \$3.00 S/H.

COMPUTER WHEELTM

Easy to use scientific systems that reduce the odds • Has 252 Lotto Wheeling Systems with specific win guarantees • Wheels up to 40 of your Lotto numbers • Optimizing feature makes best possible sums of your chosen numbers best possible sums of your chosen numbers * Tell how many times each number position is in the wheel * Saves up to 500 wheels for win checking * All flawless * Find one system that fails its win guarantee and you'll get DOUBLE your money back! \$39.50 + \$3.00 S/H

ADVANTAGE PLUS™and COMPUTER WHEEL™ 3.5" IBM/Comp unless you request 5.5"

Save \$20! Buy BOTH for only \$99.95 + \$3.00 S/H




1-800-945-4245



Dept RE-1, P.O. Box 1519 • White Plains, NY 10602-1519 FAX: 904-426-8705

Visit Our Web Site at: www.smartluck.com



OWI's "Next Generation" of affordable, rugged Robot Kits challenge the enthusiast to solder circuit boards and / or mechanically assemble.

FULL VIEW CABLE BOXES

WHOLESALE PRICES

30 Day Free Trial!

1 Year Guarantee!

VIDEO STABILIZERS-Removes video tape copy protection • TEST CHIPS, DEVICES, FILTERS AND ACCESSORIES

FREE BULLET BUSTER with cable box purchase (REG.\$9.95)
Anyone implying theft of service will be denied ossistance

N.S. INTERNATIONAL

Visit our homepage

@ http://www.owirobot.com

Each OWIKIT also incorporates the basic principles of robotic experiments, sensing and locomotion, guaranteeing an exciting, hands-on adventure of knowledge and fun!

But remember! OWI is the recognized founder and leader in Educational Robot Kits. ACCEPT NO IMITATIONS.





1160 Mahalo Place, Suite B Rancho Dominguez, CA 90220-5443 (310) 638-7970 Fax: (310) 638-8347





Order M - F: 8a.m. - 4p.m. PST

Whaddya Say To A Guy Who's Had The Same Job For 50 Years. Has Never Called In Sick Or Showed Up Late, Never Taken A Vacation Or A Holiday, Never Asked For A Raise Or Griped **About His Bonus** And. Believe It Or Not, Has No Plans For Retirement?



Thanks.

Remember - only you can prevent forest fires.







Draw with a laser beam! Animation, text, music & more! Includes galvos, mirrors, servo amp, demo software disk, analog and digital computer interface. Use an inexpensive pen pointer or high power gas laser.



Computerized Motors \$39*

Includes: 2 Stepper motors, 2 DC motors, computer interface, training manual. & demo software disk. Expandable! Up to 12 motors, up to 3 amps per phase.

Now with 4 Axis Linear Interpolation

* Add \$6 for shipping. Computer with parallel printer port & cable, assembly, power supply, & laser are required

FREE FLYER

Voice 510-582-6602

Fax 510-582-6603

SVS

1273 Industrial Pky. West Bldg. 460 PO. Box. 55125 Hayward CA 94545-0125

POPTRONIX® Awaiting your call! Online Edition http://www.poptronix.com



Electronic Training Videos



easily with UCANDO's computeranimated training videos. Students can learn at their own pace and professionals will find the UCANDO videos to be a valuable source of reference material. If these videos aren't the best learning tools you've ever seen, return them within 30 days for a

complete refund. These videos are being used by Tech-Schools, CET's, Military Branches, Ham Operators, Industries, and more, across the United States and around the world. Order today and see how UCANDO

"Changing The Way The World Learns Electronics."

All others ... \$44.95 each VCR Maintenance & Repair ... \$29.95 Intro to VCR Repair * Direct Current * Alternating Current * Semiconductors * Power Supplies * Amplifiers * Oscillators * Digital 1 Digital 2 * Digital 3 * Digital 4 * Digital 5 * Digital 6 * AM Radio * FM Radio Part 1 * FM Radio Part 2 * TV Part 1 * Intro to TV* * TV Part 2 *The Front End* * TV Part 3 *Audio* * Fiber Optics * Leser Technology *

SAVE!!! 6 videos for only \$240 or 12 videos for only \$450



1-800-678-6113

or mail check or money order to: **UCANDO Videos** P.O. Box 928 Greenville, OH 45331



FREE Shipping ... FREE Catalog


CIRCLE 136 ON FREE INFORMATION CARD

OSCILLOSCOPES

from \$169 !!!

ATC O-Scope uses printer port to turn PC-AT into Digital Storage Oscilloscope, Spectrum Analyzer, Freq. Counter, Logger, DVM. DC-500KHz





- · Print, log to disk, or export data
- Accepts standard scope probes
- Uses standard printer port
- Small and portable
- Works with laptops
- · Same day shipping Made in U.S.A.
- · Single channel units from \$169

Spectrum

Dual channel units from \$349

Options: - Probe sets

- Automotive probes
- · Battery packs
- Order yours today.

800 980 9806

MC/Visa/Amex

Allison Technology Corporation

8343 Carvel Houston TX 77036 USA PH: 713 777 0401 FAX: 713 777 4746 BBS: 713 777 4746

http://www.atcweb.com

waveform you want!



Starting at

Quantity 1

Money back guarantee

• Synthesized Signal Generator Clean sinewayes DC-20 MHz with .001% accuracy!

.1 Hz steps. DC Offset. RS232 remote control.

- Arbitrary Waveform Generator 40 Megasamples/Second. 32,768 points. 12 bit DAC
- Function Generator


Ramps, Triangles, Exponentials & more to 2 MHz!

Pulse Generator

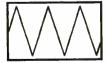
Digital waveforms with adjustable duty cycle




Int/Ext FM, PM, **BPSK. Burst**



Arbitrary Waveforms




Ramps, Triangles, **Exponentials**



Unlimited Possibilities!

Telulex Inc. model SG-100



DC to 20 MHz linear and log sweeps







Int/Ext AM, SSB,

Dualtone Gen.

Noise

Telulex Inc.

2455 Old Middlefield Way S Tel (415) 938-0240 http://www.Telulex.com

Mountain View, CA 94043

Fax (415) 938-0241


Email: sales@Telulex.com

May1998, Popular Electronics





ELECTRONIC COMPONENTS



Visit our web site! www.mouser.com

FREE catalog is available on the internet, CD-ROM, or in paper!

- 70.000+ Products 145 Suppliers
- · Same Day Shipping · No Minimum Order

800-992-9943

817-483-6828 Fax: 817-483-0931 catalog@mouser.com www.mouser.com

958 North Main St., Mansfield, TX 76063

CLASSIFIED

MISCELLANEOUS ELECTRONICS FOR SALE

PLANS-KITS-SCHEMATICS

FREE CATALOG: Cable Descramblers, Notch Filters, Wireless Microphones, Telephone Bugs, Plans, Products, Information, TINKERTRONICS PO Box 270786, Corpus Christi, TX 78427 Rodgersd@juno.com

AUDIO-VIDEO-LASERS

CABLE TV

CABLE TV descramblers. One piece units. Pio-neer 6310's, Scientific Atlanta 8580's, DPV7's and others. Lowest prices. Money back guarantee. Precision Electronics, Houston, TX (888) 691-

CONFUSED Descramblers. Will explain all your options, all makes and models. Wholesale and re-tail. Open 6 days a wk 9AM - 8 PM Est. Best tech support and friendly service. Toll free 1 (888) 238-0967 ROYAL ENGINEERING INC.

CABLE descramblers and converters. 10 lot decoders \$38.00 ea. 10 lot converters \$57.00 ea. Visa and Mastercard accepted. (304) 337-8027.

CABLE DESCRAMBLERS AND CONVERTERS SHOP NO MORE, BEST PRICES AND TECH SUPPORT. EXTREME ELECTRONICS 1-888-609-4910

Free Cable Descrambler Plans, For Details Write: Sierra Publishing, 909 E. Yorba Linda Blvd., Suite H-181, Dept PEQ, Placentia, CA 92870

Signal Eliminator can block severe TV interference or unwanted channels! Order by channel number - 0 thru 36 available. Only \$30.00 each plus \$4.00 S/H. Quantity discounts. Money Back Guarantee. Prepay, Visa or Mastercard. COD \$5.00 additional. Visit us on the web today at http://starcircuits.com/tvfilter. Star Circuits, PO Box 94917, Las Vegas, NV 89193. 1-800-433-6319

CABLE Descrambling, New secret manual. Build your own Descramblers for Cable and Subscription TV. Instructions, schematics for SSAVI, Gated Sync, Sinewave, some free methods \$12.95, \$2:00 postage. CABLETRONICS, Box 30502PE, Bethesda, MD 20824.

CABLE TV EQUIPMENT & ACCESSSORIES. Wholesalers Welcome! 30 Day Moneyback Guarantee! Free Catalog! PROFORMANCE ELECTRONICS, INC. 1-800-815-1512.

BIG SALE!! NOTCH FILTERS \$18.00, EXTERNAL ACTIVATORS and DESCRAMBLERS FROM \$99.00. Test chips from \$5.00. BULLET/ I.D. \$10.00. Name Brand Cable Descramblers from \$135.00. LET US BEAT YOUR BEST PRICE. 1-800-449-9189 ANYTIME, SE HABLE 1-800-449-9189 ANYTIME. SE HABLE **ESPANOLE**

CABLE "BULLET TERMINATOR/I.D. BLOCK-ER". Electronically shields yourself and your box. Free Hackers Guide included.LIFETIME GUAR-ANTEE. Wholesale prices. 1-800-820-9024.

CABLE DESCRAMBLER!! ANYONE CAN BUILD in SEVEN STEPS with RADIO SHACK PARTS. PLANS/KIT from \$5.00 PLUS FREE BONUS!! 1-800-818-9103

Descramble cable with simple circuit added to Radio Shack RF modulator and using VCR as tuner instruction \$10.00 TELCOM, Box 832 P-5 Brushly, LA 70719

36 Channel Jerrold JSX manual converters five for \$10.00. McCullough, Box 57 Salem, AR 72576. 1-870-895-2528

CABLE BOXES-ALL MODELS-ALL CHAN-NELS. Jerrold Impulse Dp, DPV & DPBB's, Pio-neer or Scientific Atlanta - Lowest Prices in U.S. -\$175.00 including remote, batteries and cable. Call for 10 lot pricing. Toll Free (888) 689-0779.

SATELLITE EQUIPMENT

VIDEOCYPHER II descrambling manual. Schematics, video and audio. Explains DES, EPROM, CloneMaster, Pay-per-view \$16.95, \$2.00 postage. Schematics for Videocypher Plus, \$20.00. Schematics for Videocypher 032, \$15.00. Collection of software to copy and alter EPROM codes, \$25.00. VCII Plus EPROM, binary and source code, \$30.00. CABLETRONICS, Box 30502PE, Bethesda, MD 20824.

DSS Hacking: How to construct and program smart cards, w/pic16C84, software. Complete DSS system schematics. \$16.95. CABLETRONICS, Box 30502PE, Bethesda, MD 20824.

FREE DSS Test Card Information package. Works on new system and turns on all channels including PPV, adult and sports channels. Write: SIGNAL SOLUTIONS, 2711 Buford Rd., Sulte 180, Rich mond, VA 23235.

SKYVISION! Your Satellite Home Entertainment Source. Best values: DBS and C/Ku-band equipment, including 4DTV. Most complete selection: Parts-Tools-Upgrades-Accessories! Free Discount Buyer's Guide. Call 800-543-3025. International 218-739-5231. www.skyvision.com.

DSS TEST CARD authorizes all channels for information. Call toll free 1-888-416-7296. Plus Free

BUSINESS OPPORTUNITIES

\$\$\$\$ Millions in Scrap Gold from old electronics. computers, circuit boards, jewelry, 24 hours: (603) 645-4767

ELECTRONIC ENTERPRISES, Home Based, Part/Full time. 250pg. Comprehensive Guidebook, Insider information, 24hr recording (800) 326-4560

Inventions/new products. ISC, America's leading invention firm, helps submit to companies. Patent Services. 1-800-288-IDEA

EASY WORKI EXCELLENT PAY! Assemble Products At Home. Call Toll Free 1-800-467-5566 EXT. 5730

ATTN: CONSUMER ELECTRONICS TECHNI-CIANS RentWay, Inc., America's leader in the rental/purchase industry is rapidly expanding nationwide and needs experienced audio/video re-pair technicians. Openings exist in IN, OH, NY, CO, MD, SC and several other eastern states. Our compensation package includes an attractive starting salary, 401K, company vehicle and a monthly bonus program. An ability to relocate is an advantage. For more information: Fax your resume to 814-836-5008 or E-mail us at Alevenson @rentway.com.

Satellite Television Pays! 18" minidish sales force needed. START VISION DIRECT: (800) 899-9707, 8am-10pm Pacific.

COMPUTER SOFTWARE

FREE!! IBM Shareware and CD-Rom Disk Catalog. MOM 'N' POP'S SOFT WARE, , E, Springhill, FL 34609. 1-352-688-9108, momn-MOM 'N' POP'S SOFTWARE, POB 15003-

EDUCATION

FIBER OPTIC EDUCATIONAL EXPERIMENTS KIT, Includes: tutorial w/experiments, 40ft. fiber assortment, +cutting tool. \$19.95+S/H 800-373-

SEIZED CARS:

SEIZED CARS FROM \$175. Porsches, Cadillacs, Chevys, BMW's, Corvettes. Also Jeeps, 4WD's your area. Toll free 1-800-218-9000 Ext. A-14087 for current listings.

GRAVITY THEORIES

Gravity Reversal Theory. A manuscript revealing reversal of gravity by altering the cause of gravity. \$19.95 U.S. Dollars to Schwab Inc., 11221 Manchester Rd., Suite 306, St. Louis, MO 63122

BY BEST

Rates: Write National, Box 5, Sarasota, FL 34230

EDUCATION

HIGH SCHOOL DIPLOMA Fast, Accredited, Member Christian Schools International. 1-800-470-4723.

FINANCIAL

CASH NOW FOR FUTURE PAYMENTSI We buy payments from Insurance Settlements, Annuities, and Casino Winnings. We also buy Owner Financed Mortgages. Call R&P Capital Resources at 1-800-338-5815, X500.

"LIVE LIKE A KING" Experience Financial Freedom!
Quickly and Easily Become Debt Free! Enjoy The
Benefits Of Wealth! Call 1-800-968-1732. www://
realnetnw.com/innovative/index.htm

SAVE HUNDREDS! TEN Major Corporations offer stock without typical brokerage fees! Information \$20.00. Paul's, 412 Bigwoods Circle, Belton, SC 29627.

TOP \$\$\$\$s FOR TD's, Contracts, Mortgage Notes:1-888-544-

MONEYMAKING OPPORTUNITIES

MAKE \$500 - \$8,000 Weeklyl Using the newspaper. Amazing 24 hr. info. 602-351-8667.

OF INTEREST TO ALL

YOU MUST BE DREAMING! Talk to exciting women! 24 hours a day. One on one. 1-900-255-0900, Ext 8551. \$3.99 per minute. Must be 18 years. Serv-U (619) 645-8434.

Plast sid™ Unique VERSATILE NEW PRODUCT. Hardens quickly to Strong, Durable Plastic You can Bond many Unlike Materials or Make New Plastic Parts. Special \$19.95. LEW WEST Co. Dept. PE. 9115 W. 73rd Ave. Arvada, CO 80005. Write or FAX: 303-456-9640 for details.

PSYCHIC & ASTROLOGY

BECOME PSYCHIC! Course detailing simple, straightforward techniques shows you how. Satisfaction guaranteed. Send \$24.95: MCR, PO Box 32455, Newark, NJ 07102.



ATTENTION CABLE VIEWERS Own Your Own Unit Today Cable TV Converters & Descramblers

Ali Makes / Ali Models

Call 1-800-577-8775

Technical Info: 847-584-2099

Debce is a Kit Builders Paradise



Call Debco today for your FREE copy of

The Electronic Experimenter's Journal

800 423 - 449

Debco Electronics 4025 Edwards Rd. Cincinnati, OH 45209



Ouality Microwave TV Systems
WHELESS CABLE - ITFS - MindS
ATV - INTERNATIONAL - S-BAND
Amplifiers - Antennas - Books - Components
Filters - Systems - Video Products
- RF Frequency 1990 - 2700 MHz
- Cable Ready - VHF - UHF Outputs
- SASE For 'FREE' Catalog or Send S1
PHILLIPS-TECH ELECTRONICS
- DRay 823 - SCOTTEGRIC AV 55323

PO Box 8533 * Scottsdale, AZ 85252

CM34.Chands 2268 Gein CATALOG / INFO 602-947-7700

Complete Grid \$265 CATALOG / INFO 602-947-7799 FIVE Year Warranty
FREE SHIPPING Visa • M/C • Amx • Disc • COD's • Qt, Pricing

CABLE TV CONVERTERS

Equipment & Accessories Wholesalers Welcome

Call C&D ELECTRONICS 1-888-615-5757 M-F 10a-6p



5 Axis Robotic Arm Kit \$195.00



Bulld your own functional Robotic Arm The kit comes complete with all hardware, base enclosure, structural components, 6 Hitec servos, enclosure, structural components, 6 Hitlec servos,
Minl SSC II servo controller, Quick Basic software and an
illustrated assembly manual. This robotic arm can be controlled
from any micro with a serial port! It makes an excellent addition to
a small mobile robot base. It is a great foundation for artificial
intelligence experiments and teaching motion control. Check out
our web site for more information and other robot kits.

3 Axis Version \$155.00 Mobile Version \$250.00

• Mobile Robots Book \$48.00

Quantity discounts available. \$7.50 Shipping & Handling for USA, call for international and quantity shipping charges. IL residents add 6.25% sales tax to total.

Many more robot kits, ask for our free catalog! Technical Service & Solutions 104 Partridge Road Pekin, IL 61554-1403 USA

VISA

Tel: 309-382-1816 Fax: 309-382-1254 www.lynxmotion.com ifrye@lynxmotion.com

Super Savings!!! Super Savings!!!



10 Watt Multimedia Speakers

Amplified speaker system features 10 watt max. power

output, 80Hz-20KHz frequency response, 0.5% THD, 40dB signal-to-noise, 2" x 4" full range speaker. Separate controls for volume and power. Includes cables and wall transformer. Size: 3-7/8" (D) x 3-1/2" (W) x 5-1/2" (H).

Retail Price: \$34.95

No. 220-0201......\$9.95 (per pair)



50 Watt Multimedia Speakers Amplified speaker system features 50 watt max, power

output, 80Hz-20KHz frequency response, 3" magnetically shielded full range speaker. Separate controls for power, volume and tone. Includes LED power indicator and front headphone jack. Includes cables and wall transformer. Size: 5-1/8" (D) x 4-1/2" (W) x 7" (H).

Retail Price: \$79.95

No. 220-0203.....\$29.95 (per pair)



Order Toll-Free 340 E. 1st St. 1-800-344-4465 Dayton, Ohio Fax Order Line 45402

1-800-344-6324

20 Watt Multimedia Speakers

Amplified speaker system features 20 watt max. power

output, 80Hz-20KHz frequency response, 0.3% THD, 45dB signal-to-noise, 3" full range speaker. Separate controls for volume, power and tone. LED power ON indicator. Includes cables and wall transformer. Size: 5-1/2" (D) x 3-3/4" (W) x 7-1/8" (H). Retail Price: \$59.95 No. 220-0202.....\$19.95 (per pair)

Super CHARGER TM Alkaline and Ni-Cd Charger for AAA, AA C and D Cell batteries. Incredible space-age technology automatically

and safely recharges regular alkaline (1.5V) and nickel cadmium (1.2V) batteries. Mfg: Buddy L Model #8000. *Repackaged*

No. 140-0140.....\$7.95 (ea)

May 1998, Popular Electronics

ipular Electronics, *May 1998*

ADVERTISING INDEX

Popular Electronics does not assume any responsibility for errors that may appear in the index below.

Free	Information Number Page	Free	Information Number Page
_	Aegis Research, Canada74	153	MCM Electronics67
_	AES72	_	Mega Electronics82
26	Alfa Electronics79	150	Mendelson's91
28	All Electronics70	151	Mendelson's85
	Allison Technology89	_	Mental Automation72
_	Andromeda Research66	16	MicroCode EngineeringCV4
_	Arrow Electronics90	_	Modern Electronics85
_	Basic Electrical Supply82	152	Mouser 90
130	C&S Sales, Inc68	_	NRI Schools15
13	CadSoft7	_	NS International88
	CD Electronics78		Orion Electronics86
	Circuit Specialists71	_	OWI88
_	Cleveland Inst. of Electronics29	146	Parts Express81
	Command Productions72	_	Pioneer Hill Software86
_	Comtrad Industries3, 5	45	Prairie Digital Inc87
_	Consumertronics66	_	Price Wheeler84
39	Dalbani 77	46	Print85
	Eagan Technical Services86	47	Print
_	EDE Spy Outlet 86		Pro Planet88
	Foley-Belsaw73	_	QB Video 78
	Forest Electronics74	_	RC Distributing82
	Fotronic Corporation76	-	Ross Technologies82
	Franks Electronics78	_	Silicon Valley Surplus88
	General Device Instruments78	_	Skyvision Inc78
29	George Brown CollegeCV3	_	Smart Luck Software87
_	Grantham College of Eng4		Sun Equipment83
	Greenleaf Electronics Inc87		Technological Arts78
_	Home Automation Systems87	_	Tek View 91
	Information Unlimited75	142	Telulex89
	Innovation West82	_	Transtronics86
14	Interactive Image Technologies CV2	136	UCANDO Videos89
	Intronics, Inc85	_	US Cyberlab65
	Jameco11	_	Video Media78
	KDE Electronics66	_	Vision Electronics78
	Link Instruments74	_	Weeder Technologies65
	Lynxmotion91		

ADVERTISING SALES OFFICES

Gernsback Publications, Inc. 500 Bi-County Blvd. Farmingdale, NY 11735-3931 1-(516) 293-3000 Fax 1-(516) 293-3115

Larry Steckler, EHF/CET

President (ext. 201) e-mail advertising@gernsback

Adria Coren

Vice-President (ext. 208)

Ken Coren

Vice-President (ext. 267)

Christina Estrada

Assistant to the President (ext. 209)

For Advertising ONLY 1-516-293-3000 Fax 1-516-293-3115

Larry Steckler

publisher

Arline Fishman

advertising director (ext. 206)

Marie Falcon

advertising assistant (ext. 211)

Adria Coren

credit manager (ext. 208)

Subscription/ Customer Service/ Order Entry

1-800-827-0383 7:30 AM - 8:30 PM EST

ADVERTISING SALES OFFICES EAST/SOUTHEAST

Stanley Levitan

Eastern Sales
1 Overlook Ave.
Great Neck, NY 11021-3750
1-516-487-9357, 1-516-293-3000
Fax 1-516-487-8402
slevitan26@aol.com

MIDWEST/Texas/Arkansas/ Oklahoma, Colorado, Arizona

Ralph Bergen

Midwest Sales
One Northfield Plaza, Suite 300
Northfield, IL 60093-1214
1-847-559-0555
Fax 1-847-559-0562
bergenrj@aol.com

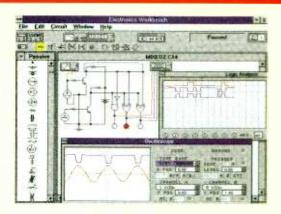
PACIFIC COAST/Mountain States

Anita Bartman

Hutch Looney & Assoc., Inc. 6310 San Vicente Blvd.
Suite 360
Los Angeles, CA 90048-5426
1-213-931-3444 (ext. 227)
Fax 1-213-931-7309

Study at home with the

Electronics Technician CD-ROM



The only product of its kind

This unique CD-ROM based learning program includes 23 courses which are equivalent to a two-year Electronics Technician program and is recognized as the standard for Electronics Technician programs across North America.

Purchase the CD-ROM separately or earn College credits.

The choice is yours. Buy the CD-ROM and use it as the ultimate electronics reference tool to refresh your knowledge of electronics, or enroll in the program and earn College credits. The course material is delivered using video, text, 2-D and 3-D animations color photos, audio, and over 450 laboratory projects. Use the CD-ROM in the home, office, or shop as a troubleshooting/design tool and reference guide.

Industry Recognition

The course content for the CD-ROM was developed in association with some of the top corporate trainers in North America, and focuses on practical applications and troubleshooting techniques.

Best Price

The CD-ROM costs \$249 and comes with **ElectronicsWorkbench** (Student Edition), laboratory software simulation package. Complete all 23 courses on the CD-ROM and receive an Electronics Technician certificate.

Public Sector Standards

The CD-ROM was designed by George Brown College, one of the largest and most innovative community colleges in North America.
Graduates of the program can continue their studies towards an undergraduate degree through the Minnesota University (Bemidji State) distance education program.

Easy at-home learning

All you need is the CD-ROM, no expensive books or lab equipment is required. Complete each course at your own pace, schedule the time that's best for you and decide how quickly you finish each course. The typical completion time is 48 weeks of part-time study, but there are no time limits.

Call now! Toll Free!

Call our 24-hour toll-free hotline to find out more about the Electronics Technician CD-ROM or the distance education program.

1-888-553-5333

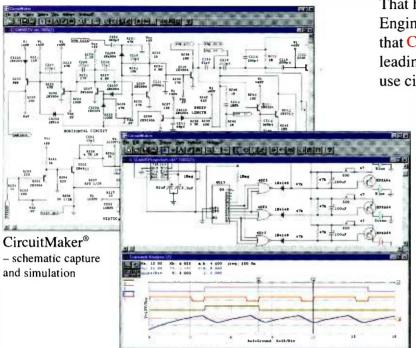
George Brown College 160 Kendall Avenue Toronto, Canada M5R 1M3

Fax: 416-415-4727

web site: http://www.gbrownc.on.ca

Professional Power

at a hobbyist price.



That has been our philosophy at MicroCode Engineering since 1987. So it's no surprise that CircuitMaker and TraxMaker are the leading software tools for affordable, easy-to-use circuit design, simulation and PCB layout.

QUICKLY DESIGN analog, digital or mixed analog/digital circuits with CircuitMaker's advanced schematic features. You fully control the wiring, device placement, annotation and colors. And the Symbol Editor and macro features let you create unlimited custom devices and symbols.

SIMULATE and **ANALYZE** what you create – try all the "what if" scenarios with:

- Fast, proven 32-bit SPICE 3f5/XSpice simulator
- True mixed analog/digital simulation
- Fully interactive digital logic simulation
- 4,000-device library
- AC Frequency Analysis
- DC Operating Point Analysis
- DC Transfer Function
- Transient Analysis
- Step Function step component values and sources over a user-definable range

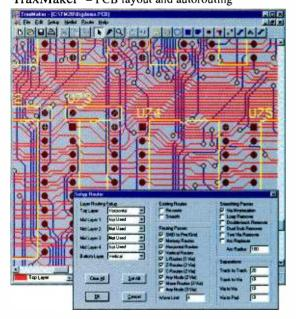
TAKE MEASUREMENTS at any point in the circuit with a click of the Probe tool. Results appear immediately on virtual instruments like the Digital Oscilloscope, Curve Tracer, Digital Multimeter and Bode Plotter. No other simulator lets you take measurements as quickly and easily as CircuitMaker.

COMPLETE the design process with TraxMaker, a professional printed circuit board layout program with built-in autorouter. Import netlists from CircuitMaker and other schematic programs, or design boards from scratch.

- Includes autorouter, auto component placement and Design Rules Check
- Supports up to 8 copper layers, board sizes up to 32 x 32 inches
- Surface mount and through-hole components from a customizable library
- Outputs your PCB as a Gerber file, Excellon N/C drill file, and prints to any Windows-selectable printer or plotter

RELY ON free technical support from qualified engineers. And every MicroCode product is backed by our **30-day Money-Back Guarantee** if it does not live up to your expectations.

TraxMaker® – PCB layout and autorouting



Call 800-419-4242 for more information and free demos

(or download from www.microcode.com)
CIRCLE 171 ON FREE INFORMATION CARD

