POPULAR 1957 ELECTRONICS

35

Build "Throbbing" Vibrato

(see p. 41)

- Tricks of Tape Splicing
- Eliminate Fluorescent Buzz
- **Electronic Christmas Bells**
- Update Your FM-3 Tuner

E-28-1374174-19 LOUIS HOFFART 18109 WINDWARD CLEVELAND OHIO

www.americanradiohistory.com



NC-66 is shown with RDF-66 Direction Finder Accessory









PORTABLE RECEIVER

for home and away-indoors and outdoors



WORLD'S MOST VERSATILE RECEIVER! . . a ham receiver, a 3-way portable, a marine receiver, and an SWL receiver.

For home and away-indoors and out.

National's new NC-66 offers you AC/DC-battery operation, five-band coverage from 150 kc to 23 mc, electrical bandspread with logging scale, plus a fixed-tuned CW oscillator. Housed in a handsome, rugged metal cabinet with a carrying handle, National quality is evident throughout this great new portable. You'll find it attractively functional with a long "Full-Vue" slide rule dial, a quality 5" PM speaker, and a phone jack. It also has two antennas: whip and loop stick.

For boat owners a special marine band from 150 kc to 400 kc covers maritime DF beacon service. And, of course, CD positions are clearly marked.

FEATURES:

- ★ Continuous coverage of DF beacons, AM broadcast, amateur and world-wide shortwave bands. 150-400 kc, .5 to 23 mc.
- ★ Operates on 115 volt AC or DC or self-contained batteries, or 220 volt AC with accessory adaptor.
- * Full electrical bandspread.
- Provisions for external direction finder for marine use.
- ★ Salt spray tested.
- * Built-in ferrite loop antenna for DF and BC bands.
- ★ Built-in whip antenna for shortwave bands.
- ★ Receives voice or code. Has CW oscillator; and provision for phones.
- ★ "Full-Vue" slide-rule dial with easy-to-read scale. Amateur and principal shortwave bands as well as CD positions clearly marked.
- * Logging scale provided.
- * Complete with built-in speaker.
- ★ Separate switch for stand-by operation.
- Handsome, modern styling: two-tone metal cabinet, chrome trim, with carrying handle, and enclosed back

*BAND	COVERAGE
DF	150-400 KC
BC	.50-1.4 MC
1	1.40-4.05 MC
2	4.0-11.4 MC
3	11.0-23 MC

TUNING SYSTEM: Separate general coverage and bandspread tuning capacitors connected in parallel on all bands. Three gang capacitors tune antenna, RF and oscillator circuits. Bandspread knob can be used as a vernier on all frequencies.

AUDIO SYSTEM: Two-stage audio amplifier with 3V4 output tube. Has speaker and phone output jack.

CONTROLS: Main tuning; bandspread; volume control; band selector switch; AM-CW switch; stand-by-off — receive switch.

TUBE COMPLEMENT:

RF	1U4	Audio output	3V4
Converter	1L6	Rectifier	Selenium
CW on-IF Amp.	. 1U4		
2d Det. — AVC	-1st a	udio 1U5	

OTHER SPECIFICATIONS:

Antenna input: 50.300 ohms, unbalanced. Size: 12.5/16'' wide x 9.11/16'' high x 10'' deep (overall).

Finish: two-tone gray.

Shipping weight: 16 lbs. less batteries.

Optional accessories: RDF-66 Loop, 220V. adaptor.

Only \$12.95* down

Up to 20 months to pay at most Receiver Distributors.
*Suggested Price: \$129.95**
RDF-66 Direction Finder Accessory available at additional cost
**Prices slightly higher west of Rockies and outside U. S. A.







COMPANY, INC., Malden 48, Mass.

tuned to temerrow

New! A MACHINE THAT COMPOSES MUSIC





Actual tune composed on GENIAC

COMPUTES, "REASONS" PLAYS GAMES



BUILD IT YOURSELF in a few hours!

Yes, you build any one of 33 exciting electric brain machines in just a few hours by following the clear-cut, step-by-step directions given in a thrilling booklet! No soldering required . . . no wiring beyond your skill! GENIAC is a genuine brain machine—not a toy. The only logic machine kit that not only adds, subtracts, etc., but presents the basic ideas of cybernetics, Boolean algebra, symbolic logic, automation, etc. So simple to construct that even a twelve-year-old can make a machine that will fascinate people with advanced scientific training! With the special circuitry of GENIAC, the Electric Brain Construction kit, you can compose tunes automatically. These new circuits were never available before! available before!

OVER 400 COMPONENTS AND PARTS. Circuits operate on one flashlight battery, and the use of ingeniously designed parts makes building circuits one of the most fascinating things you've ever done! You set up problems in a variety of fields—and get your answers quicker than you can set them up! Play games with the machine—nim, tic-tac-toe, etc.—and pit your brain against its logic! Solves puzzles in a few seconds that would take you hours without the aid of the machine. You actually see how computing and problem-solving is analyzed with algebraic solutions transferred directly into circuit diagrams.

YOUR COST FOR GENIAC KIT: only \$19.95 postpaid. The 1957 Model GENIAC KIT contains:

(1) a complete 200-page text, "Minds and Machines"—a basic introduction to computers. (2) "How to Construct Electrical Brains At Home"—a fully illustrated text book on basic computer design theory and circuits with specific instructions for building circuits. (3) Wiring Diagram Manual. A special booklet with full scale diagrams that you can tear out and place on your work bench for easy assembly. (4) Beginners' Manual. Starting from scratch, the manual adds extra experiments, thoroughly tested using GENIAC components to teach the basic symbols of electric circuits. (5) Over 400 components and parts. 400 components and parts.

So-mail the coupon for your GENIAC today! Your money back if not delighted!

Some Firms and Institutions that have ordered GENIAC:

Allis-Chalmers Remington-Rand International Business Machines Wheeldex Mfg. Co. Manuel Missionary College

Walter V. Clarke Associates Barnard College Westinghouse Electric

Laboratories

General Insurance Co. of America Lafayette Radio Rohr Aircraft Co. Medical College Naval Research Laboratories

Los Angeles Public Schools Kansas State Duke University Coral Gables Bell Telephone Laboratories

K1-Only

(Add \$1.00 W. of Miss. \$2.00 Outside U. S.)

A 66-inch Slide-rule for your pocket

The GENIAC Calculator carries 66-inch spiral scales yet measures only ten inches fully extended and six inches when closed. Four to five figure accuracy can be relied on. It is successful to the scientist, research worker and student. Administrative staff and business men with the scale of the scale of

Model L shipped postpaid for only \$19.95 (add 3% city sales tax in N. Y. C.). Use the GENIAC Pocket Calculator for a week and if you are not satisfied repack and mail it back.

What typical users say about the GENIAC Calculator

"May I congratulate you on such an instrument at so modest a price, combining engineering and mathematical skill, simulicity of operation in such a small space. It does all you claim—four or five figure accuracy without eyestrain or magnifiers. Half an hour's study is ample for its use." (A.E.B.—M.S.C., M.R.S.T.)

study is ample for its use." (A.E.B.—B.Sc., M.R.S.T.)

"I have tested the GENIAC Calculator in my office and find it much superior in clearness and accuracy to ordinary slide rules." (F. B. G. B.—, E. Croydon.)

"We could not contemplate being without the GENIAC Calculator." (T. & C. Ltd., Manufacturing Chemists, Livernool.)

"I use the GENIAC Calculator for all my slide-rule work, and need the estra dirit which normal slide-rules cannot give. I had to get one of my customers a GENIAC last month, after using mine in his office." (E. & Q. H., Textile Manufacturers, Blackburn)

GENIAC POCKET CALCULATOR.

\$13.95 Postpaid



OLIVER GARFIELD CO., Dept. PE-127A, 31 Broadway, New Haven, Conn.

Name,	AgeOccupation
City	ZoneState

POPULAR ELECTRONICS is published monthly by Ziff-Davis Publishing Company. William B. Ziff, Chairman of the Roard (1946-1953), at 64 E. Lake St., Chicago 1, Ill. Entered as second class matter August 27, 1954 at the Post Office, Chicago, Illinois. SUBSCRIPTION RATES: One year U.S. and possessions, and Canada \$4.00; Pan-American Union countries \$4.50, all other foreign countries \$5.00.

POPULAR ELECTRONICS

VOLUME 7

NUMBER 6

CONTENTS

LEWINKE WHICIDS and Electronic Addenobusous	
The Fine Art of Measurement	48
Printed Circuits Come of AgeAllen Lytel	49
Crossword PuzzleArthur L. Branch	56
Oscilloscope Traces—Radio Frequency Measurements	
Howard Burgess	57
What's New in Eurape	61
Do You Have a Buzz?Joe W. Rocke	63
Quieting Fluorescent Lamp Interference Eugene F. Coriell	7 1
Index to Volume 7 (Jul.—Dec., 1957)	140
ELECTRONIC Build-It-Yourself Projects	
Build Your Own VibratoFrank H. Tooker	41
Electronic Christmas Bells	45
Power Transistor Signal Tracer	54
Mark That Frequency	67
AUDIO and Hi-Fi Features	
The Splice of Life	80
Do Your Tapes Sound "Real Pro"? William H. O'Brien	85
You Can Up-date Your Heathkit FM-3Donald L. Stoner	89
Experimenter's Workshop	
An Extra "Hand" Comes In Handy for Soldering	
Wayne Crawford	62
Old Gooseneck Lamp Makes Adjustable Mike Stand	
Carl Dunant	62
Build a Handy Broadcast-Band Tuner AssemblyArt Trauffer	70
Hear That Jingle? There's a Battery in Your Pocket William 1. Orr	70
	, 0
Miscellaneous Electronic News	
Balancing Act	69
The Mysterious EEG—And You	69
Father of Radar Gets His Reward from Patent Office	79
Open Sesame	79
Scope "Shadow-Screen"	79
Aircraft "Peeping Tom" Checks on Pilot's Accuracy	88
"Bi-Tran"—New Approach to "Pay-Television"	88
G. F. Hanner Nation's 150 000 Hams for Public Service	88

(Also see page 6 for DEPARTMENTS)

Cover photo by Dan Rubin Equipment courtesy of Danelectro (electronic guitar), Harvey Radio (amplifier) and Electronic Workshop (speaker) Copyright @ 1957 by Ziff-Davis Publishing Company.

All rights reserved. Average Net Paid Circulation 261,625

DECEMBER

1957

Publisher OLIVER READ, WIETI

Executive Editor OLIVER P. FERRELL

Managing Editor

VIN ZELUFF, W2HSU

Technical Editor LARRY KLEIN

Associate Editors

MIKE BIENSTOCK HANS H. FANTEL MARGARET MAGNA

Editorial Assistant

ARDEANE TRATZKI

Contributing Editors

H. BENNETT L. E. GARNER, JR. H. S. BRIER H. POLLACK R. P. TURNER J. T. FRYE

West Coast Editor

EDWARD A. ALTSHULER

ALFONS J. REICH

Art and Drafting Dept.

J. A. ROTH W. K. VAHLSING M. WHELPLEY

Advertising Director

JOHN A. RONAN, JR.

Advertising Manager

WILLIAM G. MCROY



ZIFF-DAVIS PUBLISHING CO. 366 Madison Ave., New York 17, N. Y. William Ziff, President; H. J. Marganroth, Vice President; Michael H. Froelich, Vice President; Michael Michaelson, Vice President and Circulation Director; George Carney, Secretary-Treasurer; Albert Gruen, Art Director.



Member Audit Bureau of Circulations



BRANCH OFFICES: Midwestern Office, 64 E. Lake St., Chicago, Ill., Jim Weakley, advertising manager; Western Office, Room 412, 215 W. 7th St., Los Angeles 17, Calif., John E. Pavne, manager.

SUBSCRIPTION SERVICE

AUBSURIPTION SERVICE
All communications concerning subscriptions should be addressed to Circulation Dept. 64 E. Lake St. Chicago
1, Ill. Include Your old address as
well as new-enclosing if possible an
address label from a recent issue of
this magazine. Allow at least 4 weeks
for change of address.

CONTRIBUTORS:

CONTRIBUTORS:

Contributors are adviged to retain a copy of their manuscripts and illustrations. Contributions should be mailed to the New York Editorial Office and must be accompanied by return postage. Contributions will be handled with reasonable care, but this magazine as a companied to the secondarial contributions will be handled with reasonable care, but this magazine as a contribution will be supported by the contribution of the secondarial covers all author's, contributor's and contestant of the material accepted and will be made at our current rates upon acceptance. All photos and drawings will be considered as part of material purchased.

POPULAR ELECTRONICS



FOUNDED 1899

TWO TOP OPPORTUNITY FIELDS

Whether 17 or up to 45 years of age, train the Coyne way for a better job and a real future in ELECTRIC-ITY-ELECTRONICS or TELEVISION-RADIO, fields that offer a world of opportunities. Train on real, full-size equipment at COYNE where thousands of successful men have trained for nearly 60 years—largest, oldest, best equipped school of its kind—established 1899. No advanced education or previous experience needed. Employment service to graduates. START NOW—PAY LATER—Liberal Finance Plans and Easy Payment Plans. Also part-time employment help for students. Training in Refrigeration and Electric Appliances can be included.

B. W. COOKE Jr., President

ELECTRICAL SCHOOL

A Technical Trade Institute Operated Not For Profit 500 S. Paulina Street, Chicago, Dept. 97-71H ELECTRICITY = RADIO • TELEVISION • REFRIEERATION • ELECTRONICS

MAIL COUPON FOR FREE BOOK

Send coupon for 48-page illustrated book "Guide to Careers in Electricity-Electronics and Television-Radio." No cost; no obligation; no salesman will call. Vets and Non-Vets get vital facts now!



B. W. COOKE Jr., President COYNE ELECTRICAL SCHOOL

500 S. Paulina St., Chicago 12, III., Dept. 97-71H

Send BIG FREE book and details of your training offer. This does not obligate me and no salesman will call. I am interested in:

() Electricity-Electronics () Television-Radio

1) Flactificità-Flactionics	1 leighision-vadio
Name	
Address	
City	State

COYNE offers LOW COST VISION TELEVISION TELEVISION Training in Spare Time AT HOME

The future is YOURS in TELEVISION!

A fabulous field—good pay—fascinating work—a prosperous future in a good job, or independence in your own business!

Coyne brings you MODERN-QUALITY Television Home Training; training designed to meet Coyne standards at truly lowest cost —you pay for training only —no costly "put together kits." Not an old Radio Course with Television "tacked on." Here is MODERN TELEVISION TRAINING including Radio, UHF and Color TV. No Radio background or previous experience needed. Personal guidance by Coyne Staff. Practical Job Guides to show you how to do actual servicing jobs—make money early in course. Free Lifetime Employment Service to Graduates.



A TECHNICAL TRADE INSTITUTE OPERATED NOT FOR PROFIT

500 S. Paulina Street, Chicago 12, Dept. 97-HT7



Conne-the Institution behind this training . . . the largest, oldest, best equipped residential school of its kind. Founded 1899.



Send Coupon for Free

Book

and full details, including easy Payment Plan. No obligation, no salesman will call.



COYNE Television Home Training Division

500 S. Paulina St., Chicago 12, Ill. Dept. 97-HT7

Send Free Book and details on how I can get Coyne Quality Television Home Training at low cost and easy terms.

Name		
Address		
City	State	

December, 1957



the new EICO STANDARD SPEAKER SYSTEM HFS-2 obsoletes whole categories of loudspeakers built along older principles. This is the new speaker being given "rave" reviews by such anthorizative publications as AUDIO, AUDIOCRAFT, BETTER LISTENING, HIGH FIDELITY TRADE NEWS. POPULAR ELECTRONICS, etc. It creates "open" natural sound, fine balance and true aural perspective unapproached by any commercially available system—and in only one square foot of floor space. HWD are 36" x 15½" x 11½". Finishes: mahogany, walnut, blonde. Price: \$139.95.



"... performance rivals that of the most expensive preamps." — says Joseph Marshall, AUDIOCRAFT, April, 1957, of the

HF61-A PREAMPLIFIER Kit \$24.95 Wired \$37.95

HF61 (with power supply) Kit \$29.95, Wired \$44.95

"... one of the best-performing amplifiers extant; obviously an excellent buy." AUDIO-CRAFT Kit Report, July 1957, on the

HF60 60-WATT Ultra-Linear Power Amplifier with Acro TO-330 **Output Xfmr:**



NOTE! these 2 similar FICO BEST BUYS:

HF50 50-WATT Ultra-Linear Power Amplifier with extremely high quality Chicago Standard Output extremely high quality Chicago other respect to transformer. Identical in every other respect to HF60 and same specifications up to 50 watts. Nit \$57.95; Wired \$87.95.

Kit \$57.95; Wired \$87.95.

HF52 Integrated 50-WATT Ultra-Linear Amplifier and Preamplifier-Control Section on one chassis. All preamp features of HF61 less scratch and rumble filters Power amplifier section essentially identical to HF50. Kit \$69.95, Wired \$109.95.



So stable — no AFC needed! **NEW FM TUNER HFT-90** Kit \$39.95* Wired \$65.95*

to-use front end. Sensitivity 1.5 uv for 20 db quieting.
Output 1 v for 10 uv input. Resp. 20.20,000 cps± db.
Drift less than 2 parts in 10,000 from cold start. Cover \$3.95.

ederated Purchaser...

1021 U.S. ROUTE 22, MOUNTAINSIDE, N. J.

New York 7, N. Y.: Los Angeles 15, Calif.: Newark 4, N. J.: Allentown, Pa.:

Eoston, Pa.:

66 Dey Street 11275 W. Olympic Blvd. 114 Hudson Street 1115 Hamilton Street 925 Northampton Street

DEPARTMENTS

Carl & Jerry	.John T. Frye 8
Letters from Our Readers	20
Out of Tune	26
POP'tronics Bookshelf	28
Tips and Techniques	36
Transistor Topics	Lou Garner 52
Short-Wave Report	Hank Bennett 74
Kit Builder's Korner	75
After Class	77
Among the Novice Hams	. Herb S. Brier 83
Tools and Gadgets	98

COMING NEXT MONTH (JANUARY)



(ON SALE DECEMBER 19)

Our January cover shows two of our favorite readers playing a game of "Nim." This is the contest where two players attempt to outwit one another by picking up matchsticks from four piles, the object being not to be left with the last one. Of course, we're doing it electronically—and showing you how the binary coding system used in gigantic computers can be put to practical application.

There are many other construction projects in the January issue, with some interesting ones on hi-fi. You'll like the anti-phase amplifier and the article on adding a tuning meter. Oh, yes, Kohler will be back!

IN THIS MONTH'S


RADIO & TV NEWS

(DECEMBER)

Electronic Fencing "Touché" Indicator Antenna Applications in Two-Way Radio

Stereo Balance and Gain Control New Hi-Fi Reluctance Phono Cartridge Three TV Antennas on One Lead Wide-Range Crystal Marker Generator

triple



Here is a ret value much more value than in any other clamp-on ammeter. Remamber, In Triplett Model 1GO you jet not only a slamp-on immeter buz a genulne Friplett complete Volt-Dhm-Millammeter with which you san measure AC volts, DE volts, AC and

DC current, and Ohms.

news from tri

1st news: Triplett Model 10 Clamp-On Adapter

Just plug into any Triplett Model 310 Miniature VOM it becomes an AC clamp-on ammeter to measure AC amperes without autting or opening current carrying wires. The split transformer yoke opens at the touah of a lever to fit around a single conductor or bus-bar 100 direct readings of AC amperes from 3 to 300 in 6 steps. Model 10 \$14.50 net.

The Model 10 can be separated from the Model 310 as shown in the drawing at left by No. 311 lead attachment. This permits readings in difficult locations. No. 311 leads \$1.90 net.

2nd news: Triplest Model 101 Line Separator

Serves to plug in at outlet to divide 2 conductor cords for damp-on measuring. Makes accurate, rapid testing of racio and TV sets, phonographs, appliances, motors, etc. possible without opening or splitting double conductors. Also serves to increase ammeter sensitivity IDX and 20X, if desirable, for easier reading. Model 101 25.50 net.

3rd news: All four ports are available conveniently packaged in one handy, durable, high-quality carrying case. This complete package is known as Triplett Model 100 and is priced at \$61.90 net.

Model 100 consists of Model 310 VOM, Model 10 Clamp-On Adapter, Model 101 Line Separator, No. 311 leads and carrying case with provision for all parts.



Triclett Elect- sel Instrument Company Bluffton, Ohlo

53 years of experence

In addition, to use with the Model 310, the Model 10 Adapter also can be used as a Clamp-On-Ammeter with any Volt-Ohm-Milliammeter having a 3 AC volt scale a: 5000 Ohms per volt such as Triple-1 Models 630 630-6, 630-NA, 631, etc., by employing Triplett No. 611 leads \$1.90 net.

Triplett Model 100 gives you the world's most flexible test equipment for all electrical and electronic applications.



BASIC ELECTRICITY

Your key to Success in Radio-Electronics

Trying to learn radio-electronics without first studying Basic Electricity is like trying to row a boat without oars! Actually, a radio-electronic system uses almost every form of electric current and electromagnetic reaction known. That's why the training supplied by this big new BASIC ELECTRICITY home training manual is so vitally important to beginners and "old timers" alike.

TOPS FOR BEGINNERS . . .

The ideal "refresher" course for experienced servicemen!

Think how often you've been "stumped" by a technical talk, text book or by some complicated equipment simply because you're not too clear about the principles involved. Think of the troubles you may have had with basic electrical factors such as reactance, phase relations, impedance, etc. for the same reason,

And think of the future too! BASIC ELECTRICITY by Rufus Turner brings you truly top notch training for profitable industrial work where it's impossible to say just

where electricity ends and electronics begins.

Starting with a clear explanation of fundamentals, the book progresses to every phase of electrical and electromagnetic theory and operation. Included are dozens of typical electrical problems and their solutions. Each chapter ends with a Self-Test review of all the main points. Essential elements such as motors, generators, batteries, polyphase, etc., often neglected by ordinary electronic books, are fully covered. Everything is explained clearly as A-B-C by text and over 300 clear illustrations.

BRINGS YOU THE COMPLETE "KNOW HOW" OF Basis Circuits and Direct Currents; Switches and Controls; Current Flow in Liquids and Gases; Magnetism and Electromagnetism; A.C.; Capacitors and Capacitance; Inductors and Inductance; Phase Relations and Impedance; Transformers; Generators and Motors; Polyphase Systems; Rectifiers; Wiring; Illumination; Telegraph and Telephone Fundamentals; Instruments. PLUS a profusely illustrated 61-page INTRODUCTION TO ELECTRONICS

10 DAY FREE EXAMINATION!
Dept. PE-127, RINEHART & CO., INC.,
232 Madison Ave., New York 36, N. Y.
Send Turner's 396-page BASIC ELECTRICITY manual for 10-day FREE EXAMINATION. If book is satisfactory.
I will then send you \$6.50 (plus postage) promptly in
full payment. If not, I will return book within 10 days
and owe nothing. (SAVE! Send \$6.50 with order and we pay postage. Same return privilege with money refunded.)

City, Zone, State OUTSIDE U.S.A.—Price \$7.00 cash with order. Money back if you return hook within 10 days.



Santa Knows All

CARL AND JERRY were standing with the manager of Carlton's Department Store watching Santa Claus talk to the children. Santa sat back in a curtained recess on a throne of artificial ice and snow, and the children came up to him one at a time to sit on his knee and tell him what they hoped to find under their trees on Christmas morning.

"Watch this one," said Mr. Bixby, the store manager, with a smile of anticipation as a pretty little dark-haired, hazel-eyed girl tiptoed cautiously toward Old Santa.

"Well, well," Santa boomed, scooping up the little girl and placing her firmly on his broad knee, "if it isn't little Carol! Aren't you the pretty one today! I've been thinking about you, and I know exactly what you want: a big new doll just like the one you saw out there in the window. Somehow I've got a feeling you're going to find that cuddly doll right in front of your tree Christmas morning . . . but, Carol, you must promise me something."

"Oh, I will, Santa, I will!" the wide-eyed

little girl said fervently.

"Well, you mustn't hit your brother over the head with this doll and break it as you did your other one," Santa said with a twinkle in his blue eyes.

"I won't, Santa Claus; honest I won't," Carol promised as Santa set her back on

her feet.

"And, Carol," Santa called as she was leaving, "you can tell your pretty mother for me that I'm glad she likes my voice.'

Carol and a flustered, bewildered-looking mother made a quick exit from the store as Mr. Bixby turned chuckling to the boys.

"HEY JUST can't figure it out," he said. "When you boys first suggested the idea to me, I never imagined it would work so well. And it is actually so simple. With that hearing-aid earphone concealed by his whiskers, no one would ever suspect Santa was listening on a little transistorized receiver. By the way, that miniature transistorized wireless phono transmitter is camouflaged so well even I can't locate it. Just where is it?"

"It's hidden inside that railing just at

Always say you saw it in POPULAR ELECTRONICS

Name . . .

1



YOU CAN BE AN IMPORTANT MAN WITH A GUARANTEED FUTURE...IN THE U.S. AIR FORCE

More than just a technician, the Air Force specialist is a man of responsibility and importance. He is the one the Air Force depends on to maintain and operate its increasingly complex equipment. But with this responsibility, he also knows a great sense of pride—and a guaranteed future, both professionally and economically. As a technician, you, too, can have this satisfaction and assurance—in the U.S. Air Force. See your Air Force Recruiter, or mail the coupon.

THE FUTURE BELONGS TO THE AIRMAN

	Today and
	Tomorrow
у	ou're better off
	in the
1	J.S. AIR FORCE

P	ASTE	ON	POST	CARD	AND	MAIL	TO:

Prior Service Information, Dept. PE-3321 Box 7608, Washington 4, D. C.

Please send me more information on the Air Force Prior Service Program.

Name____

Address.

77.... St. 4...

December, 1957

Carl & Jerry (Continued from page 8)

the point where each child waits his or her turn to talk to Santa," Carl explained. "As the parents coach their kids or chat with the other parents, the mike picks up wonderful clues for old St. Nick regarding Christmas wishes, past behavior, and so on."

"The word is spreading like wildfire." Mr. Bixby chortled, "that Carlton's Santa Claus is the only real one. He knows everything. In fact, boys, I'm so pleased that I'm going to give you a little bonus. Our agreement was that you were to receive fifty dollars for building and renting us the equipment. Well, here's thirty-five dollars for you, Jerry; and here's the same amount for you, Carl. I'm not even going to wait until we're through with the equipment. You boys may want to do a little shopping of your own with that money before Christmas Eve."

"Man," Carl exclaimed, after they had expressed their thanks and Mr. Bixby had left, "now we can buy that combination tube and transistor tester we've been wanting!"

Before Jerry could answer, Santa Claus rose from his throne and announced he had to go and feed his reindeer but would be back in half an hour. A curtain was drawn

across his alcove, and he disappeared from sight. An instant later, though, Jerry saw him beckoning from the open door of a storage room.

"I was wondering if you boys could turn up the volume on that receiver a bit while I'm out to lunch," he suggested. "The store is getting noisier, and it's a little hard to catch what the children say at times. Just boop it up a trifle, please.'

ARL AND JERRY proceeded to the curtained-off alcove; and Jerry picked up the receiver, placed the earphone in his ear, and reached into his pocket for a screwdriver with which to adjust the volume. Suddenly he paused and started listening intently. Then he walked over and parted the curtain a little so that he could see the spot where the hidden transmitter was located. Carl, looking over Jerry's shoulder, saw a little boy of four or five leaning back against the railing while another boy of ten or eleven, obviously a brother, knelt in front of him talking earnestly. Jerry removed the earphone from his ear and turned up the volume of the receiver so that Carl could hear the conversation between the two boys out in the store.

"But, Timmy," the older was saying, "we (Continued on page 14)

below manufacturer's cost! fully quaranteed

60 WATT

MusiCraft capitalized on a once-in-a-lifetime opportunity. Because this sale is limited, act fast. Look at the price...Check and compare the specifications... Complete satisfaction is assured or your money back.

SPECIFICATIONS

- IM Distortion....less than 1% @ 60W. ■ Harmonic Distortion less than 1 20
- cps. to 20.000 cps. Frequency Response . . . ±0 5DB. 20 cps.
- to 20,000 cps. . ± 1DB, 7 to 70,000 cps.
- · Sensitivity 1.5 volts rms. for 60 walts. Pamping Factor....chaice of 15 or 30
- by a switch Hum and Noise Level . . . 85DB below 60W.
- Hum Nullifier Control which compensales for aging or replaced tubes.
- FEATURES Chrome plated chassis
- · Choke filtered power supply
- Octal socket for preamplifier power connection (wired for Heathkit, Dyna-kit and other preamplifiers)
- · Fuse receptacle on chassis Heavy duty power cord
- Tubes: 2-6550, GZ34, 6BA8A
- Completely assembled, wired, and tested
 Dimensions—9" x 14" x 8" high. Shpg.

Mail Orders Filled Promptly

For more high fidelity bargains write for MusiCraft's brochure.

MusiCraft 48-P East Oak St., Chicago 11, Ill., DElaware 7-4150



DeVry Tech Can Prepare You in Spare Time at Home

To Enter Big Opportunity Fields as an

Electronics Technician

What a
DeVry Tech
Diploma
Meant to
These Men:

in...

No Previous Technical Experience or Advanced Education is Required

G. F. Beane,

Few men realize that they can successfully prepare in their spare time at home for good-pay jobs, not only in Automation Electronics—but Guided Missiles, Radar,

Communications, Micro-Waves,



Computers and Industrial Electronics.

TELEVISION-RADIO

DeVry Tech, with its modern training laboratories in both Chicago and Toronto, with its 26-year record of successfully preparing men for better jobs in the field of Electronics, will tell you free, without cost or obligation, how they may help you as they have helped many others. Fill out coupon below NOW—let us give you all the facts!

Edward Hahn,
Illinois, was a
laborer; now
an electronics
project engineer with
Televiso, Inc. DeVry Tech
training helped him prepare for his present

took the DeVry Tech

Training program, Beane is now a technical elec-

tronics sales representa-

W. Virginia,

was a truck driver before he

In addition to all the other phases of Electronics,
Automation Electronics, the modern system through
which office and factory machines almost run
themselves, can help provide you with a more
interesting and brighter future without interfering
with your present job.



position.

with your present job.
Find out how you may prepare to fit into this fast-growing opportunity field. Mail coupon NOW!

school to DeVry Tech.
Now he has his own service shop and tells us he is "literally snowed under with work." AUTOMATION ELECTRONICS

UR OWN SERVICE SHOP

LIVE-WIRE Employment Service
DeVry Tech's Placement Department is in contact with
some of the best-known employers in the Electronics
field. The service is free to all graduates—and DeVry
Tech's record in helping to place men has been out-

Tech's reconstanding.



DRAFT AGE?

We have valuable information for every man of draft age; so if you are subject to military service, be sure to check the coupon.

GET FACTUAL BOOKLET FREE!

We'll give you a free copy of an interesting booklet, "Electronics and YOU." See for yourself how you may take advantage of the apportunities in this fast-growing field.

"One of North America's Foremost Electronics Training Centers"



Accredited Member of National
Home Study Council

Electronics and YOU: DeVry Technical Institute 4141 Belmont Ave., Chicago 41, III., Dept PE-12-N

Please give me your FREE booklet, "Electronics and YOU," and tell me how I may prepare to enter one or more branches of Electronics as listed above.

Name Age Age Street Apt.

DEVRY TECHNICAL INSTITUTE
CHICAGO 41, ILLINOIS

DEFOREST'S TRAINING, INC.



City	ZoneState
Check here if s	ubject to military training.
DeVry Tech's Can	adian Training Center is located
at 626 Roselawi	Avenue, Toronto 12, Ontario
2003	

The newest hobby under the sun!

BUILD THIS SOLAR POWERED RADIO!

and many other sun-powered electronic, electrical and photometric devices featuring International Rectifier Corporation SUN BATTERIES!

Everyone — from the beginner with a basic understanding of electrical work to the experienced professional engineer—can build this pocket-size portable radio—powered by the sun! No batteries—not even an On-Off switch. All you need is sunshine! The basis for this radio is the International BZM Sun Battery. This unit is a scientific, accurate, precision-made photovoltaic instrument that directly converts light into electrical energy. This radio is just one of many devices you can build powered by solar energy. You have read about this new field of science. Be among the first in this newest hobby. Put the Sun to work for you!

THIS NEW BOOK TELLS YOU ALL ABOUT SUN BATTERIES – PHOTO-CELLS—AND HOW TO USE THEM. Packed with information and applications, this illustrated book shows wiring, diagrams and plans—every detail necessary to build many interesting devices.

THIS IS THE FAMOUS 82M SUN BATTERY YOU'VE READ ABOUT, Widely used in experiments, this unit in bright sunfight (10,000 ft. candles) will deliver 2 milliamperes at 250 millivoits under optimum conditions; will



Design Courtery Science and Mechanics Magazine

INISAA SOUND

REBRITE CATM

Sun Barter
4-BEMCELUS IN SERIES

Complete plans for building this radio. At your electronic parts distributor. Tonic parts distributor.

GET THE B2M SUN BATTERY AND ALL OTHER COMPONENTS REQUIRED AT LEADING ELECTRONIC PARTS DISTRIBUTORS EVERYWHERE. If your favorite distributor doesn't feature the B2M Sun Battery send check or money

International Rectitier Corporation
El Segundo, California

SPECIAL OFFER, The book and the B2M Sun Battery for only \$2.85 at your distributor



It's the perfect mate for your FM tuner... the Miller 565 Tuner Kit for the finest in AM reception. Designed and planned by master electronic engineers with over thirty years of manufacturing experience in quality radio components... the name Miller stands for the highest professional standards of quality and uniformity. Previously sold only as a factory assembled unit the most critical audiophiles have accepted the Miller 565 Tuner Kit for top performance when selecting a companion set or solo AM tuner. Only recently have materials become available which make possible the construction of extremely high "Q" coils. Coils used in this tuner have a "Q" in the order of 600. Assembly and wiring of this tuner have been so simplified that the novice may complete the unit in a matter of a few hours. Pictorial instructions as well as circuit diagrams are supplied with each kit.

COMPLETELY WIRED 595 AM TUNER ALSO AVAILABLE, PRICE \$19.50 plus Excise Tax

No Power Requirements • Selectivity (20 KC) • Low Cost • No Noise • Lifetime Trouble Free Operation • Sensitivity Gain Control • Small size 4"x 7"x 3"/2" deep • Vernier dial • Nothing to cause distortion • Frequency 540 KC-1700 KC

The 565 AM Tuner Kit is fully guaranteed. Buy with confidence from your Radio and TV Parts Distributor. It is one of the lowest priced quality tuner kits on the market.

\$14.70

J. W. MILLER COMPANY • 5917 So. Main St., Los Angeles 3, Calif.



Look over this list of career opportunities. Find the field where you'll spend your future. Will you be successful in it? Or will you barely make a living? Here's a chance to find out! I. C. S. will send you absolutely free an upto-date brochure on the field that interests you—including job information and 1957 opportunity outlook. Mark and mail the coupon today!



SPECIAL FREE OFFER
36-page book,
"How to Succeed."
Authoritative career
guide filled with
helpful tips. Sent free
with brochure
to those who mail
coupon without delay.

For Real Job Security-Cet an I. C. S. Diploma! I. C. S., Scranton 15, Penna.

Accredited Member, National Home Study Council

INTERNATIONAL CORRESPONDENCE SCHOOLS



	CRANTON 15, PENNA.		(Partial list of 257 course	
Without cost or obligation, se ARCHITECTURE and BUILDING CONSTRUCTION Air Conditioning Architecture Arch. Drawing and Designing Building Contractor Building Estimator Carpentry and Millwork	nd me "HOW to SUCCEED" and the AVIATION Aeto-Engineering Technology Aircraft & Engine Mechanic BUSINESS Accounting Advertising Business Administration Business Admanagement Cost Accounting	opportunity booklet about the fie CIVIL ENGINEERING Cwil Engineering Highway Engineering Professional Engineer (Civil) Reading Struc Blueprints Structural Engineering Surveying and Mapping	d BEFORE which I have marked X	Industrial Electronics Practical Radio-TV Engrig Practical Telephony Radio-TV Servicing RALL ROAD Car Inspector and Air Brake Diesel Electrician Diesel Engr. and Fireman
Carpenter Foreman Heating Interior Decoration Painting Contractor Plumbing Reading Arch. Blueprints ART Commercial Art	Creative Salesmanship Managing a Small Business Professional Secretary Public Accounting Purchasing Agent Salesmanship Salesmanship and Management Traffic Management	DRAFTING Architectural Drafting Drafting Machine Design Electrical Drafting Mechanical Drafting Sheet Metal Drafting Structural Drafting	and SHOP Diesel Engines Gas-Elec. Welding Industrial Engineering Industrial Instrumentation Industrial Metallurgy Machine Design	Diesel Locomotive STEAM and DIESEL POWER Combustion Engmeering Power Plant Engineer Stationary Diesel Engr. Stationary Fireman
Magazine & Book Illus, Shuw Card and Sign Lettering Sketching and Painting AUTOMOTIVE Automobiles Auto Body Rebuilding and Refinishing Auto Engine Tuneup Auto Technician	CHEMICAL Analytical Chemistry Chemical Engineering Chem. Lab. Technician Elemenist of Nuclear Energy General Chemistry Natural Gas Prod. and Trans. Petrolesum Prod. and Engr. Prolessional Engineer (Chem) Pulp and Paper Making	ELECTRICAL Electrical Engineering Elec. Engit, Technician Elec. Light and Power Practical Electrician Practical Lineman Professional Engineer (Elec) HIGH SCHOOL High School Diptoma	Machine Shop Practice Mechanical Engineering	TEXTILE Carding and Spinning Cotton Manulacture Cotton Warping and Weavin Loom Fixing Technician Textile Designing Textile Finishing & Dyeing Throwing Warping and Weaving Worsted Manufacturing
Name		Age Home Addre	955	
City	ZoneStat	e	Working Hours	A.M. to P.M.
Occupation			send coupon to International Corres Special tuition rates to memi	



A LOW-IMPEDANCE, INDIRECTLY HEATED, FULL-WAVE RECTIFIER WITH 250 MA OUTPUT CAPACITY

The unique AMPEREX GZ34 replaces without circuit changes, in the majority of amplifier circuits, an entire line of popular, heavy-duty 5-volt rectifiers—5U4G, 5V4G, 5T4, etc.—with the following benefits:

RECTIFIER

- Better voltage regulation due to lowered power supply impedance;
- Higher power supply output voltage for more power;
- Added filter condenser protection due to reduced surge;
- Cooler operation due to lower voltage drop:
- Protection of costly power output tubes through delayed warm-up.

OTHER Amperex TUBES FOR HIGH-FIDELITY AUDIO APPLICATIONS:

EL84/6BQ5
9-pin power pentode; 17 W PP
EF86/6267
Low-noise high-μ pentode
ECC82/12AU7
Low-noise medium-μ dual triade
ECC83/12AX7
ECC83/12AX7
ECC85/6AQ8
High-μ dual triade
ECC85/6AQ8
EZ80/6V4
FY-pin rectifier; cathode; 90 ma.
9-pin rectifier; cathode; 150 ma.

At All Leading Electronic Parts Distributors



Amperex ELECTRONIC CORP. 230 Duffy Ave., Hicksville, Long Island, N.Y. Carl & Jerry (Continued from page 10).

ought not wait for Santa to come back. The folks will be worried about us. Anyway, I don't think you should ask Santa Claus to bring you that electric train. You don't understand, but seventy-five dollars is an awful lot of money. What with Dad being sick for so long and everything, maybe we shouldn't expect too much for Christmas this year."

"Why, Ronnie?" the little tow-headed youngster asked. "You think Santa only brings presents that cost a lot to little boys with rich parents? If that's so, what's the use of being Santa? That's not the way it is. Santa Claus can do anything. When I tell him I want the train so Daddy and I can play with it together and Daddy will forget how bad he feels, I just know I'll get it. When Daddy was a little boy, he wanted an electric train more than anything, but he never got one. Don't you see that I've just got to stay and explain this to Santa?"

Little Timmy stood up straight, and for the first time the boys saw the crutches under his arms and caught the glint of metal braces on his slender legs.

Carl smiled wryly as he answered the question in Jerry's eyes. "Bye-bye tube and transistor tester," he chanted softly.

"I knew you'd be soft-hearted and soft-



"... When Daddy was a little boy, he wanted an electric train more than anything, but he never got one. Don't you see that I've just got to stay ..."

Always say you saw it in-POPULAR ELECTRONICS





CARL E. SMITH, E. E. President



Accredited by National Home Study Council

How To Pass





Get Your FCC License Quickly

to train you We Guarantee until you receive Your FCC License

Get Both FRE

CLEVELAND INSTITUTE Training results in success with commercial FCC examinationseasily-and quickly. Here's Proof:

Name and Address		Time
John H. Johnson, Boise City, Oklahoma	lst	20 weeks
Prentice Harrison, Lewes, Delaware		27 weeks
W. E. Evey, Ottawa, Kansas	2nd	24 weeks
Raymond L. Gersig, Pittsburgh, Pa		24 weeks
Francis W. Bartley, Danbury, Conn	2nd	15 weeks
(Names and addresses of trainees in your ar	ea sent o	n request)

Cleveland Institute training results in job offers like these:

Radio Operators & Technicians

American Airlines has openings for radio operators and radio mechanics. Operators start at \$334.53 per month. Ra-\$334.53 per month. Radio mechanic's salary up to \$1.99 per hour. Periodic increases with opportunity for advancement. Many company benefits.

Electronic Technicians

Convair Electronics Department: Radio and Radar Mechanics. Electronics Technicians, and Junior Engineers are wanted for a special program on fire control development and installation. Begin-Beginning rate: \$365 and up.

And our trainees get good jobs

Electronics Technician

December, 1957

"I am now employed by the Collins Radio Company as a Lab Technician. (This job was listed in your bulletin.) I have used the information gathered from your course in so many ways and I know that my training with Cleveland Institute helped me a great deal to obtain the job."

Charles D. Sindelar, Cedar Rapids, Iowa

Cleveland Institute of Radio Electronics

Desk FE-33 Cleveland 3, Ohio 4900 Euclid Bldg.

LICENSE EXAMINATIONS

HOW TO

0455



Mail Coupon Today

Cleveland Institute of Radio Electronics

Desk PE-33, 4900 Euclid Ave., Cleveland 3, Ohio

Please send Free Booklets p get ahead in Electronics. I l experience in Electronics a	nave had training or
☐ Military	☐ Broadcasting
Radio-TV Servicing	☐ Home Experimenting
☐ Manufacturing	☐ Telephone Company
☐ Amateur Radio	Other
In what kind of work are you now engaged?	In what branch of Elec- tronics are you inter- ested?
Name	Age
Address	
City	ZoneState
	Members of Armed Forces

Carl & Jerry (Continued from page 14)

headed enough to say that," Jerry exclaimed, digging an affectionate elbow into the ribs of his lanky friend. "Let's go hunt up Mr. Bixby and buy that train right away. Then we must brief Santa a little. Finally we'll follow the kids home and see where they live. It must be close because the little fellow couldn't walk too far."

THE BOYS found Mr. Bixby talking with Santa Claus, who was delicately plying a toothpick through his whiskers in a most mortal manner. Constantly interrupting each other, the boys explained to the store manager what they wanted to do.

Now Mr. Bixby had not become the head of Carlton's Department Store by being a sentimentalist, but even he was not immune to the Christmas spirit, and there was something about the impetuous way the two boys responded to the appeal of little Timmy that touched him.

"I've an idea, boys," he said. "The store and its employees build up a fund every Christmas to help needy cases. How would it be if you two kept the money that you've earned and let us take care of this for you?"

Carl and Jerry exchanged glances, and

then Carl spoke up for both of the boys:

"We appreciate the offer, Mr. Bixby, but if you don't mind we'd like to do it ourselves. You see, up to now Jerry and I have almost always been on the receiving end of things. Everyone has done things for us. I guess it's about time we started trying to do a little something for others. It makes us feel sort of grown-up and good inside."

"Okay, okay!" Mr. Bixby said hurriedly, clearing his throat; "but you mustn't be selfish about this. Let us help a little, too. The store will sell you the train at our cost price, and that'll leave enough over to buy a nice present for Ronnie."

The boys quickly agreed to this proposal, and Santa took his place on the throne. The curtain was pulled back, and Timmy started toward him at once, swinging through his crutches.

AS I LIVE AND BREATHE and harness my reindeers, if it isn't my little friend, Timmy!" old Santa exclaimed, carefully gathering up the little boy. "I've been watching for you because I know just what you want."

"Really, Santa?" the little curly-headed blond boy asked, his blue eyes open wide. "Unless my elves have been telling me

the ALTEC



Greatest available value in High Fidelity loudspeakers

ALTEC Lansing Biflex loudspeakers have an efficient frequency range far greater than any other type of single voice-coil speaker and equal to or exceeding the majority of two or three-way units. This truly amazing frequency range which is guaranteed when the speaker is properly baffled, is the result of the ALTEC developed viscous damped concentric mid-cone compliance.

This unusual compliance serves as a mechanical crossover, providing the single voice-coil with the entire cone area for the propagation of the lower frequencies and reducing the area and mass for the more efficient reproduction of the higher ranges. Below 1,000 cycles per second the inherent stiffness of the Biflex compliance is such that it effectively couples the inner and outer sections of the cone into a single integral unit.

The stiffness of the compliance is balanced to the mechanical resistance and inertia of the peripheral cone section so that the mass of this outer section effectively prevents the transmission of sounds above 1,000 cycles beyond the mid-compliance and the cone uncouples at this point permitting the inner section to operate independently for the reproduction of tones above 1,000 cycles. Proper phasing between the two sections is assured by the controlled mechanical resistance provided by the viscous damping applied to the mid-compliance.

Biflex speakers can be considered to fill the complete speaker necessity for any system or as the bass speaker component for more comprehensive systems intended to cover the entire audio spectrum.

Have the pleasure of listening to an ALTEC Biflex loudspeaker at your dealer's. If your ear is in tune, you'll take ALTEC home.

ALTEC Biflex speakers are available in 8", 12" and 15" diameters.

Illustrated above is the ALTEC 412B 12" Biflex with 40-15,000 cps guaranteed range.

Price: \$51.00

Write for free catalogue



ALTEC LANSING CORPORATION, Dept. P12
1515 S. Manchester Avenue, Anaheim Calif.
161 Sixth Avenue, New York 13, N.Y.

12-8A



EARN MORE MONEY...GET INTO ECTRONICS - RADIO

Learn ALL 8 PHASES in ONE MODERN HOME-STUDY COURSE

At Home - In Spare Time

YOU GET ALL THIS NEWEST PRACTICAL EQUIPMENT

- · Parts to build a modern TV set, including all tubes plus a large screen Picture Tube
- · Parts to build a powerful Superhet Receiver, standard broadcast and short wave
- Parts to conduct many experiments and build Continuity Checker, RF Ocillator, TV Circuits, Audio Oscillator, TRF Receiver, Signal Generator
- A Valuable Professional Multitester



19 BIG KITS

YOUR NATIONAL SCHOOLS TELERAMA COURSE COVERS ALL 8 PHASES

- TELEVISION, INCLUDING COLOR TV RADIO, FM AND AM INDUSTRIAL ELECTRONICS

- 4. SOUND RECORDING AND HI FIDELITY
- 5. PREPARATION FOR FCC LICENSE
- AUTOMATION
- 7. RADAR AND MICRO WAVES
 - COMMUNICATIONS

YOU ARE NEEDED IN THE TELEVISION-ELECTRONICS-RADIO INDUSTRY!


You can build a secure future for yourself if you get into Electronics NOW! Today's shortage of trained technicians creates tremendous opportunities. National Schools Shop-Method trained technicians are in constant and growing demand for high-pay jobs in Broadcasting and Communications, Electronic Research, Servicing and Repair, and many other branches.

Let National Schools, a Resident Technical School for over 50 years train you for today's unlimited opportunities in electronics! Our Shop Method trains you to be a MASTER-TECHNICIAN, Completely up to date, developed by experienced instructors and engineers, your Telerama Course will teach you all phases of the industry quickly, clearly and correctly. You can master the most modern projects, such as Color TV, printed circuits - even prepare for FCC License without taking a special

course. You can handle sales, servicing, manufacturing, or make good money in your own business. SEND FOR FACTS TODAY!

EARN AS YOU LEARN. Many of our students earn their entire tuition and more in Spare Time jobs we show them how to do while learning.

YOU GET EVERYTHING YOU NEED -Clear, profusely illustrated lessons, shop-tested manuals, modern circuit diagrams, practical job projects – all the valuable equipment shown above - many other materials and services - consultation privilege with our qualified staff, and Graduate Employment Service. EVERYTHING YOU NEED for outstanding success in Flectronics







Fully illustrated "Career" Book in TV-Radio-Electronics, PLUS actual sample lesson-yours at no cost, no obligation.
CLIP COUPON NOW . . . MAIL IT TODAY!

APPROVED FOR G.I. TRAINING

NATIONAL SCHOOLS

4000 S. FIGUEROA ST., LOS ANGELES 37, CALIF.

TECHNICAL TRADE TRAINING SIN

GET FAST SERVICE - MAIL NOW TO


NATIONAL SCHOOLS, DEPT. R2G-127 4000 S. FIGUERGA ST. LOS ANGELES 37, CALIF.

Rush free TV-Radio "Opportunity" Book and sample lesson. No salesman will call.

ADDRESS _ EONE ___STATE

Check if interested ONLY in Resident School training at Los Amgeles VETERANS: Give date of Discharge ...

quality makes the difference in the FAIRCHILD cartridge



1 Precision ground diamond stylus fitted to stylus arm. 2 Center beam support insures precise placement of stylus arm. 3 Special alloy aluminum stylus arm-low moving mass provides improved tracking. 4 Micradjust Screw-permits exact factory setting of damping, assures uniform flux gap and proper centering of stylus arm. 5 Moving coil wound on nylon bobbin with triple gold plated wire. 6 Special composition silicone rubber damping ring. 7 Alnico V magnet for greatest energy product has special alloy flux return path for maximum sensitivity. 8 Mylar vane anchors coil. Flexure pivot construction provides extreme freedom of motion. 9 Rubber impregnated molded base impervious to moisture absorption. 10 Gold plated terminal lugs.

FAIRCHILD RECORDING EQUIPMENT CO., Long Island City 1, N. Y.

Enclosed find 10c for informative booklet "In the Groove" and complete literature.

NAME	-
ADDRESS	_
CITY & STATE	

Carl & Jerry (Continued from page 16)

wrong, it's an electric train; and I can just see you and your daddy playing with it under the tree on Christmas morning," Santa said dreamily, with his eyes closed.

"You hear that, Ronnie; you hear that?"
Timmy shouted, bouncing up and down on Santa's lap in excitement.

"And," Santa continued, "I wonder how Ronnie would like a fine transistor radio kit that he and his daddy could put together?"

The boys could see Ronnie nodding his head up and down so vigorously that his sock cap slid down over his eyes. For the moment, all the sophisticated cynicism of late childhood had deserted him.

Timmy was so excited he could not sit still; so Santa carefully set him on his feet and watched him and Ronnie making their way down the aisle. If you watched very, very closely, you could have caught a secret sign of mutual approval, made by circled thumb and forefinger, being exchanged by Mr. Bixby in the balcony, Santa Claus, and two boys who casually followed Ronnie and Timmy through the crowded store.

One of the boys was short and plump and dark, the other with glasses was tall and blond and athletic; but on the face of each was exactly the same happy, contented, "Christmassy" smile.



... "You hear that, Ronnie; you hear that?" Timmy shouted, bouncing up and down on Santa's lap ...

Always say you saw it in-POPULAR ELECTRONICS

This book is a Gold Mine Send for it immediately!





REVEALS HOW YOU CAN GAIN QUICKER SUCCESS OR TURN YOUR HOBBY INTO A WELL-PAID CAREER IN RADIO . . . TELEVISION . . . ELECTRONICS

Whether you're an amateur . . . a hobbyist . . . or already in electronics . . . Let us show you how to have a bright career in

LECTRONIC TELEVISION! RADIO

TURN YOUR HOBBY INTO A HIGH-PAY CAREER!

Today thousands of electronics hobbyists have an opportunity to turn their hobbies into profits. It's the "Age of Electronics"! Trained men are in crucial demand! You may be "outside" the electronics industries now, working on a job you enjoy far less than experimenting, building, transmitting, receiving; working for less money than is being paid to electronics engineering technicians. But your "true love" is electronics. Why not awaken to your opportunities—now?

GOOD PAYING JOBS FOR TRAINED MEN!

This is typical of the high-level opportunities available to CREI-trained men:

"Just about four months have passed since I made my first recruiting trip to CREI. As a result of that visit Messrs. Kohs, Plante and Wenger are now members of the Laboratories and Mr. Kresge soon will be . . . we have some ."-Bell openings now and will have others . ."—I Telephone Laboratories, Murray Hill, N. J.

YOU NEED ADVANCED TRAINING

Sure you have some experience. But the fellows with only partial technical knowledge move slowly, or stand still while you—the man with advanced technical training—plunge ahead in the golden world of electronics opportunities.

NECESSARY TRAINING IN MINIMUM TIME

Use spare-time hobby hours for CREI Home Study as thousands of successful technicians have done since 1927. Get concentrated training in minimum time, then step into a good job and enjoy good pay in the mushrooming electronics industry.

Thousands of men before you have benefited quickly from CREI Home Study training. Thousands of CREI graduates are now employed in industry here

and abroad. Here is what just one has to say:
"In this time of less than two years, I have almost doubled my salary and have gone from wheman, to engineering assistant and now to junior engineer. I have CREI to thank."—Frank A. Eckert, 22 Clover Lane, Levittown, Pa.

SEND FOR FREE BOOKLET. IT TELLS YOU HOW

How to gain career success in the tremendous electronics industries. It pinpoints opportunities which exist. By 1960, the electronics industries will do no less than \$15 billion worth of business per year, not counting military orders. Elec-tronics is the ONE field of maximum opportunity in this electronic age.

FAMOUS FOR 30 YEARS

CREI is known and respected throughout the Electronic world. Since 1927 we have trained thousands in the military, industry and government. "ASK ANY ENGINEER."

VETERAN?

If you are eligible for training under the new G.I. Bill of Rights, check coupon for full information.

LIKE TO STUDY IN WASHINGTON?

CREI also offers resident instruction at same high level day or night. Clusses start often. Check coupon for Residence School catalog. Qualified residence grad-nates earn degree: "Associate in Applied Science."

To help us answer your request intelligently, please give the following information:	MAIL THIS COUPON . TODAY!
EMPLOYED BY	CAPITOL RADIO ENGINEERING INSTITUTE
TYPE OF	ECPD Accredited Technical Institute Curricula—Founded in 1927 Dept. 1212-D, 3224 16th St., N. W., Washington 10, D. C. Send booklet "Your Future in the New World of Electronics" and
SCHOOL BACKGROUND	Send booklet 'T to retain the New York of the CHECK Electronic Engineering Technology
	GREATEST nology Aeronautical Electronic Engineering Technology
ELECTRONICS ENPERIENCE	
IN WHAT BRANCH OF ELECTRONICS ARE	NameAge.
YOU MOST INTERESTED?	Street
	City Zone State Zone Check: Home Study Residence School Korean Veteran

December, 1957



NEW! EMC Model 301 Speedi Tube Tester

Precision crafted for checking tubes in seconds.
Only 2 settings to make.
Checks for shorts, leakages, and quality. Over 375 tubes now listed, includ-ing 0Z4 tube. New listings available. Saves precious time and quickly pays for itself. Also available with

nate picture tubes)....

itself. Also available with 71½" meter.

Model 301P, illustrated with 4½" plastic front meter, in oak carrying case, \$47.50; In Kit Form, \$33.20.

Model 301C, Sloping Counter Case, \$46.50; Kit, \$32.60.

Model PTA, Picture Tube Adaptor (to check and rejuvepate picture Tube Adaptor (to check and rejuvepate picture Tube (to check and rejuvepate picture Tube (to check and rejuvepate picture Tube)



NEW! EMC Model 108 Handi Tester

The only appliance and auto battery tester in its price class to use a D'Arsonval, instead of an iron vane type meter. You get exclusive advantages of maximum accuracy, maximum scale length, and minimum battery replacement cost . . . at no extra cost. Complete with test leads and instruction manual. Wired, \$15.95; In Kit Form, \$12.95.

NEW! EMC Model 905-6A Battery Eliminator, Charger, and Vibrator Checker

A MUST for auto radio service. Features continuously variable voltage output — in either 6 or 12 volt operation. Checks all 6



NEW! Model BEA, Battery Eliminator Adaptor (for Transistor Radio Checking) Wired, \$9.70

Yes, tell me more, send me- of the complete EMC line.	-FREE-a detailed catalog
NAME	PE-1;
STREET	
CITY	STATE

Electronic Measurements Corp. 625 B'way • New York 12, N. Y. Ex. Dept. 370 B'way, N. Y. 13

FROM OUR READER

Out of Luck

Can you give me addresses of companies that want wireless operators? I'd like to join the U.S. Merchant Marine as a wireless operator. I am 18 years old, a Dutchman, and hold a second class ticket.

> R VAN DEN BERG Singapore, Malaya

In order to work on an American ship, you would require a Federal Communications Commission ticket. Only U.S. citizens—with very rare exceptions--can get such a ticket. That goes for airlines, too.

 Is it possible to make a transistor metal locator cheaply?

> PHILIP SHAW, JR. Redondo Beach, Calif.

Not only would it be more expensive to do so but you would probably sacrifice sensitivity as well because of oscillator power requirements.

Can We Help?

• In a recent issue you described some of the possible uses of an electronic paging system. You also mentioned a company called "Page Boy, Inc." This kind of a system seems to have possibilities in the Naval shipyard in which I am now serving, and I would be very grateful if you could give me the names and addresses of some of the companies that make the equipment.

PETER COSSETTE Cmdr. R.C.N. Victoria, B. C.

Two of the manufacturers of this equipment are:

Page Boy, Inc. Stromberg-Carlson 1724 E. 12th St. 1710 University Ave. Brooklyn, N. Y. Rochester, N. Y.

On page 92 of the October issue you mention a "Bambinophon." Who sells it?

> G. JENTZEN Washington 10, D.C.

I saw your article about the "Bambinophon" and was wondering if it was for sale in this country.

> VERNE ARMSTRONG Raymond, Minn.

Saw the story on the transistor tape recorder for the small fry. Where can I get it?

MICHAEL AXELROD Uniontown, Pa.

As far as we know, the "Bambinophon" recorder is available only from:

> Dr. Windhaus & Co. 35 Graf Adolph Str. Dusseldorf, Germany

In the August issue you describe a Metz portable Always say you saw it in-POPULAR ELECTRONICS

Do you like to experiment ... to build ... to create?

Then there's an excellent future for YOU in **ELECTRONICS - RADIO - TV**

No experience necessary. Central's complete, approved training will qualify YOU for highpay Electronic career in shortest possible time ... at minimum cost. Practical "Progressive Plan" prepares you in-a-hurry for basic Electronic

Technician and Radio-TV Servicing opportunities. Each additional phase you complete steps up your earnings . . . qualifies you for better, higher-pay positions. Here is real training protection.


Central-Trained Men Hold Top Jobs — Earn High Salaries!



ASSOCIATE ENGINEER Trans World Airlines



Wayne M. Lowis FIELD ENGINEER 1.8.M. Corporation Since 1931, Central has trained over 50,000 young men and women. Graduates are periodically interviewed and employed by many of America's foremost industrial giants. Just look at the outstanding positions held by these recent Central graduates:



ENGINEERING TECHNICIAN

Boeing Airplane Company

STUDIO TECHNICIAN WDAF-TV, R. C., MO.



ELECTRONIC TECHNICIAN Reminaton Rand Univac

Two Quick Ways to Train

QUALITY ASSURANCE

Atomic Energy Commission

HOME STUDY-Train in your spare time . . . without giving up present occupation. Build-keep powerful Radio Receiver, Multi-Tester, TV-Oscilloscope with 5-inch Cathode Ray Tube. Experiment with Transistors -other new electronic equipment. Full preparation for First and Second Class FCC Licenses. Easy, step-by-step instructions. Transfer to resident training after preliminary home study if you desire. Inspected and ACCREDITED by the National Home Study Council. RESIDENT—Regularly scheduled classes for full time students. Outstanding technical facilities . . . staff of highly competent electronic instructors. Over 21 class-rooms and laboratories plus modern TV broadcast studio. Courses in Radio-TV Servicing, Broadcasting, Electronic Engineering Technology. "Electronics, Radio, and Television Technology" course ACCREDITED by Engineers' Council for Professional Development as engineering technician program. Graduates receive "Associate of Science" degree—recognized as proof of top-level training. Housing assistance. Part time employment available



True facts about Electronics career are yours in Central's FREE BOOK, "Your Future in Electronics." Send for your copy!

Clip and Mail TODAY — No Obligation

ELECTRONICS DIVISION — Central Technical Institute Dept. A-127, 1644 Wyandotte Street, Kansas City 8, Missouri

Tell me more about how Central training can qualify ME for high-pay career in Electronics. Check field(s) of interest below if you wish.

- ☐ RADIO
- ☐ TELEVISION COLOR TV
- ☐ ELECTRONICS GUIDED MISSILE
- ATOMIC ENERGY

C. L. FOSTER

☐ OTHER

- ☐ RADAR
- ☐ AUTOMATION SEISMOGRAPH SURVEY
- AIR TRAFFIC CONTROL ☐ NAVIGATION
- TECHNICAL WRITING
- TECHNICAL DRAFTING
- AIRCRAFT MANUFACTURE COMMERCIAL AVIATION
- U.S. CIVIL SERVICE U.S. ARMED FORCES
- YOUR OWN BUSINESS

CHECK ONE:

RESIDENT TRAINING

HOME STUDY

Name Address _

VETERANS: le Korean Vet, give approx. discharge date

December, 1957

Centralab Ceramic Transmitting Capacitors



- 60 to 90% smaller
- 50 to 75% less expensive
- handle up to 300% more r-f power
- lower internal inductance.

You don't have to take our word for it. Here's what a satisfied user has to say — "We have found that Centralab capacitors are a 'must' in high-power r-f work. They are the only ones whose internal inductance is low enough to do the job."

They're ideal for stationary and mobile transmitters, tuned tank circuits, antenna circuits, and other applications where high-voltage, high-frequency circuits are required.

CRL capacitors have extremely low pf (down to .1%) and inductance. Retrace characteristics are stable. Their "double cup" design provides greater strength and long leakage paths...prevents arcing.

You can choose from 39 types...11 terminal styles. Capacitance, 3 to 1000 mmf, 5 kv to 20 kv d.c. Low moisture absorption meets applicable MIL specifications.

Get your CRL Series 850 ceramic transmitting capacitors from your Centralab distributor. They're shown on page 39 of Catalog 30. If you don't have a copy, ask your distributor for one, or write direct to Centralab.



A DIVISION OF GLOBE-UNION INC.
994L EAST KEEFE AVENUE * MILWAUKEE 1, WISCONSIN
In Canada: 804 MI Pleasant Road * Toronto, Ontario

Letters

(Continued from page 20)

radio. Where would I be able to get one of these?

Leigh Ierlau
Atlanta 9, Ga.

The manufacturer is:

Metz Apparatefabrik Fuerth/Bayern, Germany

While glancing through your July 1956 issue, I noticed an article called "Closed-Circuit Television—New Communications Tool." In it you mention a system called "Visicall." Could I have the name and the address of the manufacturer?

H. D. LESHER Vegas Video Sales Service Las Vegas, Nev.


The manufacturer is:

Sperti Faraday, Inc. Adrian, Mich.

Dep't. of Conflagration?

The photo shows a "horn" built into my fireplace. When I don't use the fireplace for heat, I use it for hi-fi. Santa can use the door.

I find it gives amazing results, costs very little, and you can even use the fireplace screen for grille cloth. Please note that the flue should be plugged



with newspapers. But be sure to unplug it when you light it up—the fireplace, that is.

Howard L. Wilbur San Diego, Calif.

Sounds like a spark-ling good idea.

Pats On The Back

■ In the September issue I read and enjoyed the article "Radio Keeps You in Touch." I took special interest in the section on mobile radios. I would like to have one of these units in my car but have one question: how would you go about getting service if you were to leave the vicinity where you originally had the equipment installed?

J. F. RICHMOND Joppa, Maryland

If you are talking about phone company installations, you would have to get a new installation from your phone company if you moved out of a particular area.

Could you please transmit to me all relevant in-

Always say you saw it in-POPULAR ELECTRONICS



December, 1957

formation on the well-modulated girl on the June cover of Popular Electronics. It is impedance that I know so that I will be able to reactance. All details received will be kept in strictest fidelity by yours truly.

Andrew Nagy Hamilton, Ontario

All data on this device represents a well-modulated trade secret.

The Women Again

■ In the August magazine, Dave Kavanaugh wanted to know if women did not read POP'tronics. I don't know about "the women," but I read every issue from "kiver to kiver." I'm also a charter member and have every issue that has been published. I only wish you would publish it more often and put more in it to help hams pass their exams for the various licenses.

RUBY H. LYERLY, KØGKV St. Louis, Mo.

In answer to reader Dave Kavanaugh's letter, women do read P.E.; at least this one does. I like your column for the Novice Hams.

Carolyn Thompson Marblehead, Mass.

I will join Margaret Le Fevre (October issue) as another of your estimated 3-4% feminine readers. My husband and I first heard of POP'-

tronics a year ago and subscribed immediately. I first read Carl & Jerry, Short-Wave Report, and Among the Novice Hams; then any other articles I can understand. Herb Brier's current series of lessons is exactly what I need as I have had difficulty finding textbooks simple enough for a beginner to understand.

RUTH S. CONGRAM, KN9JCN Monticello, Ind.

The girls are swamping us. Any more questions about women?

Back Issues

■ I am trying to locate a copy of the May 1955 issue. It is not available from your Circulation Department and I have been wondering whether any of your readers could supply me with this issue. I am willing to pay any reasonable price, including postage.

CHARLES DUNLOP 1902 Sheridan Road Evanston, Ill.

These are the issues that are currently out of circulation:

May 1955 June 1955 December 1956 February 1957

Some More Assists

I have just read "Radio Keeps You In Touch" in the September issue and enjoyed it very much. For some time our office has been interested in obtaining a communication system for use between

New Transcription-Type Tone Arm Makes Collaro World's First True High Fidelity Changer



FREE: Colorful new catalog, containing guide on building record library plus complete Collaro line.

From Collaro Ltd., world's largest manufacturer of record playing equipment — comes the most significant development in years — the exclusive new transcription-type tone arm, which transforms the conventional record changer into a TRANSCRIPTION CHANGER, with features of the finest professional equipment.

The arm is a one-piece, spring-damped, counter-balanced unit which will take any standard high-fidelity cartridge. It is free of any audio spectrum resonances.

Stylus pressure between the first and last records in a stack remains virtually constant at less than a gram of difference, compared to 4 to 8 grams on conventional changers. Vertical and horizontal friction are reduced to the lowest possible level, insuring longer life for records and styli.

In its superb performance, the new Collaro Continental, Model TC-540, meets the rigid requirements for high fidelity equipment, offering professional quality at a record changer price. The Continental is \$46.50. Other Collaro changers are priced from \$37.50 up. (Prices slightly higher west of Mississippi.)

ROCKBAR Corporation WRITE TO DEPT. E-012.
ROCKBAR CORPORATION
MAMARONECK, N. Y.



Clip and Mail the Coupon Below-Now!

Train in Spare Hours at Home for the Best Jobs and Big Pay in

Radio-Television

-my new, faster way!

Want Proof? Send for my big FREE CATALOG and Sample Lessan. Let the facts speak for themselves!

Why wait-get into Radio-Television fast! I will train you in as little as 10 months to step into the top paying Radio-Television field as a much-needed Service Technician! You will train entirely at home in your spare time...which means you can train as fast or as slowly as you

like. You have a choice of THREE Sprayberry Training Plans... one exactly suited to your needs. My easier-than-ever payment terms make it possible for you to get set for the good jobs in Radio-Television without the slightest strain on your budget! Get the true facts... just mail the coupon for my big new 56 page fact-filled catalog plus actual sample lesson—both FREE.

REALLY PRACTICAL TRAINING-NO PREVIOUS EXPERIENCE NEEDED

My students do better because I train both the mind and the hands. Sprayberry Training is offered in 25 individual training units, each includes a practice giving kit of parts and equipment . . all yours to keep. You will gain priceless practical experience building the specially engineered Sprayberry Television Training Receiver, Two-Band Radio Set, Signal Generator, Audio Tester and the new Sprayberry 18 range Multi-Tester, plus other test units. You will have a complete set of Radio-TV test equipment to start your own shop. My lessons are regularly revised and every important new development is covered. My graduates are completely trained Radio-Television Service Technicians.

NEWEST DEVELOPMENTS

Your training covers U H F, Color Television, F M, Oscilloscope Servicing, High Fidelity Sound and Transistors.

MAIL THE COUPON—See what's ahead in Radio-TV...No Salesman Will Call On You!

The coupon below brings you my big new catalog plus an actual sample Sprayberry Lesson. I invite you to read the facts . . . to see that I actually illustrate every item in my training. With the facts in your hands, you will be able to decide. No salesman will call on you. The coupon places you under no obligation. Mail it now, today, and get ready for your place in Radio-Television.

SPRAYBERRY ACADEMY OF RADIO-TELEVISION

1512 Jarvis Avenue, Dept. 105-W, Chicago 26, Illinois

Mail This Coupon for Free Facts and Sample Lesson



Please rush all information on your ALL-NEW Radio-Television Training Plan. I understand this does not obligate me and that no salesmae will call upon me. Include New Calalog and Sample Lesson FREE.

Name_____Age___

City____Zone___State_

• THIS NEW PROGRAM designed by MacFarlane Industries will enable the novice or advanced student in electronics to develop the highest levels of capability in the applications of practical electronics. Although MacFarlane Industries courses are not intended as a substitute for university, college, or vocational training, the courses and kits provided can be a useful influence in an individual's career in electronics. This particular program is the key to a far more complete and satisfying education than mere formal educational institutions.

The philosophy governing this program is based on the ability of students to arouse and stimulate their interest to the point that the usual drudgery, difficulty and consequent boredom which often attend training efforts are eliminated. Results indicate that a dynamic, alert and vitally creative individual emerges.

METHODS OF TRAINING

All text materials, experiment kits, etc. are produced on automatic electronically controlled equipment. Problem games and examinations



are all electronically evaluated. In order that each individual gets full opportunity to examine and develop skill in the operation of specialized instruments, an electronic com-

puter schedules shipment of kits and instruments to correlate with the study pace of each individual, thus even though groups begin their effort simultaneously there is no re-

quirement to either rush your studies or to be delayed by others.



SEND TODAY FOR

INFORMATION ON TRAINING AID KITS

MACFARLANE INDUSTRIES EDUCATIONAL DIVISION P.O. Box 33 . Redondo Beach, California

Please send me free, complete information on Training Aid Kits.

NAME	AGE
ADDRESS	
CITY	STATE

Letters

(Continued from page 24)

office and automobiles. If possible I would like to obtain the addresses of companies that manufacture equipment of this type. Class A Citizens' Band radios sound promising and should be ade-

> L. A. PARKS, JR. Parks Realty Co. Statesville, N. C.

Manufacturers of this type of equipment are: General Electric Motorola 4501 W. Augusta Blvd. Electronics Park Chicago 51, Ill. Syracuse, N. Y. Radio Corporation of America Camden, N. J.

· You list radios for the Citizens' Band. Could you tell me who sells them?

HAROLD B. COMER Elkton, Va.

For Class B:

Vocaline Coulter St. Old Saybrook, Conn.

and perhaps:

Cletron, Inc. Cleveland 3, Ohio

More on the "VHF Ear"

• I built the "VHF Ear" (July '57). It works quite well with the 16" piece of stiff copper wire but I was wondering if a longer antenna would bring in a better signal?

DAVID GETCHELL Rockville, Conn.

No, it would not. The 16" wire is resonant. You would lose sensitivity with a larger antenna.

I took a vacation in Texas this year and flew via American Airlines. I really had fun with the "VHF Ear" except when my wife was nagging me: "Let me hear" . . . "I want to listen" The reception was perfect. We landed in El Paso and had a four-hour layover. It really went fast because we were listening on the "Ear."

ROBERT G. ERICSON San Diego, Calif.

The "Ear" is one of our most popular projects. Everyone seems to be building it.



Meter Your Enlarger Exposures (October, 1957, page 77): Referring to the schematic and pictorial on page 78, the lead from switch \$2 should be connected to pin #1 of the OA2 tube, not to pin #5. This change is necessary to "isolate" PC1 during the first step of the calibration procedure. Pins #1 and #5 are joined internally in the OA2 tube by a jumper, so that removing tube opens circuit.

Always say you saw it in-POPULAR ELECTRONICS



RADIO-TV and

T A PRICE OU CAN AFFORD!



Think of it— a complete training program including over 120 lessons, Eleven Big Radio-Television Kits, Complete Color-TV Instruction, Unlimited Consultation Service...

ALL at a really big saving to you. How can we do this? Write to us today... and find out!

And what's more - you can (if you wish) OPEN YOUR OWN RTS-APPROVED AND
FINANCED RADIO-TV SERVICE SHOP

We Want 100 More Shops for 1957

This 35 year old training organization — called RTS, that's Radio-Television Training School — wants to establish a string of Radio-TV Repair Shops in principal cities throughout the U. S. So far, 36 such shops are NOW IN BUSINESS AND PROSPERING. We are signing contracts with ambi-tious men to become future owners and operators of these shops in all areas.

> FOR UNSKILLED INEXPERIENCED MEN ONLY -WE TRAIN YOU OUR WAY!

> > We must insist that the men we sign up be trained in Radio-TV Repair, Merchan-dising and Sales by our dising and training methods—because WE KNOW the requirements of the industry. Therefore, we will TRAIN YOU . . . we will show you how to earn EXTRA CASH. during the first month or two of your training period, YOU
> > KEEP YOUR PRESENT
> > JOB. TRAINING TAKES
> > PLACE IN YOUR OWN
> > HOME, IN YOUR HOME, IN

Bat mitt

RADIO-TELEVISION TRAINING SCHOOL

*tubes

excluded

vou build

all these units

5100 S. VERMONT AVENUE LOS ANGELES 37, CALIFORNIA



CUT OUT AND MAIL - TODAY!



300

SEND ME FREE — all of these big opcortunity books — "Good Jobs in TV-Electronics," "A Repair Shop of Your Own" and "Sample Lesson." I am interested in:

Radio-Television	(Automation)

City & State -

APPROVED SERVICE SHOP

Get your free book on the

FAMOUS RTS BUSINESS PLAN

find out how you can open

A REPAIR SHOP OF YOUR OWN

We supply and finance your equipment

When you are ready and qualified to operate one of our RTS-Approved TV Repair Shops WE WILL SUPPLY AND FINANCE EVERY BIT OF EQUIPMENT YOU NEED TO GET STARTED Flus an inventory of parts and supplies. In other words we will stake you AN OFFER NEVER MADE BEFORE BY ANY TRAINING ORGANIZATION. Under the RTS Business Plan you receive:


- An electric sign for the shop front. Complete lanoratory of test equipment. Letterheads, calling cards, repair tickets, etc. Basic inventory of tubes, parts, supplies, advertising and promotional material.

- 6. Plans for shop arrangement.
 7. Instructions on how to go into business.
 6. Continuous consultation and help.
 9. The right to use RTS Seal of Bonzoal, and the
- RTS Seal of Approval, and the RTS Credo. The right to use the Famous Trade Mark.

FREE

RTS' Membership in The Association of Home Study Schools is your assurance of Reliability, Integrit Quality of Training. Integrity,





Five of the country's largest electronic parts supply houses this month announced the publication of their 1958 catalogs. Free for the asking, several of these catalogs feature special components and kits unavailable elsewhere.

Allied Radio (100 N. Western Ave., Chicago 80, Ill.) has a complete line of kits designed for the do-it-yourself enthusiast, including test equipment and hi-fi gear. The Knight label, which is Allied's own, has been appearing on well-constructed kits for many years and the new line continues the tradition of high quality at low cost.

Burstein-Applebee (1012-14 McGee St., Kansas City 6, Mo.) presents a fine selection of standard tools and household appliances at discount prices in their catalog, in addition to standard electronic components. The bargain hunter will do well


to look over B-A's "special purchase" items starting on page 132.

Lafayette Radio (165-08 Liberty Ave., Jamaica 33, N. Y.) features many exclusive imports in the electronic and photographic area. In addition, there are Lafayette's own high-fidelity components, available in both kit and factory-wired form. And of course, there's a special section devoted to transistor kits and components for the POP'tronics readers with that particular passion.

Newark (223 W. Madison St., Chicago 6, Ill. and 4736 W. Century Blvd., Inglewood, Calif.) stands ready to serve our West Coast readers with a full line of components for the hobbyist and industrial user. A number of specialty manufacturers and products are listed.

Radio Shack (167 Washington St., Boston 8, Mass.), has a well organized catalog featuring industrial, servicing and high fidelity components. Radio Shack's own line of hi-fi is featured under the "Realistic" label. Check their little 10-watt amplifier and speaker as an ultra-economical system for the newcomer to audio.

All in all, our distributors are doing a fine job in presenting not only the standard brand electronic merchandise but many special items worth serious consideration by the wise shopper.



NEW SONOTONE CA-12 12" CO-AXIAL LOUDSPEAKER

The price will be music to your ears, too!

40-14,000 cycles—elliptical cone tweeter—complete dividing network. And the price...\$19.50. That's right, \$19.50. Yet it outperforms speakers selling at three times the price. Interested? Listen to the CA-12 and be convinced.

Ask your dealer for a demonstration, or send your name and address for full details.

	Electro	nic Ap	plication	ons Div	ision	
SO	NOT	ON	E®	CORP	ORATIO	NC

Dept. LG-127, ELMSFORD, N. Y.

NAME			
ADDRESS	-		
CITY	_ZONE	STATE	

Always say you saw it in-POPULAR ELECTRONICS

BUILD 16 RADIO

CIRCUITS AT HOME

with the New Deluxe 1958 PROGRESSIVE RADIO "EDU-KIT"

only

A Practical Home Radio Course

Now Includes

* TRANSMITTER

SIGNAL TRACER

★ SIGNAL INJECTOR

CODE OSCILLATOR

* No Knowledge of Radio Necessary

* No Additional Parts or Tools Needed * Excellent Background for TV

* School Inquiries Invited

* Attractively Gift Packed

WHAT THE "EDU-KIT" OFFERS YOU

"Edu-Kit" offers you an outstanding PEACTICAL HOME RADIO COURSE at a tom price. Our Kit is designed to train Radio & Electronics Technicians, making the most medern methods of home training. You will tearn radio theory, construc-

The "Edu-Kit" offers you an outstanding PERCTICAL HOME RADIO COURSE at making see of the most medern methods of home training. You will learn radio theory, construction practice and servicing.

You will learn how to build radios, using regular schematics; how to wire and solder in professional manner; how to service radios. You will work with the standard type of funched metal chassis as well as the latest development of Printed Circuit chassis. You will learn the basic principles of radio. You will construct, study and work with You will learn the basic principles of radio. You will construct, study and work with an practice code, using the Progressive down of the Progressive Dynamic Radio & Electronics Tester 6 the eccompanying instructional material. You will receive training for the Novice. Technician and General Classes of F.C.C. Radio Amateur Licenses. You will build 16 Receiver. Transmitter. Code Oscillator, Signal Injectiver circuits, and learn how to operate them. You will receive an excellent background for Television.

Absolutely no previous knowledge of radio or science is required. The "Edu-Kit" will provide you with a best education in Electronics and Radio, Arrhimany times the complete price of \$22.55. The Signal Tracer alone is worth more than the price of the entire Kit.

THE KIT FOR EVERYONE

You do not need the slightest background in radio or science. Whether you are interested in Radio & Eiectronics because you want an interesting hobby, a well paying business or a job with a ulture, you will find the "Edu-Kit" a worth-while investment. Many thousands of individuals of all busine

ages and backgrounds have successfully used the "Edu-Kit" in more than 79 countries of the world. The "Edu-Kit" has been carefully designed, step by sten, so that you cannot make a mistake. The state of the careful o

PROGRESSIVE TEACHING METHOD

The Progressive Radio "Edu-Kit" is the foremost educational radio kit in the world, and is universally accepted as the standard in the field of electronics training. The "Edu-Kit" uses the modern educational extension of the result of the r

THE "EDU-KIT" IS COMPLETE

You will receive all parts and instructions necessary to build 16 different radio and electronics circuits, each guaranteed to operate. Our Kits contain tubes, tube sockets variable, electrolytic and paper dielectric condensers, resistors, tie strips, coils, hardware, tubing, punched metal chassis. Instruction Manuals, wire, solder, etc. Circuit chassis, instruction manuals, wire, solder, etc. Circuit chassis, special tube sockets, hardware and a self-powered Dynamic Radio & Electronics on the progressive Code Instructions and the Progressive Code Oscillator, in addition to F.C.C. type Questions and Answers for Radio Amateur License training. You will also receive lessons for servicing with the Progressive Signal Injector, a High Fidelity Guide and a Quiz Book. You receive all parts, tools, instructions, etc. Everything is yours to keep.

Reg. U.S. Pat. Off.

FREE EXTRAS

- SET OF TOOLS
- SOLDERING IRON
- ELECTRONIC TESTER

- PLIERS-CUTTERS ALIGNMENT TOOL WRENCH SET TON MANUAL HESTER UNDE AUGUSZES THE PROBLES-HOOTING BOOK MEMBERSHIP IN RADIO-TV CLUB: CONSULTATION SERVICE FOC AMATEUR LICENSE TRAINING.

SERVICING LESSONS

You will learn trouble-shooting and servicing in a progressive manner. You will practice repairs on the sets that you construct. You will learn symboling and servicing in the sets that you construct. You will learn symboling and gar radios. You will learn how to use the professional Signal Tracer, the unique Signal Injector and the dynamic Radio & Electronics Tester. While you are learning in this practical way, you your friends and neighbors, and charge fees which will far exceed the price of the "Edu-Kit." Our Consultation Service will heln you with any technical problems you may have. 6.2 Poglar Pl., Waterbury Stoni, writes: "I have repaired several sets for my friends, and made money. The "Edu-Kit" paid for itself, I was ready to spend \$240 for a Course, but I found your ad and sent for your Kit."

Ben Valer o, P. O. Box 21, Magna. Utah: "The Edu-Kits are wonderful. Here I am sending you the questions and also the answers for them. I have been in to work with Radio Kits, and like to build Radio Testing Equipment. I enjoyed every minute I worked with the different kits: the Signal Tracer works fine. Also like to let you know that I Radio-TV Club."

Robert L. Shuff. IS34 Monroe Ave..

Hintington. W. Vaz. "Thought I would drop you a few lines to say that I received my Edu-Kit, and was really amaz de the complex of the

PRINTED CIRCUITRY

At no Increase in price, the "Edu-Kit" At no Increase in Price, the "Edu-Nit" now Includes Peinted Circuitry, You build a Printed Circuitry Signal Injector, a unique servicing instrument that can detect many Radio and TV troubles. This revolutionary new technique of radio construction is now becoming popular in commercial radio and TV sets.

A Printed Circuit is a special insulated chassis on which has been deposited a conducting material which takes the place of wiring. The various parts are merely plugged in and soldered to

UNCONDITIONAL	MONEY-BACK	GUARANTEE
---------------	------------	-----------

ORDER DIRECT FROM AD-RECEIVE FREE BONUS RESISTOR AND CONDENSER KITS WORTH \$7

-	-			
	Send	"Edu-Kit"	Postpaid.	I enclose full payment of \$22.95.
\Box	Send	"Edu-Kit"	COD. I	will pay \$22.95 plus postage.

Send me FREE additional information describing "Edu-Kit."


PROGRESSIVE "EDU-KITS" INC. 497 Union Ave., Dept. 539D, Brooklyn 11, N. Y.

BUILD ALLIED knight kits

the finest electronic equipment in money-saving kit form







knight-kit "Trans-Midge" Transistor Receiver Kit

Model Y-767 \$745

Tiny, cigarette-pack-size 1-transistor radio kit-fascinating to build. Covers the local AM broadcast band with exceptional sensitivity and selectivity. Fea-

tures: ferrite core tuned coil; low-drain transistor operating for months from single penlight cell; handsome plastic case. Complete with all parts, transistor, battery and easy-to-followinstructions. (External antenna required.) A wonderful value. Shpg. wt., 8 oz.

Model Y-767. Net only......\$245 J-149. Headphones. 1 1/4 lbs. . . \$2.15 C-100. Antenna Kit. 11/2 lbs....\$1.03

knight-kit 5-Transistor Superhet Portable Radio Kit

Model Y-766 \$2995

Handsome, easy-to-build personal portable with every ultra-modern design feature: 5 transistors (up to 200 hours playing time from 9v. battery supplied);

printed circuit for easy building; big 3½" speaker; push-pull audio out-put; built-in ferrite loopstick an-tenna. Sensitive reception of AM broadcast band with exceptional tone. In ultra-smart high-impact ivory plastic case with handsome gold trim; size only 7½ x 3¾ x 1¾". With all parts, transistors, battery and instructions. Shpg. wt., 2 lbs.

Model Y-766. Net only..... \$2995

knight-kit 10-Circuit Transistor Lab Kit

Model Y-299

Sensational transistor hobby kit! Assemble the basic parts once, then complete project after project (10 in all), just by \$1575

plugging leads into proper jacks on printed-circuit board-no wiring changes needed. Make the following: AM radio; amplifier; wireless oscillator; code practice oscillator; electronic timer, switch or flasher; voice-operated, capacityoperated or photoelectric relays. Includes all parts, 2 transistors, battery, headphones, instructions for each project. Shpg. wt., 3 lbs.

Model Y-299. Net only......\$1575



knight-kit 2-Transistor Pocket Radio Receiver Kit

It's fun to build this pocket-size two-transistor radio-enjoy loud, clear local broadcast band reception wherever you go! Completely self-contained with built-in ferrite loopstick antenna—no external antenna needed. Extremely efficient reflex type 2-transistor circuit actually does the work of 3 transistors! Printed circuit board reduces building time to about one hour. Has air-dielectric variable capacitor for easy, accurate station tuning. Operates for months and months on long-life alkaline battery supplied. Sensitive miniature earpiece provides remarkably fine tone. Complete with all parts, including plastic-impregnated case, earpiece, battery and transistors. 4 x 33/4 x 13/4". Shpg. wt., 11/2 lbs.

Model Y-262. Net only \$1465

SEE DOZENS OF OTHER GREAT knight-kits IN THE BIG 404-PAGE ALLIED 1958 CATALOG



IREE Send for it

Get our 404-page 1958 Catalog featuring more than 50 ALLIED KNIGHT-KITS: Hi-Fi, Hobbyist, Instrument and Amateur Kits. Send for it now.



BROADCAST RECEIVER KIT. Y-735 \$17.25



"OCEAN HOPPER SW RECEIVER KIT Y-740 \$11.95



ELECTRONIC LAB KIT Y-265 \$12.65



RECEIVER KIT Y-765 \$3.95

ORDER FROM ALLIED RADIO

100 N. WESTERN AVE., CHICAGO 80, ILL.

GET THE MOST FOR YOUR MONEY IN ALLIED knight-kits

EASIER TO BUILD because KNIGHT-KIT "Step-and-Chek" instructions are marvels of simplicity—so easy to follow!

LOWEST COST because ALLIED'S giant buying power brings you biggest sovings. Save most with KNIGHT-KITS!

LATEST DESIGN-each ALLIED KNIGHT-KIT incorporates the very latest circuitry for topquality performance!









knight-kit Transistorized Code Practice Oscillator Kit

Model Y-239 \$395 Advanced-design code practice oscillator-ideal for beginners learning the code. Uses transistor circuit-operates for months from a single penlight bat-

tery. Has clear, crisp tone of approximately 500 cycles. Includes jacks for headphone tips; screw terminals for key. Compact black bakelite case with aluminum panel, only $2\% \times 3\% \times 1\frac{1}{2}$ ". Complete with all parts, transistor, battery and step-by-step instructions for quick, easy assembly. (Less earphones and key.) A fine code practice kit at very low price. Shpg. wt., 1 lb.

Model Y-239. Net only......\$395

knight-kit Photo-Electronic Relay Kit

Model Y-702 \$1350

Advanced design, ultra-Advanced design, uttra-sensitive photo-electronic relay—build it yourself and save! Covers 250-ft. with white light; 125-ft. with "unseen" (red filter) light

(made available in Light Source Kit listed below). Ideal as announcer. counter, burglar alarm (can be set to ring bell continuously when beam is broken). Hundreds of uses. SPST relay contacts. 6.3v. terminals provide power for accessories. 105-120 v. 50-60 cy. AC use. 6 lbs.

Model Y-702. Relay Kit. Net. \$1350 Model Y-703. Light Source Kit. With long-life sealed beam bulb and red filter. Shpg. wt., 31/2 lbs. Net. \$6.75

knight-kit 2-Way Intercom System Kit

Model Y-295 \$ 1475

Easy to build-ideal for home or office. Consists of Master and Remote unit. each with press-to-talk switch. Remote can be left "open" for switchless

answering and baby-sitting. In "closed" position, Remote is private", but can be called and can originate calls. High-gain 2-stage amplifier and 4" PM speakers. Delivers full volume from only a whisper. With tubes and 50-ft. cable (up to 200 ft. may be added). Antique white finish. Size each unit, $4\frac{3}{4}$ x $6\frac{1}{2}$ x $4\frac{3}{6}$ ". For $110\cdot120$ v. AC or DC. Shpg. wt., 8 lbs.

Model Y-295. Net only...... \$1475

knight-kit "Space-Spanner" Bandswitching Receiver Kit

Model Y-243

Thrilling 2-band receiver, easy to build, fun to operatea terrific value. Bandswitch selects exciting short wave, \$1595 including foreign broadcast, amateur, aircraft, policeand marine radio (6.5 to 17 mc), and standard broadcast. Features highly sensitive regenerative circuit. Includes built-in 4" PM speaker and beam-power output for strong

volume. Headphone connectors are available for private listening; switch cuts out speaker. Kit includes calibrated panel, punched chassis, all parts and tubes (less cabinet). Easy to build from step-by-step instruction manual. 7 x 10 x 6". For 110-120 volt, 50-60 cycle AC or DC. Shpg. wt., 5 lbs.

Model Y-243. Net only......\$1595 Y-247. Matching cabinet for above......\$2.90



HOBBYISTS! YOU GET THE WIDEST CHOICE IN ALLIED knight-kits-MOST FUN TO BUILD!



'6-IN-ONE' FLECTRONIC LAB KIT Y-770 \$8 45



CRYSTAL SET HOBBY KIT Y-261 \$2.15



WIRELESS BROADCASTER KIT Y-705 \$9.50



PHONO OSCILLATOR KIT Y-760 \$5.85



ELECTRONIC PHOTOFLASH KIT Y-244 \$28.50



PHONO AMPLIFIER KIT Y-790 \$9.45

EASY TERMS AVAILABLE

All Prices Net F.O.B. Chicago


MORE knight-kits ON FOLLOWING PAGES

everyon<u>e</u> can afford

Sensational All-New ALLIED knight-kit HI-FI Equipment

World's Finest • Custom Styled • Easiest to Build • Money-Saving






- All-New Custom Styling

- Exclusive Printed Circuit Switch
 B Inputs for Every Signal Source
 Full 18-Watts with Superb Specifications



- New Printed Circuit Switches
- Three Printed Circuit Boards
- B Inputs Full Equalization
 Full 30 Watts Custom Cobinet



- Lotest Printed Circuit Design
- Flywheel Tuning Built-in AFC
 High Sensitivity Hi-Fi Response
- Advanced Custom Styling

knight-kit Complete 18-Watt Hi-Fi Amplifier Kit

Model
Y-786
Here is a custom-styled, easy-to-build complete Hi-Fi
amplifier at unbeatable low cost. Features 8 inputs
for every possible signal source, including NARTB
equalized tape head input. Delivers full 18 watts
output at only .5% distortion; uses new RCA 6973
hi-fi output tubes; frequency resonse, ± 1 db. 2030,000 cps; tape head and magnetic cartridge sensitivity, 5 mv for 18 watts output; hum and noise level better than
60 db below 18 watts; output taps for 4, 8 or 16 ohm speakers.
Simplest assembly is made possible through use of exclusive

printed circuit switch and two printed circuit boards—no critical wiring to do. With beautifully styled custom cabinet: 4 x 13 x 8". Complete with cabinet, tubes, step-by-step instructions. Shpg. wt., 15 lbs.

Model Y-786. 18-Watt Hi-Fi Amplifier Kit. Net only \$3995

knight-kit Complete 30-Watt Hi-Fi Amplifier Kit

Y-762

Comparable to the best-and you SAVE MONEY! Advanced features include: Linear-deluxe, William-

57695
Nonly \$7.69

Model Y-762. 30-Watt Hi-Fi Amplifier Kit. Net only \$7695

knight-kit FM-AM Hi-Fi Tuner Kit

Model Y-787 \$4995

The best-looking, best-performing FM-AM tuner your money can buy! Covers full AM broadcast and 88 to 108 mc FM. Sensitivity is 2.5 microvolts for 20 db of

108 mc FM. Sensitivity is 2.5 microvolts for 2U db or quieting on FM; 3 microvolts for 10 db signal-to-noise ratio on AM. Features include: Inertia Flywheel Tundown Control (plus AFC disabling) to "lock-in" FM stations; printed circuit board for time-saving, error-proof assembly; pre-aligned RF and IF coils; tuned RF stage on FM; drift-compensated oscillator; neon glow tuning pointer; cathode follower cutout is acks one for recorder, one for amplifier: output, two output jacks—one for recorder, one for amplifier, built-in AM ferrite antenna. Ideal for use with KNIGHT-KIT amplifiers above. Includes handsome, custom-styled case, 4 x 13 x 8". Ready for easy assembly. Shpg. wt., 12 lbs.

Model Y-787. FM-AM Hi-Fi Tuner Kit. Net only......




BIG SAVINGS—assemble your own quality KNIGHT-KIT 2-Way Speaker System—it's easy! Cabinet is pre-finished—you just assemble 7 pieces, mount the speaker components and enjoy rich Hi-Fi sound. Special Jensen-engineered baffle features "ducted port" construction to enhance bass response. Kit includes Jensen 12" weefer and compression type tweeter. woofer and compression type tweeter, genuine L-pad control permits adjustment of tweeter for L-pad control permits adjustment of tweeter for best tonal balance. Impedence, 16 ohms. Assembled unit delivers frequency response of 45-14,000 cps. Enclosure measures 26 x 19 x 14". Kit includes everything required for easy assembly. Specify blonde or mahogany finish when ordering. Shpg. wt., 33 lbs.

Model Y-789. 2-Way Speaker System Kit.

Net only ... \$4995

ORDER FROM ALLIED RADIO 100 N. WESTERN AVE., CHICAGO BO, ILL.



Model Y-754

\$3995

Only \$3.99 down

knight-kit Deluxe Hi-Fi Preamplifier Kit

Sensational Hi-Fi design at new low cost! Features Sensational Hi-Fi design at new low cost: Features precise record equalization guaranteed within ½ db of recommended accuracy! Exclusive new printed-circuit switches and 2 printed-circuit boards for easy, error-free assembly; built-in power supply; response, ± 0.5 db, 10-50,000 cps; 8 inputs (including Tape Head); separate Bass and Treble controls; separate Level and Loudness controls; Rumble Filter switch; DC on all tube filaments; cathode follower output. Beautiful custom-styled case, 4 x 13 x 8". Complete with case. Shpg. wt., 12½ lbs.

Model Y-754. Preamplifier Kit. Net only......



Only \$4.45

knight-kit 25-Watt Basic Hi-Fi Amplifier Kit

Here's superb Hi-Fi performance at less than half Here's supero Hi-Fi performance at less than half the cost of a commercially assembled unit. Williamson-type linear-deluxe circuit delivers full 25 watts of virtually undistorted reproduction; use with KNIGHT-KIT preamp above. Printed circuit board. Response; ± 0.5 db, 10-120,000 cps at 20 watts. Distortion: 0.15% at 30 watts. Output Impedance: 4, 8 and 16 ohms. Includes balance control, variable damping control. Chrome-plated chassis; 6½ x 14 x 9". Ready for easy assembly. Shpg. wt., 25 lbs.

Model Y-755. 25-Watt Amplifier Kit. Net only...\$4450 Y-759. Metal cover for above. Wt., 3 lbs......\$4.25



Y.751

\$3895 Only \$3.89

knight-kit Hi-Fi FM Tuner Kit

The last word in looks, quality, performance and low cost. Covers 88 to 108 mc; features Automatic Frequency Control (with special disabling circuit); flywheel tuning; pre-adjusted RF coils; pre-aligned IF's; cascode broad-band RF amplifier; drift-compensated oscillator; illuminated lucite pointer. Sensitivity is 5 microvolts for 20 db of quieting across entire band. Cathode follower output. Ideal for use with KNIGHT-KIT amplifiers on opposite page or any amplifier. KIT amplifiers on opposite page, or any amplifier with phono-tuner switch. With custom-styled cabinet, 4 x 13 x 8". Shpg. wt., 12 lbs.

Model Y-751. Hi-Fi FM Tuner Kit, Net only.

\$3895

ORDER

FROM

SEND FOR THE 404-PAGE 1958 ALLIED CATALOG

featuring the complete KNIGHT-KIT line

See ALL the money-saving ALLIED KNIGHT-KITS-Hi-Fi, Hobby, Instrument and Hom Kits-in the BIG 1958 ALLIED Cotalog. For the best values in Kits, for everything in Electronics—get this 404-page Buying Guide now.



EASY TERMS AVAILABLE

All Prices Net F.O.B. Chicago

knight-kit TEST INSTRUMENTS: GET TOP VALUES LIKE THESE





Model Y-128 \$1695

knight-kit 1000 OHMS/VOLT VOLT-OHMMETER KIT

Low-cost 38-range VOMexceptional for quality. Features 41/2" meter; 1% precision resistors. Ranges: AC DC and output volts, 0-5000 in 7 ranges; Resistance, 0-1 meg in 3 ranges; DC ma, 0-1 amp in 4 ranges; Decibels, -20 to + 69. Black bakelite case, 63/4 x 51/4 x 43/4". Easy to assemble. Complete with all parts, including battery and test leads. Shog. wt., 3 lbs

Model Y-128. Net.....\$1695

knight-kit VACUUM TUBE **VOLTMETER KIT**



Model Y-125 **\$74**95 Printed circuit board for easy wiring. Easy-to-read 4½" meter; 200 ua movement. Zero-center scale, direct-reading db scale. Polarity reversing switch. Response, 30 cycles to 3 mc. Input resistance, 11 megs. Ranges: AC peak-to-peak v., 0-4-14-40-140-400, 1400, 4000; AC rms v. and DC v., 0-1.5-5-15-50-150-500-1500; ohms, 0-1000-10K-100K; 1-10-100-1000 megs; db scale, -10 to +5. $7\frac{3}{4}$ x $5\frac{1}{4}$ x $4\frac{3}{6}$ ". Shpg. wt., 7 lbs.

Model Y-125. Net.....\$2495

See our 1958 Catalog for the complete line of KNIGHT-KIT Test Instruments

- Oca	:110000					
	illoscop					
Sign	nal Trac	er. Sw	een Ge	nerato	r. Signa	al Gen-
	- D/A	Tantan	Fluban	1. 01.	, 5	
erat	or, R/C	rester,	riyoac	K Cnec	ker, i ri	Insisto
Che	cker, et	c. Send	i for ve	our Fre	e conv	today
**						
200						

Quantity	Model	Description
end	losed. For parcel p	ost, include postage (expre
	closed. For parcel poshipped colle	ct).

IED RADIO

37th



SOLDERING KIT

Here's a gift that means quick, expert soldering ... even for an amateur. The Weller Soldering Gun heats instantly, has fingertip "on-off" control and dual spotlights. Guaranteed for 1 year. Gift packaged kit also includes cleaning brush, soldering tool and solder.

Professional Soldering
Guns up to 275 watts—


\$1350 list and up

Heavy-Duty Soldering Kit in Metal Case\$14⁹⁵

Order for Christmas from your electronic parts distributor.

WELLER ELECTRIC CORPORATION

601 Stone's Crossing Road, Easton, Pa.








Always say you saw it in-POPULAR ELECTRONICS

RCA offers you the finest training at home in Radio-TV electronics. TV servicing, Color TV



SEND FOR THIS FREE

BOOK NOW!



RCA INSTITUTES, INC.

A SERVICE OF RADIO CORPORATION of AMERICA 350 WEST FOURTH STREET, NEW YORK 14, N.Y.

In Canada—RCA Victor Company, Ltd.,

5001 Cote de Liesse Rd., Montreal 9, Que.

Pay-as-you-learn. You need pay for only one study group at a time. Practical work with very first lesson. All text material and equipment is yours to keep. Courses for the beginner and advanced student.

1	RCA Institutes, Inc., Home Study Dept. PE-127 350 West Fourth Street, New York 14, N. Y.			
1	Without obligation, send me FREE 52 page CATALOG on Home Study Courses in Radio, Television and Color TV. No Salesman will call.			
1	NamePlease Print			
į	Address			
ĺ	City			
1	KOREAN VETS! Enter discharge date			

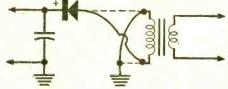
December, 1957





ANOTHER HUM CURE

If hum develops in a regenerative receiver or preamplifier which uses a transformer-powered selenium B+ supply, it can sometimes be cured simply by reversing the transformer's high-voltage secondary

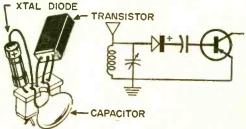


leads. The dashed lines in the schematic indicate the original wiring. The lead which previously went to the chassis should be connected to the rectifier terminal, and the lead which went to the rectifier connected to chassis.

—F. H. T.

SIMPLIFIED SUBMINIATURE WIRING

Transistor circuit wiring can be kept to a minimum by using the insert contacts of



subminiature sockets as clips. Temperature-sensitive components can be quickly and securely joined without heat, solder or the risk of damage. -W. P.

CRAYONS FOR COLOR CODING

You can prevent mix-ups in wiring when only plain or single-color radio hookup wire is at hand. Color-code your wire by rubbing it with ordinary wax crayon. A small box of crayons contains eight or more colors. If still more are needed, use two colors on the same wire.

—K.M.

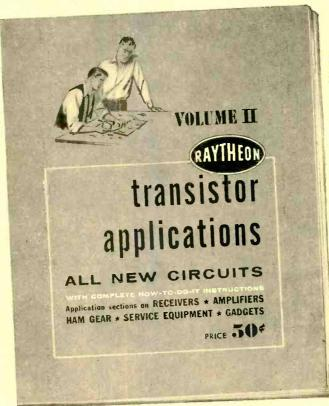
NOVEL SPEAKER REPAIR

In the course of normal handling, speakers with aluminum high-frequency caps may develop minor dents in their delicate

Always say you saw it in-POPULAR ELECTRONICS

EXPERIMENTERS, HOBBYISTS, ENGINEERS!

You should have VOLUME II of the TRANSISTOR APPLICATIONS BOOK



only 50°

Volume 1I of the Raytheon Transistor Applications Book contains a wide variety of new applications never before published. And, like popular Volume I, it's more than a collection of circuits, it contains complete construction information including wiring diagrams, illustrations and parts lists. It has complete sections on receivers, amplifiers, ham gear, test equipment and a full section devoted to a number of interesting and

useful transistorized gadgets,

There is a full section on basic transistor theory and circuit design, too, plus a section of installation and wiring hints on transistors and a lot of information on printed circuitry.

Whether or not you have Volume I, if you experiment with transistors you should have Raytheon Transistor Applications Book, Volume II. Get it from your Raytheon Tube Supplier or send 50¢ to Raytheon, Department V2.



RAYTHEON MANUFACTURING COMPANY

Receiving and Cathode Ray Tube Operations

Newton 58, Massachusetts

diaphragms. A dent can be removed without major effort by using the sticky end of a Band-Aid. Press the adhesive gently to the "wound," then pull it out.

EXPERIMENTAL PARTS FROM STARTERS

Need a neon-glow lamp and some other parts for experiments? Then save those plug-in starter switches that are used with



fluorescent lamps. Each starter contains a neon-glow lamp, a thermo-switch, and a small paper capacitor. The outside aluminum housing and inside insulating sleeve also have many uses.

BLOCK STRAIGHTENS BENT LEADS

To straighten the bent pigtail leads of capacitors or resistors, lay the wire lead on the edge of a flat surface and roll a flat block of hardwood over it with moderate pressure. This trick is handy for wires to



be used in circuits at very high frequencies where bends add inductance. -J.A.C.

STRANDED WIRE INSTALLATION

Because individual strands have a tendency to separate, many experimenters avoid the use of stranded wire. The military services, however, prefer stranded to solid hookup wire because of stranded wire's greater flexibility and resistance to vibration. For special jobs, you can do a neat wiring job by following their proce-

(Continued on page 109)

NOW YOU CAN SECURE A HIGH SALARIED • TOP PRESTIGE CAREER IN ELECTRONICS IN ONLY ONE YEAR!

ELECTRONICS is the fastest growing industry in America today, creating unlimited opportunities for high salaries, with rapid advancement in INDUSTRY AND THE ARMED FORCES for Bailey Trained electronic engineering technicians.

LARGE CORPORATIONS from coast to coast, and BRANCHES OF THE ARMED FORCES send recruiters to visit each graduating class at Bailey Tech, offering unusually high starting salaries.

BAILEY GRADUATES ARE BEING HIRED for such fascinating and interesting work as technical salesmen, research and development of guided missiles, electronic business machines and automatically controlled manufacturing plants, etc., also good RATINGS IN THE ARMED FORCES.

UP TO SEVEN TECHNICIANS are needed for every engineer...this, plus superior training is why Bailey Graduates are being paid more to start, and are advancing more rapidly than many men who have spent four years in training.

Resident training is easier and costs less than you may think! We provide housing and parttime jobs while in school, plus free nation-wide employment service for graduates. If you want to quickly enter America's fastest growing and most exciting industry, write for free booklet ... no obligation.

VETERAN APPROVED



This Minneapolis-Honeywell system controls hundreds of automatic manufacturing operations. Experience on live equipment is emphasized at Bailey and is another reason for the tremendous backlog of high pay posttions waiting BAILEY GRADUATES.

intal.	al:a	Seen	hasklas	tal.aa	al-li-usi
iately	This	tree	booklet	without	obligation

TODAY--

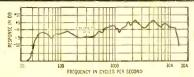
lease mail immediately this free bo	oklet without obligation		
gme	Your future Electronics		
ddress	AUTOMATION		

Always say you saw it in-POPULAR ELECTRONICS

Yours to Enjoy Electro Voice® MODEL SP12B

12" RADAX COAXIAL 2-WAY LOUDSPEAKER SYSTEM


The famous Electro-Voice SP12B RADAX coaxial speaker economically delivers the smoothest, widest range available in any loudspeaker in its price class. This is paralleled by its superb efficiency, which means full, distortion-free sound with less power from the amplifier. When these qualities are combined with the wide polar distribution afforded by the second RADAX cone element, you have fine listening pleasure—



RESPONSE CURVE

Usable Response Range—25-16,000 cps. Flat Response Range—±6 db 35-13,500 cps in recommended ARISTOCRAT folded corner horn enclosure.

Highest Efficiency—Lowest distortion with greatest sound energy output is the hallmark of SP12B superiority! This is the criterion of design excellence.



POLAR CURVE
3 discreet frequencies

Widest Polar Pattern—Just see how completely the SP12B disperses the sound evenly throughout the entire listening area, and at all frequencies,

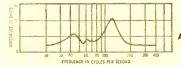
Electro Voice

ELECTRO-VOICE, INC. BUCHANAN, MICHIGAN

BUCHANAN, MICHIGAN


\$3500 NET
(Capacity 20 watts; peak 40 watts)

Compare these features!



IMPEDANCE CURVE in ARISTOCRAT enclosure

Ideal Impedance Characteristic—Here is the impedance characteristic of the SP12B in the recommended ARISTOCRAT enclosure. Every design advantage has been exploited to attain greatest transfer efficiency from the amplifier over the widest range, especially at the difficult to attain, very-low frequencies.



IM
Distortion
vs.
Power
Input

Intermodulation Distortion—Here is a plot of the distortion versus power input. Note the low distortion figure at usual room playing levels under 5 watts, and the sustained quality at even peak powers.

Augment your SP12B later with Electro-Voice's Building Block method to a still better separate multi-way system—cutouts are available for these additions on the ARISTOCRAT baffle board.

LATEST SAVES YOU 50% on your TEST INSTRUMENT & HI-FI COSTS 50 KITS & WIRED MODELS to choose from! Home, car, TV,





appliance repairs: NEW! REDI-TESTER KIT \$12.95 WIRED \$15.95



VACUUM TUBE VOLTMETER #221 KIT \$25.95 WIRED \$39.95



NEW! PEAK-to-PEAK VIVM #232 & UNI-PROBE (pat. pend.) KIT \$29.95 WIRED \$49.95



Prices 5% higher on West Coast

1000 Ohms/Volt MULTIMETER #536 KIT \$12.90 WIRED \$14.90

You build EICO KITS in one evening—but they last LIFETIME! OVER 1 MILLION in use today!



S" PUSH-PULL SCOPE #425 KIT \$44.95 WIRED \$79.95 Lowest-priced professional Scope

集庫

WIRED \$39.95



NEW! COLOR & BLACK-&-WHITE S-MC TV SCOPE #460 KIT \$79.95 WIRED \$129.50



TUBE TESTER #625 KIT \$34.95 WIRED \$49.95



#666 NEW! DYNAMIC CONDUCTANCE TUBE & TRANSISTOR TESTER

KIT \$69.95 WIRED \$109.95

RF-AF SIGNAL

KIT \$26.95

GENERATOR #324 (150 kc to 435 mcl)



TV-FM SWEEP GENERATOR #360 WIRED \$49.95



MULTI-SIGNAL TRACER #145 KIT \$19.95 WIRED \$28.95



1000 Ohms/Volt MULTIMETER #556 (41/2" METER) KIT \$16.90 WIRED \$23.50



KIT \$29.95

6V & 12V BATTERY ELIMINATOR CHARGER &

WIRED \$38.95



R-C BRIDGE & R-C-L COMPARATOR #9508 WIRED \$29.95



KIT \$9.95

Test radio, hearing aid flashlight, photo-flash, electronic equipment batteries:

BATTERY TESTER

#584

WIRED \$12.95

NEWI

SHEM

60-WATT

FIDELITY

RETMA Res. Sub.

Box #1100 KIT \$5.95 WIRED \$9.95 RETMA Cop. Sub.

Box #1120

KIT \$5.95 WIRED \$9.95

only from [HIGHEST QUALITY HI-FI at the lowest prices...

NEW

NEW!



NEW! FM TUNER #HFT90 KIT, less caver: \$39.95* WIRED, less cover: \$65.95* Cover: \$3.95 *excise tax incl.



MASTER CONTROL PREAMPLIFIER = HF61 KIT \$24.95 WIRED \$37.95

with Power Supply: KIT \$29.95 WIRED \$44.95



POWER AMPLIFIER #HF60 with ACRO TO-330 OUTPUT XFMR WIRED \$99.95




New Standard Speaker System HFS-2 \$139.95



Ultra-Linear Williamson- type INTEGRATED AMPLIFIER # HF20 KIT \$49.95 WIRED \$79.95

NEW!




Ultra-Linear INTEGRATED AMPLIFIER # HF52 KIT \$69.95 WIRED \$109.95



NEW! 12-WATT Williamsontype INTEGRATED AMPLI-FIER #HF12 KIT \$34.95 WIRED \$57.95







F YOU OWN an electronic musical instrument or a conventional instrument equipped with a pickup, chances are that the vibrato described in this article is just what you've always wanted.

A vibrato is a device which continuously and automatically varies the amplitude of the music at a low rate of speed, usually somewhere in the range of 6 to 15 times per second. For instance, it is a vibrato which produces the soul-stirring throbbing, especially in the bass notes, of a pipe organ.

Construction. Layout and wiring are not especially critical. For convenience a turret socket was used to mount the oscillator tube, V1, and its components, but a standard socket and tie points will do as well.

Miniature coaxial jacks, of the type found on most hi-fi amplifiers, were used at J1 and J2 for the output and input con-

Make like Elvis with an "electronic" throbbing guitar

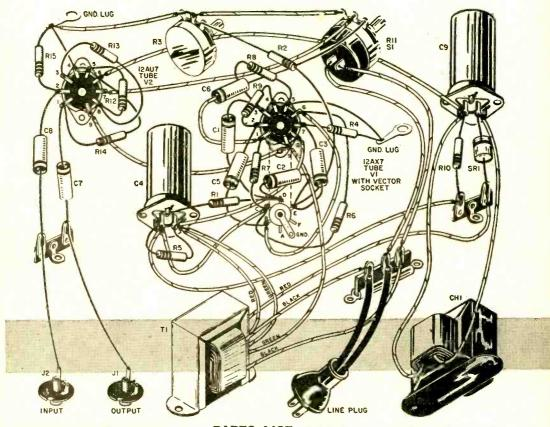
By FRANK H. TOOKER

nections, respectively. If your setup requires something different, any conventional type of jack may be employed.

Keep the power supply components well separated from the oscillator and modulator components, to prevent hum pickupand orient the tube sockets for reasonably short lead connections. Make sure that the 6.3-volt heater leads are dressed snugly against the chassis and that they are well separated from grid terminals and leads.

A miniature amplifier foundation (Bud No. CA-1754) was used for a chassis (any other setup of suitable size can be substituted). The Bud chassis measures 5" x 7" x 2", and its over-all height with the grille cover in place is 6". The finish is black crackle—but if some other color appeals to you, it's a simple matter to go over the chassis with a couple of coats of plastic spray.

In some instances, it may be possible to mount the vibrato circuit proper on the same chassis with the musical instrument amplifier. This can be done provided that there is room, and that the power transformer in the amplifier can supply the 0.6ampere additional filament current de-



PARTS LIST

C1, C2, C3, C5-0.05-\(\mu td.\), 200-volt, metalized paper capacitor

C4a/C4b 20/20-µfd., 150-volt, dual electrolytic

C6, C7, C8-0.02-µfd., 200-volt, paper capacitor C9a/C9b-40/40-µfd., 250-volt, dual electrolytic capacitor

CH1-3.5-henry, 50-ma. filter choke

J1, J2-Miniature phono jack

R1, R4, R7, R8, R10-220,000-ohm, 1/2-watt resis-

R2, R6-100,000-ohm, 1/2-watt resistor

R3 500,000-ohm potentiometer (Rate control)

R5-10,000-ohm, 1/2-watt resistor

R9-3.9-megohm, 1/2-watt resistor

R11-500,000-ohm potentiometer (Depth control)

R12-27,000-ohm, 1/2-watt resistor

R13—560-ohm, $\frac{1}{2}$ -watt resistor R14-47,000-ohm, 1/2-watt resistor

R15—470,000-ohm, $\frac{1}{2}$ -watt resistor S1-S.p.s.t. switch (on Depth control)

SR1-20-ma., 130-volt selenium rectifier

Tl-Miniature power transformer, 125 volts at 15 ma., 6.3 volts at 0.6 amp. (Stancor PS-8415)

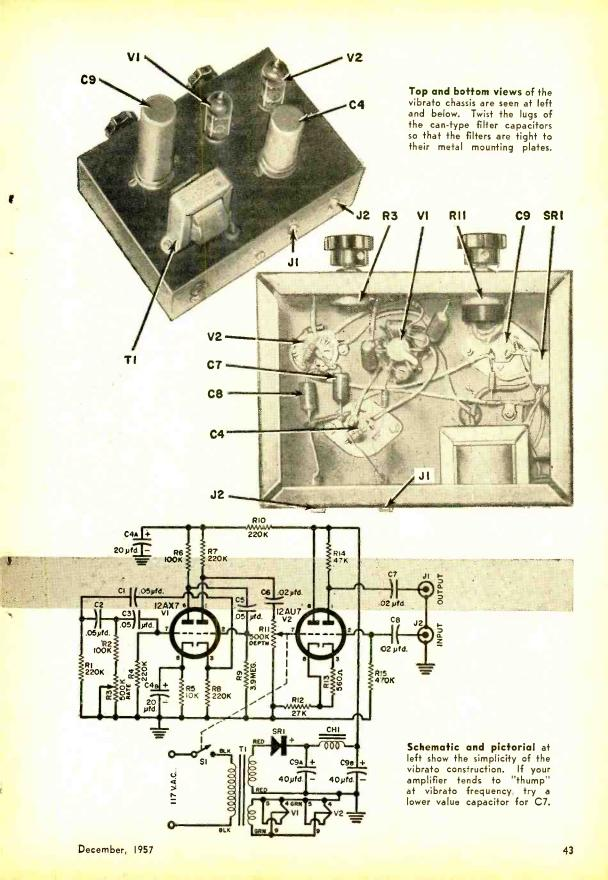
VI-Type 12AX7 tube V2-Type 12AU7A tube

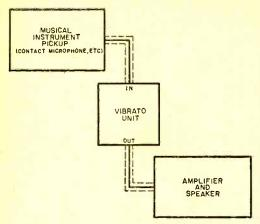
I-Miniature amplifier foundation chassis or equivalent (see text)

I-Turret-type miniature 9-pin tube socket

1-Miniature 9-pin tube socket

Misc. hardware, grommets, tie points, etc.





Block diagram shows correct interconnection of the three basic components of the revised setup. Use shielded microphone cable between units to prevent electrostatic hum pickup. If there seems to be excessive 60-cycle hum present, try reversing line plug of either amplifier or vibrato unit.

manded by the two vibrato circuit tubes. The plate voltage requirement is approximately 175 volts.

Hooking It Up. The vibrato is intended to be inserted or connected between the musical instrument and its amplifier. All you have to do to use it is unplug your musical instrument from its amplifier and plug it into the *input* jack of the vibrato. Then connect a jumper cable of convenient length between the *output* jack of the vibrato and the *input* jack of the amplifier.

The Rate control determines the rate or frequency of the vibrato effect, i.e., the

HOW IT WORKS

The schematic shows that the vibrato consists of two parts: (1) a very low frequency audio oscillator, and (2) a modulator. The low-frequency oscillator is of the phase-shift type which uses resistors and capacitors C1, C2, C3, R1, R2 plus R3, and R4 in three RC sections to obtain feedback in the proper phase to produce oscillations. The rate or speed of the vibrato, i.e., the frequency of the oscillator, is determined by the resistance and the capacitance used in the RC sections. Thus, R3 is the Rate or speed control of the vibrato.

V1's second triode section serves a dual purpose: (1) it provides a low source impedance for the RC feedback loop (taken from the cathode), and (2) it acts as a buffer to isolate the oscillator from the connection to the modulator (taken from the plate).

The low-frequency oscillator signal is fed through the gain or *Depth* control, *R11*, to the control grid of one section of the twin-triode modulator, *V2*. At the same time, the output signal from the musical instrument is fed through to the control grid of the second section. The two signals mix in *V2*, with the result that the gain or amplification of the musical signal is made to increase and decrease, smoothly and periodically, at the rate of the low-frequency oscillations. Output from the modulator is taken through *C7* and coupled to the input of the musical instrument's conventional amplifier.

Plate current demand is very small, so a miniature power transformer. T1, and a miniature selenium rectifier, SR1, more than meet the requirement.

speed at which the rise and fall in amplitude occurs. Proper setting of this control depends upon the type of instrument with which the vibrato is used and the type of music being played. Component values given in the parts list permit the unit to be adjusted over the most useful range of speeds.

The *Depth* or vibrato-frequency gain control determines the amplitude of the

POSSIBLE TROUBLES AND CURES

No Vibrato Effect: Check all wiring for errors. Make sure input and output plugs are making good contact in the jacks. Look for faulty components. Check the tubes. Make sure the 12AX7 tube is in the oscillator socket, the 12AU7 in the modulator socket, and not viceversa. Check interconnecting cables for a poor solder joint or broken wire.

Distortion: Most, if not all, vibratos cause a certain amount of distortion. However, the effect should not be objectionable. Reduce the setting of the Depth control slightly to see if it improves the condition. If so, check the musical signal voltage at the input to the modulator. An input greater than 0.7 volt r.m.s. may cause distortion. Check the value of components around the modulator. Look for a possible defective component. And check the modulator tube.

Thumping in Speaker: A thumping noise at the vibrato rate may be due to low frequencies pulling the voice coil or cone out of linearity. This isn't likely to happen unless you have an amplifier with exceptionally heavy bass response. A high-pass filter cutting off at about 100 cycles inserted between the vibrato and the amplifier may be necessary in such cases if all else fails.

Hum: Hum can come from a variety of sources such as a poor layout of components, excessively long leads or poor lead dress, a defective modulator tube, faulty filter choke or capacitors, unshielded interconnecting cables or cables with the shield ungrounded to chassis, using the unit close to power wiring carrying heavy a.c. currents, etc. All of these possible troubles can be easily corrected.

vibrato effect. The more this control is advanced, the more pronounced the vibrato effect becomes. Proper setting depends upon the strength of the musical signal fed to the modulator as well as on the type of instrument and the selection being played.*

Probably the best method is to adjust the *Rate* and *Depth* controls for the most pleasing effect. You can get some idea as to proper settings by listening to recordings in which a vibrato is used. Many beginners tend to use too much vibrato, or to use it too frequently. Much can be learned by listening to professionals. —30—

^{*} Maximum musical signal voltage should not be greater than approximately 0.7 volt, to prevent overloading the unit. Optimum operation occurs with a musical signal input from the contact microphone between 0.5 and 0.7 volt.



SO YOU'VE got the lights strung on the tree, and the yuletide decorations in the windows, and just about everything else you can think of is in place to add to your Christmas cheer, but you're still not satisfied. You want something a little different from your next-door neighbor's.

Ah, well, if you're really determined, POP'tronics, in the spirit of Christmas giving, offers this inexpensive little tinkler for you to build in a few hours of your spare time before the holiday rolls upon you. You'll be surprised at the excitement it will cause—particularly if you hang a bit of mistletoe from it as a lure for the gals.

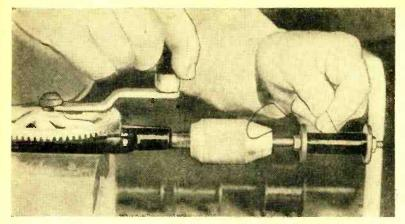
While the unit contains three bells, you may use more or less, as you desire. Note that separate transformers are used for each bell, rather than a single transformer. Since it is best to break the circuit in the primary to prevent TV interference and also to have each bell operate independently, a flasher button and a separate transformer are the best combination. And, fortunately, there are suitable transformers available which may be purchased in lots of three at a price comparable to

that of one transformer capable of operating three bells.

Tinkle in Oscillation. The bell unit consists of three solenoids in which steel plungers attached to bell clappers move up and down, causing the clappers to hit the sides of the bells. Due to the action of the flasher buttons in the primary circuit of the transformers when the circuit is closed, the plungers oscillate up and down several times before coming to rest. This action produces a very pleasing tinkling.

Each solenoid is wound on a form 2" long with an inside diameter of about ¼", as shown on page 47. Cardboard, plastic, fiber, or other insulating material may be used for the form. Or a piece of ¾" wood dowel with the center drilled out may be used for the tube through which the plunger operates. Wind each solenoid with 18 layers of No. 26 insulated magnet wire. If a lathe is not available for winding the coils, a hand drill placed in a vise will make a very satisfactory substitute. The plunger consists of a piece of soft steel rod, drilled and tapped for a 6-32 machine screw to a depth of ½".

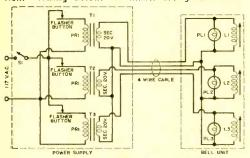
The bells are mounted on a wood base, 2'' wide and 12'' long. These bells are the type usually sold in dime stores. They have a diameter of 2'' and a height of $1\frac{1}{2}''$. There are other bells which may be used



If you don't have a lathe for winding solenoids, you can do a good job with a hand drill placed in a vise. See text for the proper coil size.



See how the hole drilled near top of bell (above) allows the clapper chain to move with little fric-Wiring details for tinkler are given below.



BILL OF MATERIALS

L1, L2, L3-Solenoid (see text)

PL1, PL2, PL3-Miniature light socket with 20-volt bulb

S1-S.p.s.t. toggle switch

T2, T3-Bell-ringing transformer (Olsen Radio Warehouse, Akron, Ohio)

3—Flasher buttons

1-Length of 20-gauge, four-conductor cable 1-1-lb. spool of No. 26 insulated magnet wire (4 ounces for each coil)

3-Small hand bells (see text)

3-Pieces of soft steel rod, round, 1/4" diameter, 13/4" long

1—4" light socket chain

Four-terminal socket (optional)

I—Four-terminal plug (optional)

Misc. wood base, sheet metal, screws, etc.


if the mounting dimensions are varied accordingly.

Preparing the Bells. Remove the handles and clappers from the bells and drill 1/4" holes through the bells on one side, near the top, so that a piece of light bulb socket chain will pass through hole freely. Before securing the bells to the wood base, drill \%2" holes through the wood base through which the solenoid plungers will move. These holes should be located so that they will be directly over the 1/4" holes in the bells when the bells are secured to the wood base. Glue the solenoids to the wood base, then secure the bells in position with %" spacers and wood screws. The spacer will allow the necessary space for the plunger to move in and out of the solenoid.

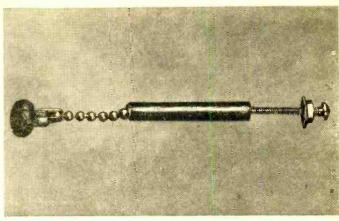
Insert a machine screw on which a nut and washer have been placed in the threaded end of the steel plunger, as shown in the drawing. Solder a piece of light bulb socket chain about 1" long to the opposite end of the plunger. Solder pieces of spring brass in which No. 34 holes have been drilled to the ends of the clappers, so that the clappers may be attached to the ends of the chains. Attach miniature light bulb sockets to the wood base directly in front of the solenoids. Connect the solenoids and sockets according to the wiring diagram.

Make a metal housing for the unit with 1/2" holes drilled directly over the plungers. The face of the housing may be made of cardboard through which a suitable greeting, such as "Welcome" or "Merry Christmas," or figures may be cut and illuminated from within by means of colored light. bulbs or colored cellophane backing. The unit constructed by the author uses green and red stars with a very pleasing effect.

The Power Supply. The power unit consists of 20- or 24-volt transformers and small flasher buttons. All of the trans-




Side view of flasher button as it is held between spring brass brackets on one transformer.



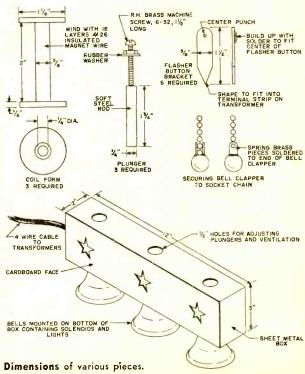
Completed solenoid plunger with bell clapper secured to end of chain. Clapper may be removed easily to allow plunger to be inserted into the solenoid. Note how length can be varied by nut and washer.

Bell unit with front removed to show solenoids and miniature lights. Terminal strips at right of coils prevent breakage of the solenoid leads.



formers may be controlled by one switch, or each by a separate switch. The flasher buttons are mounted on the transformers by means of three-terminal tie points and spring brass brackets, as shown on the drawing. A four-wire cable completes the circuit to the solenoid unit. A four-wire socket and plug at either end of the cable will provide for more convenient handling of the unit. The power supply should be enclosed for safety.

With the flasher buttons in place and 20-volt lamps in the sockets, the unit is ready for preliminary adjustment. Connect the power supply to 117 volts, a.c., and adjust each plunger and each length of socket chain for the desired sound from the corresponding bell. If you want a different tone from each bell, you can slot the edge of the bell with a hack saw. Adjust the plunger by turning the nut on the machine screw up or down. —30—



December, 1957

The Fine ART of MEASUREMENT


A NEW ERA has dawned in the fine art of measurement. AccuRay, a device which uses atomic rays as a control, can measure with unheard-of precision any material that goes through a roller or a pipe. This means that metal, paper, rubber, plastic—you name it—can be processed with a fineness that by 1961 will save industry a billion dollars a year. How it works is amazingly simple.

The machine usually consists of two arms. The "hot" arm is mounted beneath the moving material to be gauged, the other above it. In the lower arm is a radioactive isotope pellet, whose rays penetrate the sheet and are detected by a counter in the upper arm. The thickness of the sheet, or tube, determines the amount of radia-

tion getting through.

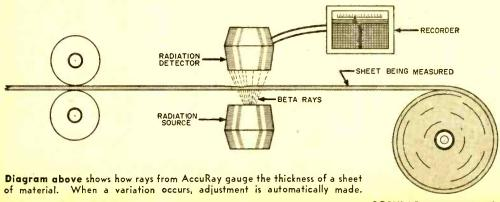
Let's assume that the process is going along smoothly, and that the sheet is being rolled at precisely the correct thickness. Suddenly, the tension of the rollers changes imperceptibly—a common occurrence—and the thickness is changed by a fraction of an inch. In that instant, the number of rays reaching the counter changes, either up or down, according to whether the sheet is thicker or thinner. In a fraction of a second, the counter flashes a warning to the control to which it's linked, and the rollers are adjusted back to their original tension. This is automatically indicated on a recorder hooked up to the device, so that a permanent record of accuracy is kept.

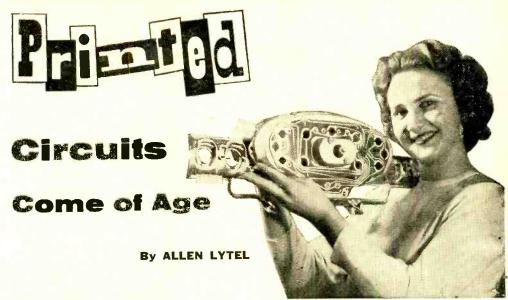
One of the most publicized uses of Accu-Ray is in the control of cigarettes. Here the long tube of tobacco-filled paper passes between the jaws of the machine (above). If there is a variance of a fraction of a degree



in the amount of tobacco in the tube, AccuRay rejects it automatically, and has the cigarette machine reset to give the proper weight of the tobacco in the following cigarette tube.

Another important use of the device is in the making of tires. Heretofore it has been difficult to get a precisely balanced tire, since the weight of the rubber as it was being rolled varied by more than the tolerance needed. With AccuRay, this changed—tire rubber is being held to accurate tolerance, and tires are being made both cheaper and better.





PRINTED circuits have come of age. Today they are an integral part of almost all electronic equipment. Look at the nearest device: if it has been made in the past year, the chances are that in it you will find printed circuits or components.

Some of the newest uses for printed circuits are in the instrument cluster connections in an auto dashboard (see photo above). Guided missiles have compact, reliable controls which use printed circuits, and so do midget tape recorders, jet planes, hearing aids, electronic organs, and hundreds of other devices.

The most common type is an insulating board* with a pattern of conducting wires (below right). A photo or printing process transfers the design to the copper-clad base and an etching process removes the excess copper, leaving the circuit. In other methods, the conductors are built up on the insulated base. Next step is the placement of components, handled mechanically. In one machine all heads are controlled simultaneously, and as the board is positioned, all the capacitors and resistors are inserted in one operation. In another machine, they are inserted one at a time as the board moves down the line. After the components are inserted, all parts are dipsoldered in place in a single operation.


The use of printed circuits has led to the development of modules. These are complete circuits such as audio amplifiers, cathode followers or pulse generators.

Modules are built on a single board as a unit, acting as a standard circuit which can be used in different end products. Figure 1 on the next page shows an experimental TV receiver built of 17 modules which hold 153 of the 195 components (resistors, capacitors, etc.) exclusive of the tuner. Other modular construction is of the type in Fig. 2. These are plug-in boards as used in many computers and industrial controls. Tube and tubeless types with diodes are shown.


These modules can be made up of smaller units. For example, several resistors and capacitors can make up a package—a "super component"—and can be used on a printed-circuit board (Fig. 3). In another way of treating the same situation, the components are encapsulated in phenolic material (Fig. 4).

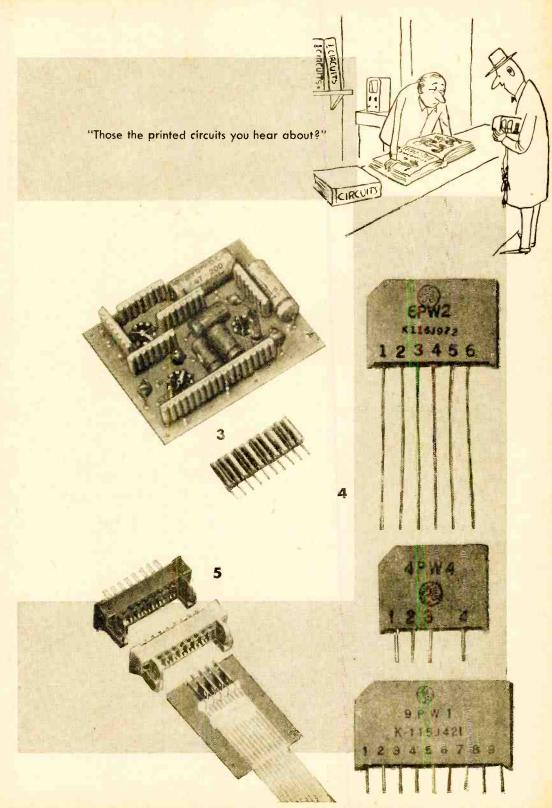
The newest development is flat Tape Cable (Fig. 5) which eases the task of interconnecting printed wiring (see October issue of Popular Electronics, p. 72).

(Figures 1-5 appear on pages 50 and 51)



^{*} See "Simplified Etched Circuits," June, 1957, p. 67.







Transistor Topics

By LOU GARNER

A ND a Merry Christmas to you... together with the sincere wish that your Christmas Stocking will be brimming full with exactly what you would like old St. Nick to bring—be it a new car, new test equipment, or a whole cartload of transistors and miniature components.

In the past few weeks our mail has included a lot of letters asking about high-frequency operation of transistors. There's nothing especially mysterious about transistors at high frequencies. The circuits themselves are quite similar to those used at, say, AM broadcast-band frequencies (550 to 1500 kc.) except, of course, for the values of components in the tuned circuits. But the important thing is to have the proper type of transistor.

High-Frequency Operation. Tetrode transistors (see our May 1957 column) may be used up into the hundreds of megacycles. The highest frequency tetrode available at this writing is Texas Instruments' Type 3N25—this is a *p-n-p* unit with a cutoff frequency of 250 mc. General Electric, too, offers a whole series of tetrode transistors—the highest frequency unit is the 3N30, an *n-p-n* transistor with a cutoff frequency of 120 mc. RCA is currently offering the highest frequency triode transistor the 2N384:

120 mc. RCA is currently offering the highest frequency triode transistor, the 2N384;
this is a p-n-p unit with cutoff frequency of 100 mc. which may be used as an oscil-

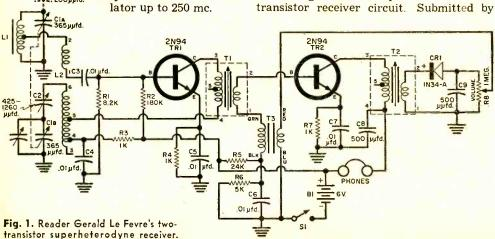
In general, r.f. transistors will serve as amplifiers up to, or slightly past, their nominal "cutoff frequency" (at which their gain is approximately 70% of that achieved at low frequencies), and as oscillators well above cutoff frequency. Take the RCA transistor as an example. With a cutoff frequency of 100 mc., this unit will provide 15 db gain at 50 mc. in a common base amplifier circuit. It provides unity gain at 250 mc.

The lowest priced high-frequency transistor as far as the home experimenter is concerned is probably Philco's Type AO-1 surface barrier transistor. With a rated cutoff frequency of 30 mc., the AO-1 is offered at slightly under \$2.00 by leading mail order supply houses.

All of these transistors are suitable for receivers and *low-power* transmitters. Unfortunately, no manufacturer is currently offering medium or "hi" power transistors for use at high r.f. values.

Readers' Circuit. One- and two-transistor receiver circuits are extremely popular with home builders. Almost all such circuits featured in past columns have used either detector-amplifier or simple regenerative-detector arrangements. These circuits, at best, have limited sensitivity and, usually, just fair selectivity.

This month, however, we have a most interesting "maximum performance" two-transistor receiver circuit. Submitted by



52

Gerald Le Fevre, of York Rd., Pavilion, N. Y., as his "favorite," this receiver has a superheterodyne circuit. In addition, it uses a reflex arrangement, permitting one transistor to serve both as an i.f. stage and as the audio amplifier. Coils L1 and L2 are Miller Types 2000 and 2020 respectively.

Referring to Fig. 1, you will see that a Sylvania Type 2N94 r.f. transistor

serves as a combination mixer-local oscillator. The i.f. output signal developed across the primary of transformer T1 is coupled to the i.f. amplifier stage, a second 2N94. T1 is a Miller 2041.

The amplified signal then goes from i.f. transformer T2 (Miller 2042) to a 1N34A diode, which serves as the second detector. The resulting audio signal, appearing across

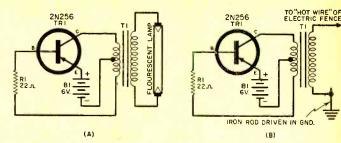


Fig. 2. Two simple uses for a transistorized high-voltage "generator," suggested by reader Charles Rakes: (A) night light; (B) electric fence.

as well. A Miller #2112 two-gang unit serves as tuning capacitor (C1a/C1b). All resistors are ½-watt units, while all fixed capacitors may be small disc ceramics or paper tubulars.

If you assemble one of these receivers, be sure to keep your layout as "clean" as possible, with all signal leads short and direct. Watch the battery polarity . . . remember


that the 2N94 is an *n-p-n* transistor! Moderate-impedance (2000 to 4000 ohm) magnetic headphones should be used.

You shouldn't need an external antenna for stronger local stations. However, for additional pickup, try connecting an antenna to the "hot" side of the ferrite antenna coil (*L1*) through a 200-µµfd. ceramic or mica capacitor.

To align the unit for best operation, use a standard r.f. signal generator. With a modulated r.f. signal, peak the i.f. transformers for maxi-

mum output at 455 kc. Adjust the oscillator trimmer capacitor (across *C1b*) for tracking at the high-frequency end of the dial (around 1500 kc.) and the padder capacitor (*C2*) and oscillator "slug" (in *L2*) for tracking at the low-frequency end of the band (about 600 kc.), "rocking" the tuning capacitor as you do so. If an antenna trimmer capacitor is provided (across *C1a*), adjust this for maximum output above 1550 kiloeveles.

High-Voltage "Generator." Reader Charles Rakes, of 4419 Harrison St., Kansas City, Mo., has submitted a pair of interesting applications for a high-voltage "generator" designed around a low-cost power transistor. Referring to Fig. 2, a CBS-Hytron Type 2N256 power transistor is connected as a modified "Hartley-(Continued on page 122)




Transistorized code practice oscillators are currently available in kit form from, left to right, Knight (Allied Radio), WRL Electronics and Lafayette Radio. See page 122 for details on all of these units.

volume control *R8*, is "reflexed" back to the i.f. stage through audio coupling transformer *T3*. Finally, the amplified audio output signal is applied across a pair of headphones. (*T3* is an Argonne AR-100.)

Base bias for the first stage is supplied by voltage divider R1-R2, operating in conjunction with emitter resistor R4, bypassed by C5. Base bias for the second stage is supplied by voltage divider R5-R6 and emitter resistor R7, bypassed by C7. R6 is bypassed by C6; other r.f. bypass capacitors are C4, C8, and C9. Operating power is supplied by a standard 6-volt battery, B1 (such as a Burgess Type Z4).

Construction should pose no problem for the experimenter who has assembled other simple transistor receivers. Gerald assembled his unit on a 4" x 4" chassis, but suggests that a small Masonite board will serve

December, 1957



Internal and external views of tracer are shown on these two pages. The power transistor (TR4) should have its shell well insulated from chassis ground. The speaker is a special job requiring no output transformer when used with the 2NZ55 transistor.

WITH the possible exception of a voltohm-milliammeter, the signal tracer is perhaps the most useful test instrument in the home workshop. However, a.c.-operated signal tracers have always been handicapped by their sensitivity to 60-cycle pickup. And battery-powered models, using vacuum tubes, have the disadvantages of high-battery drain, tube fragility and low audio output.

The "de luxe" model tracer shown here incorporates four transistors and a self-contained 6-volt battery and has almost 1 watt of audio available at the output of the CBS 2N255 power transistor!

Construction is simplified by using a standard aluminum chassis as a cabinet. A small individual subchassis for parts mounting is cut from a scrap piece of aluminum and bolted directly on the speaker. The power transistor is insulated from the


chassis and plugged into a 9-prong miniature socket. All other transistors and parts are soldered directly into place as the circuit is wired.

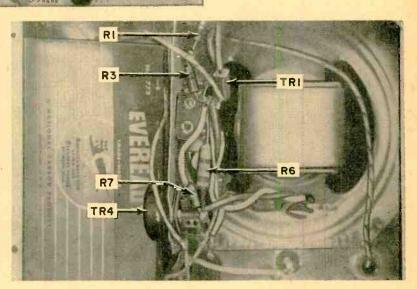
Spaghetti is placed on the collector and base leads of each transistor to prevent shorts to other components or to the chassis. Parts placement is not particularly critical, but try to keep the input components away from the output circuit.

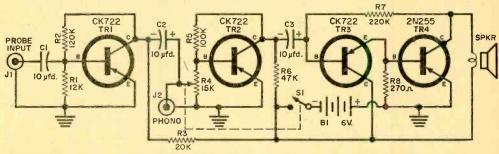
Note that this model tracer has two separate input jacks labeled respectively "phono" and "probe." The "probe" jack (J1) is the input for the r.f. detector lead. This probe contains a crystal diode which demodulates the r.f. signal and allows the transistor audio amplifier to build up the signal to audible level.

When testing in audio stages where less gain is required, use the "phono" jack input. This jack (J2) is fed by a shielded

By HOMER L. DAVIDSON







LIST-PARTS

- B1-6-volt midget battery (RCA VS068)
- C1, C2, C3-10-µtd., 50-volt elec. capacitor
- II—Chassis-mounting microphone connector
 (Amphenol 75-PC1M)
- 12-Phono jack (RCA type)
- R1—12,000-ohm, ½-watt carbon resistor R2—120,000-ohm, ½-watt carbon resistor
- R3—20,000-ohm, ½-watt carbon resistor R4—15,000-ohm volume control
- R5—100,000-ohm, 1/2-watt carbon resistor

- R6—47,000-ohm, ½-watt carbon resistor
 R7—220,000-ohm, ½-watt carbon resistor
 R8—270,000-ohm, ½-watt carbon resistor
 S1—S.p.s.t. switch (on R4)
 TR1, TR2, TR3—CK722 transistor (Raytheon)
 TR4—2N255 transistor (CBS)

- (CDS)
 Spkr.-4" PM speaker, 45-ohm voice coil
 (Operadio-DuKane Corp., St. Charles, III.)
 1-7" x 5" x 3" aluminum chassis with back
 plate (Bud AC-429)

HOW IT WORKS

Signal tracing is a "dynamic" test in that the equipment under test is in operation and has a signal going through it. The tracer is used to follow the path of the signal from input to output. The signal in the case of a broadcast receiver is a tuned-in station or an r.f. oscillator. For amplifier tracing, you can use an audio oscillator or phono player as a signal source.

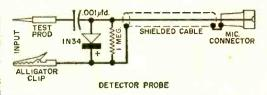
The input signal is coupled to the base of the first audio stage by a $10-\mu fd$ capacitor (C1). The collector of TR1 is coupled to the base of the second audio stage through a 15,000-ohm volume control, R4. A phono jack (J2) installed at this point enables pickup from a crystal phono pickup head.

A 270-ohm resistor (R8) is used as an emitter load resistor, common to both TR3 and the output stage, TR4. The collector of TR3 is tied directly to the 6-volt power supply. As the output impedance of a 2N255 transistor is approximately 48 ohms, a 45-ohm voice coil speaker provides the proper collector load.

cable terminated on one end by a standard type phono plug and on the other by an isolating capacitor. For audio applications, such as crystal phono cartridge testing or hi-fi amplifier servicing, this input is best.

Using the tracer for trouble-shooting is simplicity itself. First turn the radio receiver on and tune it to a strong local station. Connect the signal tracer's ground lead to the receiver's chassis or "ground." Then turn the signal tracer on, adjusting gain control R4 for full volume. Starting at

the receiver's antenna, the probe may be touched to the "input" and "output" of each stage to check individual stage operation. If the program is heard at one stage but not at another, check the circuit between. Defective radios, hi-fi amplifiers, p.a. sys-





These special probes should have all elements well shielded. The detector probe components can be built into a small tube shield. All capacitors should be 600-volt miniatures. Thin-lapel microphone-type cable can be used for utmost flexibility.

tems, TV receivers and intercom circuits should present no problems for this little transistorized signal tracer.

CROSSWORD PUZZLE

By Arthur L. Branch

ACROSS

- 1 Multiple of the fundamental frequency.
 Types of tubes used as detectors.
- Rectifier output current: Abbr
- 13 To make a curve (graphically).
 14 Chemical symbol for cobalt.
- 15 Resistance unit.
- Suffix denoting one who does. 18
- Unit of time: Abbr. Exclamation.
- 21 Charge developed in a vacuum tube.
- 24 A short circuit may be caused by in the wires.
- a ___ Sick. 26
- Middle Eastern country: Abbr.
- Chapter: Abbr. Snake-like fish. The: Fr. 30
- Effective a.c. voltage equals - mean - square voltage.
- 35 Continent: Abbr.
- Kind of bird.
- Devices used to pick up radio signals.

DOWN

- 2 Public notice. Tear.
- A burrowing animal.
- Scents.
- Total profit. Exists.
- Fuss.
- 10 Part of a transformer. 12 Stored electrical energy.
- 14 Periodic current changes in
- values
- Conductance unit.
- Like.
- 22 The correct formula for induc-
- 9 13 15 16 21 23 20 22 19 24 25 26 28 30 29 27 35 32 33 34 37 36 38
 - tive reactance is: $X_L = 2?FL$.
 - 23 Beverage.
 - Device used to convert chemical energy into electrical energy,
 - 25 Mark with a scribe. 29 Part of a loudspeaker.
 - 31 Relation of the current to the
- voltage in an inductive circuit.
- 33 Rodent.
- 2000 pounds.
 Practical nurse: Abbr.
- 37 Cathode-ray tube's pin connection: Abbr.

(See page 117 for solution)



cilloscope Traces

Radio-Frequency Measurements

Wherever signals go "on the air," these tests will tell you their nature

By HOWARD BURGESS

WHENEVER some science fiction movie or TV show is intended to appear "ultra-scientific," or when a sponsor wants to clinch his sales pitch with some phony-technical display, chances are that an oscilloscope will be shown with a modulated wave pattern jumping around on the screen. Such 'scope traces are, as it were, the popular image of scientific work.

Perhaps this particular trace has gained its popularity because it is so useful. It can be immensely valuable to anyone working with a modulated carrier. The carrier need not be one of a high power transmitter. It can originate from a wireless record play-



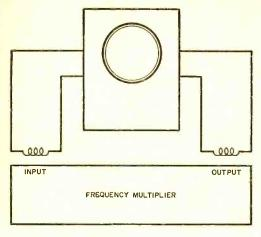
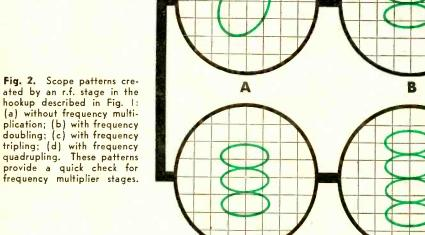


Fig. 1. The oscilloscope is coupled to the input and output of a frequency multiplier stage in order to check its operation.

traces can be obtained to well over one hundred megacycles,

One use of the oscilloscope which generally requires this type of connection is the checking of frequency multipliers in transmitters. Many of the modern transmitters, both amateur and commercial, have one or more frequency multiplier stages following the crystal oscillator. If the output of the transmitter is to be on the correct frequency, each multiplier stage must increase the frequency by the desired number of times.

Counting Loops. The output frequency of each stage can be checked with a good calibrated wavemeter if one is available. A double-check, and in many cases a better test, can be made with an oscilloscope. This method makes use of the Lissajous



C

generator, a transmitter for opening garage doors or controlling models, or a ham transmitter.

Direct Connection. Very few amateurs own an oscilloscope with an internal amplifier able to pass the higher radio frequencies. However, in most cases this problem can be solved by feeding the r.f. signals directly to the deflection plates of the oscilloscope cathode-ray tube. Most oscilloscopes have these connections brought out to a small terminal board in the rear of the 'scope's cabinet. With the signal fed directly to the cathode-ray tube, pattern which is formed when two signals of different frequencies are applied to the vertical and horizontal plates of the tube. (See Popular Electronics, March, 1957, page 63.) If one set of deflection plates is coupled to the input of the multiplier stage under test and the other set of deflection plates is coupled to the output of the same stage (Fig. 1), the pattern formed will indicate the number of frequency multiplications taking place in the stage.

D

The pattern most likely to be formed will be found among those shown in Fig. 2. They range from a multiplication factor of

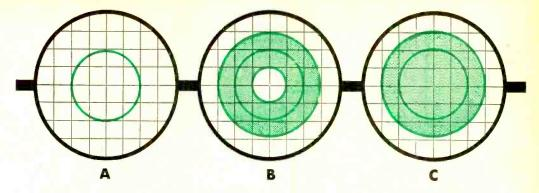


Fig. 3. The circular patterns produced by r.f. on the 'scope screen are shown here for three different cases: (a) no modulation; (b) 50% modulation, and (c) 100% modulation of the carrier frequency.

1 (shown at A) to factor of 4 (at D). For those who are not familiar with this type of trace, examination of the figure will show that the multiplication factor is found by dividing the number of loops in the width of a pattern into the number of loops in its height. All of these patterns are one loop wide. In many cases the loops will not be as rounded and clear-cut as shown here; however, it is the *number* of loops and not the *shape* that matters in this case.

Modulation Check. Anyone that works with electronic equipment for any length of time sooner or later finds himself con-

fronted with modulation problems. Even the experimenter who is not a licensed amateur would like to be able to check the modulation of stations that he hears. If precise checking isn't necessary, the simple test to be described will be adequate. The setup in Fig. 5 will usually do the job.

The horizontal input to the 'scope is coupled to the plate of the last i.f. amplifier of the receiver through a small blocking capacitor. This added load will probably require a slight amount of retuning of the last i.f. transformer. The sweep generator in the 'scope must be turned off. Now connect the vertical input to the horizontal in-

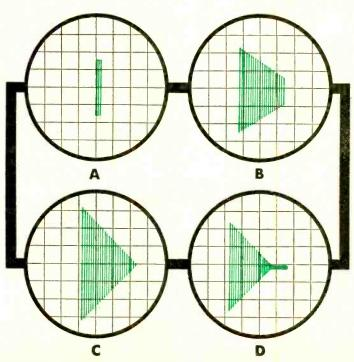


Fig. 4. The trapezoidal pattern of r.f. as it appears with:
(a) no modulation, (b) 50% modulation, (c) 100% modulation, and (d) overmodulation of the carrier frequency.

December, 1957

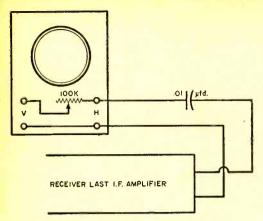


Fig. 5. This simple circuit will usually produce a circular pattern at an i.f. frequency.

put through a 100,000-ohm potentiometer. Then, with a good strong signal tuned in on the receiver, adjust the vertical and horizontal gain controls of the 'scope and the variable resistor until a circle is produced on the screen.

Circle Check Pattern. If the signal is not being modulated, the circle will be a sharp, well-defined pattern. As soon as modulation is applied to the carrier, the circle will alternately expand and contract to form a pattern similar to a doughnut. As the percentage of modulation is increased, the hole in the center will gradually close until it is completely closed at 100% modulation. If more than 100% modulation is present, a bright dot will form in the middle. The circle should move out the same distance that it moves in toward the center.

Caution: Before alienating your transmitting friends by criticizing the signal they send out, make sure that the receiver you used for this test is in good condition. A properly modulated wave, upon passing

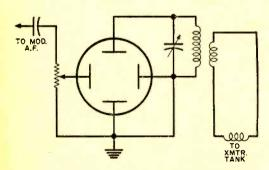


Fig. 6. Coupling the oscilloscope to produce a trapezoidal pattern on the screen.

through a poorly adjusted receiver, can appear either over-modulated or undermodulated.

This system can also be used to check the output of signal generators which are operating on frequencies too high to be fed directly into the oscilloscope. Phono oscillators and similar gadgets can be checked for percentage of modulation in the same manner. The oscillator is tuned in on the broadcast receiver and the 'scope connected to the i.f. system of the receiver as outlined above.

Trapezoid Check Pattern. Another modulation pattern which is formed in a manner similar to the circular trace is that of the trapezoidal figure. This type of measurement requires a direct power take-off from the transmitter tank and a sample of the audio used to modulate the transmitter. Because of this, it is not suitable for measuring the modulation of distant stations. The circular pattern serves that purpose.

However, for continuous monitoring of a transmitter, the trapezoidal pattern is the simplest to obtain since it requires no amplifier or sweep circuits. Connections are made directly to the deflection plates of the cathode-ray tube of the oscilloscope as shown in Fig. 6.

When the transmitter is not modulated, the r.f. carrier will produce only a vertical line. When modulation is applied, it furnishes the sweep to form a triangle as in A of Fig. 4. If transmitter is modulated less than 100%, the triangle will not be filled out, as at B. Too much modulation will form a pinched-off pattern, as at C, with a bright trailing line. If the sloping sides of the triangle are curved rather than straight, the transmitter under test is distorting due to nonlinear operation.

General Hints. There are many other r.f. measurements that can be made with the oscilloscope which may be discussed in future articles. Whenever the 'scope is used for r.f., it is a good idea to keep leads short, with as little shielding as possible. And don't jump at conclusions. You will see a good many "queer" traces during your first investigations but, with growing experience in interpretation, important clues about the condition of your radio-frequency equipment will be clearly revealed to you.

You will find that familiarity with radiofrequency traces will come in handy on many occasions. Wherever signals are actually sent out "on the air," it is necessary to check r.f. stages both at the transmitter and at the receiver, as well as to monitor the degree of modulation whereever the signal itself is more complex than simple c.w.

What's New in Europe?


THE "telephone of the fu-I ture" bowed in at the Radio, Television and Phonograph Exhibition in Frankfurt. Germany, in August. Built by Deutsche Philips of Hamburg, it was displayed in two adjacent booths (right), which presented what the company conceived as the "normal" phone conversation of the future. Each booth was equipped with a built-in, automatic TV camera focused on the speaker. Each of the "receivers" had two screens, which showed both parties as they appeared on the phone.


Another development, introduced by Nederlandse Industrie Radio Artikelen, Emmen, Holland, is the "Tele-Tracer." This is a paging device for hospitals, offices, factories and other such enclosed Essentially a short-range transmitter and receiver combination, the "Tele-Tracer" consists of a console (right) with 27 keys, each of which activates a different receiver. The receivers are each about the size of a cigarette package (below) and are carried in the pocket. When the key sending to a specific receiver is depressed, the receiver signals with a low buzz, indicating to the person carrying it that he is being paged (below, right). Each receiver weighs only five ounces, and uses transistors so that the batteries will have a long life.


This system is particularly suitable for doctors, who would be relieved of the necessity of watching for light or bell signals and the disturbance of p.a. paging. A special cabinet holds the receivers when they are not in use. Each receiver rests in a numbered slot. When the slot is empty, it is an indication to the signaler that the person assigned to that number is in the building and may be signaled; when the receiver is there, the person is out. —30—












An Extra "Hand" Comes in Handy for Soldering

While the gun is doubtless one of the most popular types of soldering instruments, it has one big drawback — one hand must be used to hold the trigger. But on some jobs you need both hands. What to do? Build a triggering bracket for your gun and gain an extra hand.

Bend a thin copper strip, ¼" wide, around the grip and the trigger. About a half-inch should extend in back of the grip. Then solder the two ends of the strip to a ¼" nut. The bracket can now be slipped in place and a bolt a quarteror a half-inch long screwed into the nut. As the bolt is

tightened, its base pushes against the back of the grip and tightens the band around the trigger. (See photo above right). Adjustment of the bolt will give either a high or low heat position; a bolt with a knurled head makes adjustment easier. And if you don't have a copper strip, you can use a similar strip from a can. Finally, take a 6" piece of 2 x 4 and notch it to fit the contour of the gun. This will hold the gun in place and you can use both hands for soldering.



One note of caution. Soldering guns are not designed for continuous operation. Therefore, the gun should not be left on for excessive periods of time. When it has been in use for a long enough time, you can easily slip the band off by loosening the nut. Good soldering practice is to keep the trigger depressed only long enough to make the connection, usually not over two minutes. Keeping it pulled longer than that may burn out the gun.

—Wayne Crawford

Old Gooseneck Lamp Makes Adjustable Mike Stand

Instead of getting a perpetual crick in the neck when you're on 'phone, make an adjustable stand for your mike and DX in comfort. It's simple, and costs pennies.

Scrounge around for an old gooseneck lamp—the type with a flexible neck—and remove the socket and wiring. If it doesn't just screw off, you may have to use a hacksaw. Then remove the hardware from an Amphenol 75-PC1M chassis unit and


drive the unit into the top of the gooseneck. The diameter of the threaded shank may have to be reduced a bit with a file before you drive it in. Use a block of wood between the chassis unit and the hammer head to prevent mashing the head threads when you drive it.

If your mike is the type that feeds the mike connection through the mounting socket, you will first have to solder the center conductor of the mike cable to the eyelet in the chassis unit. Then feed the cable through the gooseneck

and out through the base of the old lamp.

The shielded sleeve of the mike cable can be soldered directly to the metal base of the lamp, since the metal gooseneck completes the circuit and provides shielding. If you have a lamp whose neck is provided with \%" pipe thread as connection for the socket, the mounting is simplified. Just connect the two with pipe coupling, and you've got your mike stand.

—Carl Dunant





POPULAR ELECTRONICS

Do You Have a

BUZZ

A RASPING NOISE accompanied the horizontal bars that cut the TV picture to ribbons. Having just settled down to catch the fights, I wasn't very happy when the interference—although intermittent—continued.

Giving up in disgust, I turned the sound down. Only then could I hear a faint whirring noise from somewhere in the house.

"Your motor's showing," I stated bluntly upon confronting my wife at her sewing machine.

Unperturbed, she finished the seam. "I'm sorry, dear," she replied. "This dress just has to be finished tonight." Examining the seam intently, she added: "Now you know what the rest of the family puts up with when you're working in the basement!"

She was referring to the combination shop and rumpus room I'm trying to build down there. The project hasn't been too popular with the family since I can only work at it in the evenings. My portable electric saw really bugs up the TV picture.

Knowing that she was bound to have the last word, I decided to see if my neighbor, Sam Egan, could help. An electronic technician by trade and hobby, Sam usually had an answer for my electrical problems.

I found Sam occupied with a repair project in his combination shop and garage.

"Are they selling do-it-yourself appliance kits now?" I quipped. A jumble of electric mixer parts, like fugitives from a junk box, covered the bench before him.

"No such luck," Sam replied. Jerking a thumb at the little motor on the bench, he explained: "I'm tired of putting up with the interference this mixer causes. Just about the time I'm trying to pick up something on my receiver, the kids decide to mix a malt or something."

"Know just what you mean," I sympathized. "But why tear down the mixer? I was hoping you could help me out with a plug-in filter for that sort of thing."

"Can do," agreed Sam. "But in a case like this a dirty commutator makes the job just that much harder for a filter."

I watched with eagle eye while he cleaned the commutator and brushes with carbon tetrachloride. "Brush-type motors are the in the

Kitchen Radio?

in the

• Hi-Fi?

in your

Belfry?

in the

Bathroom Sink?

Don't see a psychiatrist

- install line filters

By JOE W. ROCKE

worst offender when it comes to causing interference," he explained. "A dirty commutator aggravates the slight arcing inherent in these motors." Selecting a piece of fine sandpaper, he began polishing the commutator.

"Why sandpaper?" I asked. "Wouldn't

emery cloth do a quicker job?"

"Sure—it would—and ruin your motor in

December, 1957



Commercial plug-in filters (left) reduce interference from electric razors and small appliances, but almost as effective is a 0.1-µfd. capacitor wired across terminals of small motor (above). Filtering ac-tion is most efficient if capacitor can be put in appliance housing.

Place filter in housing of tool, if possible, and insulate with spaghetti (left). Third (ground) wire must be connected to ground as below. For appliances without ground wire, connect C2 to frame (bottom drawing). Check with neon tester from housing to ground to make sure a.c. plug is polarized for shockless operation. Reverse plug if lamp lights.

the process. Emery grains are conductors, and they may short the commutator.

"Poor electrical contact at the commutator," he continued, "causes variations in current flow through the motor. This in turn creates sharp electrical surges that travel through the household wiring system. The result is a lot of hash in radio reception.'

"Then putting a motor in top shape is the first step in tackling a motor interference problem," I mused.

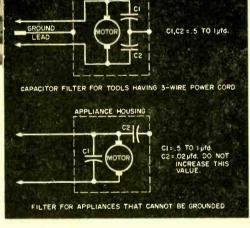
"It helps," Sam admitted. "But it doesn't always eliminate the need for a filter. Of course, not every motor causes interference," he hastened to add.

Sam sketched a circuit on a scratch pad and handed it to me. "There's a basic filter circuit," he stated. "It's small enough so that the capacitors can usually be installed right in the motor housing."

Studying the circuit, I mused: "Looks simple enough. How about lending me some junk box capacitors so I can try it on my power saw?"

Sam shook his head. "Nope," he answered, "but I'll give you new ones."

"What's wrong with used ones?" I protested. "Afraid they aren't accurate enough?"



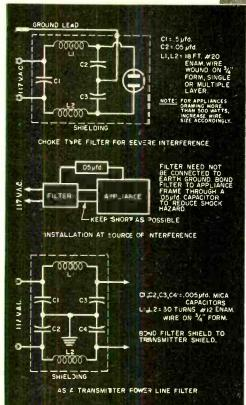
TOOL HOUSING

"You never know when an old capacitor might short," he advised. "No use in risking a burn out or shock hazard because of a questionable capacitor."

Digging through his stock of parts for new capacitors. Sam continued: "Capacity values aren't critical. Sometimes it's necessary to try different ones before hitting the right combination. Severe interference problems may require capacities as high as one microfarad."

He pointed to the voltage rating on a capacitor. "Working voltage is the important thing. The higher the voltage rating, the greater the safety factor. Capacitors selected for filters should have a rating of at least 600 volts."

"How about plug-in filters?" I asked.



A choke will help stubborn cases of power line interference (above.) Wind the inductor on a 3/4" diameter dowel or spool (multiple- or single-layer winding may be used) and put it with the capacitors in a grounded metal box.

"You know, the kind that plug into the wall outlet."

"They may tame mild cases of interference. But signals generated by a motor can be radiated by the power cord, too. Filtering interference at its source is the most effective method."

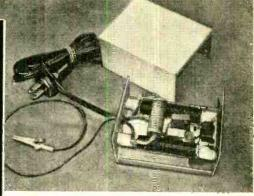
The side door banged as Jim Nelson popped into the garage. Jim, a teen-ager interested in electronics instead of hot rods, spent all the time he could hanging around Sam's shop.

"My ham rig's been restricted," he announced ". . . at least while the family's watching the evening programs!"

"Interference, no doubt," remarked Sam.
"Thought you had your transmitter pretty well shielded."

"It is," agreed Jim. "That's what has me stumped. It doesn't bother the neighbor's radio or TV."

"How about the power line to your trans-



SOURCES OF POWER LINE INTERFERENCE

Small Brush or Interrupter Type Motors (rezors, sewing machines, grinders, etc.)

Symptom: Light buzzing noise, all frequencies; dots and light pars in TV picture.

Cure: Capacitor filter installed in motor housing, or plug-in filter at conven-

ience outlet.

Large Brush Motors (power tools, vacuum cleaners, etc.)

Symptom: Moderate to severe interference, all frequencies; light to heavy horizon-

tal bars in TV picture.

Clean brushes and commutator, check motor condition; install heavy-duty capacitor filter in the motor housing.

Tungsten Lamps (old-style clear-type having

Symptom: Moderate to severe radio and TV interference spread over a large

surrounding area.

Cure: Replace lamp with modern type.
(This kind of interference is more common than one might think.)

Oil Furnace

Symptom: Moderate to severe interference in

radio and TV.

Cure: Check furnace motor; check and clean relay points; install induction (choke) type filter on ignitor.

Blowers, Air Conditioners (belt-driven units)

Symptom: Light to severe scratching or intermittent popping in radio and TV audio.

Cure: Bond all metal parts thoroughly.
Static electricity is the culprit, so apply light coating of graphite to


belt.

Office Equipment (cash registers, adding machines, etc.)

Symptom: Moderate to severe interference at all frequencies.

Cure: Install choke type filter in power cord as near source of interference

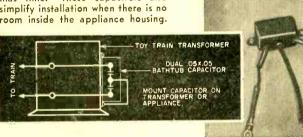
as possible.



Fused outlets give protection if filter capacitor shorts. Ideal with extension cords, fused polarized outlets (as shown at left) ground filter and tool. To make extension cord assembly (above), use 3-wire line cord. Equip line cord and power tool cords with polarized plugs.

METAL RECEPTACLE BOX

Bathtub capacitors provide filter with ready-made shield (right). Connected across the low-voltage terminals of a toy train transformer (right and below), they will cut interference in radios and television sets while the children are playing with their electric trains at Christmas time. These capacitors also simplify installation when there is no room inside the appliance housing.



"The important thing is to shield the filter," Sam explained. "It can be mounted in any type of metal box. Even a can will do the trick. Installation depends upon whether it is used at the source of interference or to prevent power line interference from entering a receiver."

"What's the difference?" Jim inquired. "In either case it can only filter out disturbances carried by the power line. Isn't that so?"

Sam nodded. "Installation becomes critical only when eliminating interference at the source. The filter has to be installed as close to the source of interference as possible, and the filter shield must be bonded to the device being filtered."

"Any possibility of shock hazard?" asked Jim.

"That can be minimized by using a .05mike capacitor to bond the filter shield . . . which is a good idea if the filter is used with household appliances. The larger ca-(Continued on page 120)

mitter?" Sam then asked. "Is it filtered?" Jim looked puzzled. "No," he replied. "I

know that an unshielded microphone lead might cause r.f. leakage, but I didn't think the power cord could give any trouble."

"It can," Sam replied. He sketched what seemed to me a rather complicated circuit. "A low-pass inductor filter should do the trick. You can wind the inductors on a piece of wood dowel.'

I chimed in. "How would a gimmick like that work as a filter for the TV line cord?"

"Good, with slight modification," Sam answered. "But remember it's only a power line filter. It won't help if the interference is being picked up by the antenna."

Jim had a faraway look in his eye. "I could install it right in the transmitter housing," he mused.

"No," contradicted Sam. "There may be harmonic coupling from the tank circuit."

This was all over my head, but the possibilities of the circuit impressed me. I didn't hesitate to ask how to install the filter.



How to use a printed-circuit crystal calibrator to

VINY ENOUGH to fit into the palm of your hand, this highly stable printedcircuit crystal-controlled oscillator can inject 100-kc. markers into your receiver right up into the 21-mc. band. Due to the printed wiring, construction time is so short that you can start assembly after dinner and have it working before bedtime.

The oscillator is available in kit form, including the board and components, from Petersen Radio Company, 2800 W. Broadway, Council Bluffs, Iowa. Total cost of the project should come to about \$8.00. The 100-kc. xtal is extra-but you may have one in the junk box that would do

Unpack the parts carefully when you

simplify short-wave listening

receive the kit, and check each component to make certain that it corresponds with the value printed on the circuit board.* Insert the crystal and tube sockets and all other components in their places, sharply bending each pigtail.


Spot-solder each of the leads at the point where it comes through the board and trim it off flush with the board. Don't

100-kc. crystal is not the schematic of the printed circuit.

December, 1957

^{*} There is an unmarked capacitor connection between the 220,000-ohm resistor and the OUT terminal. However, this is no problem. After the 470-µµld. capacitor is installed, the only small tubular capacitor left is the unmarked one. All the other markings are clear.

Note that the circuit diagram accompanying the Petersen 100 has counted in any the schemelic of the printed circuit.



Plug the 6BA6 tube and 100-kc. crystal into printed-circuit board and mount in cabinet as shown.

use extra flux, and try to prevent the flux in the rosin-core solder from running along the surfaces between connections. Solder a color-coded lead about 1½ to 2 feet in length to each of the terminals marked *GND*, *FIL*, and 250. Connect a 4" lead to the *OUT* terminal.

Drill the holes in the cabinet to match the two mounting holes in the printed-circuit board. Drill two extra holes paired off so that two more screws can be inserted to provide a 4-point base on which the case can stand without tipping. Now line up the printed-circuit board in the bottom of the case and drill a ½" hole directly over the ceramic trimmer screw. A screwdriver or aligning tool will later go down through this hole for trimmer adjustment. A ½6" hole is drilled in the center of the top of the case for the binding post.

Two ¼" spacers under the printed-circuit board hold it clear of the case. Solder the output lead to the lug on the

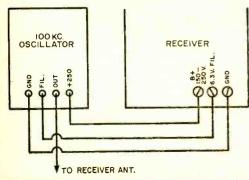


Fig. 1. Hookup used when the calibrator can be wired directly into the short-wave receiver circuit.

binding post. Drill and grommet a %" hole about 1" from the edge of a side-plate and pull the three color-coded power leads through. Install the crystal and tube and screw down both side-plates.

The oscillator is designed to operate from your communications receiver's auxiliary power output socket. But because the oscillator is wired for a *common* ground and filament, you must determine which of the following hookups is found in your receiver.

(1) If one leg of the heater of each tube in your receiver is grounded, no

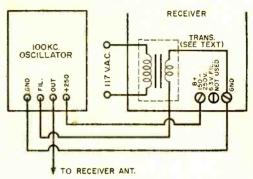



Fig. 2. Primary of added filament transformer can be connected across the primary of the original power transformer as shown or across the power line immediately after the receiver's on-off switch.

changes are necessary. Connect the power leads as shown in Fig. 1. Any B-plus voltage from 150 to 250 volts will do.

(2) The hookup in Fig. 2 is suggested for the following conditions: receivers which are designed for a.c./d.c. operation; receivers in which the *center-tap* of the 6.3-volt transformer is grounded; and receivers in which there is *no* ground in the filament circuit. Note that a separate, small, inexpensive 6.3-volt heater transformer (such as the Stancor Type P-8190) is required for proper operation.

Connect the 100-kc. calibrator to the receiver power supply and couple the output terminal to the antenna post. Then turn on your receiver and tune it to WWV (2.5 mc., 5.0 mc., 10.0 mc., 15.0 mc.). Listen for "ticks" separated by precise 1-second intervals.

With your BFO off, you should be able to hear a beat-note between the harmonic of the 100-kc. oscillator and the WWV signal. Using an aligning tool or plastic-handled screwdriver through the grommeted hole at the top of the case, carefully rotate the trimmer until exact zero beat is obtained. You may now be quite confident that the injected 100-kc. markers are right on the nose!



The Mysterious EEG—And You

Every time she thinks—and even when she doesn't—those wires coming out of the lady's head (above) record her brain wave pattern. Although the car's standing still, she's "driving" down a busy highway. The purpose of the "trip" is to test driver alertness on the "EEG" (electroencephalograph) parked next to the car.

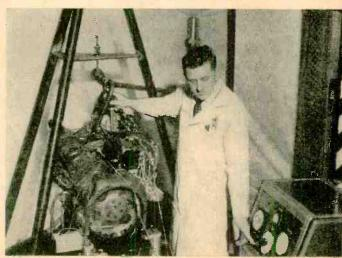
The "EEG" is a device which graphs electrical impulses from the brain. Also recorded are pulse action and the tendency to perspire. From this data, reaction time can be learned. In tests made by Chrysler engineers, the subject turns the steering wheel to keep a moving beam of light in

line with a stationary beam on the screen in front of the windshield. Tape recordings of traffic noise and engine sounds played through a speaker in front of the car make the tests as realistic as possible.

An advantage in using the "EEG" to measure driver alertness is that it does not interfere with the driver's natural tendency to become drowsy in long simulated driving tests. Many of the previous methods which were used tended to keep the drivers awake, Chrysler engineers found, and thus defeated their purposes. The tests show alertness drops after one-and-a-half hours of steady "driving."

Balancing Act

A new electronic unit for balancing auto engines has been developed by General Motors. The Pulse Synchronized Unbalance Indicator (right) detects and corrects unbalance at lower limits than was possible before. At any running speed, PSUI takes the engine's "pulse" so that the unbalance can be corrected both at the flywheel (see photo) or at the fanbelt pulley wheel at the front end. It's done by putting on counterbalance slugs.



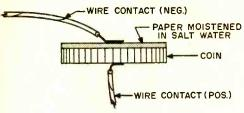
December, 1957

Hear That Jingle? There's a Battery in Your Pocket

In these days of rising costs, it's hard to get something for nothing. However, Uncle Sam makes you a present of a free battery every time you change a dollar bill.

Take an ordinary piece of white paper and moisten it with warm salt water. Hold it in place on one side of a silver coin with a rubber band, and you've got a battery powerful enough to drive a small transistor oscillator (see schematic at right) or receiver. Transformer T1 is an Argonne AR-103. The contacts of the coin should be made according to drawing below. Use 2000-ohm headphones.

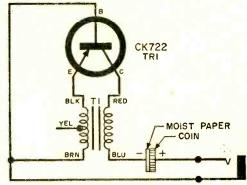
For best results, the coin should be clean and shiny. The negative end can be



held to the wet paper with a rubber band. This type of battery will remain effective as long as the paper is damp.

A dime will deliver 0.5 volt at a load of 50 μ a., enough for the oscillator. A quarter will give a bit more voltage at double the current, and a half-dollar will deliver 0.7 volt at 125 μ a. Place cells in series for higher voltage.

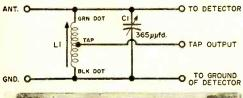
—William I. Orr

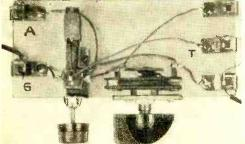


Build a Handy Broadcast-Band Tuner Assembly

You'll find this handy broadcast-band tuner ready for instant action, whether you experiment with germanium diodes, transistors, vacuum tubes, or all three. It consists of a ferrite antenna coil (Lafayette Radio MS-299) center-tapped to match it to the comparatively low impedance of a common-emitter transistor stage and a 365-µµfd. variable capacitor. Five Fahnestock clips allow quick connections for antenna, ground, detector or detector/amplifier. (See the schematic and photos below.)

The coil is mounted on a wood base by






means of the metal bracket which comes with the coil. Simply bend the bracket at right angles and use two round-head wood screws about %" long. The capacitor is held by a 1½" x 2" piece of Bakelite or similar material and fastened with screws to the edge of the wood base, as shown in the right-hand photo. A standard or miniature type tuning capacitor can be used.

All wiring is point-to-point. The wire leads are soldered directly to the ends of the clips before the clips are fastened to the base with screws. A midget setscrew knob is fastened to the end of the threaded shaft of the ferrite coil, while a larger knob with a ¼" hole should be mounted on the shaft of the capacitor. The clips can be marked with ink for handy identification.

The base may be of any size you desire, although I found $5'' \times 2'' \times \frac{1}{2}''$ very convenient in this case.

—Art Trauffer



POPULAR ELECTRONICS

Quieting

Fluorescent Lamp Interference

OCCASIONALLY you find incompatible elements in a home. Aunt Emma's repeated sneezing at Fido or father's allergy rash after mother's last supper surprise can be problems. But we are not expected to do anything about them, except sympathize. However, when the living-room radio kicks up a storm because it can't get along with the kitchen fluorescent fixture—then they turn to us with a "What are you going to do about it?" look in their eye. Well—we can do something about it!

What Is the Noise? It's honest-to-goodness radio interference by big-as-life radio waves—coming from the lamp itself. To add insult to injury the graph on the next page shows that the "hash" is apt to be concentrated right in the AM broadcast band—where we least want it.


The waves are generated by a very tiny arc which occurs when electrical circuits are made or broken. In the fluorescent lamp, the making and breaking of the mercury arc 120 times each second (double the 60-cycle line frequency) is the cause of all the trouble.

The noise heard is usually one of two types. First of all, there is a sharp crackling noise heard at starting. Crackling is normal, and typical of the noise created by almost any switched circuit; this we can ignore. The second is the steady buzz (or Some words of wisdom on the cause and cure of fluorescent lamp noise

By EUGENE F. CORIELL

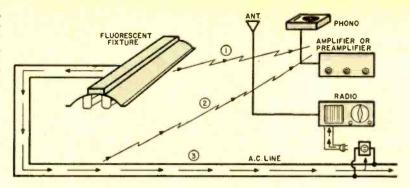
Lt. Col., USAF

Locating a radio alongside a fluprescent lamp is asking for trouble. The radio is probably flooded with all three types of interference described in this article.



December, 1957

Paths of r.f. noise from lamp to radio or amplifier: 1 direct (2) a.c. radiation. line radiation, and 3 a.c. line conduction of the noise.



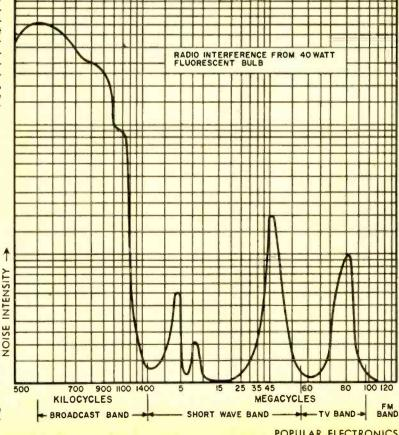
even sometimes a roar) heard when the lamp is in operation. The buzz reaches your radio or hi-fi gear in three ways:

- (1) It can be radiated either directly from the lamp or indirectly by "bounce" from a nearby metal object.
- (2) It can be radiated from the a.c. line supplying the lamp.
- (3) It can be conducted along the a.c. line to your equipment power plug.

Direct radiation interference when the radio is over 15 feet away from the light fixture is unusual. However, when the local station is weak or when reradiation is taking place, noise can be a problem over much greater distances. Occasionally, you may even get complaints from your neighbors in the next apartment.

Identify the Source. The first thing to do is to make sure the noise is coming from a fluorescent light and not from some other appliance. Turning off all lamps and other devices and turning them on again one at a time should point out the noisy one-or ones. (Since noise of this type does not generally "add up," locating and eliminat-

The graph at right shows the interference frequency coverage for a 40-watt Other bulb only. sizes manifest different areas of interference. The 72" "Slim-line," for example, has a noise null at the top of the broadcast band and its noise peak at about 5 mc.



Graph courtesy of General Electric Co.

ing one source may allow interference from some other device to take center

stage).*

Now, that we have located the culprit, should he be eliminated at the source of the crime—the radio, or in his home ground -the fixture? Ideally, interference should be corrected at the source; however, as this is not always the easiest approach, let's try a few of the simpler possibilities.

(1) Reverse the power plug of the radio, amplifier or, if possible, the lamp.

(2) Remove the bulb and rotate it 180° or swap it end-for-end. Unfortunately, either of these tricks may give only temporary relief.

(3) Install a new bulb. Older ones are more likely to be noisy. If a new bulb is not available, try one from another lamp.

(4) If either the radio or the lamp can be moved, you might find that even a few feet will make considerable difference.

Radiation or Conduction? From here on in, things are apt to be more time-consuming and possibly more expensive. Let's find out whether the interference is being radiated or conducted. Short out the radio antenna lead to the ground post or chassis. On loop-equipped sets, short out the two loop terminals. In audio gear, remove all input cables from the amplifier or preamplifier (record player, tape recorder, tuner cables) and short-circuit each input to chassis. **

If the noise stops, the interference is probably being radiated. If it continues, it's being conducted along the power line. If the hash is cut down somewhat, radiated interference has probably been masking weaker conducted interference which can be heard now that the radiated variety has been shorted out. When we know the type of noise we are dealing with, we're free to try the remedies below.

Radiated Interference. Having determined that the interference is of the radiated variety, there are various approaches we can try. Any one of them or any combination may prove effective.

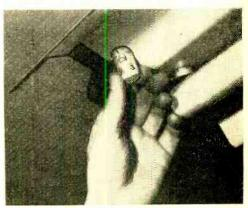
(1) Shorten the a.c. cord of the affected equipment, thus reducing the antenna action of the cord.

(2) Make sure any metal shields provided for GT/G glass-type tubes are installed properly.

(3) For sets equipped with a loop antenna, try an outside antenna using a lowcapacity shielded lead-in.


(4) For hi-fi gear not already connected to an external ground, try bonding each

chassis to a water pipe by a heavy wire.* If you find that the external ground causes more noise than it cures, try removing the bonding wire from one chassis at a time. This will break any ground loop that might result from any two chassis being connected both by the cable shields and the bonding wire. You can also try replacing



Some cases of interference can be eliminated by simply replacing the starter (above).

Difficult cases require the installation of a filter mounted in the fixture itself (below). This type of filter is most effective with the line-conducted variety of interference.



the first preamp tube (12AX7, 12AT7, 6SC7); if the old one is gassy, it may be rectifying the r.f. "hash" to audibility.**

Conducted Interference. If the shorting test described above does not kill the (Continued on page 118)

* The wires should be run individually from each chassis to the pipe. The chassis grounds should not be interconnected to each other at any point except the pipe.

** See "First Steps in Servicing Hi-Fi Equipment" in

POPULAR ELECTRONICS, June, 1957.

^{*} For quieting electrical appliances in general, see the book "How To Locate And Eliminate Radio And TV In-terference." by Fred D. Rowe, published by John Rider. ** A simple phono shorting plug can be constructed by soldering the plug's center pin to its shield.



Short-Wave Report

By HANK BENNETT

RADIO JAPAN is the name of the International Broadcasting Service conducted by the Nippon Hoso Kyokai (NHK), the only public service broadcasting organization in Japan. Its aim is to give the listener a correct picture of the country and an inside view of the current situation in Japan. Programs of news, native and classical music, art, culture, politics, and customs are transmitted to 13 different areas of the world in 15 languages.

Two frequencies are used simultaneously for each of the 13 transmissions. This insures easy reception by listeners in remote parts of the world in relation to Japan. The simultaneous transmissions originate from the Yamata and the Nazaki transmitting stations respectively—the former being equipped with a 50-kw. and a 100-kw. transmitter, and the latter with a 50-kw. transmitter. Upon installation of a 100-kw. unit at the Nazaki station, most—if not all—of the programs of Radio Japan will be switched to the higher power.

The following frequencies are employed according to the four seasons of the year: 6069, 6080, 7180, 7242.5, 9675, 9695, 11,705, 11,725, 11,780, 15,135, 15,225, 15,235 and 17,785 kc. Radio Japan classifies the seasons as Summer (May-Aug.), Winter (Nov.-Feb.), and Equinox (March-April


and Sept.-Oct.). Though the change-over of channels is made in full consideration of various conditions, it is kept to a minimum to avoid inconveniencing listeners. Frequencies difficult to receive are being replaced whenever the occasion arises.

Complaints are frequently received from listeners to the effect that the duration of programs is too short. Every effort is being made to rectify this condition and Radio Japan hopes to be able to meet listeners' requirements in the near future. Antenna-wise, they are well equipped, employing the following types: a doublet HFT-100 kw., all-wave type AWW, AWH-50 kw., and rhombics for 50 and 100 kw.


Radio Japan is represented by the call letters "JOA" (Nazaki) and "JOB" (Yamata). Both of the stations are 70 kilometers north of Tokyo and the facilities are owned by the International Telephone and Telegraph Company. The studios are housed in the NHK main building in downtown Tokyo. Programs are sent by land wire to the transmitting stations.

Reports of reception are welcomed from listeners everywhere. The correct address is: Nippon Hoso Kyokai, 2-2, Uchisaiwaicho, Chiyoda-ku, Tokyo. Verification will be in the form of either a card or a letter.

(Continued on page 126)




Radio Japan's Nazaki transmitting station is at left. Above, a popular song show is broadcast from its Radio and Television Hall. The singer is Miss Chiyoko Shimakura.



THE AVERAGE PERSON thinks of transistors only in connection with miniaturized equipment. There's no technical reason, however, why the other advantages of transistor operation—light weight, ruggedness, low power require-

entire AM broadcast band using a superheterodyne circuit.

There are six transistors and two diodes. The transistor line-up includes a 2N252 converter, a 2N253 first i.f. amplifier, a 2N254 second i.f. amplifier, a 2N238




ments, long service life—can't be extended to the design of "full-sized" equipment. An important step along this line has been taken by the Heath Company (Benton Harbor 20, Mich.) with the introduction of a standard-sized transistorized radio in kit form—the Heathkit Model XR-1 Transistor Receiver.

Designed for use as a "universal" AM receiver, the Model XR-1 serves equally well as a table model set in the home or as a lightweight and rugged portable for use at the beach, on outings or on picnics. Its shock-free design insures complete safety in the kitchen or bathroom, while its ample volume, sensitivity, and tone quality are equivalent to those of a.c. line-operated receivers. As a construction project, the XR-1 will not exceed the ability of the rank beginner, nor be an insult to the more advanced worker.

Putting It Together. The Model XR-1 mounts into an unbreakable plastic case measuring approximately 9" x 8" x 3¾". Over-all weight, including batteries, is slightly under five pounds. With a built-in rod type antenna, the XR-1 tunes the

first audio stage, and a pair of 2N185 transistors in a Class E push-pull audio output stage. One diode serves as a second detector and, in addition, supplies the a.v.c. control signal to the first i.f. amplifier;




The completed XR-1 mounted in its unbreakable plastic case. It serves as a table model or portable.

December, 1957

the other diode is connected between the converter and first i.f. amplifier stages and provides protection against strong signal overloads. The i.f. value is 455 kc.

A detailed step-by-step instruction manual includes both pictorial and schematic diagrams. In addition, "wall-size" prints of the pictorials are supplied which make the job even easier.

Actual assembly is broken down into more or less independent stages, thus allowing the builder to take an occasional



Circuit wiring is done in stages according to the electrical breakdown of the receiver's circuit.

"break" during construction. First, of course, most of the basic chassis hardware is mounted, including terminal strips, transistor sockets, audio and i.f. transformers, and the local oscillator coil.

The circuit wiring is done in stages according to the electrical breakdown of the receiver's circuit. Thus, following the manual, you'll wire the stages in this order: audio output; audio driver; then i.f. amplifiers. The r.f. oscillator and antenna circuits are wired as part of the final assembly step.

Assembly time will vary considerably with the individual worker. However, if you like to take things slow and easy, with frequent "breaks," you still should be able to complete the kit in less than a week, working a couple of hours each night . . . or over a week-end.

Special Features. Heath has taken special steps to make the alignment of the XR-1 as painless and as simple as possible. No r.f. signal generator or other special test equipment is necessary. A plastic alignment tool is furnished as part of the kit. And all coils are pre-adjusted at the factory so that relatively little readjustment is needed for peak performance. Chances are you'll be able to pick up most local stations on your first try.

A 4" x 6" PM loudspeaker easily handles


the output of the Class B power amplifier stage. Good tone quality is insured not only by the comparatively large speaker (for a transistor receiver) but by a built-in special baffling arrangement.

One of the most important features is the use of standard flashlight batteries in the receiver's "power pack" and the long life (500 to 1000 hours) obtained from the batteries under normal operating conditions. Operating power is supplied by a 9-volt power pack, made up of six size "D" flashlight cells.

Your reviewer calculated the cost of operating this receiver, assuming that you pay "list" prices for your batteries (instead of the somewhat lower "net" prices), and compared this cost to that of operating a standard line-operated table model radio receiver. At average electric power rates, it costs no more—if as much—to operate the XR-1 as it does to operate a "conventional" a.c. or a.c./d.c. receiver.

Comment. The XR-1 assembles without difficulty and the test model worked when first turned on. Almost all local stations could be picked up with good volume even before alignment.

Construction could have been made a little easier if one or two modifications were made in the order of assembly. In a few instances, one part interfered some-

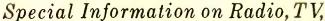


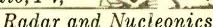
Rear view of the completed XR-I with the fiberboard back removed. Flashlight batteries in the receiver's "power pack" are easily replaced.

what with the installation of another part. And a minor point: the fiberboard back doesn't match the color of the cabinet.

As far as the performance of the completed receiver is concerned, it is equal to —if not superior to—any of the transistor receiver kits we have seen to date. In fact, the XR-1's tone quality, sensitivity, selectivity, and output volume are as good as those of most of the commercially built transistor receivers.

AFTER CLASS





USING INDUCTORS

"I know what an inductor is—I think—but I'm pretty hazy as to its use in an electronic circuit. And while we're talking about inductors, exactly what's the difference between a solenoid and a toroid, which I understand are two forms of inductors?"

PICTURE a complicated highway interchange with no directional signposts, traffic lights, or highway police, and you have a pretty good idea of what an electrical circuit would be like without "oppositional" components that guide, cajole, and coax electrons to follow prescribed paths. Resistors, capacitors, and inductors—occurring singly or in various combinations—comprise the fundamental oppositional elements that direct electronic traffic so skillfully even in complex circuits.

Ordinary resistors are undiscriminating components; they oppose d.c., a.c., high frequency, and low frequency alike. A given current of any type passing through a specific resistor causes the same voltage drop. Capacitors are different; they oppose changes of voltage in any circuit of which they form a part but do not react significantly to rapid current variations.

Inductors vs. Capacitors. An inductor may be viewed as the exact opposite of a capacitor. Made up of turns of wire in the form of a coil, an inductor opposes current rather than voltage changes, especially when these variations occur at a high frequency. This characteristic makes the

Fig. 1. Rectifier changes a.c. to pulsating d.c. inductor a useful complement to the capacitor in a power supply filter circuit.

A full-wave rectifier circuit changes alternating current to pulsating direct current (Fig. 1). This "hill and valley" formation of pulsating d.c. is usually not suited for operating d.c. electronic equipment until the "valleys" are filled in.

Consider the filter circuit shown in Fig. 2. As the pulsation appears across the

capacitor C, the latter charges to the peak voltage (points labeled A) of the input wave. When a valley appears (points labeled B), the capacitor attempts to discharge through the inductor L into the load, which may be any device that uses direct current.

Since such a discharge would constitute a sudden surge of current, the opposition that inductor L offers to such an abrupt

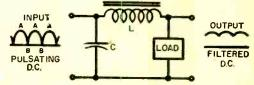


Fig. 2. Filter smoothes pulsating direct current.

change forces C to retain most of its charge until the next peak appears to bring it back to full charge again. In this way, L assists C in maintaining the circuit voltage constant, an action necessary to change pulsating current into pure d.c. In this circuit, L is termed a choke.

Opposition Factors. The opposition an inductor or choke presents to varying currents depends upon two factors: (1) how fast the current varies (frequency), and (2) the physical construction of the coil—the number of turns, turn spacing, coil diameter, and kind of core. A filter choke of the type just described has hundreds of turns of fine wire, an iron core, and is said to have a high inductance. Just as

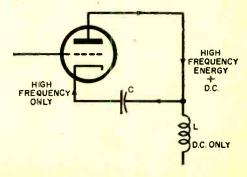


Fig. 3. "L" blocks high frequency, "C" passes it.

December, 1957

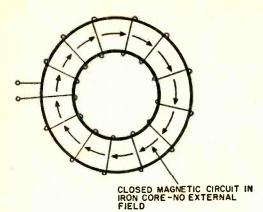


Fig. 4. The toroid has a doughnut-shaped core.

resistance is measured in ohms, e.m.f. in volts, and current in amperes, inductance is measured in *henrys*. The symbol "L" signifies inductance. Smoothing chokes usually run from 10 to 30 henrys.

Any time a circuit condition calls for choking off a rapidly varying current, an inductor of the correct size used in conjunction with a properly chosen capacitor can do the job. For example, suppose an electron tube is generating a current of high frequency, say 1,000,000 cycles per second (1 mc.). This tube is fed d.c. voltage and current from a power supply, but the high-frequency current is not to be permitted to flow backward through the supply.

Connecting an inductance and capacitor as shown in the partial schematic (Fig. 3) fulfills this requirement by permitting the d.c. to flow through the inductor but opposing the high-frequency current back-flow through the inductor. The capacitor provides an easy path for the high-frequency current to return to the tube—a necessary arrangement to assure a complete circuit for this energy. An inductor like this has relatively few turns wound on a ceramic or plastic core; its inductance might range from 2 to 10 millihenrys (0.002 to 0.01 henry). Because the frequency is so high, not much inductance is needed to place a barrier in front of the incoming varying current.

In summary, an iron core coil of many turns has a high inductance and is especially useful as a choke in low-frequency circuits; high-frequency hookups call for low-inductance coils of few turns on non-magnetic cores.

Toroids and Solenoids. Over the years, toroids have been used desultorily by many of the larger overseas communications companies for the special filter applications in which they perform particularly well. The last decade has seen a steady

growth in the number of circuits and devices in which toroidally wound coils have come to be preferred over solenoid types.

The word toroid describes a method of coil winding—Fig. 4. Turns are placed around a doughnut-shaped core which forms an absolutely closed magnetic circuit as illustrated. A solenoid, on the other hand, is generally defined as a coil fabricated on a straight core, sometimes iron, and other times air or non-magnetic solids like plastics or fiber—see Fig. 5. Certain types of transformers have two separate solenoid coils on a common cores

What is the secret of the toroid's sudden rise to prominence? Known for many years to be vastly superior to solenoids in certain important respects, toroids were avoided by designers and manufacturers for two reasons. Suitable core materials were not available, especially in applications involving the higher audio frequencies and the radio frequencies. And automatic machines for winding turns around a

OPEN MAGNETIC CIRCUIT-STRONG EXTERNAL FIELD

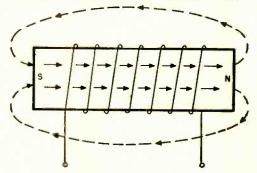



Fig. 5, Solenoid is wound around straight core.

doughnut core were virtually unobtainable at any price.

Neither of these problems exists today. High-speed automatic toroid winders form these inductors just as quickly as solenoids; and modern core materials like Permalloy dust, the ferrites and mu-metal make them practical for use at the higher frequencies.

The "open" magnetic circuit of the solenoid forces its lines of force to travel through the surrounding open space to link with the core at both ends, whereas the "closed" path of the toroid core confines the field to the molecules of the core so that there is little or no external field. Two very significant advantages arise from this behavior: first, it makes possible higher inductances with fewer turns of wire, and second—probably much more important—it does away with the need for careful shielding. Where there is no external field

(Continued on page 118)






Father of Radar Gets His Reward from Patent Office

The U. S. Government finally recognized the daddy of radar by granting a patent to Col. William R. Blair (Ret.), above, right, who conceived the pulse-echo method of direction finding prior to 1930. It was developed during the 1930's at the Signal Corps Laboratories in Fort Monmouth, N. J. In 1937 a prototype, SCR-268, radar system (above, left) was demonstrated for the Secretary of War and Members of Congress. Plans for this set were turned over to manufacturing companies so that they could build radar equipment for the U. S. Army.

Due to the high degree of secrecy surrounding the development of radar, a patent application was not filed by the Army Signal Corps until 1945, and since then the Patent Office has had the matter under consideration. This radar patent is considered to be as important to the military as the first U. S. patent

issued on the telephone was to commercial communication.



Scope "Shadow-Screen"

The oscilloscope Shadow-Screen manufactured by Van-Dee Products, Laguna Beach, Calif., is said to end the need for subdued light or an oscilloscope hood. It consists of hundreds of small, hexagonal openings that serve as individual shadow boxes, shutting off glare. The shape of the openings permits observation from any point within 45° of face-on position. Note contrast in photo above.

December, 1957

Open Sesame

Genie Lift-A-Dor (not the luscious lady below, but what she's holding) is a new R/C system for opening garage doors from your car. If you should ever want to put the car away with her around, you'll find that a simple touch of the button she's holding will unlock the door, open it and turn on the garage lights. Another push will close and lock the door, and turn out the lights. Made by Alliance Manufacturing Co., Inc., Alliance, Ohio, the device works on a limited-range low frequency which prevents false activation by stray signals.



Make Those Noisy Tapes \

The Splice of Life

By EUGENE GARNES

"THE FACE on the cutting room floor" is an old adage of movie-making that has turned many a dull film into a masterpiece. Like the movie-maker, the tape recorder fan can turn his noisy, stumbling reels into gems by some judicious cutting.

It's easy, and you should wind up with a perfect splice, as shown in Fig. 1(A). Figures 1(B), 1(C) and 1(D) show how it shouldn't be done.

All you need is a splicing block (\$2 or so), single-edge razor blades, ¾" splicing tape and a good scissors (Fig. 2). Ordinary cellophane tape is not satisfactory as it will creep with age and cause sticking. Stable, pressure-sensitive adhesive is used with professional tape equipment. Be very certain that neither the blade nor the scissors is magnetized, since that can cause an audible thump in playback. A head demagnetizer will also demagnetize tools.

The popular diagonal splice will give a strong, durable junction which should last the life of the tape. This is used to remove fairly large sections. The vertical splice

A little careful editing can save a valuable reel

gives a weaker bond, is used when short syllables are to be removed. It is made in the same way but with a vertical slice.

The mechanical segue, which is a smooth "dissolve," akin to the dissolve from one scene to another in the movies, is a form of diagonal splice. It provides a smooth transition point rather than an instantaneous one. With a long diagonal cut, 12" or so, the head begins to contact less and less of one tape's pickup surface, reducing the volume accordingly, and more and more of the other, increasing its volume in the same proportion. Result, a smooth dissolve.

Fig. 1. Right (A) and wrong (B, C, D) splicing.


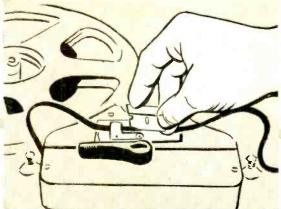


Fig. 2. All you need to make a perfect splice.

POPULAR ELECTRONICS





The next step is probably the most important in the whole operation. Very carefully adjust the tapes so that the ends butt perfectly. You should get an exact fit, since both were cut in the same groove of the cutting block. If you don't get a perfect match, you might find that you're suffering momentary loss of sound or sticking during playback, such as in (B) of Fig. I, at left. Or if the diagonal cuts are out of line, as in (C), you may get the same poor results. Now cut a piece of splicing tape about two inches long and press the sticky side down directly over the joint with the ball of your thumb. Don't disturb the alignment of the tapes as you press down. Also, make sure the sides of the splicing tape are parallel to the diagonal cut. With care, press the splicing tape on firmly, working away from the center. Now pick up the recording tape by the ends of the splicing tape and place it on a flat surface. Again apply firm pressure over the entire splice area to insure that the tape edges are bonded to the adhesive. Remove the recording tape in the same way, and use scissors to trim off excess splicing tape, cutting slightly into the recording to prevent future sticking on the edge of the tape. Be careful not to cut too far. And try to make the cut as even as possible, so that it doesn't resemble Fig. 1(D). The tape is placed plastic (shiny) side up in the splicing block which will grip the tape in any one of a number of ways used by different manufacturers. The tape is then carefully cut with a sharp razor blade by following the diagonal slot milled into the splicer. This should result in a perfect, clean cut. It might be better if you experimented a few times with some scraps of tape to achieve just the right technique, before you start in on your first good tape. If you find your cuts are on the ragged side, check your razor once more. If it's dull, use another one. Use a quick, onestroke slice and don't hesitate

in mid-stroke. After you've cut your good tape, the section containing the desirable material remains in the block. The section to be deleted is removed. Next, the section of tape to be joined to the first is placed in the block from the opposite end. In exactly the same way, you should then cut this piece. Now you will have the two diagonal cuts of the pieces to be joined facing each other, ready to be spliced. The next step is taping the ends together.

HOW TO EDIT

When working closely with material such as interviews, you must be able to jockey the tape back and forth while in contact with the playback head and yet not have the driving mechanism engaged. All professional machines provide this feature. You can get the same result with many home machines by cocking the Forward control about halfway between off and "full on." This is generally impossible with push-button machines, however.

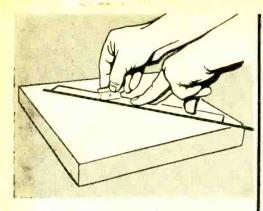
Now let's assume that we wish to edit an "Ah" from the start of a phrase. We "see-saw" the tape, beginning just ahead of the "Ah" up to two or three words of the phrase. After doing this a few times, we get the feel of the phrase, with a pretty good idea as to where to make the cut. By jockeying the tape slowly, the individual sounds that make up the words can be recognized and the undesirable sound pin-pointed.

If there's a definite break between the wanted and unwanted sounds, it should be easy to make a clean vertical cut there. However, if the sounds run into each other, as in the case of "Ah, yes," where there is no perceptible break, we have to jockey the tape slowly to determine where the "Ah" leaves off and the "yes" begins. If it is difficult to locate the exact spot, it may be wise to cut a little on the "Ah" side. Then if that's not satisfactory on playback, you can peel the tape and cut another 1/16-inch or so, resplice and check again, until you get exactly what you want.

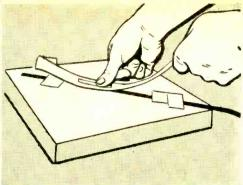
In the above case a diagonal splice is recommended, since it will give a very rapid fade-in. This helps to create an effect not unlike that of the voice, which needs a few microseconds to reach full normal output when starting from a quiet state. In editing excess syllables, of course, the vertical splice must be employed.

When non-professional equipment not designed for editing is used, the playback head may not be visible, making it impossible to do close work. In such a case, place a reference mark on the head cover, directly above the head gap, and work from that.

There are certain limitations. You can edit only single-track tape, or dual track tape where only one track has been recorded. Stereo tape can be spliced provided that it is of the stacked-head type.



Now that you've made your first diagonal splice, you might want to try a mechanical segue. The procedure is essentially the same as in the previous steps. Put the first section of tape on a flat surface, preferably a wooden cutting block. Carefully place a ruler on the tape for the long diagonal cut—a 12" length might be good for your first try. Cut the tape cleanly in one stroke. Then place the second piece of tape in the same position, and measure off the exact same length. This time, however, make the cut in the opposite direction, so that the two cuts match. The next step is shown at right.

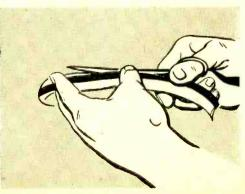


The first piece of recording tape is held in position by squares of masking tape applied at each end of the cut. Very carefully line up the second piece of tape so that the diagonal cuts butt and match. Anchor the second piece of tape in position with additional masking tape. Next, cut a 14" length of splicing tape and place it over the splice area. Apply the tape at the center of the splice only and work the splicing tape toward each end, being careful not to separate the butted cuts. You can check on this since the splicing tape is translucent. If they separate, you must start over.

Before reaching the ends of the splicing tape, cut off about a half-inch diagonally. This will allow for smooth passage during playback. Complete the application of splicing tape, pressing it out all the way to the ends. When you reach the masking tape supports, it will be safe to remove them, since the already applied splicing tape will offer sufficient support. Make certain, however, that you don't disturb the butt as you pull off the masking tape, or you'll have to begin all over again. Press it down firmly.

B C

Pick up the spliced tape and cautiously trim the excess splicing tape, cutting slightly into the recorded tape. This completes your mechanical segue, which—if properly made according to the preceding steps—will result in a smoothness equal to the most skillful mechanical segues of professional engineers. This method is best for slower tape speeds, 7½ and 3¾ ips being ideal. At the latter speed a 12" splice will give a four-second segue, while at the former speed the segue will last for just about two seconds.



POPULAR ELECTRONICS

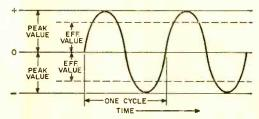


Among the Novice Hams

By HERB S. BRIER, W9EGQ

T.

In DISCUSSING the theory behind questions appearing in the FCC amateur license examinations (October and November issues), so far we have made no distinction between direct current (d.c.) and alternating current (a.c.). This is because everything that we have learned up to now is equally true for either type of current. Nevertheless, there are many important differences between the two which must be understood before you can learn much about radio. Anyone who learned how to do long division in school has enough on the ball to master sufficient a.c. and d.c.



PEAK VALUE = 1.41 x EFFECTIVE VALUE

EFF. VALUE: 0.71 × PEAK VALUE

Fig. 1. The difference between the effective and peak values of an alternating current. A direct current has the same effective and peak value.

theory to qualify for an amateur license. So let's get started.

The Two Currents. Direct current, as its name implies, always flows in the same direction—from the negative terminal of the power source to its positive terminal. To most of us, flashlight batteries, portable radio batteries, and storage batteries are the most familiar sources of direct current.

Alternating current, however, starts at zero, builds up to a maximum value in one direction, decreases to zero again, builds up to a maximum value in the opposite direction, and again drops to zero. The whole *cycle* repeats itself over and over many times per second as the terminals of the a.c. generator become alternately positive and negative. The electric power delivered to our homes by the power company is 60-cps alternating current.

December, 1957

SEE NEXT PAGE FOR

list of those who request help in obtaining their ham licenses

Figure 1 shows how a.c. peak and effective voltages differ. The part of the sine curve above the base line indicates that the voltage and the current are building up in one direction (positive), and the part below the base line indicates that they are building up in the opposite (negative) direction. The arrow pointing to the right represents the passage of time.

Obviously, if an a.c. generator is connected across a load, such as a light bulb, the current flowing through the load will increase and decrease in step with the voltage. Consequently, maximum power can flow into the load during only a small portion of each cycle. With d.c., however, full

(Continued on page 134)



When AI, KN9IDZ, finishes an operating session, he folds up the desk leaf and closes the door of his built-in wall cabinet, concealing his equipment.

HELP US OBTAIN OUR HAM LICENSES

Prospective amateurs requesting help and encouragement in obtaining their licenses are listed here. To have your name listed, write to Herb S. Brier, W9EGQ, c/o POPULAR ELECTRONICS, 366 Madison Ave., New York 17, N. Y. Please print your name and address clearly. Names are grouped geographically by amateur call areas.

K1/W1 CALL AREA

Peter L. Norris (16), Box 167, Strong, Me. (Code and theory)
Richard Bonin, 1039 Main St., Pawtucket, R.I.

Phone: PA 3-9834. (Code, theory and selection of equipment)

Ronald Lefebvre (15), 510 Bernon St., Woonsocket, R. I. Phone: PO 9-8858. (Code and theory)

Laurent Ruel, 18 Dearborn Ave., Biddeford,

Scott Sederquist, 48 Sunset Dr., Beverly,

Mass.
David Perrin, 1096 Highland Ave., Needham
Heights 94, Mass. (Theory)
Joe Liro (15), 12 Berkshire St., Ludlow, Mass.
Phone: JUniper 3-2324. (Code and theory)
Dick Wasta, 12 Joseph St., Terryville, Conn.
(Code and selection of equipment)
Roy Gould (13), 7 Thomas St., Maynard,
Mass. Phone: Twin Oaks 7-8174. (Code and

theory) James H. Powell, 78 Nelson St., New Bedford, Mass. (Code and theory)

K2/W2 CALL AREA

Jerry Schwartz, 547 Saratoga Ave., Brooklyn 12, N. Y. (Code, theory and selection of equip-ment)

ment)
Donald E. Josephs, 30 Meridian Rd., Levittown, N. Y. (Code and theory)
Michael Wodynski (14), 514 Chase Ave., Lyndhurst, N. J. (Code and theory)
David Luberto, 620 Tenth St., Lyndhurst, N. J. Phone: WE 9-8122. (Code and theory)
Rip Wands (17), 21 Laurel Ave., Tenafly, N. J. Phone: LOwell 9-8527. (Code and theory)
Lewis Lester, 2241 Creston Ave., Bronx 53, N. Y. Phone: FO 5-1294. (Code and selection of equipment)
William Steckman (13), 32-75 44 St., Long Island City 3, N. Y. (Code and theory)
Dick Cunningham (15), 17 Moore Ave., Pearl River, N. Y. Phone: PE 5-2398. (Code and theory)

theory)
Raymond G. Luzi, 1341 Purdy St., Bronx 62,
N. Y. (Code)

Howard Messing, 458 Kingsland Ave., Lynd-hurst, N. J. Phone: GE 8-6497. (Code and theory)

Daniel Weiner (16), 1340 Wilkins Ave., Bronx

James Huss, R.F.D. #1, Eaton, N. Y.
Owen Goldfarb, 330 Blacksmith Rd. W., Levtown, N. Y.

Martin Bellber, 121 Vermilyea Ave., New York 34, N. Y. (Code and theory)

John R. Van Sciver (14), 337 Barclay St.,
Burlington, N. J. (General Class code and

theory)

K3/W3 CALL AREA

Lamar Heckler, 2135 Chestnut St., Hatfield, Pa. Phone: ULysses 5-2513. (Code) David Schade, 2801 Pyramid Ave., Pittsburgh 27, Pa. Phone: TU 1-0514. (Code and theory) Lynn Price, R. D. #3, Box 51, Johnstown,

Pa.
Tom Newman, Unit 7, Green Hill, Milton Hershey School, Hershey, Pa. (Code and the-

ory)
Robert Myers (14), 672 Davenport St., Meadville, Pa. Phone: PO 2-5624.
Domenick Nardi (14), 1432 So. Clarion St.,
Philadelphia 47, Pa. Phone: HO 8-4096. (Code

Anthony Gargano (15), 1320 Dickinson St.,
Philadelphia 47, Pa. Phone: FUlton 9-6476.
(Code and theory)
Fred Hershey (16), P. O. Box 88, Dalmatia,

Pa.

K4/W4 CALL AREA

James Burleson (15), Rt. 2, Box 403, Panama City, Fla. Phone: SU 5-4770. (Code and theory) Morris Sandlin (17), P. O. Box 143, Calera, Ala. (Code and theory

Ray Linnville, 1106 E. Tunis St., Pensacola, Fla. (Code, theory and selection of equipment)

K5/W5 CALL AREA

Ronald Eddy, Box 8, Waldo, Ark. (Selection

of equipment)

Jim Landreth (14), 1124 Third Ave. N., Texas
City, Tex. (Code and theory)

Don Wilder, Box 72, Ruston, La. (Code and

theory)
Jeryl Fullen, Box 36, Wister, Okla. Phone:
2547. (Code, theory and regulations)
J. D. Hall, 208 Grace Ave., Ft. Worth, Tex.

(Code and theory)
Artie M. Davis (13), Rt. 3, Box 40A, Leesville,

La.
Billy Parry (13), 715 So. 12th St., Edinburg,
Tex. Phone: DU 3-1198. (Code and theory)

K6/W6 CALL AREA

Josephie G. Fischer (9), 12808 Miranda St., N. Hollywood, Calif. (Code, theory and selection of equipment)
Wayne Claybaugh, 8692 Hoffman, Riverside, Calif. (Theory)
John DuBry (15), 10321 McClemont, Tununga, Calif. (Code and theory)
Dale Shonyo (15), 380 W. Joaquin, San Leandro, Calif. Phone: LO 9-6538. (Code and theory)

K7/W7 CALL AREA

Lynn J. McKell, 244 E. Center, Spanish Fork, Utah. (General class code and theory) Bill P. Lambing, Rt. 3, Twin Falls, Idaho. (Theory)

Joseph Steely, 977 Wilson Ave., Salt Lake City, Utah. (Code and theory) Samuel John Reed, 2020 E. Turney Ave., Phoenix, Ariz. (General Class code and theory)

8/W8 CALL AREA

John Goelz (15), 536 Hedgewood Ave., Zanes-lle, Ohio. Phone: GL 3-2268. (Code and ville. theory)

theory)
Kenneth Wallace, Rt. #2, Walhonding, Ohio.
Barry Shaw (13), 5960 Shell Ct., Waterford,
Mich. Phone: OR 3-3280. (Code and theory)
Douglas Mark (14), 2209 Levern St., Flint 6,
Mich. Phone: CEdar 4-2166. (Code, theory and
selection of equipment)
Michael DeFrancesco, 28460 Shamrock Dr.,
Birmingham Michael Birmingham, Mich.

Michael Chobanian, 2019 Glendale Ave., Flint 3, Mich. (Code and theory)

K9/W9 CALL AREA

Bill Steffey (13), 599 Lincoln Ave., Glencoe, Ill. (Code)

Robert Wools, 327 E. Georgia St., Brazil, Ind. (Code and theory)

KØ/WØ CALL AREA


Bill Congdon, Crane Lake, Minn. (Code and theory)
Michael Sweeney, Lismore, Minn. (Code and theory)

Lawrence D. Harrison, 5532-31 Ave. S., Minne-apolis 17, Minn. Phone: PA 2-4977. (Theory) Peter Backlund, 754 W. Idaho St., St. Paul 13, Minn. Phone: HU 8-4236.

VE AND OTHERS

Noel Donawa, 22 Prizger Road, San Juan, Trinidad, B. W. I. (Code and theory) Jerry Zemell, 388 Rusholme Rd., Toronto, Ont., Canada. (Code and theory)

To help prospective amateurs obtain their Novice licenses, the Radio-Electronics-Television Manufacturers Association offers a set of code records (recorded at a speed of 33\\(^4\) rpm) and a Novice Theory Course for \(^4\)10.00, postpaid. The complete course or more information on it is available from \(^8\)ETMA 1721 tion on it is available from RETMA, 1721 DeSales St., N.W., Washington 6, D. C.



VOU'VE propped up your tape recorder before the high school band, being careful about mike placement to avoid the tonal fog spread over the bright blare of the brass by the acoustics of the old gym. Or, recording your Wednesday night chamber music group, you monitored for balance between the instruments and for the intimate detail that distinguishes such music. Yet, despite all this care in your recording setup, the tapes somehow don't sound like professional products. Perhaps you accept this lack of quality as inevitable, blaming it on the quality of your small home tape recorder.

The reason for better quality in the professional's end product is not only the equipment utilized but the way he goes about the job, so you might be doing your machine an injustice. Your home tape recorders are capable of far more "professional-sounding" results than you obtained in the past. Devote the same care to your machine that a professional lavishes on his and you may be surprised how closely your taping resembles professional sound.

We won't tell you here how to make a recording. Choice and placement of microphones, acoustic preparation of the recording room, etc., are another story. We are concerned with only one thing: how to assure peak performance of your recorder before you even start to spin the reels.

Pad, Clutch and Tension. The first step is a professional-style pre-recording check of the machine's operation. Take a close look at the pressure pad holding the tape against the recording head. If it is not pressing firmly enough against the head, high frequencies will be lost. Pressing too tightly, the tape will slow down. Gently but firmly is the rule. Don't be afraid to adjust the pad.

Now let's check the clutch take-up for tension. An overly tight clutch can spoil a recording by "overpowering" the capstan. The clutch starts to pull the tape instead of the capstan, producing noticeable wow

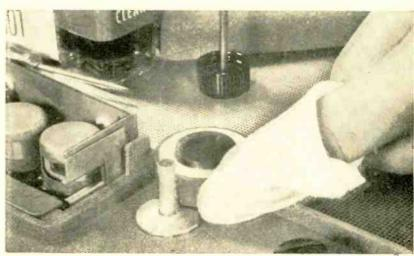
and flutter.

Here is a simple test for clutch tension which can be used on most small home tape recorders. Place a pencil against the tape at a point just beyond the capstan. If the tape readily "bows" out, you have correct tension. If not—if the tape skews out of line only by exerting pressure—there is too much tension on the clutch.

The most inexperienced amateur should not hesitate to adjust the clutch. In all likelihood, your home tape recorder has a setscrew or nut to loosen or tighten the

> Great improvement in the quality of home recordings can be attained by following the same equipment maintenance routine employed by professional engineers in sound recording studios.






Cleaning the pressure pad of the recorder, the pressure roller and the capstan is a simple remedy for slow-running machines where dirt creates a mechanical hindrance.

felt clutch pad and spring device. Make the necessary adjustment, using the "pencil test."

"Greasing" the "Skids." Smooth operation of the clutch, as well as correct tension, is essential for maximum performance of your machine. It's a good idea to lubricate the felt clutch pad. Remove the

part containing the pad from the clutch assembly and saturate it with silicone lubricant. Long Life lubricant is one brand used by professional tape recording engineers. The saturated felt pad should be left out all night; the fluid will evaporate, leaving the silicone behind to form a smooth surface on the pad, reducing fric-

POPULAR ELECTRONICS



Running tape through a pad soaked with lubricating fluid removes abrasive particles that accumulate on heads and guides, causing wear and impairing quality of recordings.



Recording heads may be cleaned with a special cleaning fluid which dissolves binder and oxide deposits that build up near the magnet gap. Despite its solvent quality, the fluid doesn't attack metal or plastic parts of the recording head.

tion to a minimum and eliminating any tendency for jerky action.

Caution: Under no circumstance use any kind of lubricating oil or similar product (common machine oil) on the clutch, unless the manufacturer of your recorder expressly specifies it for use. The heat produced by the machine in operation causes petroleum products to break down and, instead of lubricating, create friction.

Clear Heads. Magnetized heads have a bad habit of erasing the very high frequencies on your recorded tapes. It is a good practice to demagnetize the recording and playback heads of your machine before every use. Head demagnetizers are manufactured by a number of companies and can be purchased for approximately \$10. Before using the demagnetizer, cover the pole pieces of the recording head with a double layer of Scotch Brand cellophane

This will protect the head from scratches or other damage. The cellophane tape also acts as a "buffer" between the head and the demagnetizing field, helping to maintain even distribution of the field, and enables you to withdraw the demagnetizer in such a way as to assure complete demagnetization. Make two or three passes up and down the length of the pole pieces with the demagnetizer, moving it slowly and steadily and gradually raising it upward and away from the head. Be careful to avoid any abrupt motion, or the head will not be completely demagnetized. It is not necessary to demagnetize the erase head of the machine.

Smooth Travel. Correct speed and even tape travel are of primary importance in getting peak performance from your tape recorder. When playing back record-

(Continued on page 112)

December, 1957

"Bi-Tran"—New Approach to "Pay-Television"

HOW BI-TRAN WORKS

1 The tv station broadcasts effectively 2 pairs of pictures on same channel:





2 To receive program 2A -receiver is tuned to channel 2, and receives 2A only because negative-positive images of 2B cancel each other out.





3 To receive program 2B Bi-Tran decoding signal reverses negative image on 2B to positive, and reverses one positive image on 2A to negative:





RESULT channel 2A cancels out and viewer sees 2B
 PROGRAM 2B
 PROGRAM 2B





A completely different approach to "pay-TV" has been revealed to the FCC by Blonder-Tongue Labs., Newark, N. J. The system would double up the existing TV channels—in effect, create new channels—by sending two programs over each one.

As shown at left, each program would consist of two signals-in one case two positives, allowing the picture to be seen, and in the other a positive and a negative, which would cancel each other. The latter would be the "pay" portion. When a viewer wished to see it, a coding signal, coming in over a telephone line, would switch the "pay" signals to positive, and the "free" signals to positive and negative, allowing the "pay" picture to be seen and canceling the "free" one. At the same time, this information would be transmitted back to the telephone exchange, and the toll added to the telephone bill.

In addition to pay-TV, Blonder-Tongue believes that the system would be useful to the Armed Forces for transmitting secret information, and would serve as an aid to educational telecasting.

G. E. Honors Nation's 150,000 Hams for Public Service


Nominations are again open for General Electric's annual Edison Amateur Award. Anyone may submit nominations on behalf of radio amateurs who have performed outstanding public service during 1957. Top award will be \$500 and a trophy, with runners up getting plaques.

Letters must include the amateur's name, address, call letters, and full description of the public service. They must be postmarked not later than Jan. 3, 1958, and mailed to the Edison Award Committee, General Electric Co., Owensboro, Ky. All of the nation's amateurs are eligible.

Aircraft "Peeping Tom" Checks on Pilot's Accuracy

The Air Research and Development Command has come up with a telemetry method which allows a ground observer to view the action in an airborne single-seat jet interceptor—to "look over the pilot's shoulder" as it were.

For many years the only accurate method of evaluating a pilot's performance was to have an instructor watch his actions from a second seat in the aircraft. When the picture on the student pilot's radarscope is telemetered—by means of a series of high-frequency radio signals—it will be reproduced on a ground scope (see photo at right). The instructor will thus be able—through voice communication—to instruct the pilot from the ground. This telemetry method will also aid the instructor in measuring the pilot's capabilities.



POPULAR ELECTRONICS



Tuners are basically temperamental—but a few simple modifications will serve to keep this one "on the nose"

F YOU OWN an FM-3 tuner, you can now incorporate in it the design refinements of the FM-3A. A kit of parts for the purpose is available directly from the Heath Company, Benton Harbor, Mich. Designated as the C-FM-3, it contains numerous capacitors, resistors, a new front panel (with dial calibration), an additional pilot lamp and holder, a new dial drive system, and wire and hardware to complete the conversion.

This kit will improve the performance of the FM-3 from several standpoints. The improved mechanical drive results in much easier tuning. Automatic gain control action is made more effective by applying the control voltage to an additional i.f. amplifier stage. The edge-illuminated glass dial enhances the unit's appearance. Parts are provided to stabilize drift, if this has


By DONALD L. STONER

been a problem with your FM-3 tuner. And decoupling components will reduce regeneration and noise.

It is advisable to have the original FM-3 construction manual at hand for reference as you work. It will facilitate the conversion.

Reduce Drift and Hum. A new oscillator trimmer capacitor is supplied as well as a temperature-compensating capacitor to solve your drift problem. If you have no such problem, skip this part of the conversion. Any change in a circuit which is working perfectly may tend to cause trouble rather than make for further improvement. Drift characteristics may be considered normal if warm-up drift time

December, 1957



is ten minutes or less. The tuner should be perfectly stable after this period of time.

If tunable hum has been a problem for you, it can be minimized by installing an r.f. filter at the output of the power rectifier. This consists of a 0.001-\(mu\)fd., 1000-volt disc ceramic capacitor connected between the rectifier cathode (pin 7) and ground.

The final steps of the conversion consist of reorienting the large pulley, installing the new dial plate (a long black plate that provides a new background for the dial), installing a new dial drive shaft, and re-


stringing the dial with a new cord and a white pointer.


Check Alignment. After completing the modifications, check the r.f. alignment. The only adjustment that might be incorrect is the oscillator frequency. With the dial set to the frequency of a known station, adjust the new oscillator trimmer until the station is received properly. The r.f. trimmer can be repeaked for maximum signal strength although it will not be off very far if your receiver was previously aligned.

These simple but worthwhile changes should only take you an hour or two.

POPULAR ELECTRONICS

New! A MACHINE THAT COMPOSES MUSIC





COMPUTES, "REASONS" PLAYS GAMES



BUILD IT YOURSELF in a few hours!

Yes, you build any one of 33 exciting electric brain machines in just a few hours by following the clear-cut, step-by-step directions given in a thrilling booklet! No soldering required . . . no wiring beyond your skill! GENIAC is a genuine brain machine—not a toy. The only logic machine kit that not only adds, subtracts, etc., but presents the basic ideas of cybernetics. Boolean algebra, symbolic logic, automation, etc. So simple to construct that even a twelve-year-old can make a machine that will fascinate people with advanced scientific training! With the special circuitry of GENIAC, the Electric Brain Construction kit, you can compose tunes automatically. These new circuits were never available before!

OVER 400 COMPONENTS AND PARTS. Circuits operate on one flashlight battery, and the use of ingeniously designed parts makes building circuits one of the most fascinating things you've ever done! You set up problems in a variety of fields—and get your answers quicker than you can set them up! Play games with the machine—nin, tic-tac-toe, etc.—and pit your brain against its logic! Solves puzzles in a few seconds that would take you hours without the aid of the machine. You actually see how computing and problem-solving is analyzed with algebraic solutions transferred directly into circuit diagrams.

YOUR COST FOR GENIAC KIT: only \$19.95 postpaid. The 1957 Model GENIAC KIT contains: (1) a complete 200-page text. "Minds and Machines"—a basic introduction to computers. (2) "How to Construct Electrical Brains At Home"—a fully illustrated text book on basic computer design theory and circuits with specific instructions for building circuits. (3) Wiring Diagram Manual. A special booklet with full scale diagrams that you can tear out and place on your work bench for easy assembly. (4) Beginners' Manual. Starting from scratch, the manual adds extra experiments, thoroughly tested using GENIAC components to teach the basic symbols of electric circuits. (5) Over 400 components and parts.

So-mail the coupon for your GENIAC today! Your money back if not delighted!

Some Firms and Institutions that have ordered GENIAC:

Allis-Chalmers Remington-Rand International Business Machines Wheeldex Mfg. Co. Manuel Missionary College Walter V. Clarke Associates Barnard College Westinghouse Electric Phillips Laboratories General Insurance Co. of America Lafayette Radio Rohr Aircraft Co. Albert Einstein Medical College Naval Research Laboratories

Los Angeles
Public Schools
Kansas State
University
Duke University
Coral Gables
Bell Telephone
Laboratories

\$1**9**95

(Add \$1.00 W. of Miss. \$2.00 Outside U. S.)

UP	TO	DA	TE?
----	----	----	-----

Is your knowledge of these new technical fields rusty? Perhaps you never had time to study them but need to now. Write for free information about our new, modern, low-cost course. Work at your own speed at home. Check those that interest you.

OFIVERI	our new, modern		your own speed at nome. Check
PHYSICS High School Physics Part I—PIA Part 2—PIB College Physics Part 1—P2A Part 2—P2B	those that interes ELECTRON Television P3 Radio P3B Radar—Theo Radar—Prac Musical Inst	ICS BA pretical P3C1 tical P3C2	Acoustics Hi-Fi P4 Nuclear Physics P5 Analog Computer C3 Digital Computer C2 Memory Storage C1 Construction of Robots PS7
MATHEMATICS	CHEMISTRY	BIOLOGY	PSYCHOLOGY
☐ Trigonometry ☐ Algebra ☐ Solid Geometry ☐ Calculus ☐ Statistics ☐ Please send me GENIAC	High School College Analytic Qualitative Quantitative Organic Physical	☐ High School ☐ Human Biology ☐ Zoology ☐ Botany ☐ Genetics OD Wast of Mississippi o	Normal PSI Child PS2 Abnormal PS3 Mental Hygiene PS4 Aptitude Test PS5 Rapid Reading PS6 Construction of Robots PS7
OLIVER GARFIELD	CO., Dept. PE-1	27B, 31 Broadway	, New Haven, Conn.
Name		AgeOccupation	


City Zone State.....

build your own HEATHKIT for fun!





Don't let a lack of experience keep you from enjoying the fun and savings of "Do-it-yourself" kit construction. The easy-to-follow diagrams that come with every Heathkit insure your success. Let our experience be your teacher-and you'll save one-half or more over the price of "built-up" equipment of equal quality.



HEATHKIT "BASIC RANGE" HIGH FIDELITY SPEAKER SYSTEM KIT

This amazing speaker system can fulfill your present needs and still provide for future expansion. Fine hi-fi performance the result of using high quality speakers in an enclosure especially designed for them. Features two Jensen speakers to cover 50 to 12,000 CPS within \pm 5 db. Power rating is 25 watts, and impedance is 16 ohms. Enclosure constructed of veneer surfaced plywood, ½" thick, and measures 11½" H x 23" W x 11¾" D. Precut

and predrilled for quick assembly.

Shpg. Wt. 30 Lbs.

HEATHKIT RANGE EXTENDING HIGH FIDELITY SPEAKER SYSTEM KIT

Designed especially for use with SS-1 "Basic" system. Contains 15" woofer and compression-type super tweeter. Extends basic unit to 35—16,000 CPS, ± 5.db. Impedance 16 ohms. Measures 29" H x 23" W x 17½" D, and is constructed of ¾" veneer-surfaced plywood.

Shpg. Wt. 80 lbs. \$9995

HEATHKIT A-9C HIGH FIDELITY AMPLIFIER KIT

This model incorporates its own power supply and preamplitier. Plenty of power with full 20 watt rating. Four separate inputs, selected by panel-mounted switch, and separate bass and treble controls. Ideal for home or PA applications. Output transformer tapped at 4, 8, 16 or 500 ohms. Response within ± 1 db from 20 to 20,000 CPS.

Shpg. Wt. 23 lbs. Model A-90

\$3550

HEATHKIT HIGH FIDELITY FM TUNER KIT

Now you can have full-fidelity FM performance from 88 to 108 mc at reasonable cost. Features temperature-compensated oscillator—built in power supply, and beautiful cabinet. Components prealigned at factory!

Model FM-3A

52595

Shpg. Wt. 8 lbs. (with cabinet)

HEATHKIT BROADBAND AM TUNER KIT

Tunes standard AM band from 550 to 1600 kc with fine sensitivity and broadband characteristics. Features include built-in power supply and low-distortion detector. All RF circuits prealigned for simplified construction.

Shpg. Wt. 8 lbs.

Wt. 8 lbs. (with cabinet)

HEATHKIT "MASTER CONTROL" HI-FI PREAMPLIFIER KIT

Provides extra amplification, selection of inputs, volume and tone controls, and turnover and rolloff controls, for Williamson-type amplifiers. Beautiful satin-gold enamel cabinet. Derives operating power from amplifier. Shpg. Wt. 7 lbs.

(with cabinet)

HEATHKIT 25-WATT HIGH FIDELITY AMPLIFIER KIT

Outstanding 25-watt Williamson-type amplifier employs KT66 tubes and Peerless output transformer, tapped at 4, 8, and 16 ohms. A fine amplifier for the "deluxe" system. WA-P2 preamplifier required for operation. Express only.

Shog, Wt. 31 lbs.





Choose your own "Do-it-yourself" project from the world's largest kit manufacturer

HEATH COMPANY

A subsidiary of Daystrom, Inc.

BENTON HARBOR 10, MICHIGAN

Now you can have radio wherever you go — with the portable that plays anywhere!

HEATHKIT TRANSISTOR PORTABLE RADIO KIT

A new concept in radio reception! Now you can forget about external electrical connections and have fine radio performance anywhere! Low-drain circuit using regular flashlight cells makes battery operation cheaper than power-line operation of table model sets. Tunes 550 to 1600 kc and features a 4"x 6" speaker for "big-set!" tone, six Texas Instrument transistors for fine sensitivity and selectivity, built-in rod-type antenna, and unbreakable molded plastic cabinet in "Holiday!" gray.

Measures 9" L x 8" H x 3¾" D. Appearance and performance are unmatched at this price level. Easy to build! Shpg.

Wt. 4 lbs.

(with cabinet less batteries)



HEATHKIT BROADCAST BAND RADIO KIT

Covers 550 to 1600 kc with good sensitivity and selectivity. Has $5\frac{1}{2}$ PM speaker for good tone

quality. Features' transformer power supply and built-in antenna. Signal generator recommended for alignment. Cabinet, as shown, available separately. Shpg. Wt. 10 lbs.

Model 8K-Z

(less cabinet)

HEATHKIT CRYSTAL RADIO KIT

Features a sealed germanium diode to eliminate critical "cats whisker" adjustment. Employs two tuning condensers for good selectivity, and covers the broadcast hand from Model (R-1

and covers the broadcast band from 540 to 1600 kc. Requires no external power. Kit price includes headphones. Shpg. Wt. 3 lbs.


\$795

HEATHKIT ENLARGER TIMER KIT

The dial of this handy timer covers 0 to one minute calibrated in five-second gradations, so that the timing cycle of a photographic enlarger can be electronically controlled. Built-in relay handles up to 350 watts, and enlarger merely plugs into receptacle of front panel. Also provision for Model ET-1

tacle of front panel. Also provision for plugging in safe-light. An easy-to-build device that makes a fine addition to any dark room. Shpg. Wt 3 lbs.

\$1150



HEATHKIT FUEL VAPOR DETECTOR KIT

The FD-1 is a safety device to detect fuel vapor in the engine compartment or other sections of your boat. The detector unit mounts in the area to be checked, and the indicating meter and controls mount on the control panel. Will operate intermittently or continuously, and indicates dangers of fire or explosion to

protect your boat and its passengers. Models FD-1-6 (6 volts DC) and FD-1-12 (12 volts DC) operate from boat batteries. Kit even includes spare detector unit. Shpg. Wt. 4 lbs.

6-valt FD-1-6, 12-vt. FD-1-12

each

HEATHKIT RF POWER METER KIT

This handy device measures the RF field in the vicinity of a transmitter, whether it be marine, mobile, fixed, etc. Requires no electricity, nor direct connection to the transmitter. Provides a continuing indication of transmitter operation. Merely place it in proximity to the transmitter antenna and it will produce a reading on its 200 ua panel meter

when the transmitter is in use. Operates with any transmitter between 100 kc and 250 mc. Includes a sensitivity control for meter. Shpg. Wt. 2 lbs.

Model PM-1

\$1495

HEATHKIT TRANSISTOR RADIO DIRECTION-FINDER KIT

The Heathkit Transistor Radic Direction-Finder model DF-1 is a self-contained, self-powered, 6-transistor super heterodyne broadcast radio receiver incorporating a directional loop antenna, indicating meter, and integral speaker. It is designed to serve primarily as an aid to navigation when out of sight of familiar landmarks, It can be used not only aboard yachts, fishing craft, tugs, and other vessels which navigate either out of sight of land or at night, but also for the hunter, hiker, camper, fisherman, aviator, etc. It is powered by a 9-volt battery. (A spare battery is also included with the kit.) The frequency range covers the broadcast band from 540 to 1600 kc and will double as a portable radio. A directional high-Q ferrite antenna is incorporated which is rotated from the front panel to obtain a fix on a station and a 1 ma meter serves as the null and tuning indicator. The controls consist of: tuning, volume and power (on-off), sensitivity, heading indicator (compass rose) and bearing indicator

(antenna index). Overall dimensions are 7½" W x 5½" H x 5½" D. Supplied with slip-in-place mounting brackets, which allow easy removal from ship bulkheads or other similar places. Shpg. Wt, 4 lbs.

Model DF-1

\$4995

(Available after November 15)





HEATHKIT DX-20 CW TRANSMITTER KIT

This Heathkit straight CW transmitter is one of the most efficient rigs available today. It is ideal for the novice, and even for the advanced-class CW operator. It employs a 6DQ6A tube in the 50-watt final amplifier circuit, a 6CL6 oscillator and a 5U4GB rectifier. Singleknob band switching covers 80, 40, 20, 15, 11, and 10 meters. The DX-20 is designed for crystal excitation, but may be excited by an external VFO. Pi network output circuit is employed to match antenna Model DX-20 impedances between 50 and 1000 ohms.

Shpg. Wt. 18 lbs.

HEATHKIT GRID DIP METER KIT

An instrument of many uses for the ham, experimenter, or service technician. Useful in locating parasitics, neutralizing, determining resonant frequencies, etc. Covers 2 mc to 250 mc with prewound coils. Use to beat against unknown frequencies, or as Model GD-1R absorption-type wave meter.

Shpg. Wt. 4 lbs.

HEATHKIT RF SIGNAL GENERATOR KIT

Produces rf signals from 160 kc to 110 mc on fundamentals on five bands, and covers 110 mc to 220 mc on calibrated harmonics. Output may be pure rf, rf modulated at 400 CPS, or audio at 400 CPS. Prealigned coils eliminate the need for calibration after Model SG-8 completion.

Shpg. Wt. 8 lbs.

HEATHKIT HANDITESTER KIT

Measures AC or DC voltage at 0-10, 30, 300, 1000 and 5000 volts. Direct current ranges are 0-10 ma and 0-100 ma. Ohmmeter ranges are 0-3000 and 0-300,000 ohms. Sensitivity is 1000 ohms/volt. Features small size and rugged construction in sleek black bakelite case.

Shpg. Wt. 3 lbs.

HEATHKIT ETCHED-CIRCUIT VTVM KIT

Sensitivity and reliability are combined in the V-7A. It features 1% precision resistors, large 41/2" panel meter, and etched circuit board. AC (RMS) and DC voltage ranges are 0-1.5, 5, 15, 50, 150, 500, and 1500. Peak-topeak AC ranges are 0-4, 14, 40, 140, 400, 1400 and 4000 volts. X1, X10, X100, X10k, X100k, and Model V-7A X1 megohm.

Shpg. Wt. 7 lbs. \$7450

HEATHKIT ALL-BAND RADIO KIT

This receiver covers 550 kc to 30 mc in four bands, and is ideal for the short wave listener or beginning amateur. It provides good sensitivity and selectivity, combined with good image projection. Amateur bands clearly marked on the illuminated dial scale. Employs transformer-type power supply-electrical band spread -antenna trimmer-separate rf and af gain controlsnoise limiter and headphone jack. Built-in BFO for CW reception. Cabinet, as shown, available separately.

Shpg. Wt. 12 lbs.


(less cabinet)

HEATHKIT "GENERAL PURPOSE" 5" OSCILLOSCOPE KIT

This oscilloscope sells for less than the previous model, yet incorporates features for improved performance. The OM-2 provides wider vertical frequency response, extended sweep generator coverage, and increased stability. Vertical channel is essentially flat to over 1 mc. Sweep generator functions from 20 CPS to over 150 kc. Amplifiers are push-pull, and modern etched circuits are employed in critical parts of the design. A 5BP1 cathode ray tube is used. The scope features external or internal sweep and sync, 1-volt peak-to-peak reference voltage, three-position step attenu-Model OM-2 ated input, and many other "extras."


Shpg. Wt. 21 lbs.

Always say you saw it in-POPULAR ELECTRONICS



"GENERAL-PURPOSE" SCOPE





ALL-BAND RADIO



VACUUM TUBE VOLTMETER

FREE 1958 CATALOG

Write today for this FREE CATALOG listing more than 100 "do-it-yourself" kits.

HEATHKITS

World's finest electronic equipment in kit form ...

HOW TO ORDER . . .

Just identify the kit you desire by its model number and send check or money order to address below. Don't hesitate to ask about HEATH TIME PAYMENT PLAN.

Pioneer in "do-it-yourself" *electronics*

COLD Ave.	
TEATH	COMPANY
	COMPANI

A subsidiary of Daystrom, Inc. Benton Harbor 10, Mich.

SHIP VIA Parcel Post

Express. Address_ Freight State. Best Way Zone_

Model No. Price Quantity Item

SEND FREE Heathkit Catalog

press agency at time of delivery. On parcel post orders include postage for weight shown. Orders from APO's must include full remittance. NOTE: All prices are subject to change without notice and are F.O.B. Benton Harbor, Mich... Enclosed find Check money order Please ship C.O.D. lbs. On expostage enclosed for ______ lbs. On express orders do not include transportation charges—they will, be collected by the ex-

ORDER

BLANK

Name_

City_

PRECISION

... manufacturers of fine electronic test instruments for over 25 years...

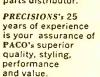
INTRODUCES



quality test instruments

IN KIT FORM

For the first time — a line of test instrument kits engineered and produced under the auspices of a major test equipment manufacturer . . . and conveniently available directly from your own local electronic parts distributor.



COMING SOON...

Model G-30 RF Signal Generator

Model Z-80 Audio-RF Signal Tracer

Model M-40 High Sensitivity V-O-M



Vacuum Tube Voltmeter Kit

Net Price: \$31.50

Model 5-50 5" Oscilloscope Kit Net Price: \$47.50



Model C-20 Resistance—Capacity-Ratio Bridge Kit Net Price: \$20.95



Model T-60 Tube Checker Kit Net Price: \$36.75

Available and on display at leading electronic parts distributors: Write for descriptive bulletin.

PACO ELECTRONICS CO., INC.
70-31 84th Street, Glendale 27, L. I., N. Y.


A Division of
PRECISION Apparatus Company, Inc.

Export: 458 Broadway, New York 13, New York In Canada: Atlas Radio Corp., Ltd., Toronto 10, Ontario



COLOR-TV ACCESSORY

Checking color-TV sets in the past necessitated turning down each color control separately, making the adjustments, then turning up each color for the proper level of hue and saturation. Or the control grid wires on the cathode-ray tube socket had to be disconnected or shorted to the chassis to make the adjustment. Now, with



the PC-120 convergence and purity checker, the socket is simply removed from the color tube and the checker plugged in. By flipping one of three switches, any of the colors may be switched on or off. (Vidaire Electronics Mfg. Corp., Baldwin, N. Y.)

"ELECTRIDUCT"

Serious accidents in homes, offices, and workshops caused by tripping on electrical wiring, small hoses, metal tubing, etc., can



be eliminated by using this new noiseless rubber duct. It is stumble-proof and un-

Always say you saw it in-POPULAR ELECTRONICS

Just compare prices and quality! All fresh, perfect, tactory-sealed merchan-dise. No "seconds", no surplus. Sent postage-paid. Simple to order . . . just circle number in the coupon and mail. Note FREE introductory gift for you!





MOST POPULAR TRANSISTOR TRANSFORMERS

Specifically designed for transistor appli-cations. Very small . . . 11/2" x 3/4" x 1/2". Comes with instructions. Worth \$4.001

HIGH IMPEDANCE CRYSTAL

LAPEL MICROPHONE

Reg. \$8.95

HAND MICROPHONE

Rod type small and light crystal mike; easily removed from stand for use in the hand. Response: 150 to 8,000 cps. Sensitivity - 55 db. Built-n ON-OFF switch. W/o stand.

Reg. \$15.00

Reg. \$11.25

50 to 12,000 cps.

No. 4

A Primary 10.000 ohm Secondary 4-8 or 16 ohm
B Primary 50 ohm
Secondary 4-8 or 16

ohm
O Primary 1,000 ohm
Sreandery 4-8 or 16 D Primary 4,000 ohm

No. 1

No. 2

Secondary 4-8 or 16 E Primary 500 ohm Secondary 4.8 or 16

Secondary 4-8 or 16 ohm F Primary 10,000 ohm Secondary 200 ohm G Primary 2,500 ohm Secondary 4-8 or 16 ohm

Measures only 156"

Measures only 15% in diameter, weighs less than 1 oz. Perfect for public-address, for recording, etc. Can be used for earphone. Polished chrome case: 5 foot shielded cable. Response: 50 to 5.00 cps. Output level: 50 db.

Each \$1.95

Each \$3.69

Each \$2.35

cps. (

CHROME-

CRYSTAL PICKUP Offers improved quality in any record player. Uses a light-weight turnover type cartridge. Supplied with 1 mil. and 3 mil. osmium type needles. The output is weil over 1 v. with frequency response from

MAGNIFICENT NEW VISCOUS-DAMPED

12" TRANSCRIPTION TONE ARM

Each \$1.19

POCKET-METER



Volts-Ohms-Mills Big 3 Inch Meter

Ranges: AC & DC volts: 0-10-50-250-500-2500. DC ma: 0-5-50-500. Ohms: 0-10,000-1 meg. Plus 2 ranges for db. Uses 1% pre-cision resistors. Beau-tiful grey finish. Size 43/2" x 1½". Compiete with lesds.

No. 6 Reg. \$14.90 Each \$5.95

STUDENT AND AMATEUR MULTI-TESTER

Handsome black Handsome black cabinet: features rotary switch system with low contact resistance AC & DC volts: 10-00 ohm/00 (2-000 ohm/0) DC current: 500UA, 25MA, 500MA. Resistance: 10,000-100,000-1 mes. DB: minus 20 to plus 22, plus 20 to 36. An extremely accurate instrument. Size instrument. Size 314" x 5-5/16" x 1-9/16". Complete with test leads.



No. 7 Reg. \$19.95 Each \$7.95

TECHNICIAN AND SERVICEMAN CIRCUIT TESTER



Features rotary switch with silver contact points. Very sensitive. AC & DC volts: 10-50-50-500-1,000 (20,000 ohm/v). DC current: 50UA, 25MA, 25M

IMPEDANCE: 50,000 and 600 ohms

FREQUENCY RESPONSE: 70 to 12,000 cps

Use it as a hand or stand

Use it as a many detachmike; instantly detachmike; instantly detachmike; instantly detachmike able. Built-in ON-OFF switch. Swivel bracket fits all standard %"-27 thread floor or desk stands. Can be adjusted to any position horizontal to vertical. Polar pattern is omni directional. Case finished in black and satin-chrome. Really ruggedly built. Overall size: 8" x 114". With 5 foot cable.



DOUBLE-CARTRIDGE CRYSTAL MICROPHONE

Fully non-directional for PA recording or communications. Can be tilted toward speaker for directional effect. Uses two crystal units. Freq. range 40 to 8,000 cps. Sensitivity is minus 54 db. Black painted body with punched basket, plated with chrome. 5 ft. shielded cable. non-directional

Each \$6.95 Reg. \$28.70 No. 10

> SPECIAL DELUXE REAR DECK AUTO KIT



Here's everything you need for installing a rear seat speaker in your car. (a) Grill goes with any style (b) Switch Kit (c) 6" x 9" RCA-made PM auto speaker with Alnico 5 magnet (d) all hardware. Com-plete instructions.

Each \$4.19 No. 11 Reg. \$8.95



HIGH QUALITY DOUBLE HEAD SET

Fully adjustable phones, with 2,000 ohm impedance, extra large magnet. Bakelite caps, removable; spring steel headband. Very light weight—only 4½ oz. Comes with flexible, braid-covered 3½ footerd. A special

99

Each \$ 1.69 Reg. \$3.60

Finest professional transcription tone arm with "floating action". Arm is supported at a single point by a jewel bearing; thus there is almost no friction. Automatic fluid control. Perfect record tracking and cannot damage records by dropping. Accommodates all popular cartridges and permits instant plus-in cartridge change. In gray hammertone finish. Comes complete with arm rest rest.

Each \$13.95 No. 5 Regular \$49.95

Cartridge prices below Include Tone Arm:
Fairchild 225A Diamond Micro Groove \$49.45
GE 4G-022 \$31.28—GE 4G-061 \$29.48—GE 4G-050
\$20.90—GE 4G-041 \$18.20
Pickering Flux Valve 370.15 \$29.80—370.1D \$41.80
350.DS \$53.95—350.SO \$35.95
Goldring 500SS \$21.85—2008D \$35.35

ELECTRONIC EQUIPMENT DISTRIBUTORS, INC. 3686 El Cajon Blvd., San Diego 4, Cal.

with test No. 12

No. 8 Each \$13.95


crystal eorp	of \$5.00 or more, high-impedance whone, 3 ft. cord, standard plug- id. Lists at \$1.95 but yours freet	
Cajon Blvd., San	DISTRIBUTORS, Dept. PE-12 Diego 4, California	

3686 El Cajon Blvd., San Diego 4, California		30
Please rush me postpaid the equ <mark>ipment whose</mark> below. If I am not more than satisfied, I may	numbers I	have circle
full refund. I enclose S		□ M.O.
enclose S In full payment	TI CHECK	63

full refund.				
I enclose \$	in full	payment	Check	□ M.O.
Circle the numbers you want formers and Phono	below:	write det	alls on Tr	analstor Trans.

1	2	3	4	5	6	7	8	9	10 11 12
Name									Check here if order is \$5.00 or more and get FREE
Addro	355					••••		•••••	earphone worth \$1.951

City, Zone, State.....



for EASY LISTENING?

NOW YOU CAN HAVE EASY LISTENING at a LOW COST

Easy listening — velvet smooth response over the entire audio range—that's what you get in a new Utah Unidrive Coaxial High Fidelity Reproducer.

Engineered for exceptionally fine frequency extension of both the bass and extremely high registers—a Unidrive will give you unsurpassed tonal quality—with minimum distortion—a velvet smoothness that is a revelation and a real pleasure to hear.

The Utah Unidrives are unique in design and assembly technique. A single, high efficiency magnet drives two perfectly matched and balanced high and low frequency cones with mechanical crossover, to achieve an efficiency heretofore unattainable in conventional designs. A newly developed skiver roll cone treatment immeasurably increases speaker lifetime.

See and hear the new Utah Unidrives at your dealers today. Available in six models and five sizes—6 X 9", two 8", two 12" and 15". Starting at the unbelievably low price of only \$15.95.



Expt. Dept. Fidevox International, Chi., III.

obstructive. Heavy equipment on casters rolls over it easily.

Electriduct comes in two forms: a complete electrical extension cord, wired for heavy duty, with wall plug and cord on one end and a duplex outlet on the other, available in various lengths; and ducts, outlets, and fittings available separately for special outlet arrangements. (*Ideas, Inc.*, 615 South 2nd, Laramie, Wyo.)

"WELCOME LIGHT"

Eighty red and green flashes a minute are produced by this colorful flashing

beacon which will guide and welcome e guests. It can be hung anywhere. Four multi-color lenses continuously revolve inside a green weatherproof lantern with gold anodized interior. Ten inches high and



six inches in diameter, it comes complete with hanging bracket and ready to operate. Price, \$29.88, prepaid. (*Trippe Mfg. Company*, 133 N. Jefferson, Chicago 6, Ill.)

CLAMP-ON AMMETER

Designed to plug into any Triplett Model 310 miniature VOM, the Model 10 adapter

converts the VOM to an a.c. clamp-on ammeter for measuri<mark>ng ac. am-</mark> peres without cutting or opening current carrying wires. The split transformer yoke opens to fit around a single conductor or busbar when a lever at the side is pressed, and direct readings of a.c. amperes from 6 to 300 in six



steps can be made. Price is \$14.50 net. The Model 10 can be used without the Model 310 by means of a No. 311 lead attachment (\$1.90 net). A complete package, known as Model 100, is available which consists of the Model 310 VOM, Model 10

Make Your Career COMMUNICATIONS ELECTRONICS through **GRANTHAM SCHOOLS...**PROVEN QUICK TRAINING METHODS

Correspondence training or resident Day and Evening classes are held in Hollywood, California and Washington D.C. by Grantham Schools... one of the outstanding electronic training schools for F.C.C. examinations. Proven ... Quick Training Methods... insure students a successful course of study in training for a position in America's fastest growing industry ... Communications Electronics ... Twelve weeks of carefully planned courses enable the beginner to take the Federal Communications Commission examination for a 1st Class commercial (not amateur) license. Ownership of this valuable ticket will provide opportunities for higher pay and more interesting employment in Radio-TV Electronics or in the Commercial Electronics field.

MAIL OR CLASSROOM STUDIES


To better serve our many students and prospective new students throughout America, Grantham Schools of Electronics maintains two complete schools for CORRESPONDENCE or RESIDENT courses... Hollywood, California and Washington D.C. No previous training is required. All courses begin with basic fundamentals.



Here's Proof

that Grantham Students prepare for FCC examinations in a minimum of time. Here is a list of a few of our recent graduates, the class of license they got, and how long it took them:

	License	Wks.
B. A. Willms, 1401 E. Muriel, Orlando, Fia.	1st	12
David Seigler, 216 Dowling, Walterboro, S. C.	1st	10
W. D. Mains, 6332 S. Paramount, Rivera, Calif.	1st	12
Paul Schuett, 1314 20th Ave., Longview, Wn.	1st	10
Robert Todd, 216 West End Ave., Cambridge, Md.	1st	13
Dan Breece, Station KOVE, Lander, Wyo.	1st	12
Joe C. Davis, Station WABO, Waynesboro, MIss.	1st	11
Paul Chuckray, 6874 Weber Rd., Alfton Mo.	1st	11
W. Reynolds, 2381/2 Washington Blvd., Venice, Calif.	1st	12



F.C.C.-TYPE EXAMS

Throughout the Grantham Schools courses Federal Communications Commission type tests are used to familiarize students for the actual F.C.C. examination.

OUR GUARANTEE FOR YOUR FUTURE

If you should fail the F.C.C. examination upon completion of our course, WE GUAR-ANTEE to give YOU additional training at NO EXTRA COST. Read full details in our free booklet... become a part of America's future in Communications Electronics.



MAIL TO SCHOOL NEAREST YOU

(mail in envelope or paste on postal card)


GRANTHAM SCHOOLS, DESK 73-T

1505 N. Western Ave. Hollywood 27, Calif. OR 821 19th Street N.W. Washington 6, D.C.

Please send me your free booklet, telling how I can get my commercial F.C.C. license quickly. I understand there is no obligation and no salesman will

Name	Age
Address	
City	State
I am interested in:	Resident Classes

December, 1957





A subscription to POPU-LAR ELECTRONICS will make a perfect gift for him, and every other electronics hobbyist, experimenter or inventor.

For each month, POPULAR ELECTRONICS offers clearly written. fully illustrated features on building and assembling scores of useful projects, reports on exciting, new electronic miracles which are changing our way of life. There is no more thoughtful Christmas gift, or flattering one, than a subscription to POPULAR ELECTRONICS, the world's only magazine for hobbyists and experimenters. Each of your gift subscriptions will be announced by an attractive card, inscribed with your name. And what's more, you can enter or extend your own subscription to POPULAR ELECTRONICS at these special Christmas gift subscription rates, too!

Use the postage-paid envelope facing page 82 for your own and gift subscriptions. List additional gift orders on an extra sheet of paper.


WRAP UP YOUR CHRISTMAS GIVING NOW! DO IT EASILY, AND APPROPRIATELY, WITH POPULAR ELECTRONICS

POPULAR ELECTRONICS, 64 E. Lake St., Chicago 1, III.

clamp-on adapter, No. 311 leads and a Model 101 line separator. Price, \$61.90, including a handy durable carrying case. (*Triplett Electrical Instrument Co.*, Bluffton, Ohio.)

TUBE CHECKER KIT

A new tube checker in kit form, the Paco Model T-60 features a free-point selector system, an extra-large 5" acrylic-cased meter, an illuminated, high-speed,



brass-geared, 3-column roll chart, ripple-finished steel cabinet, and two-color panel with contrasting knobs. It tests all new AM-FM-TV tubes, including series-string types. Dimensions are $10\frac{1}{2}$ " x $15\frac{1}{4}$ " x $4\frac{3}{4}$ ". Net price, \$36.75; matching removable cover extra at \$3.95. (Paco Electronics Company, Inc., 70-31 84th St., Glendale 27, L. I., N. Y.)

INTERCHANGEABLE-SCALE METERS

Coverage of more than 100 voltage and current a.c. and d.c. ranges is possible with six custom meters by means of interchangeable scale faces and shunting and multiplier



resistors. The rectangular meters come in a sturdy plastic case in $2\frac{1}{2}$ ", $3\frac{1}{2}$ " and $4\frac{1}{2}$ " sizes, and feature d'Arsonval moving coil design, fatigue-tested springs, and stressreleased assembled units, within 2% accuracy. Basic meter movements, plus scale

POPULAR ELECTRONICS

Reasons why the world's most respected name in communications is

model S-38D \$49.95

Wonderful starting point for the new amateur or short-wave listener. Same meticulous engineering found in all Hallicrafters equipment—at down to earth prices. Coverage: standard broadcast from 540-1650 kc. plus 3 short wave bands from 1650 kc. to 32 Mc.

model S-53A \$89.95


Has easy-read overseas dial with international stations indicated. Electrical bandspread and logging scale. Complete with 5 in. speaker, headphone jacks plus phono-jack. Two stages of i.f. Coverage: standard broadcast from 540-1630 kc. plus four SW bands over 2.5—31 and 48—54.5 Mc.

model S-85, S-86 \$119.95

A superb receiver that pulls them in on 10, 11, 15, 20, 40 and 80 meter amateur bands. Over 1000° calibrated bandspread gives better selectivity on large easy-to-read dial. Features separate tuning condenser and built-in PM 5" speaker. Coverage: Broadcast band 540-1680 kc. plus three S/W bands 1680 kc.—34 Mc. S-85 AC, S-86 AC-DC.

model S-94, S-95 \$59.95

Advanced models that bring in emergency radio, police and fire calls. Newly engineered FM chassis provides low frequency drift and low noise figure. Modern styling with simplified control gives easy operating. Coverage: S-94—30 to 50 Mc; S-95—152 to 173 Mc.









model SX-99 \$149.95

The best at its price with all features demanded by DX enthusiast. Has "S" meter, separate bandspread tuning condenser, crystal filter and antenna trimmer. Easy-read dial has over 1000° calibrated bandspread through 10, 11, 15, 20, 40, and 80 meter amateur bands. Coverage: standard broadcast 540-1680 kc. plus three Short-Wave bands 1680 kc-34 Mc.

model S-102, S-106 \$59.95

The only inexpensive complete receivers for 2 and 6 meter bands. New models with all of Hallicrafters famous engineering. Have 7 tubes with rectifiers, built-in 5" PM speaker, low frequency drift, compact bandspread design, phone jacks. Coverage: S-102—143 to 149 Mc. in 2 meter band; S-106—49 to 55 Mc. in 6 meter band.

model SX-104, SX-105 \$89.95

Two new high frequency crystal controlled/tunable receivers at low cost. First time available on single band receiver. Ideal for monitoring government marine, fire, police and other emergency frequencies. Coverage: SX-104—30 to 50 Mc.; SX-105—152 to 173 Mc.

THE NEW ONE THAT'S ON THE DRAWING BOARD TODAY!

Available with convenient terms from your Radio Parts Distributor

where the best ideas in communications

Export Sales: International Operations, Raytheon Manufacturing Co., Waltham, Massachusetts

CHICAGO 24, ILLINOIS

December, 1957

the Most Popular

NOVICE TRANSMITTER IN THE COUNTRY!

From "the World's Largest Distributor of Amateur Radio Equ

Globe Chief 90

A completely bandswitching, 90 watt transmitter for 10-160M.

Here's a compact, 8x14x8", sturdy rig with well-filtered, built-in power supply. Pinetwork matches most antenas from 52-600 ohms. Modified grid-block keying is employed for maximum safety. Has provisions for VFO input and operation. Kit form includes complete manual and all tubes and parts. Meter and cabinet carefully shielded for reduction of unwanted TVI.



Just \$6.75 Down

\$547 per mo.

> Net: \$67.50 Kit: \$54.95

AND WRL'S TRIED AND TESTED . . .



per mo.

Net: \$109.95

Kit: \$89.95

\$11.00 Down

SQ 91

Globe Scout 680

65 watts CW; 50 watts on fone, plate modulated.

A compact, self-contained, bandswitching transmitter for operation of the 6 through 80 meter bands, with built-in power supply. High level modulation is maintained. TVI-suppressed cabinet. Pi-network output on 10-80M; link-coupled on 6M, matching into low impedance beams. New type, shielded meter. Globe Scout 66 is identical, except bandswitching 10-160M. Size:

PRINTED CIRCUIT SCREEN MODULATOR

8x14x8"

Designed to permit radio-telephone operation with the Chief and similar CW Xmttrs. Seft contained. Kit: \$13.95.

FREE 1958 CATALOG!

New 200 page catalog with hundreds of illustrations of over 15,000 quality items from the nation's leading manufacturers. Everything for the ham, hi-fi enthusiast, experimenter and serviceman. Send for your copy today!



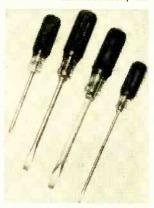
Free Catalog! Info on [Chief Scout
Name:	
Address:	
City & State:	
WORLD'S MOST PERSONALIZED	RADIO SUPPLY HOUSE
/ A Work	d Kadio
	LABORATORIES
READQUARTERS	THE PERSON NAMED IN
W Z	MORL DAIR MODIONS
3415 W. BROADWAY, CO. BLU	FFS, IA., Phone 2-0277

faces and multiplier and shunting resistors, are available through local electronic parts distributors. (*Precise Development Corp.*, Oceanside, N. Y.)

"CUSHION-GRIP" SCREWDRIVERS

These screwdrivers will never hurt your hand, according to the manufacturer, no

matter how hard you grip them. The resilient "Cushion Grip"made of neoprene rubber permanently bonded to a tough Amberlite handleis unaffected by water, oil and gasoline, and will not slip. Torque is 50% greater



than that of ordinary plastic or woodhandled screwdrivers.

"Cushion-Grip" screwdrivers are available in four styles and in 16 sizes from 3" to 12". List prices range from \$1.00 to \$2.70 each. (Bridgeport Hardware Manufacturing Corp., Bridgeport, Conn.)


PLASTIC LAMINATING KIT

With the Photo-Seal plastic laminating kit, you can permanently seal your wallet-size pictures, ID cards, etc., in clear plastic. You just place a photo between two plastic sheets with a polish plate on top and bottom, heat and cool under pressure, then remove and trim. The kit includes a 4" x 5" electric sealing press with a 300-



watt, 115-volt heater, two Nickeloid polish plates, and 50 sheets of plastic. Price, \$14.95. (Therm Appliance Mfg. Co., Inc., 612 S. First St., St. Charles, Ill.)

Always say you saw it in-POPULAR ELECTRONICS



Bell Laboratories chemist Field II. Winslow, Ph.D., Cornell University, with a scale model of a small section of a polyethylene molecule. Branch formation indicated by pencil is vulnerable to oxidation. Dr. Winslow and his associates worked out a simple way to protect long polyethylene molecules needed for durable cable sheathing.

THE DILEMMA OF GIANT MOLECULES Solution: 2 plus 2 equals 5

Polyethylene is used to protect thousands of miles of telephone cables. It is tough, light and long lasting. Its strength lies in its giant molecules—a thousand times bigger, for example, than those of its brittle chemical cousin, paraffin wax.

But polyethylene has a powerful enemy: oxidation, energized by light and heat, shatters its huge molecules to pieces. This enemy had to be conquered if polyethylene was to meet the rigorous demands of cable sheathing. Paradoxically, it was done by making the whole better than the sum of its parts—just as though 2 plus 2 could be made to add up to 5.

To check the ravages of light, Bell Laboratories chemists devised the simple yet highly effective remedy of adding a tiny dose of carbon black. Then antioxidants, such as those commonly used to protect rubber, were added to check attack by heat. But here the chemists encountered a dilemma: although the carbon black protected against the effects of light, it critically weakened the effectiveness of the antioxidants.

To solve this dilemma, Bell Labs chemists developed entirely new types of antioxidants—compounds not weakened by carbon black but which, intriguingly, are very much more effective when carbon black is present. The new antioxidants, plus carbon black, in partnership, provide long-lasting cable sheath—another example of how research at Bell Telephone Laboratories works to improve telephone service.

BELL TELEPHONE LABORATORIES



fayette Introduces Hi-Fi Gems

LAFAYETTE MASTER AUDIO CONTROL CENTER with BINAURAL CHANNEL AND DUAL VOLUME CONTROL.

KT-300 Years Ahead of Every Other Control Unit Ahead In Design . . . Ahead In Sound FORM Ahead In Features . . . Ahead In Styling. · Available in Kit and Wired Form.

This is not only the finest hi-fi preamp characterized by un-matched features, but it has been functionally designed to keep poce with the conversion of your present hi-fi system to binaural poce with the conversion of your present hi-fi system to binaural (Stereophonic) sound. Incorporates an extra channet and dual volume control for binaural reproduction. Features include DC on all tube filaments, negative feedback in every stage, dual cathode follower output stages and latest printed circuit construction. Less than 0.09% IM distartion and less than 0.07 harmonic distortion at 1V. Hum and noise level better than 80 db below 3V. Uniformly flat frequency response over entire audible spectrum. 7 inputs for every type of phono, tuner or tage. Tasteful styling, brilliantly executed. Size 123/4" x 91/6" x 33/4". Shag, wt., 101/2 lbs.

KT-300-Lafayette Master Audio Control Kit Complete with Net 39.50 cage and detailed assembly instructions. LT-30—Same as above completely wired and tested with cage

and instruction manual. Net 59.50



KT-400 FORM

> LA-22 WIRED 12 WATT AMPLIFIER

> > WITH CASE

Conservatively Rated At 70 Watts Metered Balance And Bias Adjust Controls Ultra-Stable Variable Damping Available in Kit And Wired Form

DELUXE 70 WATT BASIC AMPLIFIER

Here's ultra-stability in a 70 watt basic power amplifier employing highest quality components conservatively rated to insure performance and long life. Features matched pair KT 88's and wire range linear output transformer, variable damping control, meter for bias and balance and gold finished chassis. Frequency response 10-100,000 cps ± 1db. Hum and noise 90db below full output. IM distortion less than 11½% at 70 watts, less than 0.3% below 30 watts. Harmonic distortion less than 2% at 70 watts from 20 to 20,000 cps ± 1db. Output impedance 4,8 and 16 ohms. Handsome decorative cage perforated for proper ventilation. Size 14½ x 10 x 7½" including cage and knobs. Shpg. wt., 40 lbs. ing highest quality components conservatively rated to insure

KT-400-Lafayette 70 watt Deluxe Basic Amplifier Kit complete with cage and detailed assembly instructions.Net 69.50 LA-70—Same as above completely wired and tested with cage Net 94.50 and instruction manual.

LAFAYETTE 12 WATT AMPLIFIER WITH CASE

Complete 12 Watt Power Amplifier with Built-in Preamplifier-Equalizer Brings Real Hi-Fl at Low Cost

The Lafayette LA-22 amplifier features wide range frequency response and low hum and distortion. Utilizes premium quality response and low num and distortion. Utilizes premium quality E184 tubes in a pentode connected balanced output circuit. Five inputs pravided for every type of phono cartridge, tuner, tape head, TV, crystal phono, etc. Function selector and equalization switch give instant choice of proper equalization far all types of records and tape head. Loudness control approximates Fletcher-Munson characteristics far tonal balance at low listening levels. Bass and treble controls afford wide variation of cut or boost case and trente controls attord wide variation of cut or boost of highs and lows. Frequency response $30-20,000 \text{ cps} \pm 1 \text{ db}$. Sensitivity, for full output $\frac{1}{2}$ V on tuner, crystal or aux., 8 my for magnetic phono or tape head. I.M. Distortion less than $\frac{1}{2}$ %. Attractively finished to harmonize with both modern and traditional deart its appearance matched the Lagrange state. traditional decor, its appearance matches the Lafayette LT-25 tuner. Size 133/6" x 63/6" x 41/2". Shpg. wt., 15 lbs.

LA-22 Amplifier, Complete With Removable Case..Net 33.50

NEW! MATCHED TUNER AND AMPLIFIER

LT-25 WIRED FM-AM TUNER WITH CASE

LAFAYETTE HI-FI FM-AM TUNER WITH CASE

• Armstrong Circuit With Limiter • Foster-Seeley Discriminator

• Temperature Compensation and AFC • Custom Styled

Like its matching amplifier, the Lafayette LT-25 FM-AM tuner is a most unusual value with outstanding specifications and super-lative performance. Circuit features temperature compensation for stability and low drift, AFC to "lock-in" the station and AFC tor stability and low driff, AFC to "lock-in" the station and AFC defeat for precision tuning of weak stations. Inertia flywheel makes turing smooth. High selectivity and sensitivity. Meets FCC requirements for radiation. Distortion less than 1% on FM, and AM. Frequency Response 20-20,000 cps ± 1 db on FM, 20-5000 cps ± 3 db on AM. Hum level 60 db below 100% modulation. Altractively finished to match the LA-22 amplifier. Comes complete with removable cover, with provisions for mounting either in cabinet or on panel. Size 131/2" x 8-3/16" x 41/2". Shop, wt., 15 lbs.

LT-25 FM-AM Tuner, Complete With Case......Net 49.50

afayette Radio 165-08 Liberty Ave. JAMAICA 33, N.Y.

100 SIXTH AVE. NEW YORK, N.Y. PLAINFIELD, N. J., 139 W. Second St. BOSTON 10, MASS., 110 Federal St. BRONX 58, N. Y., 542 E. Fordham Rd. NEWARK 2, N. J., 24 Central Ave. Include postage with order.

... at prices everyone can afford.

LAFAYETTE MATCHED HIGH-FIDELITY PHONO SYSTEM

NOBODY BUT LAFAYETTE can bring you a phono system of this quality—and of this price. Indeed a Lafayette "best buy" system designed around the new Lafayette LA-69 20 watt amplifier. The performance of this phono system surpasses the most critical requirements of music lovers at a price below that of commercial phonographs. Twenty-four combinations of record equalization provide an almost endless variety of tone compensarecord equalization provide an almost endless variety of tone compensation to match varying recording characteristics. In addition to the LA-69 this system includes the famous Garrard RC-121 4-speed Record Changer featuring full automatic and manual positions and Simple-mix operation; the new improved VRI Variable Reluctance GE Triple Play Turnover Cartridge Model 4G-052 with genuine GE diamond and sapphire styli, and the celebrated Lafayette SK-58 12" Coaxial Hi-Fi Speaker. All units are supplied with pluss, jacks and prepared color-coded interconnecting cables for quick easy installation. For 110-125 volt, 60 cvcle AC. Shop. wt., 50 lbs. 60 cycle AC. Shpg. wt., 50 lbs.

HF-179—Complete Phono System.....



Lafayette Introduces Hi-Fi "Music Mates Style Matched Tuner and Amplifier

tem. Brilliantly engineered, beautifully styled and moderately priced, the Music-Mates are matched in performance, decor and size. Units are finished in attractive dark maroon and gold. Size $13\frac{1}{2}$ W x $5\frac{7}{6}$ D x $4\cdot3/16$ H.


MUSIC-MATE 15 WATT AMPLIFIER

This deluxe amplifier utilizes new premium quality EL84 tubes in push-pull. Distortion less than 1%. Frequency response 20-20,000 CP5 \pm .5db. Has separate bass, treble and volume controls, plus loudness control. 5 input channels with tape and record Noise minimized by hum adjustment control and rumble filter switch. For use on shelf or custom mounting.

.....Net 46.50 Lafayette LA-40 Amplifier (With Cage).....

MUSIC-MATE DELUXE FM-AM TUNER

A sensitive, selective, stable FM-AM tuner. Temperature compensated oscillator and AFC action assure freedom from drift and "locking-in" of a program. Armstrong circuit with Foster-Seeley discriminator employs of tubes plus matched pair crystal diades plus rectifier. Superior hum and distortion specifications assure excellent reception. AFC defeat for tuning in weak stations. Built-in FM and AM antennas. For use on shelf or custom mounting.





TRANSCRIPTION-TYPE MANUAL 📚 PK-160 with FOR FINE ADJUSTMENT OF EACH SPEED 4-POLE, HEAVY DUTY TRANSCRIPTION-TYPE MOTOR

STYLUS WEIGHT ADJUSTMENT SCREW ON TONE ARM

ACCOMMODATES ALL POPULAR CARTRIDGES

All the important features of professional transcription players have been incorporated in this precision turntable. Extremely smooth and quiet heavy duty 4-pole motor plays 78, 45 and 331/3 RPM records. Exclusive magnetic brake, controlled by knob on base plate, permits instantaneous fine adjustment of each speed. Stroboscope disc in-cluded checks speeds. Speed selector safety switch protects mechanism

.....Net 25.95 PK-160—Less cartridge and base..... PK-164—Same as above except equipped with new genuine GE VRII Triple Play Magnetic Cartridge with diamondsapphire cartridge...

37.50 PK-162—Wood base for PK-160. Shpg. wt., 5 lbs...... 3.95 PK-163-Unfinished mounting board only. Shpg. wt.,

PK-90- 11.95

12" VISCOUS DAMPED ARM

VISCOUS DAMPED TRANSCRIPTION TONE ARMS LICENSED UNDER CBS

PK-170-17.95

U. S. PATENT NO. 2676806

Radio 165-08 Liberty Ave. PLAINFIELD, N. P. 139 W. Second St. BOSTON 10, MASS., 110 Federal St. SRONK SS, N. Y., S42, E. Fordham Rd. NEWARK 2, N. N., 24 Central Ave.

16"

VISCOUS

DAMPED





JUST OFF THE PRESS!

NEW 180 PAGE ELECTRONIC CATALOG FEATURING THE BEST BUYS IN THE BUSINESS

The newest and largest assortment of Electronic, Radio and TV parts, Hi-Fi and Public Address Components and systems, Test Equipment, tubes, Transistor Kits and miniasystems, rest regument, rudes, transistor Kirt and minuturised components for transistor circuitry, Ham Equipment, Builders Kits, Tools, Books, Microscopes, Binoculars, Telescopes, Cameras, and Drafting Equipment—ALL AT LOWEST PRICES—Catering to the economy minded dealer, servicemen, engineer, tachnician, asperimenter and hobbyist, CRAMMED FULL OF MONEY SAVING BUYS. SEND FOR YOUR FREE COPY TODAY.

LAFAYETTE 6 TRANSISTOR SUPERHET RECEIVER KIT GIVES SUPERB PERFORMANCE INCOMPARABLE VALUE



(Less case &

- 100% SUBMINIATURE PARTS-NO COMPROMISES!
- LABORATORY DESIGNED-SENSITIVE, SELECTIVE, STABLE!
- CLASS B PUSH-PULL AMPLIFICATION-PLENTY OF POWER!

Lafayette is proud to present its 6 Transistor Superhet Receiver Kit KT-119. This kit represents the optimum in sensitivity, selectivity and stability. You'll be amazed at its superior commercial quality! You'll be elated with its surprising performance! The circuit superior commercial quality! You'll be elated with its surprising performance! The circuit uses 3 high frequency RF Transistors, and dependable audio Transistors and Crystal Diode and features a specially matched set of 3 I.F.'s, Oscillator, High-Q Loop, Class B Push-Pull Audio Amplification, and Transformer Coupling in audio and output stages. Special care has been taken in the design for exact impedance matching throughout to effect maximum transfer of power. Has efficient 2½" speaker, and earphone jack for private listening. Complete with all parts, transistors, pre-punched chassis, battery and easy-to-follow step-by-step instructions. 6" x 3½" x 1½". Shpg. wt., 3 lbs. KT-119-Complete Kit-Less Case

MS-339-Sturdy, attractive brown leather case with carrying strap for KT-119

2.95 2.39

3 TRANSISTOR SUPERHET POCKET RADIO KIT

A TRUE POCKET SUPERHET RECEIVER-NO EXTERNAL ANTENNA! • NO EXTERNAL GROUND!



A remarkable sensitive, super-selective pocket superhet receiver with astonishing performance over the complete broadcast band. Uses 2 high-frequency and one audio transistor plus efficient diode detector and features 2 specially matched IF transformers for maximum power transfer. The components are housed in a professional looking beige plastic ease. Sappearance enhanced by attractive marcon and silver Sensitive built-in ferrite antenna eliminates need for mas. A designer's dream in a true pocket superhet.

The receiver's appearance station dial. external antenna. A designer's dream in a true pocket superhet receiver! Complete with all parts, transistors battery, case, dial and easy to follow step-by-step instructions. 4\%"x2\%"x1-1/16". Shpg. wt., 1 lb.

MS-260-Super Power Dynamic Earphone......Net 3.95

LAFAYETTE SIGNAL GENERATOR

COMPLETELY WIRED AND TESTED!
ACCURACY AND QUALITY
GUARANTEED!

22.50

FREQUENCY 120KC to 260MCI 120KC to 120MC ON FUNDAMENTALSI 30 DAY TRIAL PERIODI FULL REFUND IF YOU ARE NOT SATISFIED FOR ANY REASON

YOU ARE NOT SATISFIED FOR ANY REASON

Completely wired and tested instrument. Do not confuse with kits sold in the same price range. Has the quality and accuracy of instruments selling for 3 to 4 times as much. Six overlapping ranges — 120KC to 320KC, 320KC to 1000KC, 1MC to 3.2MC, 3.2MC to 11MC, 11MC to 38MC, 37MC to 130MC — all on fundamentals — calibrated harmonics from 120MC to 260MC. Switch between internal modulation at 400 cps or any external source at other frequencies. 400 cps signal can be used separately. Outputs are unmodulated RF, modulated RF and 400 cps audio. RF output is in excess of 100,000 micro volts. Jacks are provided for high or low RF output.

Highly stable special circuit design. Fine adjust RF control. AF output 2-3 volts, input 4 volts, across 1 megohm. 5 inch etched dial plate — protected by clear plastic bezel. Common AF terminals for EXT-MOD input and INT-AF output eliminates need for special connectors. Gray metal case — carrying handle — complete with leads, line cord and plug. For 105-125V. 50-60 cycle A.C. Shpg. wt., 8 be.

LSG-10 - Signal Generator 22.50

TRANSISTOR CODE PRACTICE

For those interested in mastering the international code, an audio tone oscillator is essential. The circuit of this transistorized feedback oscillator has the simplicity of the compact oscillator has the simplicity of the transistorized feedback oscillator has the simplicity of the feedback oscillator has the simplicity of the cells for weeks of service. It may be used for solo practice, or two may send and receive with the same unit. Kit comes competents, Confederator Telegraph Key, Research of the confederation of the confede

KT-72 Cannon ECI-Single Headset Net 1.13

20,000 OHM PER VOLT MULTITESTER SEMI KIT

20,000 OHMS PER VOLT DC-5,000 OHMS PER VOLT AC 40 MICROAMPERE 3" D'ARSONVAL METER MOVEMENT HIGH INPUT RESISTANCE ON ALL DC AND AC RANGES



A new kind of kit—the difficult work is already done—you wire in only a few multipliers and mount the battery holder to complete the unit. A fine high sensitivity (20,000 ohms per voit DC—5000 ohms per voit AC; instrument employing a "4 of moroamp movement, Has 4 DC voltage, 4 AC voltage, 2 DC current, 3 resistance and 2 db ranges. Complete with test leads and described instructions.

The 20-Kit.

TK-20-Kit .

Tafayette 165-08 Liberty Ave.

PT.IL Radio JAMAICA 33, N. Y.

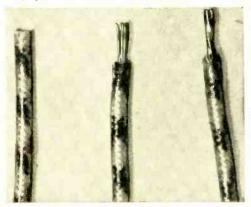
NAME			MATERIA TOPANA	1
ADDRESS — — —				4
CITY		1		
ZONE STATE			ADDRESS OF	
CUT OUT AND MAIL TODAY!	國門門		التات ال	

Always say you saw it in-POPULAR ELECTRONICS

Tips and Techniques

(Continued from page 38)

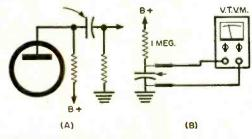
dure. Only three simple steps are necessary prior to installation: (1) pre-cut all



wires to length needed; (2) strip a small amount of insulation (usually $\frac{1}{4}$ " to $\frac{1}{2}$ "); and (3) twist the strands together and "tin" with solder. —E.G.L.

FINDING FAULTY CAPACITORS

One of the most troublesome and difficult-to-locate defects in a radio or amplifier is the leaky coupling capacitor (A). An ohmmeter test will usually show infinite resistance, meaning that the capacitor is good. Intermittent operation or distortion occurs, however, because the capacitor breaks down during operation and



allows high voltage from the plate to the grid of the following stage.

A sure way to check a capacitor (B) for an intermittent short is to connect it to a power supply through a 1-meg. resistor as shown. If the capacitor is okay, the voltage read by the vacuum-tube voltmeter will be slightly lower than the B+ voltage. An intermittent capacitor will cause the reading to rise and fall, while a good capacitor can be squeezed and leads moved with no meter reading shift. —H.C.B.

UNTANGLE YOUR LINE CORDS

Is your test bench a rat's nest of tangled line cords attached to various instruments? One solution is to remove the line cord

December, 1957



Each Kit complete with all parts and instructions



LJ-6K 10 Watt Amplifier (Little Jewel). Highest value in the low priced field, with built-in preamplifier and record compensator on phono channel.



207A-K Hi-Fi Preampllfier. The ideal control unit with self-power feature for use with any basic amplifier. True flexibility with 10 separate controls. Feedback throughout for low distortion and wide frequency response. In charcoal gray and brass. Shpg. Wt. 10 lbs.

Complete Kit and instructions.............Net 44.50

NEW 250A-K 60 Watt Basic Hi-Fi Amplifier. For use with a preamplifier (such as 207A-K). New advanced circuitry for true high fidelity with exceptional reserve power. Shag. Wt. 40 lbs. Complete Kit and instructions. Net 79.50

61PG-K

20 Watt Amplifier. With built-in preamplifier and all controls. Modern flat Compact design for tabletop or cabinet installation. Shpg. Wt. 20 lbs. In Charcoal and Brass. Complete Kit with instructions

Net 59.50

109

See your Hi-Fi Dealer or write . . .

Grommes—A Division of Precision Electronics, Inc.

Dept. P-12	9101 King Ave., Franklin Park, Il	llinois
COD (S	plete Kit details. Send enclosed). Postpaid. (Full p iclase name of Deoler. (If any.)	
Name,		
Address		
	ZoneStor	

evenibel, 1707



NEW RECORD CHANGER ACHIEVES HIGH FIDELITY TURNTABLE PERFORMANCE

GLASER-STEERS

GS Seventy Seven

offers fully automatic operation and added record and stylus protection

At last, the quality performance of a turntable has been combined with flawless record handling convenience. The result is—the new Glaser-Steers GS Seventy Seven. Wow and flutter are virtually non-existent. Rumble, for all practical purposes, has been eliminated, and automatic features such as the amazing 'SPEEDMINDER' mark the GS-77 as the most advanced record changer of our time.

'SPEEDMINDER' does your thinking — prevents you from using the wrong stylus with your records; selects the correct turntable speed . . . and intermixes and plays 33 and 45 rpm records automatically, without regard to size or sequence.

Another important GS-77 feature is that the turntable pauses during change cycles and doesn't resume motion until next record has come into play position and stylus is in lead-in groove. This eliminates record surface wear caused by grinding action of record dropping on moving disc — a common drawback in other changers.

Other GS-77 features include — CHANGE CYCLE — only 5 seconds — fastest in the field. MOTOR — 4-pole induction; dynamically balanced, hum shielded and shock suspended. ARM — acoustically isolated; has vernier adjustment for stylus pressure, and convenient finger lift for manual play, as well as indicator to facilitate location of stylus on groove; variation in stylus pressure between first and tenth record is less than 1 gram. MUTING SWITCH & R/C NETWORK — maintains silence except when record is being played. IDLER — automatically disengages in 'off' position to prevent flat spots. PRE-WIRED for easy installation, replaces most other changers.

The new GS-77 is absolutely jamproof. A single knob controls all automatic and manual speed operations. \$59.50 less cartridge and base (base illustrated, \$9.60). See and hear the new GS-77 at your local high fidelity dealer, or write for turther information. Dept. PE-12

GLASER-STEERS CORPORATION

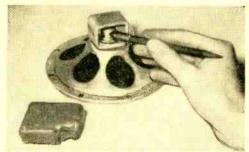
20 Main Street, Belleville 9, New Jersey
In Canada: Glaser-Steers of Canada, Ltd., Trenton, Ontario.
Export Div.: M. Simons & Son Co., Inc., New York 7, N. Y.

from each instrument and install a recessed male TV cord connector. From then on, when instruments are not in use, the cord can be detached.

—W.F.M.

CLAY "PROBE" REMOVES FILINGS

Has the pole piece of that speaker of yours grown metallic whiskers? You can easily shave away those clinging metal filings that are very apt to get in the voice-




coil gap—with a piece of modeling clay on the end of a pencil. This pencil-clay "probe" also comes in handy for picking up small parts dropped in inaccessible places.

—J.A.C.

HOLES PROLONG PART LIFE

The life of power transformers and other heat-handling components used in radio-electronics gear can be prolonged by drilling a series of ¼" holes in the chassis around the component. This allows air to flow up through the chassis. The bottom




plate, if present, should also be drilled. In some cases the chassis can be raised above its shelf with wooden strips to encourage air flow beneath the bottom plate. The added ventilation will lengthen the life of the component and others nearby.

Be especially careful to clean away all chips that may have fallen between contact points on the underside of the chassis. You can avoid getting metal chips in the tube sockets by covering the sockets with tape.

-J.A.C.

Just published: 1958 HI-FI ANNUAL & AUDIO HANDBOOK

Latest Hi-Fi developments, circuits, systems — all in one volume!!



- Reolistic High Fidelity
- The Effect Of Room Acoustics
- Reverberation And Good Sound Reproduction
- Diaphragm Type Reproducers
- Pros & Cons Of Dual-Cone Units
- Coaxial Units & Other Multi-Channel Systems Using Crossover Networks
- ³ Baffles And Enclosures
- * Straight, Folded And Corner Horns
- * Output Stage Characteristics
- * Selection Of Tubes And Circuits
- * The Ceramic Cartridge And Equalization
- * A Light Bulb Volume Expander
- A Simplified Automatic Tone Compensator
- * Simplifying Tone Control Units
- * A Plug-In "Presence" Equalizer
- * Hi-Fi Performance With Mullard's 520
- Distortion And Phase Splitter Unbalance
- * A Portoble Audio Amplifier System
- Measuring Amplifier Damping Factor
- * A 3-Channel Amplifier
- The Distributed Port Loudspeaker Enclosure
- Loudspeaker Damping And Tonal Response
- Ionic Cloud Tweeter
- Corona Loudspeaker
- A Tape System You Can Build
- * A Professional Tape Recording Amplifier
- Recording From Tape To Tape With A Single Deck
- * A New Approach To Hi-Fi Stereophonics
- An Improved "3-D" Converter
- A Two-Tube Bingurol Receiver
- All Tronsistor Hi-Fi Amplifier
- A Special Purpose Transistor Preamp
- Transistor Mike Preamp
- Transistorized Audio Amplifier

The 1958 Hi-Fi Annual & Audio Handbook is the most authoritative guide to hi-fi construction, maintenance and equipment . . . circuits and systems, and the latest high fidelity developments . . . compiled by the editors of Radio & TV News. The listing of contents above is only part of the tremendous number of articles and discussions in this giant bargain volume. Plus: more than 20 clear-cut, step-by-step plans for hi-fi projects.

ZIFF-DAVIS PUBLISHING COMPANY, NEW YORK, N.Y.





It's the best-engineered tape in the world...gives you better highs...better lows...better sound all around! Saves your tape recorder, too-because the **irish** FERRO-SHEEN process results in smoother tape...tape that can't sand down your magnetic heads or shed oxide powder into your machine. Price? Same as ordinary tape!



Available wherever quality tape is sold.

ORRadio Industries, Inc., Opelika, Alabama
Export: Morhan Exporting Corp., New York, N. Y.
Canada: Atlas Radio Corp., Ltd., Toronto, Ontario

Do Your Tapes Sound "Real Pro"?

(Continued from page 87)

ings made on the same machine, correct speed is not particularly important. But when playing back tapes recorded on professional equipment which maintained exact speed, a speed variation in your machine will seriously impair fidelity by noticeably changing the pitch of music and voice. To get full enjoyment from the many fine pre-recorded tapes now on the market, you will naturally want to obtain accurate reproduction.

Here's how you can check the speed of your machine the way the professionals do with a timing tape manufactured especially for this purpose. Such tapes display a printed pattern which repeats itself with complete assurance every 15 inches. At 7½ ips, the pattern will appear once every two seconds; at 3¾ ips, every four seconds. Count out 56 consecutive 15-inch segments of the timing tape. Then, with a red wax crayon, make a mark at a point three segments in from each end. This leaves 50 segments between the two red marks. Thread up the timing tape, setting the first

WHERE TO GET IT

You can obtain information on the tape recorder accessories mentioned in this article and names of retail suppliers by writing to the following manufacturers:

Head Cleaner

Long Life Fluid Audio Devices, Inc. EMC Recording Corp. 444 Madison Ave. 806 E. 7th St. St. Paul 6, Minn.

Tape and Clutch Lubricant

Long Life Fluid EMC Recording Corp. 806 E. 7th St. St. Paul 6, Minn.

Head Demagnetizers

Ampex Corp.
Redwood City, Calif.

New York, N. Y.

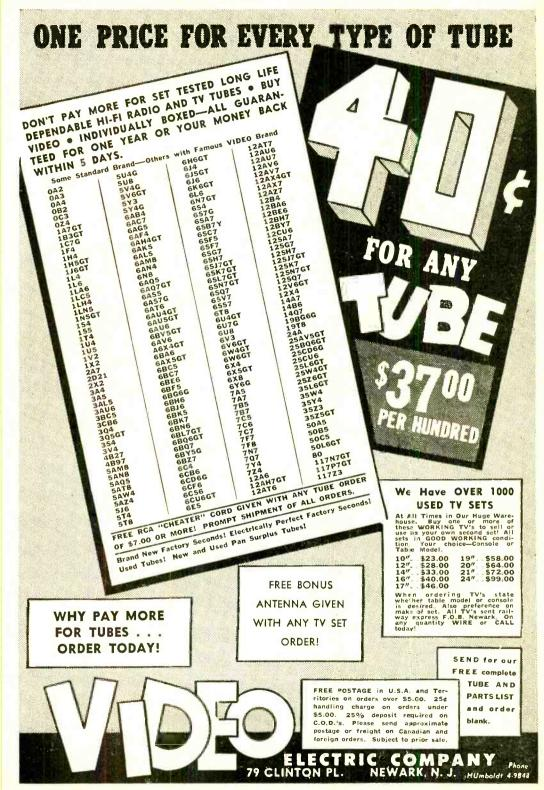
Audio Devices, Inc.
444 Madison Ave.
New York, N. Y.

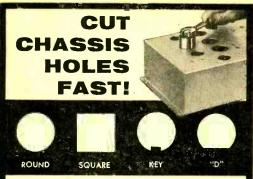
Int'l Pacific Recording Corp. 860 Vine St. Los Angeles, Calif.

4"-Hub Tape Reels

EMC Recording Corp. Samuel Candler 806 E. 7th St. St. Paul 6, Minn. Enterprises 1050 Ponce de Leon Ave., N.E. Atlanta, Ga.


These accessories permit the tape recording amateur to give his equipment the same routine maintenance as is employed in professional sound studios.






Smooth, accurate openings made in 11/2 minutes or less with Greenlee Radio Chassis Punch

Quickly make smooth, accurate holes in metal, bakelite, or hard rubber with a GREENLEE Chassis Punch. Easy to operate . . . simply turn with an ordinary wrench. Round, square, key, and "D" types . . . wide range of sizes to make openings for sockets, plugs, controls, meters, terminal strips, transformers, panel lights, etc. Assure perfect fit of parts and professional finish to every job. Write for descriptive literature. Greenlee Tool Co., 2392 Columbia Ave., Rockford, Ill.



A BOX IS NOT A MUSICAL INSTRUMENT!



No skilled musical instrument maker, including even those in aboriginal tribes, has ever found a rectangular box satisfactory. IN SPITE OF THIS, today many HI-FI speaker systems proclaim the ultimate in high fidelity, yet they employ nothing more than the most elementary boxes to perform the complicated function of transforming the vibrations of the loudspeaker into sound.

In the KARLSON ENCLOSURES, specially curved internal and exter-

of transforming the vibrations of the loudspeaker into sound.

In the KARLSON ENCLOSURES, specially curved internal and external structures are used to provide you with the highest performance capabilities available in the industry today. Actually the Karlson Enclosure is one of the most fabulous musical instruments ever created and is capable of reproducing every sound from a baby's breath to the mighty roar of thunder. After long and rigorous tests, we know definitely that the on the market at any price.

A compared to the most fabulous market at any price.

A compared to the most fabulous market at any price.

A compared to the most fabulous market at any price.

A compared to the most fabulous market at any price.

A compared to the most fabulous market at any price.

A compared to the most fabulous market at any price.

A compared to the most fabulous market at any price.

A compared to the market and the most fabulous market at any price.

A compared to the most fabulous market at any price.

A compared to the most fabulous market at any price.

A compared to the most fabulous market at any price.

A compared to the most fabulous market and any price.

A compared to the most fabulous market at any price.

A compared to the market at any price.

A compared to the market and any price.

A compared

KARLSON ASSOCIATES, INC., Dept. PE8 1610 Neck Road Brooklyn 29, N. Y.
Please send catalog.
Name
Address
City State

red mark right next to the capstan, and start the machine.

Note the time in seconds that it takes for the second red mark to appear at the capstan. If a machine is running at exactly 7½ ips, it will take 100 seconds; at exactly 3¾ ips, 200 seconds. Don't expect to hit this reading on the nose. If your machine times out at 98 or 102 seconds, it is satisfactory. Most home tape recorders of good quality will be within plus or minus two per cent of the rated speed. If the machine falls within these limits, there's no problem.

A slow machine probably means that the capstan is slipping. Correct by cleaning the capstan with Long Life cleaning fluid. Once the capstan and rubber pressure roller have been thoroughly cleaned, the machine should speed up to its correct rate. The bottom photo on page 86 shows how to clean the capstan and pressure pad.

A machine consistently running at excessively slow or fast speeds should be returned to the manufacturer.

Tape Treatment. All of the major brands of tape will give completely satisfactory results on home tape recording equipment. Just the same, recording tape does need some special attention if you are aiming at maximum performance. Here's why that's so.

All magnetic recording tape is manufactured in wide rolls and then slit into ¼ widths, giving it jagged edges. Passing through the machine, these jagged edges cause a build-up of binder and oxide deposit to accumulate on the heads and guides. Like a fine rouge abrasive, these particles gradually wear away the laminated metal of the head. The harmful effects aren't noticeable at once. A single roll of tape will not do any immediate damage, but in time a definite loss of recording quality will result.

Fortunately, it is easy to prevent this type of damage by removing the abrasive particles from the edge of the tape. Saturate a wad of cotton with the same fluid that you used to lubricate the clutch. Squeeze out excess fluid until the cotton is wet but not "drippy." Holding the cotton between your thumb and forefinger, grasp the tape lightly and run its entire length at fast forward or rewind as shown on page 87. When you've finished, take a look at the cotton. You'll be amazed at the amount of oxide and particles that has been removed.

Be sure to rewind the tape after completing this treatment. It is under tension from being wound while under the pressure of your fingers and, if stored in this condition, it will be damaged.

The treatment will also give the tape a

Learn TELEVISION-RADIO



WITHOUT EXTR. CHARGE you get special NRI kits developed to give actual practice with TV-Radio equipment. You build, test, experiment with receiver cr broad-

casting circuits.
All equirment yours
to keep.



NRI Has Trained Thousands for Successful Careers in TV-Radio

Have the High Pay, Prestige, Good Future of a Skilled TV-Radio Technician

People look up to and depend on the Technician, more than ever before. His opportunities are great and are increasing. Become a TV-Radio Technician. At home, and in your spare time, you can learn to do this interesting, satisfying work—qualify for important pay.

and in your spare time, you can learn to do this interesting, satisfying work—qualify for important pay.

A steady stream of new Electronic products is increasing the job and promotion opportunities for Television-Radic Technicians. Right now, a solid, proven field of opportunity for good pay is servicing the tens of millions of Television and Radio sets now in use. The hundreds of TV and Radio stations on the air offer interesting jobs for Operators and Technicians.

"Now Studie Engineer at KATV. Before enrolling. I was held back by sixth graile education."

BILLY SANCHEZ, Pine Bluff, Arkansas.

The Tested Way

SAMPLE LESSON

To Better Pay

Studio Engineer KATV

All the Work He Can Do
"Since fini-king NRI
Course I have repaired 2 000 TV and
Radio sets a year.
NRI preved a good
foundation." H. R.
GORDON, Milledgeville, Georgia.

Has Good Part Time Business
"Guite early in my
training started
servicing sets. Now
have completely
equipped shop. All
equipment is paid
for." E. A. Breda,
Tacoma, Wash.

See Other Side

_ CUT OUT AND MAIL CARD NOW

More Money Soon—Make \$10 to \$15 a Week Extra Fixing Sets in Spare Time

NRI students find it easy to start fixing sets for friends a few months after enrolling, pick up \$10, \$15 and more a week extra spending money. Many who start in spare time soon build full time TV-Radio businesses.

Act Now—See What NRI Can Do for You



AND CATALOG

BOTH FREE

nis card entitles you to Actual Lesson on Servicing, show

This card entitles you to Actual Lesson on Servicing, shows how you learn Television-Radio at home. You'll also receive 64-Page Catalog.

NATIONAL RADIO INSTITUTE, Dept. 23 Washington 16, D. C.

Please mail me the FREE sample lesson and 64-Page Catalog. (No Salesman will call.)

Address

City ______ Zone ___State_____
ACCREDITED MEMBER, NATIONAL HOME STUDY COUNCIL

Job and Career Opportunities for RADIO-TV

NO STAMP NEEDED!

WE PAY POSTAGE

www.americanradiohistory.com

Technical "KNOW-HOW" Can Give You Interesting, Important Work LEARN-BY-DOING with Kits NRI Sends at No Extra Charge



YOU BUILD AC-DC Superhet Receiver

NRI Servicing Course includes all needed parts. By introducing defects you get actual servicing experience practicing with this modern receiver.
Learn-by-doing.



YOU BUILD Signal Generator

You build this Signal Generator. Learn how to compensate high frequency amplifiers, practice aligning typical I.F. amplifiers in receiver circuits.

Make tests, conduct experiments.

YOU BUILD
Broadcasting Transmitter

As part of NRI Communications Course you build this low power Transmitter, learn commercial broadcasting operators' methods, procedures. Train for your FCC Commercial Operator's License.



YOU BUILD Vacuum Tube

Use it to earn extra cash fixing neighbors' sets; bring to life theory you learn from NRI's easy-tounderstand texts.



For Higher Pay, Better Jobs Be a Television-Radio Technician



Train at Home the NRI Way Famous for Over 40 Years

NRI is America's oldest and largest home study Television-Radio school. The more than 40 years' experience training men, the outstanding reputation and record of this school—benefits you many ways. Successful graduates are everywhere, in small towns, big cities. You train in your own home, keep your present job while learning. Let us send you an actual lesson, judge for yourself how easy it is to learn.

No Experience Necessary — NRI Sends Many Kits for Practical Experience

You don't have to know anything about electricity or Radio to understand and succeed with NRI Courses. Clearly written, illustrated NRI lessons teach Radio-TV-Electronic principles. You get NRI kits for practical experience. All equipment is yours to keep. Mailing the postage-free card may be one of the most important acts of your life. Do it now. Reasonable tuition, low monthly payments available. National Radio institute, Wash. 16, D.C.

FIRST CLASS
Permit No. 20-R
(Sec. 34.9, P. L. & R.)
Washington, D.C.

BUSINESS REPLY CARD

No Postage Stamp Necessary if Mailed in the United States

POSTAGE WILL BE PAID BY

NATIONAL RADIO INSTITUTE

Washington 16, D. C.

NRI Graduates Do Important Work




"Opened my own shop before receiving diploma. I am independent

I am independent in my own business." D. P. CRESSEY, Stockton, California. "NRI changed
my whole life. If
I had not taken
the course, probably would still
be a fireman,
struggling
along." J. F. MELINE, New York.

See Other Side for More Information to Better Pay

SAMPLE LESSON 64-page CATALOG both FREE





uniform layer of silicone to reduce friction and promote more intimate contact between head and tape with less noise and tendency to "drop out."

Tape Thickness and Reel Size. Two factors often overlooked by the home recordist are tape thickness and reel size. Professional engineers favor tape with the oxide coat on 1-mil backing. Thinner than standard tape (1½-mil backing), it is more compliant and makes closer contact with the head; yet it is not so thin that it will stretch or break, as occasionally happens with the extremely thin ½-mil tapes.

Another problem of recording on either amateur or professional equipment is keeping the ratio between the outside diameter of the reel and the hub diameter at a minimum. If a considerable ratio exists, the difference in tension between a full reel and an almost empty one can cause a speed variation from the beginning to the end of a recording. A special 7-inch reel has been introduced which holds 1200 feet of 1-mil tape and yet has a hub diameter of four inches. With this larger hub, there is little or no danger of distortion on the layers of tape next to the hub, a mishap prevalent with small hubs and the cause of many poor tape recordings. So, before you make your recording, it's a good idea to remove your tape from the original reel and rewind it onto a reel with a 4-inch hub. It is also recommended that you use the same type of reel for take-up.

The maintenance and operational procedures described here require a great deal of time. However, by employing these techniques, you will obtain better, more professional results and derive greater pride and satisfaction from your hobby.

Now, ready—set—roll 'em! —30—

	-		_				_		
	н	2 A	R	M	5 0	6 N	1	С	
8 A		D	ı	0	D	Ε	S		10 C
" D	C C		P	L	0	Т	TE	^{/4} C	0
/S O	н	/6 M	16	E	R	11		18 Y	R
	19 A	н	20 A		21 S	22 P	23 A	С	Ε
C C	R	0	s	25 S		26 	L	Ĺ	
27 E	G			C C	29 H		30 E	E	31 L
32 L	Ε		33 R	0	0	34 T		35 S	Α
L		36 P	А	R	R	0	37 T		G
	38 A	N	Т	Ε	N	N	Α	S	

Solution to crossword puzzle appearing on page 56.

December, 1957

New LOW Prices for CBS Power Transistors



Stepped-up sales and production made them possible. The savings go to you. Your net prices for the CBS 2N255 and 2N256 are cut in half!

Now radio amateurs and experimenters can build a variety of economical transistorized equipment, fixed or mobile, capable of real power output:

- Ten-watt mobile modulator
- Mobile power inverters
- Six-watt hi-fi amplifier
- Code practice oscillator
- Compact mobile p-a system
- · Portable phono amplifier
- · Sensitive relay circuit
- D-c voltage multiplier
- · Regulated power supply



Write for Bulletin PA-16, CBS Power Transistor Applications, giving complete details. Or pick ii up along with your lowcost 2N255 and 2N256 transistors at your CBS Tube distributor's.

117

CBS-HYTRON

Semiconductor Operations, Lowell, Mass,
A Division of
Columbia Broadcasting System, Inc.

1hommes_

The Famous Little Jewel ...

"Music Lovers Amplifier"

BRAND NEW . . . EASIEST BY FAR . . .

The newest, most revolutionary method of Kit construction applied to one of the World's most famous amplifiers. The L16Kit, long known as a "Best Buy in Hi-Fi," is now available in this Eye and Time saving method. You'll be amazed, and you'll marvel at this construction method.

DO IT THE LITTLE GENIE WAY SO SIMPLE IT'S LIKE MAGIC



FEATURES

Hinhest value 10 watt amplifier kit in the low priced field. Features include built in pre-amplifier, record, compensator on phono channel, 4 inputs, bass and treble controls. Unique arrangement of bass control in volume control circuit enables with properties of the used as a loudness control. Complete with properties of the properties of th

GP
ELECTRONICS


GROMMES & PHILLIPS 5857 W. Lawrence Avenue Chicago 30, Illinois

☐ Please send LJ6 Kit. I enclose \$24.95
☐ Please send "HOUSE OF KITS" Catalog

ELECTRONICS Please send "HOUSE OF KITS" Cat
MARINE
EDUCATIONAL
HI-FI
CRAFTS
TOYS
AIR-CONDITIONING
SPORTS
FISHING
HUNTING
CITY ZONE STATE.

"The House of Kits"

Can you think faster than this Machine?



GENIAC set up to do a problem in check valve research

GENIAC set up to do a problem in check valve research

Be careful before you answer. GENIAC the first electrical brain construction kit is equipped to play fic-tac-toe, cipher and encipher codes,
convert from binary to decimal, reason (in syllogisms) as well as
add, subtract, multiply and divide. Specific problems in a variety
of fields—actuarial, policy claim settlement, physics, etc.—can be set
are completely explained with templates in the manual. This covers
33 circuits and shows how new ones can be designed.
You will find building and using GENIACS a wonderful experience:
one kit user wrote us: "this kit has opened up a new world of thinking to me." You actually see how computing, problem solving, and
game play (fic-tac-fee, nim. etc.) can be analyzed with Boolean
diagrams. You create from over 400 specially designed and manufactured components a machine that solves problems faster than you
can express them.

MAIL THIS COUPON

- MAIL THIS COUPON -

SCIENCE KITS, Dept. PE-127C, Oliver Garfield Company 126 Lexington Avenue, New York 16, N. Y.

Please send me: 1 GENIAC Electrical Brain Construction Kit and Manual.

\$19.95 (East of Mississippi) \$20,95 (Elsewhere in United States)

\$21.95 (Outside the United States) Returnable in seven days for full refund if not satisfied.

I enclose \$.................in full payment.

My name and address are attached.

After Class

(Continued from page 77)

surrounding inductors, there can be no electromagnetic coupling to cause unwanted regeneration and oscillation.

In general, toroids may be stacked one on top of the other in the same case without interaction for the reason given above. Their most important use at present is in wave-filters (resonant and non-resonant traps and peaking circuits). They may be made very stable and unresponsive to temperature changes and vibration, and may be designed with very high Q's even at frequencies up to 60 kc. or 70 kc.

Look for toroid transformers to replace solenoid types in many of the forthcoming high-fidelity systems still on the design boards.

Fluorescent Lamp Interference

(Continued from page 73)

interference, the noise is probably being conducted along the a.c. wiring. Try these steps:

(1) Plug the radio or hi-fi rig into an a.c. outlet on a different circuit, to take advantage of a possible noise-weakening effect of the longer wiring path.

(2) Check for open line filter capacitors in the radio or amplifier. The capacitors eliminate some types of line noise (but not others) and are connected from either or both sides of the line to chassis. If no line filter is present, add one from one side of the line to chassis. To avoid the possibility of a nasty shock, keep the value of the capacitor about 0.02 µfd. and use a 600volt, good-quality component.

Remedies at the Lamp. If we decide to attack the problem at the lamp, it may have to be removed from the ceiling. But first, check the starter. Occasionally, even though the starter operates, its r.f. grounding capacitor may be open. If the starter seems okay, then we've got to open up the "patient."

(1) Check the "innards" of the fixture for loose metal parts and components. Make sure that the lamp assembly itself is well grounded through its mounting or suspension system. And tighten the clamps on the cable or pipes entering the fixture. The mechanical hum or buzz which you may sometimes hear when you are close to the lamp should not be confused with the r.f. interference. The hum is internal vibration of the ballast, and aside from tightening the ballast's mounting bolts, the only practical way to eliminate excessive hum is replacement.

(2) Install one of the metal-cased filter

The ALL NEW MYSTERY PACKAGE "20-POUNDER"



G.E OIL

PYRANOL

CONDENSER

A 95

VDC Int. 1000 VDC Working.

PHOTO ELECTRIC CELL 95 CR Vacuum
O Sound In
O Sound I

MO

Model AN/VVX-1X for 12/24 VDC

100 watt SEC.

AZIMUTH

CONTROL

\$749

o la f calibra-ted 360° face.

Crast operated.

Mas S.P.D.T.
switch and dial light. Ideal for antenna rotation. Used. Excellent.

BK 22 RELAY

entains 28V step elay, 5 deck. 6-esition a witch. liso 12V S.P.D.T.

PI DATE

Brond New Wt. 69 lbs.

Flash visible for miles. Operates on auto
battery or any 12/26 V DC source. Complete with ignition coil, trigger, housing
and strobe light. Assembly includes 20 ft.
cord, Sylvania A.3073 200 watt bulb.
(Similar to Sylvania A.307) Extra bulb.
tt, spare 1073. Fuer, vibrator and instruction manual.

SHIPPED ANYWHERE IN U.S.A. FREE!

TUNING UNITS ARA -8 \$50.00 \$250

Less Case From 8C 375 TRANS YOUR CHOICE of TU 268, TU 88, or TU 108, Wt. 12 lbs.



GE Pyranol Oil 100 330° 95°

MODULATED

OSCILLATOR

Seneral Radio Co.

\$1495

TYPE 484A DUAL RANGE

00 KC to 1500 KC, 3.5 MC to 10 C, Battery Oper-



Worth \$40.00



CIRCUIT BREAKERS ams. 125 VAC. ams. 115 VAC. ..\$1.29



SWING CHOKE \$595



OUR PRICE ONLY

it's Another THRILLING HERSHEL SURPRISE.
20 pounds of BRAND
NEW US a his NEW usable Govt. Surplus. Perfect gift for Hams, etc.

ASSORTMENTS. OVER 20,000 SOLD! YOUR CHOICE ANY KIT LISTED IN THIS AD

1 PHANTOM ANTENNA A-62 TELEGRAPH KEY 5 MICRO SWITCHES

75-Ft. 300 OHM TV LEAD.

6 6.Ft. oc. LINE CORDS with PLUG 5 RADIO NOISE FILTERS 25-Ft. RG-S8/U COAXIAL CABLE with PLUGS

5 RADIO-PHONO CHASSIS 1 PIX TUBE BRIGHTENER 3 CONDENSERS (500 MMFD 20,000 Volt)

4 LOOP ANTENNAS (RAD) 1 Meter Rectifier O-IMA. 100 Ft. of SPAGHETTI 1 6 V 30 Amp. SOLENOID 10 GRAIN WHEAT LAMPS



AUDIO CHOKE 95

PHOTOGRAPHIC OF AIRPORT 15,000 turns of 44 wire. Size: 1 1/2 " 1 1/2 " 1 1/4" FLASH EQUIPMENT deal for radio contra

BOH-1MA. 4,500 shms. lanes, beats, etc.

Head Phone Transformer

69° Low to HIGH Impedence. With PL-54 lug.





Photographers • Mechanics Adjustable Strap * Mode of HARD RUBER
 WATERPROOF * Size: 13" x 16" x 6"/4"
 Sturdily built to support 300 possess.



TYPE C- 300 1000 MC

30 TUBE SOCKETS

21/2-16s of HARDWARE

10 Electrolytic Condensers 40 Radio & TV KNOBS

40 BY-PASS Condensers

60 CARBON RESISTORS

60 MICA CONDENSERS

100 SET SCREWS

50 RF CHOKES

8 TN22 XTAL DIODES

50 Ceromic Condensers

25-Ft. Phono-Mike Cable

I SELENIUM RECTIFIERS

200 ft. HOOK-UP WIRE

1 TRANS. 6.3V-110 Voc.

S PILOT PANEL LITES

BUTTERFLY CONDENSERS YOUR CHOICE

KITS! KITS!

ALL KITS CONTAIN THE FINEST

495



These units make the finest tuners for Ultra-high frequency trans-mitters, receivers, frequency meters and oscillators.



SWITCH BOX

4-position switch e-position switch with knob. In aluminum box: 11/2" H x 2 1/4 W for x 21/2 deep.



SUPER MYSTERY PACKAGE

Perfect Gift

for Christmas

SHIPPED ANYWHERE IN THE U. S. A. ONLY FREE!

DISCHARGE

RESISTOR

G.-E. Thyrite Type 5 F. 130. V.A.C. 95

100 Pounds of ELECTRONIC PARTS

HAM RECEIVER BC-AL 229

\$95 Consists of 6 tabes with 2 ping in colls. Easily converted to 120 Vac operation.

BRAND U.S. AIR FORCE **B-29 BOMBSIGHT**

Cost U.S. Govt. \$25,000.00 YOU PAY

INCLUDES: 22H x 13W x 17D STEEL STORAGE CASE with KEY LOCK

Contains Over 100

 Gyroscopes Precision Bearings • Motors • Gears

• Ground Optic Lenses • Switches • Relays AND THOUSANDS OF STHER USEFUL PARTS. IDEAL XMAS GIFT GET YOURS NOW!

SHIPPED ANYWHERE IN THE U.S.A. FREE!

9 VI. DYNAMOTOR 495 Gatest 400 V. 80 MA. Used. Excellent.

Transformer 3 101 a 30 MC. in source also inches can. Silver inches can. Silver

TRANSMITTING MICA SH = 500 MA 2500 V DC insulation. 4 base lugs. 5 % " N x 3 for \$100

3395

MODULATION

TRANSFORMER

Frem BC 375 E. Uses a pair of 211's \$ 395 100 walt lutsut.

9

5245 GRAND RIVER Detroit 8, Michigan Phone TYler 8-9400

FILTER CHOKE

15 H 165 MA

4" Hish \$295

100 pounds and here's a sample of what you get. Dynamotors, re-iays, transform-ers, resistors, con-densers, u n it s,

ers, resistors, con-densers, units, etc. Order yours today:

TERMS: Cash with order of 25% Down-Balance C.O.D. All prices F.O.B. Detroif. Min. Order \$2.00

\$795

NCINEERIN Home Study Courses

COURSES written by world authorities in all branches of engineering. Step-by-step instructions using methods proved successful by thousands of our graduates. One hour each day in your spare time will start you off to higher pay, security, prestige. Check the course you are interested in and we will send you a complete outline of the course with a booklet describing the Institute and our advanced methods of teaching. Send to: Canadian Institute of Science and Technology Ltd., 677 Century Bldg., 412, 5th St. N.W. Wash., D.C.

Civil Eng. Surveying Architecture Forestry Mining Structural Mechanical Eng. Industrial Eng. & Management Refrigeration Heating Drafting **Plastics** Electrical Eng. Electronics Television Aeronautical Eng. Aircraft Engineer Navigation General Education Chemical Mathematics Journalism

Accounting

assemblies designed for mounting in the fixture as shown on page 73 (bottom photo). Such filters are readily available and will often do the job when all else fails. The filter case must be grounded to the fixture frame through the filter mounting flange. And as a last resort for really "rough" cases of radiation-install a copper-mesh screen across the bottom and ends of the lamp reflector. This serves as a shield against bulb radiation and should be grounded to the fixture. The finer the mesh, the better the shielding but, of course, the greater the light loss.

We know that all fluorescent lights do not cause interference. However, a survey of three radio-equipped offices in a skyscraper, for example, showed severe lamp interference in all three rooms. While the simple remedy in each of these cases was a shielded lead-in from a short outside antenna, there are instances where a lot more work is required. But, with a supply of filters, a systematic approach and a little elbow grease—the noise problem can be eliminated!

ADDRESS..... STATE CITY Course Interested In..... Canadians: Send to Canadian Institute of Science & Technology Limited, 677 Garden Bldg., 263 Adelaide St. West, Toronto, Ontario.

SENCORE · Amateurs Servicemen Laboratories Experimenters Quickly and accurately checks all transistors and crystal diodes. Provides these 4 important checks on transistors: OPEN . SHORT . CURRENT GAIN . LEAKAGE Checks forward to backword resistance of diodes. ★ Complete set-up chart and instruction booklet attached to back * Will never become obsolete, with test leads and inline socket, replaceable up-to-date set-up DEALER NET chart and gain control to vary bat-tery voltage * Accurate and simple to operate — takes less than 30 sec-POPULAR onds to test either TRANSISTORS or SENCORE crystal diodes # Uses test leads which eliminates need of completely PRODUCTS removing transistor from circuit. Transistor At Leading Distributors Everywhere Tester Leakage Checker Filament Mfg by SENCORE SERVICE Tester Handy "36" INSTRUMENTS CORP. · Vibra-Dapter 171 OFFICIAL RD., ADDISON, ILL.

CUT OUT THIS AD NOW FOR FURTHER INFORMATION

Do You Have a Buzz . . .

(Continued from page 66)

pacity jobs employed in such cases can present a shock hazard."

"Does this hold true even if the filter is being used at a convenience outlet?" I

Sam shook his head. "No. All you have to do is connect the filter shield to a good, solid ground.'

Jim suddenly let out a whoop. "I heard that!" he exclaimed. "What if a capacitor shorts?'

"That's always a possibility," Sam said. "So how about using a fused filter?"

He plucked an extension cord from beneath the bench, displaying the outlet receptacle. "These fused outlets make the job easy," he said. "They provide fuse protection, a good idea for portable power tools, while the metal box provides a filter shield."

Pointing to the polarized receptacle, he continued: "The outlet provides a sure ground when wired to a 3-wire cord. The third wire is the ground lead. It eliminates shock hazard and serves as a filter ground when portable power tools are plugged into the outlet.'

"Hey," I protested. "One thing at a time. All I wanted was a simple little filter for the wife's sewing machine!'

"Sure," came Sam's quick reply, "but you'll find that one filter leads to another before you're finished!"



NOTE: This offer good only until

DEC. 25th

in the U. S.

(Foreign orders

until JAN. 25th.)

LEKTRON'S BIGGEST-EVER CHRISTMAS DOUBLE BONUS OFFEI

OUR ANNUAL "THANK YOU" TO OUR THOUSANDS OF CUSTOMERS

FREE WITH EVERY \$10 ORDER

BONUS NO. 1 Your choice of ANY \$1 KIT FREE!

BONUS NO. 2 \$15 worth of RADIO PARTS FREE!

DOUBLE BONUS Sixteen Dollars worth of parts free with \$10 order!

WORLD FAMOUS



DOLLAR BUYS!

HOBBY METER. 21/2" rd. Bake-lite panel meter, 0 to 32 \$1 VDC. Reg. \$6.

60 TRANSFORMERS, COILS, Reg. \$15. IF. RF, ant., slugtuned coils, chokes. 25 1 tuned coils, cho

VEEDER-ROOT COUNTER, 000-999. Ideal for all counting operations. Reg. \$4.99.

3 LBS. HARDWARE. Reg. 88. Approx. 2000 pcs. Assid. Screws. brackets, etc.

2 TRANSISTOR TRANSFORMERS. UTC "ouncer" type: Reg. \$10. Interstage, 1 x 3/4 x 3/4". Imp. ratios unknown. Color-\$1 coded leads.

EMERSON TUNER. HI-Q. per-meability-tuned ANT & OSC colls w/padders on 2 x 4" plate; var-jable tuning mech. Reg. \$5.

7 MERCURY SWITCHES, for si-lent switching; glass sealed w/ mercury, leads. 115 V. Reg. \$6.

WORLD'S SMALLEST RADIO KIT. 21/2x13/4x3 w/permeability tuner, diode, all parts, directions. Reg. \$3.50.

175-ft. HOOKUP WIRE. Reg. \$3,75. In 25-ft. rolls. Assid-colors, stranding, insulation. \$1
No. 18 to 24, Wt. 2 lbs.

6 RAYTHEON GREMANIUM DI-ODES, Type CK-705; like 1N34, 1N34A, 1N48, 1N51, 1N69, 1N66, Reg. 85c each.

"Postagestamp" CRYSTAL MIKE.

2 SUB-MINI SOLENOIDS, 1x3/ax. 5/a". Change elec, energy to me-chanical. 12 VDC @ 300 ma actuates plunger. Wt. 2 oz. \$1 Reg. \$5.

60 RESISTORS. Insulated. Many 1% & 5%. ½ to 2W; 10 ohms to 10 megs. 30 values. Wt. \$1/2 lb. Reg. \$16.

SUB-MINI P-N-P TRANSISTOR.
½ bencil eraser size. Used in
'name' portables. W/spec \$1
sheets. \$5 value!

10 3-SEC. TIMING MECHAN-ISMS. Reg. \$3 each! Multi-geared for all kinds of gad-gets. Wt. 2 lbs.

4 MINIATURE RECTIFIERS. 1/2
wave, selenium. Reg. \$1 each!

O TUBULAR CONDENSERS. 0002 to .1 mf., to 2000 V. ils incl. Wt. 2 lbs. Reg. \$12.

60 PORCELAINIZED RESISTORS. Carbonium, precision-type, 25 values: 1/2 to 1 W, 56 ohms to 1 meg. Reg. \$12.

30 TUBE SOCKETS. Transistor, printed circuit. 4-14 prong; mint, standard types. Some mica \$1 filed. Wt. 1 lb. Reg. \$8.

SIX DIODES. Asstd. sizes, \$1 crystal and silicon. Reg. \$15.

8 TRANSISTOR SOCKETS. Mica-filled. For sub-mini tubes, \$1 too. Reg. \$3.

40 PRECISION RESISTORS. Carbofilm, Wilkors, etc. 1/2 to 1 \$1 W asstd. Wt. 1/2 lb. Reg. \$18.

40 MOLDED CONDENSERS, Black Beauties, porcelain, etc. Reg. 58. To .1 mf to 1000 V. Olls incl. Wt. 1 lb.

75-PC. RESISTOR SPECIAL! All types asstd.: power. carbon. transistor. precision. 30 values \$1—WORTH \$15. Wt. 1 lb.

40 TRANSISTOR RESISTORS. Only 1/4" long. 20 values: 15 ohms to 10 megs. Color-coded. Reg. \$6.

8-PC. NUTDRIVER SET. Plastic handle, 3/16, 7/32, 1/4, 5/16, 11/32, 3/8, 7/16" steel socket wrenches in plastic case. Wt. 1 lb. 83 value.

asstmt. Reg. value over \$15! Wt. 3 lbs.

4 OUTPUT TRANSFORMERS 50L6, 35L6, 6V6, 50B4 to 3-ohm v.c. Wt. 1 lb. Reg. \$6.50.

30 PRINTED CIRCUIT PARTS, BOARDS. Wide variety, exclusive! Reg. \$17. Wt. 1 lb.

15-PC. TWIST DRILL SET. 1/16 thru 1/4" x 64ths, in graduated plastic holders. Reg. \$4.

60 TERMINAL STRIPS. POSTS. Wide variety solder lug, Wide variety solder lublinding, etc. Wt. 1 lb.

15 ROTARY SWITCHES. Ceramic & bakelite; 1, 2, 3-rangs. Std shafts. Wt. 3 lbs. Str. \$1.30 DISC CONDENSERS. Transis-

tor & printed circuit types. \$1

60 STANDARD KNOBS. Bakelite & plastic in assorted colors. Setscrew types incl. Wt. 2 lbs.

50 PLUGS & RECEPTACLES. Audio, power, chassis, panel & spkr. types. Wt. 2 lbs.

60 MICA CONDENSERS. Silver. 5% incl. 30 values: .00001 to .01 mf. To 1000V. Wt. 1 lb. Reg. \$5.

tubular types to 500 mf. \$1 Wt. 3 lbs. Reg. \$14.

30 POWER RESISTORS. WW. candohm. sand-coated. vitreous. 15 values: 5 to 50 W, 35 \$1 to 11000 ohms. Wt. 2 lbs. \$1

100 CERAMIC CONDENSERS. Asstd. types, color-coded. SI Discs. top. Reg. 15.

15 VOLUME CONTROLS. Reg. \$10. Singles and duals to 1 meg. Wt. 1 lb.

10 "POLY" BOXES. Asstd. sizes: clear plastic, hinged. w/ snap locks. Reg. \$2.50.

65-PC. CONDENSER SPECIAL!
All types asstd.: molded, oil.
ceramic, paper, mica, variable,
dises, Reg. \$15, Wt. 2

5 FERRI-LOOPSTICK CORES. Hi Q, asstd. flat & tubular, 5 to 7" long. Wt. 1 1/2 lbs.

12S RESISTORS. 1/2. 1 W. 40 values: 5 ohms to 10 megs. 5 1 5%. too. Reg. \$15



SANTA CLAUS SPECIALS!

SUPER SOLAR BATTERY

Reg. \$10. Generates greater energy than famed B2M! 21/2x13/4x1/2" plug-in \$2.88 type, in handy case.

TRANSISTOR PORTABLE RADIO KIT with speaker

No experience necessary! Famous make kit, with nowerful Hi-Q ferrite antenna, diode det., 2 transistor ampl. stages, 4 spkr. 71/2x 52/2/s Styrene case. For broadcast band, is structions, diagrams, pictorials, all structions, diagrams, pictorials, all \$12.94

HEARING AID PHONES W/cord

Dynamic-5,000 ohm \$1.69

Metal cased, cone, Freq. response, 3,000 to 16,000 cps. Max. rating, 20 W. 25/321/2" w/flat surface mits. bracket, Elsewhere, \$5,95 \$12. TWO TYPES: 8 ohm, 18 16 \$3.99 ohm imb

CROSSOVER NETWORK

Crossover freq. 2500 to 3500 kc. For 8 and 16 ohm v.c. to match above tweeter. \$6.99 Reg. \$14.

3-TUBE AC-DC AMPLIFIER

Fully wired. Reg. \$5. Sep. vol., tone controls. Lowest price ever! \$2.99

"SLIM JIM" CRYSTAL MIKE

60 to 10,000 cps. Sleek, lightweight aluminum; 45/4x11/2" dia. ON-OFF sw., cable, conn. Ship, wt. 2 lbs. \$4.88 Reg. \$14.95.

POCKET MULTI-TESTER

3/2x/2x/1.2° bakelite case. 100 ohms V. Zero adj. 0/15/150/1000 AC & DC V: 0/150 ma: 0/100/000 ohms. Wtest leads in \$6.99 orig. pack. \$13 value!

AMAZING "PILLOW" SPEAKER
"Silent-sound" by bone conduction to inner ear. \$4 ohm v.c. 100% personal 1stening. Complete w/cord.

listening. Complete w reduct

12" HI-FI SPEAKER
50 to 10,000 cps. Use w /tweeter as
fifty coax. 3 to 4 ohm w.c. only

SCOOP'. SOLDERING GUN
Lightweight, controlled heat for transferow. 6 minted circuit work.

\$4.99

TRANSISTOR ADD-A-STAGE Makes any crystal set (like our own) into transistor radio, quickly, easily. All \$1.99

FREE! GIANT 12-PAGE CHRISTMAS FLYER!



ORDER BY "BLACK TYPE" HEADLINES, i.e. 'One HI-FI TWEETER (8 or 16 ohm) \$3.99

end check or M.O. including sufficient postage; ess returned, C.O.D. orders 25% down, Rated, 10 days, (Canada postage, 45c 1st lb.; 28c 30 days. add'l lbs.)

EXPORT ORDERS INVITED



131-133 EVERETT AVE.

CHELSEA 50, MASS.

December, 1957

ALL-TRANSISTOR PORTABLE RADIO

An all-transistor AM SUPERHET receiver. Exceptional sensitivity and selectivity. 4" Alnico V speaker used for best sound quality. Housed in attractively styled Gold decorated, stitched tan Textron case with handle and hinged back. Battery life 700 hrs. (under normal usage). Complete with battery.



LIST PRICE \$59.95

YOUR PRICE \$28.50

THREE-SPEED PORTABLE PHONOGRAPH

Decorated in Blue and Grey Fobricoid. Heavy-duty 4° speaker. 2½ wath amplifier. Frequency response 50 to 10,000 cps. 33-45-78-speed motor with Magic center turntable for 45 rpm records. For 110-volt 60cycle operation only.



Complete.

LIST PRICE \$29.95

YOUR PRICE \$16.50

TRANSISTOR PORTABLE RADIO

Two transisters plus diode. Reflex circuit giving ample power to 4° speaker. Excellent reception up to 35 miles. External antenna previded. Attractively styled in decorator celars of Black and Gold, Agua and Gold, Pink and Gold, and Ivory and Gold. (Specify color.) Battery life 700 hrs. (under normal usage). Supplied complete with battery.



LIST PRICE \$29.95

YOUR PRICE \$17.75

\$3 deposit on all COD orders. Postage free if full amount paid with order.

S & H MAIL ORDER

P. O. Box 38, Fresh Meadows Station

Flushing, N. Y.



Transistor Topics

(Continued from page 53)

type" oscillator. Base bias is determined by R1.

In operation, the a.c. voltage developed across the "primary" winding hy the oscillator is stepped up by the secondary and used to operate a small (15-watt) fluorescent lamp (A) as a soft "night light," or power an "electric fence" (B) to keep livestock from straying.

Construction of the basic circuit is relatively simple and the wiring is completely non-critical. *R1* is a 22-ohm, 2-watt carbon resistor. *B1* can be any standard medium or large-sized 6-volt battery (such as a Burgess F4P1 or 2F4).

The combination oscillator/step-up transformer (T1) is made from a discarded vacuum-tube audio output transformer. The secondary (low-impedance) winding is partially unwound and center-tapped. It is then rewound and becomes the "primary" winding in the oscillator circuit. The original primary winding (high-impedance) then becomes the high-voltage secondary winding, providing the necessary boost.

Code Practice Oscillators. Back in April, we reviewed currently available transistorized superhet receiver kits. As a result, we received quite a number of requests that such "reviews" be a regular feature of the column . . . so here goes with a review of transistorized code practice oscillators.

Of the various code practice oscillator (CPO) kits now available, the KT-72, offered by Lafayette Radio (165-08 Liberty Ave., Jamaica 33, N. Y.), is the least expensive. Catalog price is \$2.99 (plus postage), including both batteries and a standard hand key. This kit assembles on a small piece of perforated Masonite. The oscillator is designed for headphone operation only.

Allied Radio Corporation (100 N. Western Ave., Chicago 80, Ill.), offers a nice CPO which assembles into an attractive black plastic box. It operates from a single penlite cell (included). The kit number is 83Y 239 and the catalog price is \$3.95 (plus postage), less hand key and 'phones. This unit is also designed for headphone use only.

WRL Electronics (Council Bluffs, Iowa) offers a CPO with an easy-to-wire etched-circuit wiring board which assembles in a sturdy aluminum case. Two penlite cells (included) power the circuit. WRL's kit sells for \$4.95 (plus postage), and is for headphone operation. The hand key and headphones are available as optional accessories.

Lafayette Radio is the only firm currently



ON SALE NOV. 21

164 Pages—
Over 1,000 Listings
With Illustrations
of All Hi-Fi Products
On The Market!

World's First Complete

HI-FI DIRECTORY & BUYERS' GUIDE!

Here's the one indispensable book in your hi-fi library... the first complete listing of all hi-fi equipment on the market, plus dollars-and-cents advice on how to pick the right unit for your needs! Call it a shopping catalog, a sourcebook of practical hi-fi ideas, an encyclopedia of hi-fi values, a treasury of practical material you'll use over and over again—this 1958 Hi-Fi Directory & Buyers' Guide is a publication that's tailor-made for you!

ALL HI-FI EQUIPMENT COVERED . . . INCLUDING PRICES, MANUFACTURERS AND SPECIFICATIONS!

Facts on preamps & amplifiers Buying a record changer Phonograph accessories Wise shopping for a turntable Complete facts on speakers Illustrated guide to enclosures & cabinets Special section on tape recorders Guide to speaker systems Records on a budget Choosing AM and FM tuners

Selecting a hi-fi console

PLUS Records recommended by Eugene Ormandy . . . and a full list of hi-fi dealers—where to buy hi-fi in your community!



Ziff-Davis Publishing Co. 64 E. Lake St. Chicago 1, Ill.

Watch for this new publication at your newsstand—ONLY \$1.

international short wave reception with

Push Button Converter

Provides excellent SW reception when operated with 12 volt* auto radios having manual tuning dial.

Install it yourself! No need to open or alter auto set. Just connect leads provided to radio and to 12 volt* accessory terminal under dash. No fit-

ting, no drilling, nothing else to buy.

Push button selection of 13, 19, 31 and 49 meter SW bands ensures daylight, night-time reception.

At radio stores handling amateur equipment. Also many automotive parts stores.




*(Usable only on cars having 12V battery systems.)

GONSET BURBANK CALIF.

Kits for Christmas! GENIAC COMPUTER KIT

You can construct over 50 different circuits and 40 different machines that compute, reason, solve puzzles and demonstrate a wide variety of basic computer circuits with the GENIAC electric brain construction kit. Thousands of schools, colleges, industrial firms and private individuals have bought GENIACS since we first brought them on the market.



GENIAC set up to do a problem in check valve research


We have recently added a circuit for composing music, which gives us special pleasure because it was designed by a 16 year old boy who learned about computers from his GENIAC. Dozens of other youngsters have created their own designs for computing circuits, used GENIACS in their school projects and established a solid foundation of information on computers with GENIACS.

Each kit comes complete with Beginners Manual, Study Guide, instructions for building all the machines and circuits, rack (exclusive with our GENIAC), parts tray, and our complete question answering service. When you buy a GENIAC you are buying a first course in computer operation.

Each kit comes with a one week money back guarantee if you are not satisfied.

Price of Kit complete with parts tray, rack, all components, manuals and texts \$19.95 (postpaid in U. S., add 80c west of Mississippi). (\$2.00 outside United States.)

SCIENCE KITS, Dept. PE-127D, Oliver Garfield Company 126 Lexington Avenue, New York 16, N. Y.



Lafayette Radio's two-transistor "Sunflex" receiver.

offering a CPO kit which provides *loud-speaker* operation. The KT-118 kit assembles into a small plastic case not much larger than a package of cigarettes but which includes the loudspeaker, transistor, battery, and entire circuit. Catalog price of the KT-118, less hand key, is \$7.95 (plus postage).

Sun Batteries. While a "sun battery" is not, strictly speaking, a transistor item, it is often used in conjunction with transsistorized equipment and, therefore, is of interest to *Transistor Topics*' readers.

The International Rectifier Corporation (1521 East Grand Ave., El Segundo, Calif.), will shortly release a new *silicon* solar cell with a lower cost per watt than previously available units. For full specifications, price and availability information, write directly to the manufacturer.

Lafayette Radio's latest catalog offers a "Heliodyne" silicon battery at \$6.65 (plus postage). A multicell unit, this solar battery will supply up to 2.0 ma. at 3.2 volts in full sunlight. This is ample power for most small one- and two-transistor radio receivers or amplifiers, and is considerably more than that supplied by standard selenium cells of comparable size and cost.

In addition, Lafayette has announced a new two-transistor radio receiver kit, the "Sunflex," designed especially for solar battery operation. It uses a highly efficient reflexed, complementary symmetry circuit which permits two transistors to give the performance of three. Able to operate on standard penlite cells as well as a solar battery, the KT-132 Sunflex receiver kit sells, less earphone and solar battery, for \$11.95 (plus postage).

That's all for now, fellows. See you next year.

Lou

POPULAR ELECTRONICS

FEATURING FAMOUS FACTORY

FREE TV SET with every tube order of \$100.00

FREE

16" TV SET with every re-celving tube or-der of \$200.00 or more.

FREE!

TWO SET COUPLER WITH EVERY OR-DER OF \$8.50 OR MORE! Bonus TV sets are

Jonus TV sets are shipped complete with cabinet and picture tube F.O.S. our ware-house. With slight adjustments and minimum labor they can be restored like new.

- INDIVIDUALLY BOXED!
- GUARANTEED ONE YEAR!
- FACTORY BOXED
- FACTORY IRREGULARS
- NEW JAN SURPLUS
- **EQUIPMENT TUBES**

EXPORT ORDERS INVITED

MANUFACTURERS ORDERS INVITED

Remember—You Buy Quality When You Buy Standard, Quality Never Shouts—It Always Whispers. Used Tubes, Electrically Perfect Fac-tory Seconds. Brand New Factory Seconds and New and Used Jan Sur-plus Tubes.

FREE POSTAGE! On All Orders Shipped In U.S.A., Territories and A.P.O.'s. Send 25¢ for handling on orders under \$5.00. Please send approx. postage cn Canadian and foreign orders. Excess will be refunded.

Below Is A Partial List-Send For FREE Complete List and Order Form

024	. 44.22	SWILLE	. 13	0000	. 40 3	000	. 34	1212	. 3 3
1A7GT	.42	SANS	.79	6BF5	.39	6U8	.79	12L6	.59
183GT	.66	5A95	.49	6BG6G	1.17	6V3	.79	125A7	.47
1C5GT	.40	5AT8	.79	6846	.50	6V6GT	.45	125G7	.54
1C6	.25	516	.59	6816	.46	6W4GT	.39	12517	.44
1C7G	,25	5T8	.79	68K5	.67	6W6GT	.52	125K7	.47
1D5GP	.42	5U4G	.48	68K7	.75	6X4	.38	125L7GT	.59
1 H4G	.45	5U8	.79	68L7GT	.74	6X5	.38	125N7GT	.56
1J6GT	.46	5V4G	.57	6BN6	.57		.74	1254761	.39
	.45	SVEGT	.49			6X8		125Q7	
1 L 4		5X8	.79	68Q7GT	.79	7A4	.46	12V6GT	.44
116	.54		.38	6BQ7	.75	7A5	.52	12W6	.59
1LA4	.55	5 Y 3		68Y5G	.57	7A6	.44	12X4	.36
1LAG	.46	5Y4G	.42	6BZ7	.75	7A7	.44	14A7	.44
1L84	,58	523	.44	6C4	.36	7A8	.44	1486	.44
1LC5	.48	6A7	.56	6CB6	.50	7AU7	.69	1407	.44
1LC6	.46	6A8	.46	6CD6G	1.17	784	.43	1978	.69
1105	.56	6AB4	.44	6006	.79	785	.40	198G6G	1.17
1LE3	.56	6AC7	.66	GD6	.47	786	.41	25806GT	.64
1LH4	.63	6AF4	.75	6E5	.43	787	.42	25CA5	.79
1LN5	.46	GAGS	.49	GF5	.36	788	.46	25CD6	1.29
INSGT	.49	6AG7	.68	6F6	.37	7C4	.40	25CU6	,99
185	.50	6AH4GT	.69	646	.37	705	.41	25L6GT	.46
155	.45	GAMG	.70		1.59	706	.42	25W4GT	.42
1T4	.50	6AK5	.53	615	.38	707	44	2526	.36
104	.46	GALS	.41	616	.48	7E5	.44	27	.24
105	.45	6AM8	.79	6K6GT	.38	7 E G	.44	3585	.47
172	.70	GANE	.79	6K7	.38	7E7	.48		.47
1×2	.66	6AQ5	.45	61.6	.67	767	.58	35C5	
2A3	.49	6A55	.47	6N7	.59	758	.65	35L6GT	.46
			2.25			718		35W4	.38
2A7	.54	6AT6	.38	6Q7	.39	767	.74	35Y4	.38
2021	.95			654	.39	7N7	.57	35Z3	.40
3A4	.50	6AT8	.79	65BGT	.70	7Q7	.58	35Z5GT	.38
3A5	.50	6AU4GT	.64	6SA7	.47	7×7	.64	39/44	.25
3AL5	.52	6AU5GT	.60	6587Y	.75	7Y4	.34	50A5	.47
3AU6	,52	GAU6	.42	6SC7	.47	7Z4	.39	5005	.47
38Z6	.57	GAU8	.79	65G7	.40	12A4	.59	50C5	.47
3BC5	.57	6AV5GT	.64	6SH7	.42	12A6	.40	SOLEGT	.44
3BNG	.57	6AV6	.38	65J7	.42	12AB5	.59	80	.39
6CB6	.57	GAWS	.89	65K7	.49	12AQ5	.49	84/6Z4	.45
304	.55	6AX4GT	.65	65L7GT	.56	12AT6	.40		
3Q5GT	.56	6AX5GT	.56	6SN7GT	.56	12AT7	.65	117L7GT	1.25
354	.46	6BA6	.46	65Q7	.40	12AU6	.42	117N7GT	1.25
3V4	.55	6BCS	.49	6557	.40	12407	.58	117P7GT	1.25
4807	.75	6808	.89	6T4	.95	12AV6	.41	11723	.36
48Z7	.75	6BD5GT	.52	678	.67	12AV7	.66		.61
7001	,	CRASGI	.44	010	.07	TAHAL	· D t	1117971	.04

Receiving Tubes Sent Parcel Post
We Are Not Selling Price-We Sell Only Quality

ELECTRIC COMPANY

432 HARRISON AVENUE, HARRISON, N. J. Phone: HUmboldt 4-4997

whole world of black-and-white television is before you for only



New 5-volume Rider "picture book" course by Dr. Alexan-der Schure teaches the complete basic principles and practices of black and white television easily, quickly and understandably. You can mas-ter the basics of television easily, rapidly and thoroughly with this "learn by pictures" training course.

it's so easy to learn

Here's how this easy, illustrated course works. Every page covers one complete idea! There's at least one big illustration on that same page to explain it! What's more, an imaginary instructor stands figuratively at your elbow, doing "demonstrations" that make the theory easy for you to follow and understand. Then, at the end of every section, you'll find a review that highlights the important topics you've just covered. You build a thorough astarbayetar knowledge at your own recent thorough, step-by-step knowledge at your own pace-as fast as you yourself want to go

No experience, education needed

BASIC TELEVISION uses the same methods that have proven so successful in the famous Rider "picture books" on electricity and electronics. This comprehensive course presents Basic Television in simple, down-to-earth lan-guage that everyone can understand — regardless of previous education. All that is assumed is that you have a knowledge of radio. Every phase of television is made instantly clear — explained in plain English supported by carefully prepared, large and exciting drawings that make every idea crystal-clear.

5 complete volumes

starts with the transmitter and discusses in detail the following subjects: Volume 1 deals with the transmitter; the handling and the operation of the camera; formation of the picture signal and the general content of the transmitter. Volume 2 covers the organization of the entire TV receiver treating each section individually from antenna to picture tube. Volumes 3, 4 and 5 contain the receiver circuit explanations. Each volume covers a specific number of sections in the receiver. In effect, the presentation is like a spiral — first an overall view of the whole, and then the detailed explanation of each part. The most perfect modern teaching technique. The result maximum understanding.

Learn at home—no correspondence

This course is so complete, so different - there's no need for the usual letter writing, question and answer correspondence. You learn in the comfort of your home, in your spare time . . . at your own pace.

10-day examination—Money Back Guarantee

Send today for these exciting new training courses—you risk nothing! When you receive the volumes, examine them in your own home for 10 full days. If, at the end of that time, you're not completely satisfied, we will simply return your full purchase price! Total cost for this 5-volume course is only \$10.00! In Canada, prices approximately 5% higher.

ORDER TODAY

These books are sold by electronics parts jobbers and book stores. If YOUR dealer doesn't have these books. mail this coupon to us.

[JOHN F, RIDER PUBLISHER, INC. 116 West 14th St., N.Y.C.
i.	I have enclosed \$ Please send me
1	5-vol. BASIC TELEVISION set (soft cover) at \$10.00 per set
LI	Deluxe cloth bound edition all 5 vols. In a single bind- ing \$11.50 i understand I may return the books in 10 days, and receive a complete refund of the full purchase price if
	I am not satisfied.
1	NAME
1	ADDRESS
1	CITY & STATE
	PE 12



RADIO

-MANS

TELLS HOW TO ANSWER RADIO T.V. QUESTIONS SERVICE LIBRARY

MERE IS LATE INFORMATION IN A HANDY FORM FOR RADIO AND TELEVISION REPAIRMEN, SERVICEMEN AND STUDENTS

AUDELS T.V. RADIO SERVICE LIBRARY — Over 1500 Pages — 1085 Illustrations & Diagrams. 1001 Important Facts & Figures on Modern T.V. Radio, Electronic Devices at your fingers ends. Highly Endorsed.

INCLUDES TRANSISTORS

& Transistor Circuits, Rectifiers, Record Changers, P.A. Systems, Tape Recorders, Phonograph Pick-ups, F.M., Auto Radio Compass, Short Wave, Radar, etc.

ASK TO SEE IT! IT WILL PAY TO KNOW-

The Basic Principles - Construction - Installation - Operation - Repairs - Trouble Shooting, Shows How to get Sharp, Clear, T.V. Pictures Install Aerials - How to Teat. Explains Color Systems, Methods of Conversion, Terms, etc. Includes Ultra High Frequency - Valuable for Quick Ready Reference and Home Study.

COMPLETE 2 VOLUMES

Get this information for Yourself. 7 DAY TEST-PAY ONLY \$2 MO.

MAIL ORDER

AUDEL, Publishers, 49 W. 23 St., New York 10, N.Y. Mail AUDELS T.V. RADIO SERVICE LIBRARY (2 Volumes) \$8 on 7 day free trial. If O.K. I will remit \$22 in 7 days and \$22 monthly until \$8, plus shipping charge, is paid. Otherwise I will return them.

Name		_
Address		_
Occupation		
Employed by	PE	1:

TECHNICIAN-

the easiest Ham ticket to get-

lets you operate 6 METER PHONE!



Here's the ideal transmitter—the sensational new WRL ELECTRONICS

GLOBE SCOUT

Full 55 watt talk power (high level plate modulation), bandswitching 6, 10-11, 15, 20, 40, and 80 meter bands, AC pack, all in compact, handsome cabinet 8"x14"x8". 8"x14"x8". Complete Kit, with tubes \$89.95 Factory wired, ready to y wired, ready to \$109.95

NOVICES! For the most results and fun per dollar, the famous

Come to WRL GLOBE CHIEF Ham Headquarters, USA. ndiin Heauquatters, USA, and inspect all the latest and best Ham gear. OR, send 50e for the complete big 32 page Instruction Manual (Reg. price \$1.00) for Scout or Chief, and see for yourself how easy it is, and low much money; USA of erecties inoney; USA of erecties toward any WHL Transmitter.)

Send only 20% with order. Balance on EASY MONTHLY PAYMENTS!

HARRISON

"HAM HEADQUARTERS, USA . . . Since 1925" 225 Greenwich Street • New York 7, N. Y. BArclay 7-7777

(Also in Jamaica . . . at 144-24 Hillside Ave.)

Send card for "How-to-get-here" guide, and picture of hundreds of bargains in Like-new Receivers and Transmitters in the famous

HARRISON TRADE-IN CENTER

Short-Wave Report

(Continued from page 74)

The following is a resume of the current reports. All times shown are EST and the 24-hour system is used. At the time of compilation, all reports were correct. Station frequencies and/or schedules may change with little or no advance notice.

Argenting-LRA, Buenos Aires, 9690 kc., carries an Eng. newscast at 2325-2340; s/off at 2343. They verify but it takes a long time to receive an answer. (286)

Belgian Congo — OTM, Leopoldville, has moved slightly from 9380 to 9385 kc. and is powerful around 0000-0030 with classical music. (166)

Belgium-Brussels continues to be well heard with its World Fair Radio program on Sat. at 1815-2000 with news, music, and talks in Eng. on 9745 kc. This is parallel to 15,335, 11,850, and 9705 kc., and relayed by Leopoldville (Belgian Congo) on 9655 kc. (61, 279, and 298)

Brazil — PRA8, R. Clube de Pernambuco, Recife, 6015 kc., has been noted at 2115 with classical music. This is the first time it has been reported. (275)

PSH, Agencia Nacional, Rio de Janeiro, is being tuned on 10,220 kc. from 1715 s/on to 1800 s/off with music and native language. This is a hard one to log! (10)

British Guiana-Here are three reports on ZFY, Georgetown.

The 5981-kc. outlet is being noted at 0455-0517; news in Eng. at 0500 is followed by a religious program. (JM)

The 6035-kc. outlet is tuned with very good signals from 0415 daily (from 0440 Sundays) in English. On some days it may suffer QRM from New Caledonia (Radio Noumea) on the same channel. (104)

One of the rarely heard xmtrs is on 9440 kc. It was noted recently from 1815 to 2145 s/off with talks and music, interrupted by news of election returns. (275)

Burma-An unidentified station noted on 9543 kc. is believed to be Rangoon. It is heard with "Radio Newsreel" at 1000 followed by a mixture of Eng. language and native music to 1030. Very little is readable and the 11,764-kc. outlet is not even heard. (39)

Dominican Republic — Another station reported for the first time is HIIR, Voz de Fundacion, San Cristobal, on 6175 kc. It is heard at 1900-2005 in Spanish; the IS is four gongs. (76)

Ecuador-An unidentified station tuned at 0000-0100 with L. A. music and Spanish anmts on 5566.5 kc. is believed to be HC4BQ, Radiodif Feliz voz de Simpatia Manabita, Manta. QRM, QRN, and aero stations on the channel make reception difficult. (23)

Egypt-The Egyptian B/C Service, Cairo, is easily heard at 1830-1900 in Portuguese and at 1900-1930 in Spanish to South America on 9790 kc. (104)

The outlets on 17,915 and 17,778 kc. are noted at 1400-1520 in Eng. and French to Europe with usually strong signals being received. (RB, GC)

Ethiopia-Radio Addis Ababa has an Eng.

ASSEMBLE YOUR OWN

WALKIE-TALKIE RADIOPHONES



56.98

plus occessories



\$14.98

plus accessories

Specifications: Tunes 144-148 mc. I to 5 mile range (depending on terrain) with 18 inch antenna and much more with directional beam antenna. Variable frequency transceiver circuit. High level amplitude modulation. Silver plated tank circuit and many other exclusive features assure maximum efficiency and long battery life. Fully portable — no external connections ever needed. Meets FCC requirements for general class amateur license. No minimum age requirement.

The following components are all you need to assemble a complete walkie-talkie as illustrated:
Factory wired and tested transceiver chassis complete with YHF dual tube
High output carbon mike with coiled cord
\$2.49
Miniature mike transformer
\$.9.88
Powerful alnico magnet headphone
\$1.25
Strong 16 gauge aluminum case (7"x5"x3") with all holes punched, battery compartment, battery switch plus all hardware and fittings including 18" antenna \$3.98
Case finished in gray hammertone if desired
\$.7.75

Both models use standard batteries available at your local radio store. All components guaranteed for one year against defects in manufacture.

HOW TO ORDER DIRECT FROM FACTORY:

Check each item desired and add 5% of total for postage and insurance.

Orders not peid in full will be sent C.O.D. for the balance due. All C.O.D. orders must include \$2.00 deposit.

MAIL TO:

All orders immediately acknowledged.

Specifications: Tunes 50 to 54 mc. 1 to 5 mile range (depending on terrain) with 24" antenna and much more with directional beam antenna. Crystal controlled transmitter and variable frequency receiver with R.F. stage. Silver plated coils, highest quality components and exclusive design assure maximum efficiency and long battery life. Fully portable — no external connections ever needed Meets FCC requirements for technician and general class amateur license as well as civil defense and other special services. Available

also on neighboring frequencies at slight extra cost.

The following components are all you need to assemble a complete walkie-talkie as illustrated:

complete waskertakio as mushated.	
Factory wired and tested transmitter-receiver chassis complete with all tubes	14.98
Very active quartz transmitting crystal ground to .01% of your desired frequency and hermetically sealed	3.98
Western Electric communication type telephone handset with	
push-to-talk switch and standard cord \$	6.98
Coiled spring cord if desired	1.00
Handset input transformer \$	
Handset output transformer \$.98
Strong 16 gauge aluminum case (8"x5"x3") with all holes punched, battery compartment, battery switch, telephone handset cradle plus all hardware and fittings including 24"	.,,
antenna and loading coil\$	4.98
Case finished in gray hammertone if desired \$	
Adjustable shoulder strap (not shown) if desired\$.50

SPRINGFIELD ENTERPRISES

Manufacturing division
Box 54-E Springfield Gardens 13, N. Y.



BRAINIAC

A RETTER BRAIN CONSTRUCTION KIT!

Includes Complete Geniac & Tyniac Kits . . . Plus 56 All New BRAINIACS

Build your own tiny Genius Computers Scientific—Instructive Entertaining—Safe

Easy-to-use re-usable solderless parts — with com-plete plans for 'make-it-yourself' Brainiacs



yourself" Brainiacs

WHAT IS BRAINIAC? The complete kit you need to build your own tiny Electric Brain Computers. This is the only kit which includes plans and parts for all 33 Geniacs and 13 Tyriacs 100 small electric brain mealthings and toys which can think or display intelligent behavior. . . Including several semi-automatic computers. Each one works on I flashlight battery automatic you something new about electrical computers are manifested to the semi-automatic computers. Each one works on I flashlight battery easions you something new about electrical computing and Tracks you something new about electrical computing and electrical computing and the seasons. The semi-automatic properties of the semi-automatic properties of the semi-automatic properties. Brainiac is the result of 7 years development work with miniature brains, including Geniac, Tyniac, Tit-Tat-Toe Machines Installation of the semi-automatic properties of the semi-automatic properties. The semi-automatic properties of the semi-automatic properties of the semi-automatic properties. The semi-automatic properties of the semi-automatic properties of the semi-automatic properties. The semi-automatic properties of the semi-automatic properties of the semi-automatic properties of the semi-automatic properties. The semi-automatic properties of the semi-automatic properties of the semi-automatic properties of the semi-automatic properties. The semi-automatic properties of the semi-automatic propert Solising Machines: Over 20 intriguing puzzles—with fascinating variations, variations.

WHAT COMES WITH YOUR BRAINIAC! Brand new 100-page Brainiac Manual by E. C. Berkeley on the how-what-why of electric brains—showing how to make over 100 machines. It is not to be provided to the state of the state of

-----MAIL THIS COUPON ---

Berkeley Enterprises, Inc., Dept. P113 815 Washington St., Newtonville 60, Mass.

I WANT TO BUY BRAINIAC, THE BETTER BRAIN KIT on your MONEY BACK GUARANTEE OFFER. Please send me.....

a 25 WATT high fidelity Amplifier-Preamplifier Kit complete - on one chassis



Model 21K....for only \$5995

A top-quality integrated amplifier-preamplifier system on a single chassis in kit form, at an exceptionally low price. Only the most advanced high-fidelity circuitry and the finest available components are used in this superb new Tech-Master kit. Undistorted power output is guaranteed to be 25 watts at any frequency from 20-20,000 cps. Intermodulation distortion is less than 1% at rated power and below 0.25% at all ordinary listening levels. Equalizer has RIAA position, with exclusive Tech-Master calibrating feature on treble control for accurate compensation of AES, NAB, Orig. LP and 78 characteristics. Easy assembly. Dimensions: 141/4" wide x 9" deep x 51/4" high.

Model 21K. Net Price.....\$59.95

At your local hi-fi dealer, or write:

A Division of TECH-MASTER CORPORATION 75 Front St., Brooklyn 1, N. Y. session on 9620 and 15,080 kc. at 0500-0600 daily. (WC)

Formosa-The Voice of Free China, Taipei. is heard on 15,235 kc. at 0005-0030 in Eng., followed at 0030 in Cantonese. This broadcast has been noted so far as being on Tuesdays only. (EC)

BED67, Taipei, 15,345 kc., is heard with "The Little Dragon" at 0700-0730 in Eng. Pop records continue to 0805 but the broadcast is often jammed. (23, 59)

France—Paris is conducting a test pgm to South America at 1755-2100 with L. A. records and frequent anmts in French, Spanish and Portuguese on 9492, 9680, 11,845, and

DX Listener's Award

The Radio Society of Great Britain has announced a DX Listener's Century Award. This Certificate may be claimed by any person not holding an amateur radio transmitting license who submits evidence that he has received signals from amateur



radio stations located in at least 100 countries. The award cost is 7/- (\$1.00), and the rules governing the award are set out on page 124 of the September 1956 issue of the R.S.G.B. Bulletin. Further inquiries may be addressed to Mr. John Clarricoats, G6CL, R.S.G.B., New Ruskin House, Little Russell St., London, WC 1, England.

15,365 kc. They are asking for reports. (RB, NR, 10, 59, 104, 150)

French Equatorial Africa—R. Brazzaville has been found on 11,745 kc. from 1745 to 1755/close with Eng. pgm, anmts and ID in French. QRM was noted from Moscow on 11,740 kc. and Japan on 11,750 kc. When this channel is used, the 5970-kc. outlet is not heard, and vice-versa. (61)

Germany (East)—Radio DDR, Berlin, is heard daily on 9730 kc. at 1730-1800 in English. (289)

Haiti - Radio Commerce, Port-au-Prince, has changed from 9485 kc. to 9545 kc. for 4VC and is scheduled in Eng. on Sundays at 1700-1730. They also have Eng. on Tuesdays, Thursdays, and Fridays on 4VB, 5980 kc., at 2100-2115. (104, 226, 308)

India-Delhi on 15,105 kc. is being heard at

A special Pre-Publication Offer to readers of POPULAR ELECTRONICS

HiFi

Become a Charter Subscriber to America's newest.

most exciting magazine far high fidelity enthusiasts

This is your invitation to become a CHARTER SUBSCRIBER to *HiFi & Music Review*, the most important publishing project in the history of high fidelity!

Five years in the making, this new Ziff-Davis monthly brings you a completely fresh approach to the pleasure-filled world of hi-fi music and sound. For the first time, the vast, dynamic field of high fidelity music is showcased in one magazine — authoritatively, completely, enjoyably.

HiFi & Music Review will take you into its own test laboratory. In simple, down-to-earth language, you will learn what hi-fi equipment really is, how to recognize a truly hi-fi recording, how to select and place a system for the acoustics of your home. In short, you'll learn how to reproduce sound exactly as the recording artist intended it to be heard. Whether you're a beginner in hi-fi or an old hand . . . here at last is the magazine for you — specifically designed for your needs, wants and tastes!

A Great Parade of Classical and Jazz...
...Conductors, Composers, Performers

You'll tour the world of music. Composers and musicians, conductors and arrangers, classicists and jazz buffs discuss their works, their new plans. A panel of experts analyzes the best of the 200 recordings and tapes released each month. You will learn how to build a fine record collection, make your own tapes.

MONEY-BACK GUARANTEE
If, al any time, or for any reason, you are not satisfied with
HiFi & Music Review, we witt
immediately send you a 100%
refund on the unused part of
your subscription.

First Issue: January, 1958.

From jazz groups to string quartets... the New York Philharmonic to the big band of Kenton... the mood music of Gleason to the etudes of Chopin... Brubeck... Erroll Garner... Mantovani... Scarlatti... Satchmo... Beethoven... Stravinsky... stereo tape or 33½ rpm—whatever in the incredible world of music and sound interests you most—you're sure to find it in HiFi & Music Review.

8 Months for only \$2

Because we believe that you are the kind of person who will best appreciate a magazine of this scope and caliber—you are cordially invited to become a CHARTER SUBSCRIBER at the special rate of 8 months for only \$2. Upon publication, HiFi & Music Review will cost 35¢ a copy, but this special prepublication offer saves you more than 28% over single-copy costs...brings you 8 big issues at only 25¢ each.

HiFi & Music Review will be lavish . . . generously illustrated, printed on the finest glossy paper obtainable. Because of its costly production, it will be published in a limited "collector's item" edition.

If you subscribe right now, you will be certain to receive a first-edition copy of Volume I, Number I, and a handsome Charter Subscription Certificate, suitable for framing. Again, supplies of first-edition copies will be limited, so please fill out and mail the application below today.

Charter .	Subscri	ption Ap	plication
-----------	---------	----------	-----------

Hifi & Music Review, 64 East Lake Street, Chicago 1, III.
Please enter my Charter Subscription to HI FI & MUSIC
REVIEW to start with Vol. 1, No. 1, in January, 1958 at the special rate of 8 months for only \$2. Also send my Charter Subscription Certificate.

\Box	Poyment	Enclosed.

Bill me.

Sove us billing casts and we'll add an extra issue free-making 9 issues for only \$21

issue free-making 4 issues for only \$21

Address

City______Zone____State____

December, 1957

E127

BUILD THIS ORGAN



and save

2-manual Horseshoe



14 models...from 1 to 4 manuals

These magnificent electronic instruments look and sound like giant pipe organs! Exclusive features include independent ranks of tone generators...split vibrato...
dual expression pedals...plus many other features.

DO YOU OWN AN ORGAN?

add this set of genuine percussions or new elec-tronic stops, for wonderful new sound-effects.

ELECTRIC TOY-COUNTER->







FOR COMPLETE INFORMATION SEND \$1.00 . . .

for Catalog and Brochures which illustrate various "Build-It-Yourself Organs" and percussion Kits. Includes parts-lists, prices and additions, conversions and attachment to organs.

ELECTRONIC ORGAN ARTS, INC. Dept. 21 4878 Eagle Rock Blvd., Los Angeles 41. Calif.

Eliminate Battery Troubles with the all new BATTERY INSURANCE COMPUTER



The revolutionary new elecrevolutionary new elec-tronic discovery - the BAT-TERY INSURANCE COM-PUTER-eliminates forever the needless "dead" battery by quick charging or trickle charging your present automotive battery automatically. Your present battery will serve you indefinitely with the aid of this all new concept of maintaining an adequate charge — THE BATTERY INSURANCE COMPUTER!

Manually controlled model \$2.00
Computer controlled model \$3.00
Specify make and year of car—12 or 6 volt system

MacFarlane Industries, P. O. Box 33, Redondo Beach, Calif.

WAGIC RADIO WALKE TALKE

YOUR OWN POCKET SIZE RADIO STATION!
BROADCASTS TO ANN HOME OR CAR RADIO WITHOUT WIRES OR HOOK UPS! WE only 5 or, Size (19x25 xx
assative microbious, Frequency as to a size (19x25 xx
assative microbious, Frequency as to a size (19x25 xx
assative microbious, Frequency as to a size (19x25 xx
assative microbious, Frequency as the press. in switch fruits as the plastic case, with this Radio Talkie you CAN TALK
TO YOUR FRIENDS UP TO A BLOCK OK MORE
AWAYI Talk up to I mile or more between two automobits and the plastic case of the plastic case of the plastic case. Size of the plastic case of the p

get your NEW POWERFUL RADIO WALKIE TALKIE NOW, Available only from: WESTERN RADIO, Dept. REL-12, KEARNEY, NEBR.

1450-1645 in Eng. to Australia and New Zealand. This test pgm carries Oriental music and is dual to 11,710 and 17,860 kc. The 11,710-kc. outlet is better at times. (59, 101, 234)

Another Delhi outlet, 15,090 kc., is fair to good at 1445-1545 in Eng. to Europe and England with news, talks, and native Indian music. (61)

Indonesia-Those who have not received a verification from YDF6, Djakarta, 9710 kc.,

SHORT-WAVE ABBREVIATIONS

-Approximate frequency

anmt—Announcement BBC—British Broadcasting Corporation

English ID—Identity, identification IS—Interval signal

kc.-Kilocycles

kw.-Kilowatts

L.A.—Latin America N.A.—North America

-Program

pgm.—Program ORM—Station interference

QRN-Atmospheric interference .

-Radio s/off-Sign-off

s/on—Sign-on

-Transmission from station xmsn-

xmtr-Transmitter used by station

can try a second report after nine months. The reply to that is averaging about two weeks. YDF6 can be tuned at 0600 to Australia and at 0930 to the U.S.A. with news at 0945. (286)

Iran-Radio Teheran, 9680 kc., has Eng. at 1500-1530 (news at 1500), dual to 15,100 kc. The 1400 xmsn is in Turkish, Russian, and Arabic. (286)

A late report indicates that the 15,100-kc. xmtr has moved to 17,700 kc. and is being noted at 1330-1530. (CH)

Italy—Rome can be heard on 9575 and 6010 kc. at 2125-2145 to N.A. in Eng. with news and music, and on 15,400 and 11,905 kc. at 1915-1935 in Eng. to N.A. and at 1935-1955 in French to Canada. (CH, 61, 298)

Jamaica-Voice of Jamaica, Kingston, has been found on 17,493 kc. at 1645-1700. They verified by airmail in eight days. (226)

Japan - Radio Japan has changed from 17,825 kc. to 17,855 kc. and is being well heard generally to Eastern N.A. at 1800-1900. The parallel channel, 15,325 kc., is not heard in many areas. (26, 59, 226, 240)

Jordan—Hashemite Radio, Ramallah, has

Eng. on 6060 kc. at 0630-0700 daily. (WC)

Kenva-R. Mombasa, ZHW6, Kisumu, has changed from 4923 kc. to 4965 kc. It was also noted, apparently testing, on 4985 kc. (MW)

Lebanon-Beirut has been noted on 8007 kc. from 1610 with instrumentals, and from 1647 with Arabic music. (166)

Liberia-According to a verification, ELWA. Monrovia, transmits as follows: to Ghana and French West Africa at 0145-0415 and 1445-1645 daily and at 0215-0545 and 1445-1815 Sundays only on 4835 kc.; to N.A. at 2000-2130 on 9650 and 21,535 kc. European listeners can also try for ELWA on 710 kc. at 0145-0415 and 1315-1645 daily, and at 0215-0545 and 1145-1815 Sundays only. Another

xmsn is reported on 15,200 and 21,535 kc. at 1815-1945. (AF, SF, RM, JW, MW, 176)

Malaya - The BBC Far Eastern Station, Singapore, is being heard well on 21,655 kc. from 1100 to 1150/close, relaying programs from BBC, London. It operates dual to 17,890, 15,310, and 9690 kc. The schedule is 0915-1150. (61)

Monaco-3AM3, 6035 kc., and 3AM4, 7140 kc., Monte Carlo, are excellent at 0030 s/on but fade by 0330. All programs during this time are in French. These stations are also noted with religious programs in Eng. on Mondays, Wednesdays, and Thursdays at 1705-1735. (104, 289)

Netherlands-Hilversum has changed frequency and is now using 6025 kc. rather than the 19-meter outlets. The daily pgm to N.A. begins at 2130, lasts about 40 minutes. (298)

Netherland New Guinea — Radio Omroep Nieuw Guinea, Biak (formerly Hollandia) is

RADIO CLUBS

There are several radio clubs and organizations to which you may wish to belong. Here is

a brief resume of the larger clubs.

Newark News Radio Club (NNRC)-The NNRC issues a monthly bulletin covering the broadcast, ham, FM, TV, short-wave broadcast and short-wave commercial bands. A year's membership is \$4.00, and a sample bulletin and application blank may be had by writing to NNRC, 215 Market St., Newark I, N. J.

Universal Radio DX Club (URDXC)—The dues of \$3.00 covers membership and a total of 19 bulletins yearly which cover the short-wave broadcast and ham bands. Complete details are available from URDXC, 21446 Birch St., Hayward, Calif.

International Shortwave Club (ISWC)-This club issues a monthly bulletin covering the short-wave broadcast and ham bands. Complete details on membership requirements and dues can be obtained from ISWC, 100, Adams Gardens Estates, London, SE 16, England.

DX-Club-As mentioned in the September column, a new club, mainly for ham band DX'ers, has come into being. Dues are \$2.00 (\$3.50 to foreign countries except Canada and Mexico). They have recently issued their first bulletin and it contains 41/2 pages of interesting items for ham DX'ers. Complete information is available from Allen Kelly, President, Route 3, Box 354-A, DeRidder, La.

heard daily at 0400-0730 on 7190 kc. in Dutch. (WC, 275)

Nicaragua-A station that is off the regular s.w. bands is Radio Atlantico, Bluefields, on 7753 kc. This all-Spanish station is usually heavily QRM'ed by c.w. stations of the various services but the ID is easily read. It is heard from 2200 to 2300 s/off. (286)

Portugal - Lisbon is widely reported and can be funed as follows: on 9636 kc. at 2240-2300 s/off to N.A.; on 17,895 kc. in Portuguese at 1215-1300 with news at 1230; on 21,495 and 17,880 kc. in Eng. at 0815-0915 with news, talks, and classical music; on 15,100 kc. in Portuguese at 2000-2300 and on 11,840 kc. at 2115-2300. (CB, 59, 61, 104, 210)

Reunion—St. Denis, 7170 kc., 100 watts, is

tape recordists...

get this

BONUS GIFT

when you buy Soundcraft Tape



"SOUNDS OF CHRISTMAS"

"Adeste Fideles"—"Silent Night"—"Rudolph the Red-Nosed Reindeer"— and others

A high fidelity tape recording featuring The Street Singer Caroleers - full orchestra and chorus.

The spirit of Christmas captured in sound! - the bestloved of traditional Christmas melodies ... joyous ... nostalgic ... reverent ... as much a part of the holiday season as decorations on the tree!

A collector's item . . . not for sale at any price . . . this 15-minute high fidelity recarding is yours FREE, except for postage and handling, when you buy any 7" reel of Soundcraft Tape. See your Soundcraft dealer now, or write us for his name . . . he'll tell you how you can get "SOUNDS OF CHRISTMAS" recorded on your tape. Not only the "Sounds of CHRIST-MAS" but the sounds of all the year sound better on Soundcraft Tape!


10 East 52nd Street, New York 22 West Coast: 338 N. LaBrea, L. A. 36, Calif.





131

R-18





Brand new. Complete with tripod, gunstock, goggles, remote control, carrying case and official instruction manual.

Code speed 10 words per minute. Range up to 5 miles. White or infrared beam, Fixed or portable operation.

10-DAY MONEY BACK GUARANTEE NO LICENSE REQUIRED

SIG SUPPLY

Box 118, Bergen Sta., Jersey City 4, N. J.

Can you think faster than this Machine?



GENIAC set up to do a problem in check valve research

GENIAC set up to do a problem in check valve research Be careful before you answer. GENIAC the first electrical brain construction kit is equipped to play tic-tac-toe, cipher and encipher codes, convert from binary to decimal, reason (in syllogisms) as well as add, subtract, multiply and divide. Specific problems in a variety of fields—actuarial, policy claim settlement, physics, etc.—can be set up and solved with the components. Connections are solderless and are completely explained with templates in the manual. This covers 33 circuits and shows how new ones can be designed. You will find building and using GENIACS a wonderful experience; one kit user wrote us: "this kit has opened up a new world of thinking to me." You actually see how commuting, problem solving, and game play (Tic-tac-toe, nim, etc.) can be analyzed with Boolean Algebra and the algebraic solutions transformed directly into circuit diagrams. You create from over 100 specially designed and manufactured components a machine that solves problems faster than you can express them.

- - - MAIL THIS COUPON --SCIENCE KITS, Bept. PE-127E, Oliver Garfield Company 126 Lexington Avenue, New York 16, N. Y.

Please send me: 1 GENIAC Electrical Brain Construction Kit and Manual.

\$19.95 (East of Mississippi)

\$20.95 (Elsewhere in United States)

\$21.95 (Outside the United States)

Returnable in seven days for full refund if not satisfied,

being noted from 2315 with all programs in French. The 40-meter amateur stations provide much QRM. (286)

Saudi-Arabia — Jidda is being tuned on 11,850 kc. at 0600-0620. It is also scheduled, but inaudible, at 1200-1300 on 6100 kc. (11)

Sierra Leone-Freetown Calling has been heard on 3316 kc. at 0145 s/on. Eng. news is presented first; then the broadcast continues in native language. The signature tune is played on a native instrument. They verify by letter. (FW)

South Vietnam-Radio Saigon, 7290 kc., is heard well at 0830-0900 with native music and Vietnamese and French language. This

SHORT-WAVE CONTRIBUTORS

Cleveland Billey (CB), Mahaica, E.C.D., Britis Guiana
Robert Brock, Jr. (RB). Nashville. Tenn.
Tom Buckley (TB). Snyder, N. Y.
Esther Cottingham (EC), Redwood City, Calif.
Glenn Cuthrell (GC). Maxton. N. C.
Warren Chamberlin (WC). Riverside. Calif.
Arno Feliner (AF), New Braunfels, Texas
Doug Ferris (DF). Bakersfield. Calif.
Steve Foisey (SF), Keene, N. H.
Clayton Hallmark (CH), Shelby, Ohio
Joseph Merritt (IM), Atlanta, Ga.
Richard Miller (RM), Englewood, N. J.
Nathan Reiss (NR). New York, N. Y.
Steve Tobe (ST). Niagara-On-The-Lake. Ont.
Frank Weaver (FW), Grosse Point, Mich.
James Wade (JW). Saint John, N. B.
Michael Ward (MW). Chappaqua, N. Y.
Martin Potter (10), London, Ont.
Chuck Maxant (11). Baldwin, N. Y.
Peter Risse (23), Atlanta, Ga.
Floyd Backus (26), Richmond, Va.
Ross Brownell (39). Vancouver, B. C.
Grady Ferguson (39). Charlotte, N. C.
John Beaver (61), Canon City, Colo.
Bill Hutchinson (76). Baltimore, Md.
Bernard Brown (101), Derby, England
Ed Kowalski (104). San Diego, Calif.
Camilo Castillo (150), Panama, Rep. of Panama
George Cox (166). New Castle. Del.
Eugene Simpson (176). Arlington, Mass.
Andre Myron (210), Valleyford, Wash.
William McK. Bing (226). New Orleans, La.
Jack P. Hughes (2331), Montreal, Que.
Bill Roemer (240), Bowling Green, Ky.
James Carlile (275). Columbus, Ga.
Don Davenport (279). Monroe, Wis.
Maurice Ashby (286), Wichita, Kans.
George Alfman (289), Norwich, Ohio
Robert Miller (208), Philadelphia, Pa.
John Buttolph (308), Skaneateles, N. Y. Cleveland Billey (CB), Mahaica, E.C.D., British

is a daily xmsn in the Home and Overseas Service. (61)

Spain - Radio Nacional Emissora (RNE), Madrid, has been found on 9590 kc. from 2225 with Spanish music. (59)

RNE has also been noted on the very low frequency of 2510A kc. from 2340 with the regular N.A. Service. Has anyone else heard it here? (275)

Radio Alerta, Valencia, 6950A kc., is noted at 1500-1600. Do not confuse this with the regular RNE stations. (11)

Spanish Guinea—Bata, Rio Muni, 7698 kc., was noted from 1650 with vocals in Spanish. It appears to be under-modulating. (166)
Sweden—Stockholm has moved from 15,240

kc. to 11,705 kc. to the Middle East, and from 17,840 kc. to 11,880 kc. to the Far East. (10)

Switzerland-Frequency and schedule changes of Radio Switzerland, Berne, are as follows: to the United Kingdom and Ireland at 1345-1530 on 9656 and 7210 kc.; to South-

BETTER SHORTWAVE RECEPTION

This all-new handbook by Wm. Orr, W6SAI covers the shortwave field for the SWL and radio ham. How to hunt DX! How to obtain verification cards! "Do-it-yourself" radio projects! How to buy a second-hand receiver! The best antennas for SW reception! How to align your receiver! DX tuning hints! Jampacked with data and information! Order now!

-To be released December, 1957. Order your advance copy now. Price, \$2.85. Send to:

RADIO PUBLICATIONS, INC., Dept. 12, Wilton, Conn.

ORDER BY MAIL AND SAVE!

ILLITA	0.73	20017	 . 413.70
16KP4	\$10.95	21 EP4	 .\$14.95
17BP4	\$10.95	21YP4	 . \$15.95
24CP4	(6 Mo.)		 .\$23.95
27NP4	(6 Ma)		\$39.95

Including old tube

ONE YEAR WARRANTY ONE QUALITY-ONE PRICE

We ship Tubes Anywhere. Write for List

PICTURE TUBE OUTLET

3032 Milwaukee Ave.

Chicago 18, Illinois

BIG MONEY FOR YOU THROUGH

V.S.I. ELECTRONICS & TV SCHOOL

AGE—NO BARRIER—FUTURE UNLIMITED—EQUIP-MENT—ALL THE LATEST—TECHNIQUES—THE BEST APPROVED FOR VETS—CORRESPONDENCE OR RESIDENCE

WRITE FOR YOUR CATALOG-NOW V.S.I. TELEVISION SCHOOL

4570 Firestone Blvd.

Dept. P.E.

South Gate, Calif.

ı

A BICYCLE LICENSE PLATE for style and quick identifica-tion is sure to please your child. Bears his name or nick-name (up to 8 letters). The plate is heavy steel in baked enamel colors. It can also be



attached to a tricycle or wag-on. \$1 postpaid, from Best Values, Dept. A-77, 403 Market St., Newark, N. J.

.

WANT A BETTER JOB: BECOME AN ELECTRONIC ENGINEER


ONLY 32 MONTHS TO EARN A BACHELOR OF SCIENCE DEGREE IN ELECTRONICS ENGINEERING uses enrollment limited to allow for individual instructions. artered by state of California. Nonprofit-nonsectarian, co-Class enro Chartered educational

APPROVED FOR VETS-ENROLL NOW! PACIFIC STATES UNIVERSITY

1516 S. WESTERN AVE Dept. M LOS ANGELES, CALIF.

> When Answering Advertisements

Please Be Sure To Mention POPULAR ELECTRONICS





Send for it!

SAVE on everything in electronics

EASY TERMS

WORLD'S LARGEST STOCKS

Here's everything in Electronics for Experimenters, Builders, Amateurs, Servicemen, Engineers and Hi-Fi Hobbvists:

- Amazina Bulle-Your-Own KNIGHT-KITS
- Hi-Fi Music Systems & Components
- Recorders & Phono Equipment
- TV Tubes, Antennas, Accessories
- Public Address Systems
- Amateur Station Equipment
- Latest Test Instruments
- Industrial Electronic Supplies

Parts, Tubes, Fransistors, Tools and Books

SAVE on everything in Electronics -get fast, dependable servicesend today for your FREE 1958 ALLIED Catalog.

Everything in Electronics From One Reliable Source

our 37th year



ALLIED RADIO

ALLIED RADIO CORP., Dept. 79-M7 100 N. Western Ave., Chicago 80, Ill.

☐ Rush FREE 1958 ALLIED 404-Page Catalog

Address

Zone___State_

CAPACITOR KIT

handles 90% of ceramic capacitor needs



The Sprague "Universal" Ceramic Capacitor Kit CK-4 contains 12 "Universal" Ceramic Capacitors...just four of these capacitors take the place of forty-two regular capacitors, with capacitance values from 400 uuF to .015 µF. Handy card tells how to connect leads to get capacitance you need. Only \$3.96 net. See your jobber or

send check or money order to SPRAGUE PROD-UCTS CO., 395 Marshall St., North Adams, Mass.

EASY TO LEARN CODE

Learn or increase speed with an InstructoRTaph—the Radio-Telestraph Code Teacher that takes anyone to master coite without further assistance. Available tapes from beginners alphabet to typical messages on all subjects. Speed range 5 to 40 WPM. Always ready—no QRM. Thousands have "acquired the code" with the instructoRTaph System. Wite today for convenient rental and purchase plans.

INSTRUCTOGRAPH COMPANY
4713-F Sheridan Road, Chicago 40, Illinois





LEARN TV REPAIR in one short week

Now, after 5 years research – a streamlined training aystem! Earn up to \$150 weekly, in just 7 days. No expensive training, equipment, or long study. Learn to service TV sets instead of building them! Most practical method yet-developed by leading scientists with cooperation of major TV mg.'s! Send for details and FREE SAMPLE LESSON. Use it on your set—repair it!—convince yourself! Write:
#EUTROINCE INDIRECTINE CO., Dept. 4-74C
1038 So. La Brea. Los Angeles 19. California



Hi-Fi Amplifier
Kit \$28.50

And they have the finest features and specs. Fully illustrated step-by-step 28-page manual makes assembly a snap! WRITE FOR FREE
CATALOGI

319 Church Street

QUALITY ELECTRONICS

Dept. P-12

New York 13, N. Y.

Train for best technical positions in a top-flight school. Specialize in missiles, computers, radar communications, industrial laboratory, mathematics, Major firms select our tradustes stech, reps., field engineers, specialists. Associate derive granted, 21 months' program. High school or equivalent required, Catalog.

nths' program. High school or equivalent required.

VALPARAISO TECHNICAL INSTITUTE

VALPARAISO, INDIANA DEPT. PE

Send for PATENT INFORMATION Book and
INVENTOR'S RECORD
without obligation

GUSTAVE MILLER 127-PE WARNER BUILDING WASHINGTON 4, D. C.

REGISTERED PATENT ATTORNEY

ASSOCIATE EXAMINER

Patent Attorney & Advisor S. NAVY DEPT. 1930-1947 PATENT LAWYER

east Asia and Japan at 0745-0930 on 15,305 and 21,605 kc.; to India and Pakistan at 0945-1130 on 11,865 and 21,605 kc.; to Portugal at 1545-1600 on 11,865 and 9665 kc.; to Spain at 1600-1730 on 11,865 and 9665 kc.; and to Africa at 0015-0200 on 21,520 kc. in German, French, and Italian. (61)

Uruquay-CXA71, Montevideo, is testing on 9515 kc. Tuesdays and Fridays at 1930-2130 with Eng. anmts and N.A. & L.A. pop music. This is apparently the forerunner of regular broadcasts to come later. Reports go to Radio Sarandi, Montevideo. (TB, DF, 59, 149, 240)

Vatican City-The Vatican Radio can be tuned in Eng. at 1000-1015 and 1315-1345 daily on 7280, 9645, 11,685, and 15,120 kc. and at 1100-1130 Tuesdays only on 11,685 and 21,515 kc. (ST)

Among the Novice Hams

(Continued from page 83)

power is delivered to the load constantly.

Thus, a direct current of a given voltage will do more work per unit of time than an alternating current of the same peak voltage—exactly 1.41 times as much. But don't jump to the conclusion that the power company is making a 30% profit by selling a.c. instead of d.c.

Alternating current is rated in terms of its effective value*—the amount of work it will do in comparison to a unit of direct current. Therefore, one volt (effective value) of sinusoidal alternating current actually has a peak value of 1.41 volts. The effective value and the peak value of d.c. are always equal.

Standard a.c. meters are calibrated to measure the effective values of alternating currents and voltages, rather than their peak values. Cathode-ray oscilloscopes show the peak values as well as the actual shape of the a.c. wave. Peak-reading vacuum-tube voltmeters also indicate the peak values.

Advantages of Each. The big advantage of alternating current over direct current for utility power is the ease with which it can be sent long distances from the generating plant to the consumer. It can be generated and distributed to strategically located substations at very high voltages-approaching a million volts in some installations. This means that every ampere of current represents thousands of kilowatts of power. As it is the amount of current to be carried that determines the size of wire that must be used in a transmission line, this high-voltage distribution permits carrying a maximum amount of power on a given size of conductor.

^{*} Also called the root-mean-square (r.m.s.) value after the mathematical method of computing the effective value.

At substations, the extremely high voltages are stepped down in huge transformers to a few thousand volts and transmitted to neighborhood "pole" transformers, where they are reduced to a safer 117 or 235 volts before the power is delivered to the individual customers. Such voltage division is possible because passing a.c. through a heavy-duty type transformer very slightly affects the amount of power available. It simply changes the ratio between the current and the voltage. Thus, when the voltage is stepped down, the current available is increased, and vice versa.

In contrast to a.c., once d.c. is generated at a given voltage, it is impossible to change that voltage with something as simple as a transformer. You can reduce both d.c. and a.c. by passing the current through a resistance, but this just wastes the unused power. To raise or lower d.c., you can use the current to drive another motor-generator (or dynamotor) to generate the desired new voltage. You can also convert it to a.c.-step it up or down to the desired value-and then convert it back to d.c.

Both systems are used to power mobile radio equipment from an automobile storage battery. In vibrator-type power supplies, for example, the vibrator, which is actually a vibrating switch, reverses the connections between the battery and the primary winding of the power transformer 100 to 200 times a second, thereby converting the d.c. from the battery to a.c. in the transformer, although not the sine wave a.c. shown in Fig. 1. This a.c. is then stepped up to the desired voltage in the transformer and reconverted to d.c. to power the radio.

The higher power requirements of mobile transmitters are often taken care of by dynamotors driven by the battery and delivering 400 to 1000 volts, d.c.

Radio Frequencies. All radio signals are alternating currents which differ from 60-cycle power in frequency and in the fact that they are generated electronically in vacuum-tube oscillators, built up by r.f. power amplifiers, and maybe modulated.

Amateur transmitters emit signals of frequencies between 1,800,000 cps and 148,-000,000 cps and higher. It is the rapidity with which they oscillate back and forth that makes them capable of being radiated into space from an antenna and of traveling great distances before being intercepted by a remote receiving antenna. (Just for the record, signals with frequencies as low as 10,000 cycles can be radiated, but it takes antennas several miles long



TRANSISIORS, COLOR TV AND SERVICING
CONNE'S great 7-volume set gives you all the answers to
servicing problems—quickly! For basic "know-how" that's
easy to understand, you'll find everything you want in Volumes 1 to 5 on over 5000 practical facts and data. Every
step is completely explained from fundamentals to installing, servicing and trouble-shooting all types of radio and TV
sets. So-up-to-date it covers COLOR TV, UHF and the latest
information on TRANSISTORS. All this plus Volume 6—
NEW Coyn TECHNICAL DICTIONARY with over 4000 definitions of the latest terms, symbols and abbreviations in
radio. TV slectronics and electricity. nitions of the latest terms, symbols radio-TV, electronics and electricity.

EXTRA! 900 PAGE TV CYCLOPEDIA INCLUDEDI

For speedy on-the-job use, you also get famous Coyne CYCLOPEDIA. Answers problems on servicing, alignment, installation, etc. in easy ABC order. Use this 7-volume TV-KADIO LIBRARY FREE for 7 days; get the Servicing Book FREE!

FREE!

New Supplements
With your set you
also get Coyne's annual FREE Supplement Service. Always
keeps you up-to-date
on latest radio and TV developments. Yo absolutely FREE, you act now!

Educational Book Publishing Division

ELECTRICAL SCHOOL 500 S. Paulina St., Dept. C7-PE Chicago 12, III.

SEND NO MONEY! Just mail coupon for 7-volume set on 7 days free trial. We'll include book of 150 TV-Radio Patterns and Diagrams. If you keep the set, pay \$2 in 7 days and \$2 per month until \$24.50 plus postage is paid. (Cash price, only \$22.95.) Or you can return the library at our expense in 7 days and owe nothing. YOU BE THE JUDGE. Either way, the book of TV-Radio Patterns is yours FREE to keep! Offer is limited. Act NOW!

Educational Book Publishing Division COVNE ELECTRICAL SCHOOL, Dept. C7-PE 500 S. Paulina St., Chicago 12, III. YES! Send 7-Volume "Applied Practical Radio-Television" for 7 days FREE TRIAL per your offer. Include TV-Radio Patterns & Diagram Book PREE.

City

Where Employed

O Check here if you want library sent C.O.D. You pay postman \$22.95 plus C.O.D. postage on delivery. 7-day money-back guarantee.

to do the job.) Also, tremendous amounts of power are required to span even moderate distances at such low frequencies, while low-power high-frequency transmitters are capable of sending a signal around the world under favorable conditions.

Frequency and Wavelength. Electrical waves travel through space with the speed of light—186,000 miles or 300,000,000 meters per second. Consequently, the distance that a radio wave will travel in the time it takes for it to go through a complete cycle is equal to the distance traveled divided by the number of cycles, or: wavelength in meters = 300,000,000/frequency in cycles. As radio frequencies are usually given in kilocycles (thousands of cycles) or megacycles (millions of cycles), the formula is often written: wavelength meters = 300,000/freq. or wavelength meters = 300,000/meq. Conversely, freq. cycles = 300,000,000,000/wavelength meters.

Substituting a few figures in the formulas reveals that a 3750-kc. signal has a wavelength of 80 meters, a 7000-kc. signal have a wavelength of 42.86 meters, and a 15-meter wave has a frequency of 20,000 kc.

This relationship between the frequency and the wavelength of a radio signal is of great practical importance in designing transmitting antennas, which must be of a certain length* for best results for a given frequency. Also, it is important that anyone planning to take an amateur examination be able to determine frequency when wavelength is given, and vice versa, because all classes of amateur examinations contain questions requiring knowledge of this kind.

News and Views

Dickie, KN4RJM, has made 11 contacts in eight states in his first six days on the air on the 40-meter Novice band. He is surprised at his good luck, because his antenna is only a 65' piece of wire 13' high with one end connected directly to his Heathkit DX-20 transmitter. Dickie plans to put up a new doublet, 22' high . . . Gary, WN6NLF, has kept his DX-20 transmitter and Hallicrafters S-38D receiver hot in his first month on the air. His record is 49 contacts in six states. He transmits on a folded dipole antenna and receives on a 10' vertical antenna, All work has been on the 40-meter Novice band Paul, KN1CZU, operates on the 80- and 40-meter Novice bands with a DX-20 transmitter and an old Hallicrafters Sky Champion receiver. He would like to know just how old the receiver is. In two weeks on the air,

* Usually an integral multiple of an electrical half-wavelength.





KESTER SOLDER COMPANY

4275 Wrightwood Avenue • Chicago 39, Illinois, U.S.A

RECEPTION

This all-new handbook by Wm. Orr, W6SAI covers the shortwave field for the SWL and radio ham. How to hunt DX! How to obtain verification cards! "Do-it-yourself" radio projects! How to buy a second-hand receiver! The best antennas for SW reception! How to align your receiver! DX tuning hints! Jampacked with data and information! Order now!

—To be released December, 1957. Order your advance copy now. Price, \$2.85. Send to:


RADIO PUBLICATIONS, INC., Dept. 12, Wilton, Conn.

Paul has worked seven states, five confirmed. Bill, KN2UNQ/K2UNQ, ran out of time on his Novice license but has now received his Technician license and is about ready to try again for his General. His Novice record was 45 states worked, 34 confirmed, and five foreign countries. His transmitter is a WRL Globe Chief-90, running 75 watts, feeding offcenter-fed antenna, and his receiver is an S-38D ... Tom, WN3LHE, runs his "Sandwich Box" transmitter described in the March, 1956, issue of POPULAR ELECTRONICS from the accessory socket on the back of his Heathkit AR-3 receiver. Running about three watts of power into a 40-meter dipole antenna on 7152 kc., this combination has worked 13 states in one week of operation. His best report was RST599 from Florida. . . AI, KN9IDZ, likes to operate around 4:30 a.m.! It must be a good hour, because he has worked 22 states in less than a month of operating time. He transmits on a Heathkit DX-35 running 65 watts and feeding a 40-meter dipole antenna, and he receives on an S-38D.

John, KNØJLR, operates on 80 meters only with his DX-35. But he has made over 300 contacts in 27 states, Canada, and Costa Rica in four months on the air. Receiving is taken care of by a National NC-100A and a Heathkit AR-3 with a QF-1 Q-Multiplier. John offers to schedule anyone needing an Iowa contact, with a QSL card guaranteed, and will help anyone obtain his Novice license. ... Don, K5BJN, has had his Conditional license for two-and-one-half months. Adding his Novice score to his new stuff worked makes him WAS (Worked All States), most of Canada, Philippines (DU7), Japan (KA2), Costa Rica (TI2), Hawaii (KH6), New Zealand (ZL) and others for 45 DX contacts. He uses a Johnson Viking II transmitter, a 136' Windom antenna, and a National NC-57 receiver. Don operates mostly on 40 and 20 meters now, but he does get on 80 and 15 at times. He will schedule anyone needing an Arkansas contact. . . . John, KN4MOL, a Novice since February, is waiting for his General Class license to come through. He has made over 200 contacts in 26 states, all confirmed, as well as England, Scotland, and Puerto Rico, although he has not received QSL's (confirmations) of these foreign contacts. KN4MOL uses a DX-35 transmitter, a Na-



Jim, KN1DCK, Fort Devens, Mass., with his Hallicrafters S85 receiver and Heath DX-35 transmitter.



AUDAX TONEARM KIT

A screwdriver . . . 15 minutes of your time . . . and the fabulous Audax tonearm kit — that's all you need to own your own compass-pivot Audax Professional Tonearm at a big saving! You'll find accurate assembly of this exclusive kit a very simple affair — with assurance that the final result will be as fine as factbry-assembled units! Use any cartridge with your Audax arm. Thrill to the wonderful new difference it makes in your high fidelity system — a difference that confirms your wise choice in owning one of the finest tonearms ever made!

At your dealer { 12" Tonearm Kit \$14.55 16" Tonearm Kit \$17.55

BEST RECORD PROTECTION INSURANCE -



Audax "Micro-poise",...the gram weight scale with "prescription" accuracy! \$3.95

AUDAX • Div. of Rek-O-Kut Co., Inc.
Dept. PE 38-19 108 St., Corona 68, N. Y.

December, 1957

LEARN

RADAR MICROWAVES TRANSMITTERS

RADIO CODE

Phila. Wireless Technical Institute 1533 Pine St. Philadelphia 2, Penna.

A Non-Profit Corp. Founded in 1908

Write for free catalog "P"

AMAZING NEW "TI-NEE" RADIO



"TI-NEE" RADIO IS GUARANTEED TO WORK FOR YOUR LIFETIME! USES NO TUBES, BATTERIES ON ELECTRICAL PLUG-INS. Never runs down! SMALLER CEIVES LOCAL, RABIO STATIONS MOST ANYTIME. ANYWHERE WITH-OUT EXTRA ANTENNA. Uses semi-conductor crystal diode—Hi-Q Tuner-Beautiful black gold, plastic cabinet. Gbill, ck, no) and pay postman \$4.99 (bill, ck, no) and pay postman \$4.99 (co) or post-

SEND ONLY \$2.00 (bill, ck, mo) and pay postman \$4.99 (bill, ck, mo) paid bill, ck, mo) paid bi

Learn how to protect your invention. Specially prepared "Patent Guide" containing detailed information concerning Specially prepared patent protection and procedure with "Record of Invention" form will be forwarded to you upon request-without obligation.

CLARENCE A. O'BRIEN & HARVEY JACOBSON Registered Patent Attorneys

District National Bldg. 79·K

Washington 5, D. C.



GERMAN

6-SHOT

Blank Cartridges

No Parm'l Required

Fully Automatic
Self ejecting cills. Filing spring adjustable! Precision made by the Finest West
German Guismiths—Wonderful for sporting events, theatrical performances, to
self-ective the self-ective control of the self-ect



BEST VALUES COMPANY, Dept. G25, 403 Market St., Newark, N. J.

TRANSISTORS

- 2 for \$1.00 • Save dollars on experimenting by using qual-ity surplus p-n-p audio transistors.
- Receive our regular customer bargain flyer by mailing your get-acquainted order today.

THE RESEARCHER
P. O. Box 175
DEPT. P

N. DAYTON ST
DAYTON 4, N. DAYTON STATION DAYTON 4, OHIO tional NC-98 receiver, and a 120' end-fed antenna.

Bob, KN4PEM, made only five contacts in his first two months on the air. His antenna was a 40-meter doublet fed with microphone cable in place of coaxial cable. Then, with the aid of Larry, K4LTM, he replaced the cable with RG-59/U coaxial cable. In the first week after the change, he made over 30 contacts in 15 states. His best DX is California. Bob uses an AR-3 receiver and a WRL Globe Chief transmitter. He also offers to help others become hams. . . . Richard. WN6LZZ, uses a Johnson Adventurer transmitter and a Hallicrafters S-20R receiver with a preselector (external r.f. amplifier)

New Style Call Letters

The Federal Communications Commission is running out of amateur call letters! By the end of 1957, it expects to exhaust its present supply of call letters with the single-letter W and K prefixes in the second and sixth call areas. A final decision as to what to do about this situation has not yet been made; however, according to Miss Mary Jane Morris, Secretary of the FCC, new amateur stations and stations moving into the critical areas will probably be assigned a two-letter prefix from the group WA-WZ. So don't be surprised if you soon hear WA2's and WA6's.

As of June 30, 1957, there were 160,000 amateur stations and 155,850 amateur operators authorized in the United States and its possessions. These figures do not include Novices. In the year ending June 30, the number of amateur licenses issued as a result of examinations for new or higher class licenses were: Extra-180; General-7100; Conditional-4000; Technician-6200; Novice-17,500.

added to it. In about six weeks on the air, he has worked 21 states—17 confirmed— Puerto Rico (KP4) and Hawaii (KP6). Bob, KN4RIV, runs 70 watts to a Globe Chief transmitter feeding a 40-meter doublet about 31' high. He receives with an S-38D receiver. In his first week, Bob worked five states.

Contributors to News and Views: Dickie

Loffin, KN4RJM (15), 404 Dakota St., Piedmont, Ala.; Gary Andersen, WN6NLF (15), 936 Anza Drive, Pedro Valley, Calif.; Paul Messinger, KN1CZU, Pleasant St., Groton, Mass.; Bill Dryden, KN2UNQ (15), 2231 Brewerton Rd., Syracuse, N. Y.; Tom Wright. WN3LHE, 7415 Tilden St., Landover Hills, Md.; Albert R. Karel, KN9IDZ, 127 Eastern Ave., Clarendon Hills, Ill.; John Stewart, KNØJLR, 890 17th Ave., Marion, Iowa; Don. K5BJN, Basin Park Hotel, Eureka Springs, Ark.; John Paul Francis, KN4MOL, RM3 USN, 2508 Ellsmere Ave., Norfolk, Va.; Robert W. Smith, KN4PEM (15), 1605 Atlanta Ave., Portsmouth, Va.; Richard McDonnell, WN6LZZ, 7436 Amestoy, Van Nuys, Calif.; Bob Webb, KN4RIV, 1104 East Dakota St., Pensacola, Fla. Have a Merry Christmas. 73,

Herb, W9EGQ

Order Christmas Gifts from OLSON Now Golden Gate Eight 8"

HI-FI SPEAKER



with "WHIZZER" sound disperser

\$ 295 Each 2 for \$10.00 Stock No. 5-291

Hi frequency whizzer cone for better dispersion of highs. Has transformer mounting bracket. Re-sponse 40-12,000 cps. V.C. 8 ohms.

Philmore "Selective" Germanium DIODE

RADIO KIT



Has improvements such as variable capacity tuning and a high Q coil tapped at critical point for connection to xtal. Complete with headphone & instructions.

Portable Transistor RADIO KIT with Loudspeaker



KB-38

Bulld a radio that provides loud-Bulld a radio that provides loud-speaker reception over entire band. Diode type detector plus dual transistor audio stages. Built-in high-Q loop antenna and larke PM speaker. Over all size: 7½ x 5 x 1½". Full instruc-tions included. Less battery.

9 Volt Battery-Stock No. BA-37....Ea. 77C

Transistor Battery



RADIO KIT

- Complete with Headphone
- No soldering required

Germanium diode crystal detector, transistor audio stare. Uses 1/2, voit penilia celi. High ethiciency coil and variable condenser assures sharp tuning. With headphone & detailed instructions. Plastic case, size: 53% x 33%".

Bone Conduction PILLOW SPEAKER



Stock No. \$-282 \$307

Produces no sound wave, but by-passes outer ear, conduct-ing sound directly to inner ear by bone conduction. Imp. 3.2-4 ohms. Complete with instructions, plug and jack assembly.

ORDER SHIPPED SAME DAY Received!

CHRISTMAS CATALOG

COLUMBIA 12" LP 3 for \$198 HIGH FIDELITY RECORDS Brand New-Full Color Jackets NEVER BEFORE AT THIS PRICE!

Stock No.

Semper Fidelis—John Philip Sousa Marches. RP-54
Teen Age Dance Party—Dan Terry Orch. RP-55
Dance Date with Dick Jurgens. RP-57
Peggy Lee Sings with Benny Goodman. RP-58
Bijou-Woocy Herman Orch. RP-63
Sijou-Woocy Herman Orch. RP-63
Sijou-Woocy Herman Orch. RP-63
Sijou-Woocy Herman Orch. RP-63
Sijou-Woocy Herman Orch. RP-64
Sijou-Woocy Herman Orch. RP-65
Bijou-Woocy Herman Orch. RP-68
Bijou-Woocy Herman Orch. RP-86
Square Dance—Pokeberry Promenaders. RP-88
Bob Wills Special—Texas Favorites. RP-88
Music of George Gershwin—Sung by 9 top vocalists. RP-102

Bargains!

HI-FI RADIOS SPEAKERS MICROPHONES TEST EQUIP. TOOLS TUBES AMPLIFIERS

AND 1,000's



OF OTHER ITEMS!

New Wilcox-Gay Brand New Models

- Push-button Keyboard Record Level Indicator
- Fast Rewind Records 2 Hours

Records 2 Hours
Dual channel. Records at 71½ IPS. Takes up to 7 Stock No. AM-28
reeis. 4 tube amplifier and built-in Alnico 5 speaker. Radio-TV-Phono Jack and external speaker Jack. Erases previous recording automatically when recording. Can be used as PA system with external speaker. With 3" reel of tape and 5" empty real. microphone. cable and plug. Case with removable cover, 14 x 12 x 8".

TAPE RECORDERS Reg. \$99.95



Hwww! Order Yours TODAYI



New 1958 Monarch 4-Speed Automatic



HI-FI RECORD 3583 PLAYER

Built-in high gain amplifier and speaker. Plays all speeds and intermixes 7—10—12" records. Automatic shut-off. Dual crystal turnover cartridge. Portable 2-tone carrying case

45 RPM Spindle for above-Stock No. RP-7 \$2.37

AMPLIFIER

095

Reg. \$49.95

OLSON BARGAIN STORES IN

CHICAGO—623 W. Randolph St. CHICAGO—123 N. Western Ave. CLEVELAND-2020 Euclid Ave. PITTSBURGH—5918 Penn Ave. MILWAUKEE—423 W. Michigan BUFFALO-711 Main Street

How To Order From OLSON

Mail your order to 1257-P S. Forge St., Akron 8, Ohio. Send remittance with order (add for postage 5c for each dollars worth ordered—10c for each dollars worth if you are more than 1000 miles away). OLSON REFUNDS EVERY CENT NOT USED. Or—send no money—we'll ship C.O.D. and you pay mail or expressman for merchandise and postage, ALL MER-CHANDISE 100% GUARANTEED. PLEASE—MINIMUM ORDER \$5.00. \$5.00.

"Symphony" Deluxe 10 Watt High Fidelity

- Output—10 Watts—Peak 15 Watts
- Response-20-20,000 cps
- Inputs for Radio, Tape, Phono
- Output 4, 8, 16 ohms

Built-in preamp for magnetic cartridge & equalization,



Save \$20.00

Stock No. AM-54

1257-P S. FORGE ST. AKRON 8, OHIO

Shrinks Hemorrhoids New Way Without Surgery

Science Finds Healing Substance That Relieves Pain-Shrinks Hemorrhoids

For the first time science has found a new healing substance with the astonishing ability to shrink hemorrhoids and to relieve pain-without surgery.

In case after case, while gently relieving pain, actual reduction (shrinkage) took place.

Most amazing of all-results were so thorough that sufferers made astonishing statements like "Piles have ceased to be a problem!"

The secret is a new healing substance (Bio-Dyne*)—discovery of a world-famous research institute.

This substance is now available in suppository or ointment form under the name Preparation H.* Ask for it at all drug counters—money back guarantee.
*Reg. U.S. Pat. Office

SENDS-RECEIVES UP TO 10 MILES AS SHOWN

With built-in antenna or hundreds of miles with outside antenna! Works of and 40 meter (Novlee) annateur radio-bands—also Aircraft and oversees breast 3 to 8 mol. PORTABLE SELF-CONTAINED POWERED WITH ST DARD PORTABLE RADIO BATTERIES, NO AC PLUG-INS NEED DARD PORTABLE RADIO BATTERIES. NO AC PUIGTINS NEEDED
Take it with you everywhere you go—on trips vaantions, camping—Keep in
ties thome. Irienda. Has 5 watt crystal controlled transmitter—Sensitive Resentative Receiver, Sensitives witch. W.L.
SINDLIFED—PRACTICAL—Full information given
on quick easy to set license.

SEND ONLY \$3.00 \$11.96.00 postage on arrival or send \$14.95 for postpasid delivery. Complete kit includes all parts, tube, coils, plastoid cabinet, casy instructions. (Set of batteries \$2.95; erystal \$1.95. COMPLETELY WIRED AND TESTED POSTPAID \$19.95. A resular \$4.95 value—Order now before price foces up. GUAR-ANTED—AVAILABLE ONLY FROM:

DEPT. BNE-12 KEARNEY, NEBR

Complete Instructions. Made Easy with 45 or 78 RPM Record.

7 INCH 45 RPM ... SEND \$1.25 12 INCH 78 RPM ... SEND \$2.25 Prices Include Postage and Handling

SENDING · RECEIVING · SPEED

UNCLE SAM RECORDings . Dept. D12 59 East Van Buren Street Chicago 5, Illinois

Sold by leading hobby shops, radio-electronic dealers, hi-fi record shops, chain and department stores everywhere. Dealer, Jobber, and Mail Order Firms inquiries invited.



WESTERN RADIO

WORLD'S LOWEST PRICED

ADDING MACHINE

COUNTS UP TO 999,999,999
IDEAL FOR BUSINESS AND PERSONAL USE-GUARANTEED ACCURATE.
Not a toy. Operates with only a finevides. Counts up to one billion. Pays
for itself over and over. Ideal Gift-for
Business. Income Tax and School use.
MONEY BACK GUARANTEE. Seal
MONEY BACK

P.O. Box 126, Dept. Ez-57, Huntingdon Valley, Penna.

LEARN CODE THE E-Z WAY

. E-Z CODE Jr. uses electric pencil and printed-wiring. Draw electric pencil down lettered slot and buzzer sounds dots and dashes. Operates on single flashlight battery. At your local radio parts distributor. Write for free code booklet and name of your nearest store.



AEROVOX CORP., New Bedford, Mass.

·····INDEX· TO VOLUME 7 ·July-Dec., 1957····

AMATEUR RADIO AND SWL

Antenna Tuner, Soup Up Your Dx with	
(Doherty)	63 Nov.
Code Practice Set, Subminiature (Louis)	59 Aug.
Double Your Heathkit AT1 Output (Brier)	55 July
Mark That Frequency (Pollack)	67 Dec.
Modulating Your Heathkit Transmitter (Stan-	
ley)	53 Aug.
Spot Frequency Injector (Harvey)	88 Sept.
Voices of the World, Listen to (West)	

BOOK REVIEWS

Additional 1957 Television Servicing Informa-		
tion (Beitman)	40	Oct.
All About FM Antennae and Their Installa-		
tion (Carini)	98	Nov.
Audio Amplifiers and Associated Equipment		
(Sams)	98	Nov.
Basic Mathematics for Radio and Electronics		
(Colebrook & Head)	96	Nov.
Electrical Production of Music (Douglas)	28	July
Electricity and Electronics—Basic (Steinberg &		
Ford)	40.	Oct.
Energy (Lodge)	32	Aug.
L-C Oscillators (Schure)	28	July
Most-Often-Needed 1957 Radio Diagrams and		
Servicing Information (Beitman)	32	Aug.
Novice and Technician Handbook (Orr &		
Stoner)		July
Pin.Point TV Troubles in 10 Minutes (Coyne).	32	July
Practical Radio and Electronics Course (Beit-		
man)		Aug.
Resonant Circuits (Schure)		July
TV Antennas (Schwartz)	-	Nov.
TV Consultant (Cisin)		Nov.
TV Tube Locator, Vol. 2 (Cisin)	96	Nov.

CONSTRUCTION PROJECTS

(See also AMATEUR RADIO AND SWL, HI-FI AND AUDIO, PHOTOGRAPHY, TELEVISION TEST EQUIPMENT, TRANSISTORS, WORKSHOP)

Bells, Electronic Christmas (Ford)	45 Dec.
Booster for Your AM Radio (Rogers)	45 Aug.
"Challenger"—Electronic Game/Computer	
(Pollack)	83 Sept.
"Comparator," Sensitive (Chapel)	47 July
Dry Cell Rejuvenator, Miniature (Tooker)	91 Aug.
Etched Circuit Receiver (Smith)	79 Aug.
Frost Sentinel (Pollack)	53 Sept.
Geiger Gun (Borzner)	65 July
Junk Box BC Special (Wilson)	49 July
Model Spaceship (Garner)	35 Aug.
Plastic Cutter, Hot Wire (Pollack)	79 July
Radio-Intercom Conversion, Their Master's	
Voice (Winklepleck)	71 Nov.
Stroboscope Freezes Motion, "Varistrobe"	
(Pollack)	51 July
Vibrato, Build Your Own (Tooker)	41 Dec.

DEPARTMENTS

82 July, 82 Aug., 78 Sept., 89 Oct., 81 Nov.,	77 Dec.
Carl & Jerry (Frye)	
10 July, 10 Aug., 8 Sept., 8 Oct., 8 Nov.,	8 Dec.
Kit Builder's Korner	
Letters from Our Readers	
22 July, 24 Aug., 22 Sept., 20 Oct., 24 Nov.,	20 Dec.
Out of Tune	
Sound Impressions	96 Sept.

Always say you saw it in-POPULAR ELECTRONICS

After Class

Tips and Techniques	
102 July, 28 Aug., 30 Sept., 32 Oct., 88 Nov.,	36 Dec.
Tools and Gadgets99	
July, 106 Aug., 25 Sept., 44 Oct., 100 Nov., Transistor Topics (Garner)	98 Dec.
97 July, 88 Aug., 91 Sept., 96 Oct., 74 Nov., Transmitting Tower—Among the Novice Hams	52 Dec.
(Brier)	
76 July, 85 Aug., 93 Sept., 107 Oct., 85 Nov., Tuning the Short-Wave Bands—Short-Wave	83 Dec.
Report (Bennett)	
101 July, 78 Aug., 58 Sept., 84 Oct., 76 Nov.,	

FEATURE ARTICLES

Airborne Electronics "Andrea Dorla," Will There Be Another	44 Aug.
(Bienstock)	47 Oct.
Buzz, Do You Have a (Rocke)	63 Dec.
Crossword Puzzle (Branch)	
69 Aug., 82 Sept., 112 Oct., 84 Nov.,	56 Dec.
CSSB, Spreading the Stations with (James)	52 Nov.
Diathermy, What You Should Know About	
(Pollack & Fantel)	35 July
Dig That Crazy Ribbon (Anderson)	43 July
Eating, New Era in	39 Aug.
Fluorescent Lamp Interference, Quieting (Co.	
riell)	71 Dec.
Germans Have a Way with It	48 Aug.
Getting the Message Over—Fast!	54 Oct.
Hearing Ald, Stereo Hi-Fi	38 Aug.
Making Landings Easier	83 Oct.
Measurement, Fine Art of	48 Dec.
Mechanical Brain, How to Give Orders to	
(Kondo)	51 Oct.
Pigantics	39 July
Printed Circuits Come of Age (Lytel)	49 Dec.
Radio Keeps You in Touch (Sands & Bien-	
stock)	41 Sept.
Tracking Missiles, Air Force at Sea	74 Sept.
"Voice" for Mayflower II	52 Sept.
Weatherman, Push-Button (Fantel)	46 Sept.
What's New in Europe?	61 Dec.

HI-FI AND AUDIO

HI-FI AND AUDIO		
Amplitier, Building a "Spare" (Grant) Battle, Double-Barrel		Aug.
Barbership Quartet, You Too Can Be a	29	Sept.
(Zuckerman) Crossover, Build Your Own, with Brilliance	99	Oct.
(McCormick)	65	Nov.
Damp Before Your Ears (Feldman)		July
Equalizer, Building a Hum-Free (Feldman)		Sept.
		Oct.
Fourth Speed (Eisenberg)		Aug.
Hi-Fi Cabinets = Beauty + Utility		July
"Hi-Five," Building the (Weems)		Sept.
Junior-Fi for the Small Fry (Smith)		Oct.
Keep It Where It Belongs (Diers)	81	Sept.
Lexicon of the Hi-Fi Builder (Rodrigues)	86	July
Loudspeaker, Pity the Poor (Feldman)	49	Aug.
Low in Size, High in Fi (Van Sutphin)		Oct.
Midsummer Roundup	41.	Aug.
Off-the-Air Recording, "Wrap It Up" (Samp-		
son)	67	Oct.
Record Player Maintenance, First Steps in		
(Marshall)		July
Reel Tricks for Tape Recordists (Anderson)		July
Speaker Enclosure, Oval-Flex (Van Sutphin)	109	Oct.
Speaker, Installing Back Seat (Petrovec &		
Prokine) Speaker, Make Your Own S5 Coax (Vicens)		Sept.
Speakers, Speaking of Extra (Feldman)		Aug.
Splice of Life (Garnes)		Nov.
Tapes, Do Yours Sound "Real Pro"? (O'Brien)		Dec.
Tape, Getting Most Out of (Smith).	-	Dec. Oct.
Tape Recordings, How to Make Good	31 (Jet.
(Hickam)	91 1	ulv
Turntable, Shakeproof Your (Sampson)	87]	
Undate Your Heathlit Cht 2 (Comme)	0/ 1	min

Up-date Your Heathkit FM-3 (Stoner)...... 89 Dec.

Complete Training



Let these two great Ghirardi training books teach you to handle all types of AM. FM and TV service jobs by approved professional methods—and watch your efficiency and earnings soar!

soar!

Each book is a complete service training guide. Each contains the complete data on modern methods and equipment—NOT a re-hash of old, out-of-date material. Each is co-authored by A. A. Ghirardi whose famous RADIO PHYSICS COURSE and MODERN RADIO SERVICING were, for 20 years, more widely used for military, school and home study training than any other books of their type!

THE NEW Ghirardi RADIO-TV SERVICE LIBRARY

Almost 1500 pages and over 800 clear illustrations show step-by-step how to handle every phase of troubleshooting and servicing.

1—Radio and Television Receiver TROUBLESHOOTING AND REPAIR

A complete guide to profitable professional methods. For the beginner, it is a comprehensive training course. For the experienced develop improved sechinques or to brush up on specific jobs to develop improved sechinques or service problems. Includes invaluable "step-by-step" service charts. 820 pages. 417 illus, price \$7.50 separately.

2—Radio and Television Receiver CIRCUITRY AND OPERATION

This 669-page volume is the ideal guide for servicemen who realize it pays to know what really makes modern radio-TV receivers the receivers required the results of the receivers and circuit variations, one may be a stance; how to eliminate guesswork and useless testing in servicing them. 417 illustrice separately 86.75 illustrice separately 86.75 illustrice separately 86.75 illustrice separately 86.75 illustrices and servicing them. 417 illustrices are serviced to the service separately 86.75 illustrices are serviced to the service services and services are serviced to the service services and services are serviced to the service services and services are serviced to the service services and services are serviced to the service services are services are serviced to the service services are serviced to the services are services are serviced to the services

Special low price . . . you save \$1.25

If broken into lesson form and sent to you as a "course," you'd regard these two great books as a bargain at \$50 or more! Under this new offer, you save \$1.25 on the price of the two books—and have the privilege of paying in easy installments while you use them! No lessons to wait for. You learn fast—and right!

F - - - STUDY 10 DAYS FREE!

- SIGDI IO DAIS IREE
Dept. PE-127, RINEHART & CO., Inc. 232 Madison Ave., New York 16, N. Y.
Send books below for 10-day FREE EXAMINATION. In 10 days I will either remit price indicated (plus postage) or return books postpaid and owe you nothing.
☐ Radio & TV Receiver TROUBLESHOOTING & REPAIR (Price \$7.50 separately)
Radio & TV CIRCUITRY & OPERATION Price \$6.75)
Check here for MONEY-SAVING COMBINATION OFFER . Save \$1.28. Seen both of above hig books at special price of only \$3.00 for the two. (Retular price \$1.42.5 . you save \$1.23.) Payable at rate of \$4 plus postage after 10 days if you decide to keep books and \$3 a month for 3 months until the total of \$13.00 has been paid.
Name
Address
City. Zone. State Outside U.S.A.—\$8.00 for TROUBLESHOOTING & REPAIR: \$1.25 for CIRCUITRY & OPERATION: \$14.00 for both. Cash only, but money refunded if you return books in 10 days.

PORT ARTHUR COLLEGE COMMUNICATIONS ELECTRONICS

AM FM Television Broadcast Engineering Radar Marine Radio

CHECK THESE FEATURES: Tuition \$34 per mo., room & board \$50 per mo. in dorm on campus. College operates 5 KW broadcast station. Students College operates 5 KW broadcast station. Students get on-the-job training at studios on campus. FCC license training with all courses. Well equipped classrooms & lab., am fm transmitters, radar & marine equm., television camera chain, experiment lab test equmt. & other training aids. Our graduates in demand at good salaries. Free placement service. Have trained men from all 48 states. Approved for GI. Write for details.

PORT ARTHUR COLLEGE

Established in 1909

Port Arthur Texas

These are COMPLETE kits for projects featured in Issues of this magazine. Order from this Ad enclosing full payment. Write for details and prices of other kits including this Issue. V.H.F. ear\$10.50 Geiger gun Code Practice set 10.75 Transistor checker ... 12.75

Lie detector 19.50 Metronome 14.75 Frost sentinel 24.75 Baby sitter 28.50 Rain alarm 18.50 VHF explorer rec'vr. 27.50
Ant. peaker for S.W. 8.50
Electronic Banjo ... 11.75 roximity detector 19.50
Stroboscope 29.50
Hearing-aid Amp. 17.25
Magnetize tools, etc. 11.75

ALGERADIO Electric Tachometer . . 17.50 Picnic power Amp. ... 24.75 Electronic big ear.... 27.75 Kill TV commercial. . 18.00 Also Walkie-Talkies

ALGERADIO ELECTRONICS CO. Hempstead, N. Y. 236 N. Franklin St.

ONE MILLION DOLLARS CASH I

Yours Only \$298 IN CONFEDERATE MONEY

MONEY

Be a deep south millionaire! Have money to burn! We'll send you exactly one million bucks in honest-to-goodness Confederate money—and all you pay is 5.89! You can do everything with reiends. Win bar bets by the barrel! Light your cigars and cigarettes with \$10.00 bills! Live it up! It's a million dollars worth of laughs and fun—all for only \$2.98. S50's, \$100's etc. denominations—enough to keep your friends laughing and happy for months—This offer is limited. Only \$4 million dollars to customer. Our supply of this local control of the pay of the control of the co

GARAGE DOOR OPENER Actuator Mechanism \$24.50

EASY TO INSTALL, SAFE, RELIABLE WRITE for interesting free information . . . TODAY

P. E. HAWKINS CO.

631 Prospect Dept. PE Kansas City 24, Mo.

ENGINEERING DEGREE IN 27 MONTHS

B.S. Degree. Aero., Chem., Civil, Elec., Mech. & Electronic Eng. (inc. Radio, TV). 36 mo. B.S. degree in Math., Chem., Physics, Prep courses. Demand for grads. Spaclous campus. 20 bldgs.; dorms, auditorium, gym. Low rete. Earn board. G.I. approved Earn March. June. Sept. Catalog.

2312 E. Washington Boulevard Fort Wayne 2, Indiana Keeping pace with progress

INDIANA TECHNICAL COLLEGE

PHOTOGRAPHY

Darkroom Timer, Low-Cost (Louis)	75 Sept.
Electric Pencil (Garner)	
Light Distributor (Garner)	
Meter Your Enlarger Exposures (Winklepleck)	77 Oct.

TELEVISION

Putting TV on Tape (Bienstock)	49 Nov.
TV Speeds Up Ticket Sales	107 Sept.
Will You Pay for TV? (Bienstock)	

TEST EQUIPMENT

"Bridge" Your Way Out of the Junk Box (Turner)	5 7 Ā ug.
Capaci-Meter, Clean Out the Junk Box with	
(Winklepleck)	67 July
Multitester, "Economy" (Graham)	73 Oct.
Oscilloscope Traces (Burgess)	
Hum Hunting	63 Sept.
Parasitics	93 Oct.
Probing the Power Pack	55 Aug.
Radio Frequency Measurements	57 Dec.
Square Waves	57 Nov.
Test Lamp, Using a (Leeper)	71 Oct.
Transistor Checker, "Economy" (Graham)	59 July

TRANSISTORS

Amplifier, Plug-In (Trauffer)	57 Sept.
GP Amplifier (Garner)	73 July
I Hear You Talkin' (Garner)	63 Oct.
Light-Operated Relay, Sensitive (Tooker)	70 Aug.
Record Player, One-Transistor (Davidson)	55 Nov.
Signal Tracer, Power Transistor (Davidson)	54 Dec.
Something Old-Something New (McEntee)	55 Oct.
Transistor Identification (Tooker)	72 July
Transistorized Short-Wave "Two-Lunger"	
(Stoner)	77 Nov.
V.H.F. Ear (Orr)	41 July

WORKSHOP

Adapter Connects Phone Tips to Miniature

	Adapter Connects Frome Tips to Miniature	
	Jack (Dunant)	81 Aug.
	Adapters, Easily Made (Trauffer)	61 July
	Air Cell Replaces Battery (Chapel)	72 July
	Auto Radio Noises, Curing (Carrier)	67 Nov.
	Banana Plugs Simplify Connections (Trauffer)	62 Aug.
	Banana Plugs and Adapters, More Tricks	-
	with (Trauffer)	76 Oct.
	Battery in Your Pocket (Orr)	70 Dec.
	Burning Tool Will Mark Leather, Plastics	
	(Frantz)	66 Oct.
	Chassis Saw, How to Make and Use (Tooker)	80 Sept.
	Code Practice Set, Simplest (Trauffer)	48 July
	Decals, Rejuvenating Old (Verner)	48 July
	Drill, Cut and Smooth (Wagner)	73 Aug.
	Eye Brush/Needle Brush (Setlow)	90 July
	Fitting Miniature Phone Plug into Standard	
	Jack (Trauffer)	80 Sept.
	Gooseneck Lamp Makes Adjustable Mike	
	Stand (Dunant)	62 Dec.
	Mirror Sees Around Corner (Curry)	72 July
	Mounting Ferrite Antenna Coils (Tooker)	66 July
	Parasitic Transistor Power Supply (Ives)	84 Nov.
ç	Pencil Eraser, Keep Handy (Trauffer)	90 July
	Power Supply, Buzzer-Type (Turner)	61 Aug.
	Radio, Save That Old (Leeb & Rasmussen)	85 Oct.
	Shielded Radio Lead-In Reduces Noise (Co-	
	riell)	90 July
	Soldering, Extra "Hand" Comes in Handy for	_
	(Crawford)	62 Dec.
	Soldering Gun, Housewife's Helper (Tomp-	
	kins)	96 Aug.
	Tuner Assembly, Build a Handy Broadcast-	
	Band (Trauffer)	70 Dec.
	Vector-Type Plug-In Unit (O'Shea)	48 July
	-30-	

INFRA-RED

SNOOPERSCOPES TUBES . PARTS

SNOOPERSCOPE OPTICS . LAMPS Former "Top-Secret" Infra-Red Viewers For Seeing in Total Darkness, Now Available For

U.S. ARMY M-2

Civillan Applications!

Civilan Applications II

Army Model M-2 Snooperscopes made by BELL & HOVELL. Use RCA 1725-A Image Tube. Priced from \$50.00 to \$125.00. Write for Descriptive Bulletins listing prices & applications of all the Infra-red Parts we stock.

INFRA-RED LIGHT SOURCE.—Lamp for M-2 Snooperscope. Imput 6-volts, 5 amperes. 5%g" Glass Filter. Projects a powerful beam of invisible Infra-red radiation up to 400 feet. For 1-R viewing, communication, photography. BRAND NEW. \$6.95 Ppd. H.V. POWER SUPPLY.—M-2 Image Tube supply. For 1725-A or CA-147 tubes. Input 6-v.d.c. 0.33 ampere. Output 4.250-v.d.c. 4.260-x6. Gov't cost \$92.00. Complete v/diagram. \$7.95 Ppd. TEMS: Cash With Order. No (701). Merchandise Guaranteed.

McNEAL ELECTRIC & EQUIPMENT CO. St. Louis 8, Mo.

Say You Saw It in POPULAR ELECTRONICS



REALLY WORKS-FOR LIFE! GUARANTEED TO WORKS—FOR LIFE!

GUARANTEED TO WORK FOR YOU'R

LIFETIME! USES NO TUBES. BATTERIES OR ELECTRICAL PILUGINS. Never ruis down! SMALLER TIMAN A PACK OF GIGARETTEES RECHIVES LOCAL RADIO STATIONS MOST ANYTIME ANYWIERE WITHOUT EXTRA ANTENNA. Uses perma-crystal diode Hi-Q

NA. Uses perma-crystal diode Hi-Q

Tuner—Built-in Speaker-Phone.

Tuner—Built-in Speaker-Phone.

Tuner—Built-in Speaker-Phone.

Tuner—Built-in Speaker-Phone.

The Spea

SEND ONLY \$2.00 DEPT, WPL-12 KEARNEY, NEBR

SHOOT TV TROUBLE FAST

With H. G. Cisin's Copyrighted RAPID "TV TROUBLE SHOOTING METHOD"

Without experience or knowledge, this guaranteed new method of servicing TV sets enables you to DIAGNOSE TV troubles as rapidly as an expert. NO THEORY—NO MATH—you can locate all faults in record-breaking time regardless of make or model. "TV TROUBLE SHOOTING METHOD" is the most valuable aid to TV servicing ever written. Be a TV Trouble Diagnostician, Increase your present earnings. Open your own Profitable Rusiness or get a high-paying skilled Job.

It's all in this book Nothing more to Pay-Nothing else to Buy

Nothing more to Pay—Nothing else to Buy
Alphabetically listed are 85 hicture troubles, over 58 raster and
17 sound froibles. By this unique copyrighted method you know
EXACTLY WHIERE the trouble is: plus step-by-step instructions, including 69 RAPID CHECKS, help to find faulty part.
13 IMPORTANT PRELIMINARY CHECKS NEED NO INSTRUMENTS! Of the 69 Rapid Checks OVER 65 ALSO
REQUIRE NO INSTRUMENTS! Isapid checks include emergency checks for distorted pictures, defective tubes including
I'IX tube, plus 57 others. ALL EXPLAINED IN SIMPLE
LANGUAGE. PERFORMED WITHOUT INSTRUMENTS.
MANY CHECKS USE THE PICTURE TUBE AS A GUIDE.
11. G. Cisin, the author, is the inventor of the AC/DC midget
radio. He licenses RCA, AT&T, etc. He has also trained thousands of technicians now owning their own prosperous TV service
organizations or holding highly paid TV hostitions. His years of
experience are embodied in this remarkable new book.
Guaranteed Money Back in 5 Days if Not Satisfied!

Guaranteed Money Back in 5 Days If Not Satisfied

ABSOLUTELY FREE with each order: Your choice of Cisin's newest books: BASIC ELECTRICITY—Vol. 1 or TV-RADIO TUBE SUBSTITUTION GUIDE. These sell for 50c ea. ACT NOW—get 2 hooks pastbail at cost of only one!



DUCH COULDNY NOW

NO.	SESSON COOLOW WOM!	
H. G. CISIN, Consulting Amagansett, N. Y.	Engineer-Dept. P-28	
Enclosed find \$1. Rush T marked above (If not mark	Frouble Shooting Method and free ked Basic Elec. will be sent).	book
Name		
City	ZoneState	

☐ 1 enclose check or money order. You pay postage.
☐ Send C.O.D. 1 will pay small additional postage charge.
☐ Send additional 5 blank discs at total charge of \$2.

Fun for you and your whole family! Ready to use at once! - now, for the first time, at such an amazingly low price-by simply attaching the new ANDY GARD Home Recorder to ANY automatic or manual turntable, phonograph, or hi-fi system, you can have a true recording machine in your own home. It is \$64 less than the least expensive recording outfit now on the market. A LIFETIME OF FUN for yourself, your triends! NOTHING TO BUILD or solder - no tools required - just attach and record! You or your youngster can easily set mily, your friends! Hear your own voice as others hear you Record your loved ones and friends Send voice-letters for home or business Constant party fun record sones, inkes. it up in 17 seconds. It records at any speed (16, 331/3), 45 or 78 rpm). Each blank record disc gives you approximately 5 minutes of recording fun at 33½ speed. You can play back at once through any phono or hi-fi system. A NEW ELECTRONIC RECORDER-two years in development Constant party tun: record songs, jokes, stories, plays Makes an unusal well-remembered gift for adult or youngster -the ANDY GARD Recorder incorporates unique adaptations of orthodox electro-acoustic principles. The extremely low price is due to the combination of modern production techniques and volume sales. YOUR COMPLETE RECORDER consists of: Sensitive Microphone • Precision Magnetic Recording Head and Arm (with tracking and cutting needles) • Tracking Disc • Pedestal for Recording Arm • 3 blank ORDER YOURS NOW - FULL MONEY-BACK GUARANTEE ALMAR METAL ARTS CO., Point Marion, Pa. record discs . Completely portable with convenient Please send me ANDY GARD Recorder at \$14.95. My compact carrying case • Complete outfit weighs 3 % lbs. • You supply two fresh type "C" 1.5-volt flashlight batmoney back if not completely satisfied.

December, 1957

teries at approx. 10¢ each.

Money Back Guarantee!

All parts are rugged, durable, fully guaranteed. Replacement records (5 for \$2) and Stellite cutting needles (\$1.50 ea.) available from local record shop or Almar.

ORDER YOUR RECORDER TODAY! You'll want to have it handy for all the hours of pleasureful holiday fun and festivities ahead. It's A Wonderful Xmas Gift, Too!

Name

Address

TUBES "TAB" GUARANTEED

				Our 12th	Year in	business	
OA2	.80	9LP7	1.00	6806	2.00	707	.79
082	.72	2C22	20/51	68Q7	.99	12AT6	.59
083	.82		20/51	6C4	.49	12AT7	.79
OC3	.84	434A	1.98	6086	.69	12AU7	.69
0P3	.80	1N34A	2/51	6CD6	1.49	12AV6	.59
OZ4	.50	CK722	.99	646	.59	12A6	.59
	.98	5U4	.59	615	.59	12AX4	.79
1AX2	.78	5V4	.89	616	.59	12AX7	.79
183		5 Y 3	.59	6K6	.59	128H7	.89
1L4	.82			6K7	.79	12BY7	
1R4	.88	6AB4	.59		1.19	125A7	.89
1R5	.78	6AC7	.79	6L6	1.19		
154	.78	6AG7	.97	654	.59	125K7	.69
155	.68	6AH4	.89	65A7	.79	125N7	.69
1T4	.69	6AH6	.95	65H7	,69	12507	.69
105	.59	6AKS	.69	65J7	,69	14A7	.69
1X2	.66	6AL5	.59	65K7	.69	19BG6	1.69
2D21	.68	6AQ5	.66	65L7	.69	25BQ6	1.29
2X2	.48	6ASS	.75	65N7	2/\$1	25Z6	.79
2V3	.48	6AT6	.49	65Q7	.59	35C5	.59
3A5	.69	6AU4	.89	6T4	1.19	35L6	.59
954	10/51	6AU6	.59	6T8	.98	35W4	.59
955	.33	6AX4	.79	608	.89	35Z5	.55
957	.30	6BA6	.59	6V6	.59	50A5	.69
1619	4/51	6BC5	.59	6W6	.79	50B5	.79
1625	,29	6BE6	.59	6X4	.39	50C5	.69
1626	5/\$1	6BF5	.79	7 A B	.79	50L6	.69
1629	4/51	6BG6	1.49	705	.79	75	1.00
807	1.15	6BK5	.89	7F7	.79	76	5/51
808	.89	6BL7	.99	7F8	.79	77	5/51
5001	1 98	GRNG	80	7 N 7	79	107	.69

NEW POCKET AC-DC MULTITESTER 1000 Ohms Per Volt Postpaid U.S.A.

"TAB" Only \$7.49



Finest precision Hi-accuracy VOM, Reads AC & DC Volte: 0.15-180-1009 V DCMR: 0.150 Mac OHMS: 0.1004 V DCMR: 0.150 Mac OHMS: 0.100K Size 114" Dx 45%" Lx 314" W. Features: 106 Precision resistors, extra long meter scales. Complete w/batteries & test leads. ldeal for Ham, Experimenter and Beginner.

ARC/5	274N	EQUIP	MENT	SF	ECI	ALS.	

~ ~ ~ ~ ~ ~ ~ ~ ~ ~ ~ ~ ~ ~ ~ ~ ~ ~ ~	7/7/4 ET OIL	ME141 0 011-1-01	
BC457 As Is	\$1.39	BC457/4 to 5.3 Tested	\$3.95
DC491 A8 15			
BC458 As Is	\$1.98	BC458/5.3 to 7 Tested	\$4.95
AN-ARR2/BCVR	As Is \$1.89	ARC5/T19/3 to 4 Tested	30.09

AN-ARREZECVE As is \$1.89 ARCO/TIN/S to 4 Tested \$0.09

NEW TEST EQUIPMENT KITS!

TIK YTYM KIT \$24; T5K \$COPE 5" KIT \$42

RES/CAE BRIDGE KIT \$19; T6K TUBE TESTER KIT \$34

THK MI-F; 2 WAY \$PEAKER KIT \$38; T7K \$COPE 7" KIT \$76

T8K DYNAMIC TUBE & TRANSISTOR TESTER KIT \$36

New "TABLITE" 400-11/60W5 AC & Batteries* ELECTRONIC
LASH assembled und ready to work! Not a kif. Latest features \$UPER CIRCUIT. Low cost flash. Inbuilt AC & batteries, all in one case, powerful, compact. Guide =60+B & W 200+.
Recycles 2 secs. Uses two \$19/525 mfd. Capacitors. Real to work on AC. \$25

TWO BATTERIES (not included) Extra. \$5.49 each

NEW "TABLITE" AC & BATTERY 600B/120 W'\$5COS COLOR TWO BATTERIES (not included) Extra. 55.49 each
NEW "TABLITE" AC & BATTERY 6008/120 W'SECDS COLOR
75+: B&W 22+ RECYCLES 5 SEC'DS. WGT. UNDER 4 LBS.,
15 VAC OPERATION. 539.95
6008 COMPLETE BATTERY & LINE AC OPERATION. 549.50
NEW AC&BATTERY 10008/240W'SECDS, WGT UNDER 6 LBS.
COLOR 150+ B&W 450+, RECYCLES 7 SECBSTION. 559.95
10008 COMPLETE CAPTERY & LINE STREET (NO. 550.95
10008 COMPLETE (NO. 550.95
10008 COMPLETE CAPTERY & LINE STREET (NO. 550.95
10008 COMPLETE CAPTERY & LINE

7" Reel—1200 Ft. Per Reel

Sold on Maney Back Guarantee
Highest quality Hiff Precision Coated & Sitt.

Highest quality Hiff Precision Coated & Sitt.

Highest Ree Fall Space Free Precision Coated & Sitt.

New Fall Space Free Precision Free, 7½ 1PS, 40-15KC

Notice Wind-In Oxide Wind

Registered One Year Gtd. Replacement Needles Single Diamond \$7; Dual Dia \$14; Dia-Sapphire \$8 @ Please Send Cartridge Name & Number

NEW IMPROVED "TAB" HI-FI SPEAKERS! NEW IMPROVED TABS HIPT SPEAKENS:
15" TRIAX, 25 WATT/20-20000 CYCS. #F15H3X. \$3
12" TRIAX, 20 WATT/30-18000 CYCS. #F1243X. 2
12" COAX, 20 WATT/30-18000 CYCS. #F1243X. 2
50NOTONE CA12/COAX 12 WATT 40-14000 CYCS.
50 WATT HER KIL Latest Design 22 to 100 000 CYCles.
60 WATT HIFF AMP & Proamp Kit 20 to 60,000 Cycles.

KITS! Each "TAB" Kit Contains The Finest Selection

Kit 35 Precision Resistors Kit 10 Switches Kit 75 Resistors 1/2/1/2W

Kit 150 Carbon Resistors Kit 45 Panel Lamps

Kit 12 Electrolytic Cond's
Kit 15 Volume Controls

Kit 36 Tube Sockets
Kit 65 Tubular Condensers
Kit 500 Lugs & Eyelets Kit 500 Lugs & Eyelets
Kit 10 Bathtub Oil Cond's
Kit 5 lbs. Surprise Package
Kit 10 Transmit Mica Cond's

Rit 40 Insulators
Kit 43 Fower Resistors
Kit 35 Power Resistors
Kit 75 Mica Condensers
Kit 5 Crystal Diodes
Kit 250 ft. Hook Up Wire,
Asst'd
Kit 100 Fuses, asst'd all types
Kit 100 Ceramic Condensers
Kit 150 Coil Forms
Kit 5 Crystals & Holders
Kit 5 Inductors & Coils
Kit 5 Microswitches
Kit 15 Microswitches
Kit 15 Wheat Lamus

Order Ten Kits We Ship Eleven!!!

Kit 10 Wheat Lamps Kit 3 Transistor Xfmrs ONE EACH ABOVE KIT ONLY ..

TERMS: Money Back Gtd. (cost of Mdse. only). \$2 min. order F.O.B. N.Y.C. Add shpg. charges or for C.O.D. 25% Dept. Tubes Gtd. via R-Exp. only. Prices shown are subject to change.

STATEMENT REQUIRED BY THE ACT OF AUGUST 24, 1912. AS AMENDED BY THE ACTS OF MARCH 3, 1933, AND JULY 2, 1946 (Title 39, United States Code, Section 233) SHOWING THE OWNERSHIP, MANAGEMENT, AND CIRCULATION OF Popular Electronics published monthly at Chicago, Illinois, for October

1. The names and addresses of the publisher, editor, managing editor, and business managers are: Publisher, Ziff-Davis Publishing Company, 64 E. Lake St., Chicago I. III; Editor, Oliver Read, 366 Madison Ave., N. Y. 17, N. Y.; Managing editor, O. P. Ferreli, 366 Madison Ave., N. Y. 17, N. Y.; Business manager, G. E. Carney, 366 Madison Ave., N. Y. 17, N. Y.; Pusiness manager, G. E.

2. The owner is: Ziff-Davis Publishing Company, 64 E. Lake St. Chicago 1, III.: Estate of William B. Ziff, 366 Madlson Are., N. Y 17, N. Y. A. M. Ziff, 366 Madlson Are., N. Y. 17, N. Y.

The known bondholders, mortgagees, and other security holders ownling or holding 1 percent or more of total amount of bonds, mortgages, or other securities are: None.

4. Paragraphs 2 and 3 include, in cases where the stockholder or security holder appears upon the books of the company as trustee or in any other fiduciary relation, the name of the person or corporation for whom such trustee is acting; also the statements in the two paragraphs show the affiant's full knowledge and belief as to the circumstances and conditions under which stockholders and security holders who do not appear upon the books of the company as trustees, hold stock and securities in a capacity other than that of a bona fide owner.

5. The average number of copies of each Issue of this publication sold or distributed, through the mails or otherwise, to paid subscribers during the 12 nouths preceding the date shown above was: (This information is required from daily, weekly, semiweekly, and triweekly newspapers only.)

G. E. CARNEY, Business Manager.

Sworn to and subscribed before me this 27th day of September. 1957.

[SEAL]

VICTOR C. STABILE, Notary Public. (My commission expires March 30, 1959)

ENGINEERING DEGREES



E.E. Option Electronics Under and Postgraduate **Earned Through HOME STUDY** or Residence Work

5719-W Santa Monica Blvd. HOLLYWOOD 38, CALIFORNIA (Operating as a College of Engineering only at present)

CODE RECORD WITH INSTRUCTION BOOKLET
7" 45 RPM . . \$1.00 FIDELITAPE RECORDING TAPE 7" 1200 Ft. Reel ... 1.49 SIGMA 4F RELAY 8000 OHM CRYSTALS 27.255 Mc. PETERSEN Z9A. 3.95 Good Trade-in Allowance on your Receivers-Transmitters or Instruments. Send for our flyer on Transistor Kits & Parts. SPERA ELECTRONICS SUPPLY

LONG ISLAND CITY. N. Y. 37-10 33RD ST.

ROAD TO RICHES

You can be the next uranium millionaire! Government guarantees huge bonus! PRI instruments from \$29.95. See your local dealer today! FREE CATALOGI

Write PRI, 4223PT W. Jefferson Los Angeles 16, California

DEALERS WANTED



HI-FI ACCESSORIES

by Vidgire

SPEAKER SWITCHES, FADERS L-PADS, T-PADS ON PANEL OR WALL PLATES, CROSSOVER NETWORKS, EQUALIZERS, VOLUME EXPANDERS. AT YOUR NEAREST SUPPLIER OR WRITE VIDAIRE ELEC. MFG. CORP., Baldwin, New York

Always say you saw it in-POPULAR ELECTRONICS

990

POPULAR **ELECTRONICS**

BASEME

THESE SPECIAL BUYS OF THE MONTH

GOVERNMENT SURPLUS KITS

Electronic and Electro-Mechanical Parts

Electronic and Electro-Mechanical Parts
Tremendous assortment of Army-Navy surplus, either stripped
from equipment or still packaged in brand new condition.
EXPECT TO BE DELIGHTED: Selectronics includes tiems usually
unheard of in largain kits. While all kits are different, they
include see the selectronics of the selectronic of

KIT "A" KIT "B"

35-40 lbs. \$4.95 Philadelphia. Pa. Purchase price refunded if not completely satisfied. SELECTRONICS 1206-18 South Nar Philadelphia 46, Pa

SALE ON TRANSISTOR SUPPLIES!!!

2N109-RCA TRANSISTORS	ONLY 5 99
CK722 TRANSISTORS	ONLY & GO
The state of the s	OHL 9 .09
2N107 TRANSISTORS	ONLY \$.89
2N112-CK760-2N136-GT761	ONLY \$1.29
2N138-2N44-GT81	ONLY \$1 59
TRANSISTOR SOCKETS w/mounting plate	ONLY C 10
TRANSTSTON SOCKETS W/Mounting plate	.UNLT 5 .12
MINIATURE ELECTROLYTICS-5 MFD-6 VOLTS.	ONLY \$.29
10-25-OR 50 MFD. @ 6 VOLTS	ONLY \$.29
75-100- or 150 MFD @ 6 VOLTS	ONLY 5 39
5-10-25 or 50 MFD @ 12 VOLTS	ONLY \$ 33
75 00 100 1150	.01421 0 .33
75 OR 100 MFD @ 50 VOLTS	ONLY \$.43
5-10-25-OR 50 MFD @ 25 VOLTS	ONLY \$.35
75 OR 100 MFD. @ 25 VOLTS	ONLY S 45
MINIATURE 455 KC, TRANSISTOR I.F. 'S.	ONLY & TO
THE HAST TO THANKS TO THE TENT OF THE TENT	.UNLT \$.79
2-INCH MINIATURE SPEAKERS	ONLY \$1.19

GROVE ELECTRONIC SUPPLY COMPANY
3 W. BELMONT AVE. CHICAGO 41, ILLINOIS 4103 INCLUDE POSTAGE WITH ORDERS SEND FOR

IF YOU ARE SELLING . . . IF YOU ARE SHOPPING . . .

look to the BARGAIN BASEMENT

for . . . special merchandise . . . special interests

write to:

. . . special bargains For further details and rates

Martin Lincoln, Bargain Basement

Ziff-Davis Publishing Company 366 Madison Avenue, New York 17, N. Y.

WALKIE-TALKIE Transmitter & Receiver Chassis. New. Wired. with Tubes. \$6.65

New! RADIO CONTROL RECEIVER 271/4 Mc. Complete with Relay, Tube & Accessories. \$8.61

U.S.A.

Before You Buy-Compare: (27.255 Mc)

The Most Powerful Hand Held R/C TRANSMITTER GYRO Model A-1 made

- Greatest Power—up to 5 watts input Greatest Distance—Range up to 3 sq. miles

Gyro Magic Tuning Indicator—simplest tuning

• Versatile—operates from 90-180 volts "8"

• Complete & Guaranteed with Antenna.

Ready to Operate (less bttry) \$17.95; Complete KIT \$11.95 GYRO ELECTRONICS NEW YORK 13, N. Y.

METAL LOCATOR ENTHUSIASTS

This is for you BC-1141-C amplifier, the electronic heart of the famous SCR-625 mine detector. This unit is brand new with 2-1N5 and 1-1G6 vacuum tubes, in steel carrying case with with 2-1N5 and 1-1G6 vacuum tubes, in steel carrying case with handle; not weight with batteries is only 10 pounds. It operates from internal batteries (not included) and is complete with schematic diagram of the whole SCR-625 detector set. Case measures 14" by 6" by 5" including hinged cover. Operating panel hinges out for easy access to interfor shock mounted chassis. This is a 1000 cycle fixed frequency amplifier, brand spanking new, and a once-in-a-lifetime bargain at \$5.95. Set of 3 spare vacuum tubes \$1.00. Shipping weight 12 pounds.

Write for free government surplus bargain bulletin

JOE PALMER, P. O. Box 6188 CCC, Sacramento, California

RADIO CONTROL Headquarters

RADIO CONTROL Headquarters

For model airplanes, boats, cars.

For model airplanes, cars.

For model

RATE: 50¢ per word. Minimum 10 words prepaid. issue closes November 1st. Send order and remit POPULAR ELECTRONICS. 366 Madison Avenue. N.

FOR SALE

TRADE-IN TV sets ship anywhere 10 in \$10, 12 in \$12, 16 in \$17, 17 in \$21. Justis Bros., Newport, Del.

ARMY throat microphone, new 50¢. Surplex, Box 118, Jersey City 4, New Jersey.

15 ONE-tube circuits-25¢. Laboratories, 328-L Fuller, Redwood City, California.

ELECTRIC Pencil: Engraves all metals \$2.00. Beyer Mfg., 10511-P Springfield, Chicago 43.

COMPLETE Television sets \$11.95. Jones TV, 1115 Rambler Avenue, Pottstown, Pa.

DIAGRAMS for repairing radios \$1.00, Television \$2.00. Give make, model. Diagram Service, Box 672-PE, Hartford 1, Conn.

TUBES-TV, Radio, Transmitting And Industrial Types At Sensibly Low Prices. New, Guaranteed 1st Quality Top Name Brands Only. Write For Free Catalog or Call Walker 5-7000, Barry Electronics Corp., 512 Broadway, New York 12N, N. Y.

NEW! Pocket radio transmitter uses transistor. Plans 25¢. Complete kit only \$7.98. Free literature on all our products available at factory prices. Springfield Enterprises, Box 54-E12, Springfield Gardens 13, N. Y.

WALKIE-TALKIE chassis \$6.98. See our display ad in this issue. Springfield Enterprises.

WALKIE-TALKIE. Build wireless portable radiophone for less than \$10.00. Plans for variable frequency and crystal control types, only 50¢ for both, including assembly photographs. Springfield Enterprises, Box 54-E12, Springfield Gardens 13, N. Y.

200 UNMARKED Ceramicons-Mixed Values. \$1.00. Schneider, 3763 New York Ave., Seaford, N. Y

TELEPHONE Extension in your car. Answer your home telephone by radio from your car. Complete diagrams and instructions. \$1.25. C. Carrier Co., 734 15th St., N.W., Washington 5, D. C.

POLICE Radar Detector. Stop before those radar speed traps. Foolproof legal system. Complete diagrams & instruction. \$2.75. C. Carrier Co., 734 15th St., N.W., Washington 5, D. C.

December, 1957

EAVESDROP with a pack of cigarettes. Miniature transistorized radio transmitter. Complete diagrams & instructions. \$1.25. C. Carrier Co., 734 15th St., N.W., Washington 5, D. C.

2 WAY Wrist Radio with auxiliary long distance booster. Complete diagrams and instructions. \$1.25. C. Carrier Co., 734 15th St., N.W., Washington 5, D. C.

ELECTRONIC Hypnotizer. Simplifies the art of Hypnosis. Diagrams & Operating Instructions \$1.25. Kit \$16.50. Wired & tested \$29.50. C. Carrier Co., 734 15th St., N.W., Washington 5, D. C.

BE A Spy! Correspondence course on wire tapping, bugging, telescopic sound pickup; recording techniques, microphotography, invisible & remote photography, telescopic & aerial photography. Lessons in surveillance, tailing, and use of equipment. Complete course \$22.50, C. Carrier Co., 734 15th St., N.W., Washington 5, D. C.

PRINTED Circuits: Build your own for transistors, radios, etc. Copper boards, etchant, diagrams, and instructions \$3.00. Dawntronics, 1425 Mariposa Street, San Diego 14, California.

CITIZEN'S band radio plans for building your own receiver and information on transmitter design, FCC requirements, etc. plus special discount on type approved transceivers. All for \$1.00. Springfield Enterprises, Box 54-E12, Springfield Gardens 13, N. Y.

FOR Sale: Government Surplus Radio-TV Electronics: Walkle-Talkles; Transcelvers; Test Equipment; Oscilloscopes; Radar; Voltmeters; Misc.—Fraction of Army costs—Buy direct now from U.S. Government—Depot List & Procedure \$1.00—Brody, Box 8-PE, Sunnyside 4, New York.

BUY wholesale! Discounts to 80%! Gifts, Appliances, Housewares, Tools, Watches, etc. Midwest, EP-156, Pontiac, Illinois.

FREE—To hams, catalog and specifications on 50 antennas for all bands. Gotham, 1805A Purdy Ave., Miami Beach, Fla.

ELECTRIC Guitars, amplifiers, wholesale, free catalog, Carvin PES Covina, Calif.

VANSICKLE Radio Supply Co. has the newest, cleanest stock of parts, kits, test equipt, Hi-Fi, etc. in their new building at 4131 N. Keystone, Indianapolis 5, Ind.

DIAGRAMS! Repair Information! Radio—amplifiers—recorders \$1.00. Televisions \$1.50. Give make, model, chassis. TV Miltie, Box 101PE, Hicksville, New York.

WANTED

AIRCRAFT and ground radios. Will better best offer. Dames, W2KUW 308 Hickory, Arlington, N. Y.

CYLINDER and old disc phonographs. Edison, Conqueror, Idelia, and Oratorio models. Berliner Gramophones and Zono-o-phones, Columbia cylinder Graphophones, and Coin-operated cylinder Phonos. Want old catalogues and literature on early phonos prior to 1919. Will pay cash or trade late hi-fi components. Popular Electronics, Box 50.

CASH Paid! Sell your surplus electronic tubes. Want unused, clean transmitting, special purpose, receiving, TV types, magnetrons, klystrons, broadcast, etc. Also want military & commercial lab test and communications gear. We swap too, for tubes or choice equipment. Send specific details in first letter. For a fair deal write, wire or telephone: Barry, 512 Broadway, New York 12, N. Y. Walker 5-7000.

INVENTIONS WANTED

INVENTIONS wanted. Patented; unpatented. Global Marketing Service, 2420 77th, Oakland 5, Calif.

BUSINESS OPPORTUNITIES

TO \$100.00 Weekly. Sparetime, Home Operated Mailorder Business. Successful "Beginner's" Plan. Everything Supplied. Lynn, 10420-E National, Los Angeles 34

\$60.00 WEEKLY sparetime. Start home Venetian Blind Laundry. Protected Territory. Interesting information free. Burtt, 2434FA, Wichita 13, Kansas. BUY at Wholesale Prices! Resell at Big Profits. Brand name merchandlse—Appliances, cookware, housewares, watches, jewelry, rings, dry goods, clothing, luggage, tools, sporting goods, toys, gifts, etc. Free 1958 color catalog. Write today. Merit Home Products, Dept. PE-12, 107 Manhattan Ave., Brooklyn 6, New York.

VENDING Machines—No Selling. Operate a route of coin machines and earn amazing profits. 32-page catalog free. Parkway Machine Corporation, Dept. 12, 715 Ensor St., Baltimore 2, Md.

MAKE \$25-\$50 Week, clipping newspaper items for publishers. Some worth \$5.00. Particulars free. National, 81-PE, Knickerbocker Station, New York City.

TAPE RECORDERS

RECORDING Tape—1800' \$1.84, 1200' \$1.44 Guaranteed. Catalogue. Broadcast Tape, P.O. Box 231B, Wallingford, Conn.

TAPE Recorders, hi-fi components, tapes. Unusual Values. Free Catalog. Dressner 69-02 F, 174 St., Flushing 65, N. Y.

RECORDERS, HiFi, Tapes. Free wholesale catalogue. Carston 215-P E. 88th St., N.Y.C. 28.

THE "National Tape-Sponding Club" Offers, "Fifteen Benefits" Send \$1.00 for Letter Size Tape with Description, to P. O. Box 866, Birmingham 3, Alabama.

BINAURAL-Stereophonic recorded tapes; stacked or staggered. New line featuring low prices! Demo tape —\$2.50. Free catalog. Paul Miller, 655 Main, Lafayette, Indiana.

PRE-RECORDED Tapes! Send 25¢ for the latest catalog of monaural and stereophonic tapes. We also stock Recording Tapes, Needles, Microphones, Phono & Recorder Drives. Also National Advertised Brands of Amplifiers, Speakers. Let us quote on your needs. Spera Electronic Supply, 37-10 33rd St., Long Island City, N. Y.

HIGH FIDELITY

DISGUSTED of "Hi" Hi-Fi Prices? Unusual discounts on your High Fidelity Requirements. Write now. Key Electronics 120 Liberty St., New York 6, N. Y. EVergreen 4-6071.

CORRESPONDENCE COURSES

GUIDED Missiles and Satellites. Correspondence course covering Missile Aerodynamics, Internal Control & Navigation Systems, Ground Control & Telemetering and Rocket Engines. Complete Correspondence Course with plans for hobbyist missile \$38.50. C. Carrier Co., 734 15th St., N.W., Washington 5, D.C.

INSTRUCTION

COMPUTER plans \$3.00 New transistor robot plans \$1.00 Robot construction manual \$5.00 Only complete course in electronics under \$100.00 for complete information on automation computers robots write E.B.E. 1015 Atkin Ave. Salt Lake City 6, Utah.

ENGINEERING Degrees, EE Option Electronics earned through home study. Residence classes also available. Pacific International University (operating as a College of Engineering only at present), 5719-J Santa Monica Boulevard, Hollywood 38, Calif.

LEARN While Asleep! Details free. Research Association, Box 610-PE, Omaha 1, Nebraska.

TRANSISTOR Genius! Learn transistor fundamentals, applications. Audio, R. F., High Frequency design. Complete correspondence course with laboratory experiments and parts included. \$32.50. C. Carrier Co., 734 15th St., N.W., Washington 5, D. C.

RADAR & Pulse Communication. Correspondence course covers principles, antennas, transmitters, receivers, Magnatrons, Klystrons, Backwards Wave Tubes, Sea Search, Air Search, Fire Control, Voice Multiplex. Includes section for FCC Radar Endorsement. \$38.75. C. Carrier Co., 734 15th St., N.W., Washington 5, D. C.

\$200 WEEKLY Possible operating highway equipment. Learn how, Send \$1, Jendix, Box 197M, Monroe, Wis.

POPULAR ELECTRONICS

EDUCATIONAL OPPORTUNITIES

OPPORTUNITY! Complete high school at home in spare time with 61-year-old school. Texts furnished. No classes. Diploma. Information booklet free. American School, Dept. X956, Drexel at 58th, Chicago 37, Illinois.

ELECTRICAL EQUIPMENT & SUPPLIES

GOVERNMENT Surplus Receivers, Transmitters, Parabolic Reflectors, Picture Catalog 10¢. Meshna, Malden 48, Mass.

MISCELLANEOUS

FREE literature on new low cost electrical devices for home and shop. Write Wells Co., Box 3055 North Hollywood, California.

SONGPOEMS and Lyrics Wanted! Mail to: Tin Pan Alley, Inc., 1650 Broadway, New York 19, N. Y.

TRANSISTOR Kits, parts. Free information. Transit, Box 15-C2, Alden Manor, N. Y.

E. A. E. A. REQUESTING members, Boys electronics club, write: Stephen Saks, North Street, Greenwich, Conn.

MOTORLESS Rotor for your T.V. antenna. Cable operated. Inside control. Only two moving parts. Hundreds in use. Easy to install. Write Helix Rotor Co., Marlin, Texas.

ELECTRONIC Kits Constructed. Quick Service. Send Specifications for free estimate. Glenn White, Box 607, Draper, N. C.

KITS and Projects in Popular Electronics Wired and Tested. Wiring-Service, 106 North 7th St., East Gadsden, Ala.

FREE Literature! Send 25¢ for up-to-date list of manufacturers offering free information. Gentron, 7134 Peabody Street, Long Beach, California.


ADVERTISER'S INDEX

ADVERTISER S INDEX						
AOVERTISER PAGE NO.	ADVERTISER PAGE NO.					
Aerovox Corporation 40 Algeradio Electronics 142 Allied Radio Corp. 30, 31, 32, 33, 133 Almar Metal Arts Co. 143 Altec Lansing Corporation 16 Amberex Electronic Corporation 14 Audel Publishers 126	MusiCraft					
Bailey Technical Schools 38 Bell Telephone Laboratories 105 Berkeley Enterprises, Inc. 128 Best Values Company 133 Burstein-Applebee Co. 122	Clarence A. C'Brien & Harvey Jacobson 138 Olson Radio Warehouse 139 Orradio Industries, Inc. 112					
CBS-Hytron 117 Canadian Institute of Science & Technology Limited 120 Calculator Machine Co. 140 Capitol Radio Engineering Institute 19 Centralab 22 Central Technical Institute 22 Central Technical Institute 21 Cisin, H. G. Consulting Engineer 143 Cletron, Inc. 127 Cleveland Institute of Radio Electronics 15 Coyne Electrical School 5, 135	Pacific International University					
DeVry Technical Instituté	Quality Electronics					
Electronic Engineering Co. 134	RCA Institutes, Inc. 35 35 35 36 36 36 36 36					
10 10	S&H Mall Order. 122 Selectronics					
Hallicrafters 103 Harlison Trade-In Center 126 Hawkins Co. P. E. 126 Hawkins Co. P. E. 126 Heath Company 92, 93, 94, 95, 96, 97 19 Hershel Radio Co. 19 Hershel Radio Co. 110 Hershel Radio Co. 111 12 111 13 13	28 28 29 29 29 29 29 29					
HI-FI & Music Review 129 Indiana Technical College 142 Instructograph Company 134 International Correspondence Schools 13 International Rectifier Corporation 12	"TAB" 144 Tech-Master Corporation 128 Telematic Industries, Inc. 36 Triplett Electrical Instrument Company 7					
Karlson Associates, Inc. 114 Kester Solder Company 136	U. S. Air Force. 9 Uncle Sam Recording 140 Utah Radio Products Corporation 100					
Lafayette Radio 106. 107, 108 Lektron 121 McNeal Electric and Equipment Co. 143 MacFarlane Industries 26, 130 Midway Company 138, 143 Miller, Gustave 134 Miller Company, J. W 134 Moss Electronic Distributing Co., Inc. 12 148, 3rd & 4th Covers	V.S.I. Television School 133					





Model TW-11 Terms: \$11.50 after 10 day trial then \$6.00 per month for 6 months.



Terms: \$22.50 after 10 day trial then \$10.00 per month for 5 months.

SHIPPED ON APPROV IO MONEY WITH ORDER NO C.O.D.

Superior's New Model TD-55 EMISSION TYPE

The Experimenter or Part-time Serviceman, who has delayed purchasing a higher priced Tube Tester. The Professional Serviceman, who needs an extra Tube Tester for outside calls. The busy TV Service Organization, which needs extra Testers for its field men.

Speedy, yet efficient operation is accomplished by: 1. Simplification of all switching and controls. 2. Elimination of old style sockets used for testing obsolete tubes (26, 27, 57, 59, etc.) and providing sockets and circuits for efficiently testing the new Noval and Sub-Minar types.

You con't insert a tube in wrong socket It is impossible to insert the tube in the wrong socket when using the new Model TD-55. Separate sockets are used, one for each type of tube bose. If the tube fits in the socket it can be tested.

"Free-point" element switching system The Model TD-55 incorporates a newly designed element selector switch system which reduces the possibility of obso-lescence to an absolute minimum.

Checks for shorts and leakages between all elements

The Model TD-55 provides a super sensitive method of checking for shorts and leakages up to 5 Megohms between any and all of the terminals.

and all of the terminals. Elemental switches are numbered in strict accordance with R.M.A. Specifications. The 4 position fast-action snap switches are all numbered in exact accordance with the standard R.M.A. numbering systems. Thus if the element terminating in tem. Thus, if the element terminating in pin No. 7 of a tube is under test, button No. 7 is used for

that test. Complete with carrying case

Superior's

STANDARD PROFESSIONAL

New Model

Tests all tubes, including 4, 5, 6, 7,
 Octal, Lockin, Hearing Aid, Thyratron,
 Miniatures, Sub-miniatures, Novals, Sub-minars, Proximity Fuse Types, etc.

 Uses the new self-cleaning Lever Action Switches' for individual element testtion Switches for individual element lest-ing. All elements are numbered according to pin-number in the RMA base number-ing system. Model TW-11 does not use combination type sockets. Instead indi-vidual sockets are used for each type of tube. Thus it is impossible to damage a tube by inserting it in the wrong socket.

Free-moving built-in roll chart provides complete data for all tubes. Printed in large easy-to-read type.

NOISE TEST: Phono-jack on front panel for plugging in either phones or external amplifier detects microphonic tubes or noise due to faulty elements and loose internal connections

EXTRAORDINARY FEATURE
SEPARATE SCALE FOR LOW-CURRENT
TUBES Previously, on emission-type tube

testers, it has been standard practice to use one scale for all tubes. As a result, the calibration for low-current types has been restricted to a small portion of the scale. The extra scale used here greatly simplifies testing of low-current types.

Housed in hand-rubbed oak cabinet

Superior's

New Model

TV-12

TRANS-CONDUCTANCE

Employs improved TRANS-CONDUCT-ANCE circuit. An in-phase signal is im-ANCE circuit. An in-phase signal is impressed on the input section of a tube and the resultant plate current change is measured. This provides the most suitable method of simulating the manner in which tubes actually operate in Radio & TV receivers, amplifiers and other circuits. Amplification factor, plate resistance and cathode emission are all correlated in one meter readina. lated in one meter reading

* NEW LINE VOLTAGE ADJUSTING SYS-TEM. A tapped transformer makes it possible to compensate for line voltage variations to a tolerance of better than

SAFETY BUTTON - protects both the tube under test and the instrument meter against damage due to overload or other form of improper switching

EXTRA FEATURE:

Model TV-12 Also Tests Transistors!

A transistor can be safely and adequately tested only under dynamic conditions.
The Model TV-12 will test all transistors in that approved manner, and quality is

read directly on a special "transistor only" meter scale. Housed in hand-rubbed oak

USE APPROVAL FORM

We invite you to try before you buy any of the we invite you to try before you buy any of the models described on this and the following pages. If after a 10 day trial you are completely satisfied and decide to keep the Tester, you need send us only the down payment and agree to pay the balance due at the monthly indicated are NO INTEREST OR FINANCE CHARGES ADDED!

If not completely satisfied, you are privileged to return the Tester to us, cancelling any further obligation.

TRY FOR IO DAYS

before you buy! then if satisfactory pay in easy, interest free, monthly payments. See coupon below.

Superior's New

Model 70

AS AN ELECTRICAL TROUBLE SHOOTER

AS AN ELECTRICAL TROUBLE SHOOTER

• Measures A.C. and D.C. Voltages, A.C. and D.C. Current, Resistances, Leakage, etc. • Will measure current consumption while the appliance under test is in operation • Incorporates a sensitive directreading resistance range which will measure all resistances commonly used in electrical applances, motors, etc. • Leakage detecting circuit will indicate continuity from zero ohms to 5 megohms (5,000.000 ohms) • Will test Toasters, Irons, Broilers, Heating Pads, Clocks, Fans, Vacuum Cleaners, Refrigerators, Lamps, Fluorescents, Fans, Switches, Thermostats, etc. • Will test all TV tubes for open filaments, inter-element shorts, burned out tuber (c. (Will not test TV tubes for quality, An emission type tester such as the Model TD-55, TW-11 or TV-12 is required to test tubes for quality.

• Tests both 6 Volt and 12 Volt Storage Batteries • Generators • Starters • Distributors • Ignition • Tests both 6 Volt and 12 Volt Storage Batteries • Generators • Starters • Distributors • Infilton Coils • Regulators • Relays • Circuit Breakers • Cigarette Lighters • Stop Lights • Condensers • Directional Signal Systems • All Lamps and Bulbs • Fuses • Heating Systems • Horns • Also will locate poor grounds, breaks in wiring, poor consections etc. nections, etc.

Model 70 comes complete with 64 page book written in plain easy-to-understand language. Explains laws of electricity, how to proceed with repairs of appliances and automobile circuits, how to test TV tubes, etc. Only.

51585 \$1585 Net

Superior's New

Model 670-A SUPER-MET

A Combination VOLT-OHM MILLIAMMETER PLUS Capacity, Reactance, Inductance and Decibel Measurements

D.C. VOLTS: 0 to 7.5/15/75/150/750/1.500/7.500 Volts • A.C. VOLTS: 0 to 15/30/150/300/1,500/ 3,000 Volts • D.C. CURRENT: 0 to 1.5/15 150 Ma. 0 to 1.5/15 Amperes • RESISTANCE: 0 to 1,000/100,000 Ohms 0 to 10 Megohms • CAPACITY: .001 to 1 Mfd. 1 to 50 Mfd. (Good-Bad-scale for

checking quality of electrolytic condensers.) • REACTANCE: 50 to 2,500 Ohms, 2,500 Ohms to 2.5 Megohms • INDUCTANCE: .15 to 7 Henries, 7 to 7,000 Henries • DECIBELS: -6 to +18, +14 to +38, +34 to +58.

Complete with test leads

Superior's New

Model TV-40 PICTURE TUBE TEST

NOT A GADGET—NOT A MAKE-SHIFT ADAPTER, BUT A WIRED PICTURE TUBE TESTER WITH A METER FOR MEASURING DEGREE OF EMISSION—AT ONLY \$15.85

Tests ALL magnetically deflected tubes . . . in the set . . . out of the set ... in the carton!!

- Tests all magnetically deflected picture tubes
- from 7 inch to 30 inch types.

 Tests for quality by the well established emission method. All readings on "Good-Bad" scale. Tests for inter-element shorts and leakages up to 5 megohms.Test for open elements.

EASY TO USE: Simply insert line cord into any 110 volt A.C. outlet, then attach tester socket to tube case (Ion trap need not be on tube). Throw switch up for quality test . . . read direct on Good-Bad scale. Throw switch down for all leakage tests.



Model 70

Terms: \$3.85 after 10 day trial then \$4.00 per month for 3 months.



Model 670-A

Terms: \$7.40 after 10 day trial then \$3.50 per month for 6 months.



Model TV-40

Terms: \$3.85 after 10 day trial then \$4.00 per month for 3 months.

We invite you to try before you buy any of the models described on this page, the preceding page and the following pages. If after a 10 day trial you are completely satisfied and aecide to keep the Tester, you need send us only the down payment and agree to pay the balance due at the monthly indicated

NO INTEREST OR FINANCE CHARGES ADDED!

If not completely satisfied, you are privileged to return the Tester us, cancelling any further

SEE OTHER SIDE

CUT OUT AND MAIL TODAY!

MOSS ELECTRONIC DISTRIBUTING CO., INC. Dept. D-402, 3849 Tenth Ave., New York 34, N.Y.

Please send me the units checked. I agree to pay down payment within 10 days and to pay the monthly balance as shown. It is understood there will be no finance or interest charges added. It is further understood that should I fail to make payment when due, the full unpaid balance shall become immediately due and payable.

- ☐ Model TW-11.. Total Price \$47.50 \$11.50 within 10 days. monthly for 6 months.
- Model 76Total Price \$26.95 \$6.95 within 10 days. Balance \$5.00 monthly for 4 months.
- Model TD-55 ... Total Price \$26.95 \$6.95 within 10 days. Balance \$5.00 monthly for 4 months.
- Model TV-50 Total Price \$47.50 \$11.50 within 10 days. Balance \$6.00 monthly for 6 months.
- ☐ Model TV-40.....Total Price \$15.85 \$3.85 within 10 days. Balance \$4.00 monthly for 3 months.
- ☐ Model 670-A ... Total Price \$28.40 \$7.40 within 10 days. Balance \$3.50 monthly for 6 months.
- Model 70 ... Total Price \$15.85 \$3.85 within 10 days. Balance \$4.00 monthly for 3 months.
- Model TV-12... Total Price \$72.50 \$22.50 within 10 days. Balance \$10.00 monthly for 5 months.


Address

City

ZoneState......

All prices net, F.O.B., N. Y C.

Ramerican adio



SHIPPFN NN APPR NO MONEY WITH ORDE NO C.O.D

New Model IT'S A CONDENSER BRIDGE IT'S A RESISTANCE BRIDGE

IT'S A SIGNAL TESTER IT'S A TV ANTENNA TESTER

CAPACITY BRIDGE SECTION

4 Ranges: .0001 Microfarad to .005 Microfarad: .001 Microfarad to .5 Microcrofarad; 001 Microfarad to .5 Microfarad, .1 Microfarad to 50 Microfarads; 20 Microfarads to 1000 Microfarads. Will also measure the power factor of all con-densers from .1 to 1000 Microfarads.

RESISTANCE BRIDGE SECTION

2 Ranges: 100 ohms to 50,000 ohms;

10,000 ohms to 5 megohms.

SIGNAL TRACER SECTION

With the use of the R.F. and A.F. Probes included with the Model 76, you can

Specifications stage gain measurements, locate make signal loss in R.F. and Audio stages, calize faulty stages, lacate distortion and

hum, etc. Loss of sync., snow and instability are only a few of the faults which may be due to a break in the antenna, so why not check the TV antenna first? Locates a break in any TV antenna and measures the location of the break in feet from the set terminals

Complete with R.F. and A.F. \$2695 probes and test leads

Superior's New

Model TV-50

7 Signal Generators in One!

R.F. Signal Generator for A.M.

R.F. Signal Generator for F.M.

Audio Frequency Generator

Marker Generator R. F. SIGNAL GENERATOR: 100 Kilocycles

to 60 Megacycles on fundamentals and from 60 Megacycles to 180 Megacycles on powerful harmonics.

VARIABLE AUDIO FREQUENCY GENERA-TOR: Provides a variable 300 cycle to 20,-000 cycle peaked wave audio signal.

MARKER GENERATOR: The following markers are provided: 189 Kc., 262.5 Kc., 456 Kc., 600 Kc., 1000 Kc., 1400 Kc., 1600 Kc., 2000 Kc., 2500 Kc., 3579 Kc., 4.5 Mc., 5 Mc., 10.7 Mc., 3579 Kc. is the color burst frequency.) **✓** Bar Generator

Color Dot Pattern Generator

✓ Cross Hatch Generator

BAR GENERATOR: Pattern consists of 4 to 16 horizontal bars or 7 to 20 vertical

DOT PATTERN GENERATOR (FOR COLOR TV): The Dot Pattern projected on any color TV Receiver tube by the Model TV-50 will enable you to adjust for proper color convergence.

CROSS HATCH GENERATOR: The pattern consists of non-shifting harizontal and vertical lines interlaced to pro-

vide a stable cross-hatch effect. \$
Complete with shielded leads

BEFORE you buy! THEN if satisfactory pay in easy, interest free, monthly payments. See coupon inside.

REPLY CARD BUSINESS

No Postage Stamp Necessary if Mailed in the U.S.

POSTAGE WILL BE PAID BY -

MOSS ELECTRONIC DIST. CO., INC.

3849 TENTH AVENUE

NEW YORK 34, N.Y.

FIRST CLASS Permit No. 61430

New York, N. Y.

VIA AIR MAIL



We invite you to try before you buy any of the models described on this and the preceding pages. If after a 10 day trial you are completely satisfied and decide to keep the Tester, you need send us only the down payment and agree to pay the balance due at the monthly indicated rate. (See other side for time payment schedule details.)

NO INTEREST OR FINANCE CHARGES ADDED!

If not completely satisfied, you are privileged to return the Tester cancelling any further obligation.

SEE OTHER

CUT OUT AND MAIL TODAY!

canradiohistor