# Popular Electronics®


Fun Projects • Video Games on Oscilloscopes

- An Audio Sound-Effects Machine
- LED Traffic Lights for Model Cars

Listening to the New Super-LP Records

# Facsimile Transmission by Telephone

How Electronics
Delivers Documents
and Illustrations





64330 0149 66HZZI98 MM 969099

KR-6050 AM-FM Stereo Receiver

issue

RS-M33 Cassette Deck

From the grandest opera to the Grand Ole Opry. A lot of FM stations play a lot of different music yet still have one thing in common: The need for uncommonly accurate turntables. That's why so many FM stations use Technics direct drive turntables.

That professionals use Technics direct drive turntables is really not surprising. What is, is that now you can get professional performance in Technics quartz-synthesizer MK2 Series: The SL-1800 manual, the SL-1700 semi-automatic and the SL-1600 fully automatic.

Wow & Flutter	Rumble	Speed Accuracy	Start-up Time
0.025% WRMS	–78 DIN B	± 0.002%	1/4 rotation

As you can see, they all have impressive performance. But with Technics MK2 Series, you also get impressive advances in electronics. Like a quartz-synthesizer pitch control. As you vary the pitch it's instantaneously displayed by 13 LED's in exact 1% increments. That makes life easy.

So does the SL-1600 MK2's infrared disc-size sensor. Just place a disc on the platter, press the start button and immediately an infrared ray activates the micro-computer. Then the Technics precision gimbal-suspension tonearm automatically sets down in the lead-in groove.

And for double protection against acoustic feedback, Technics precision aluminum diecast base has a double-isolated suspension system. One damps out vibration from the base, the other from the tonearm and platter.

The MK2 Series. You don't have to be a radio station to afford performance good enough for a radio station.

# **Technics**

# Your next turntable should be as accurate as the ones many radio stations use.



CIRCLE NO. 56 ON FREE INFORMATION CARD



# Bone Fone

A new concept in sound technology may revolutionize the way we listen to stereo music.

The Bone Fone surrounds your entire body with a sound almost impossible to imagine.

You're standing in an open field. Suddenly there's music from all directions. Your bones resonate as if you're listening to beautiful stereo music in front of a powerful home stereo system.

But there's no radio in sight and nobody else hears what you do. It's an unbelievable experience that will send chills through your body when you first hear it.

#### **AROUND YOU**

And nobody will know you're listening to a stereo. The entire sound system is actually draped around you like a scarf and can be hidden under a jacket or worn over clothes.

The Bone Fone is actually an AM/FM stereo multiplex radio with its speakers located near your ears. When you tune in a stereo station, you get the same stereo separation you'd expect from earphones but without the bulk and inconvenience. And you also get something you won't expect.

#### INNER EAR BONES

The sound will also resonate through your bones—all the way to the sensitive bones of your inner ear. It's like feeling the vibrations of a powerful stereo system or sitting in the first row listening to a symphony orchestra—it's breathtaking.

Now you can listen to beautiful stereo music everywhere—not just in your living room. Imagine walking your dog to beautiful stereo music or roller skating to a strong disco beat.

You can ride a bicycle or motorcycle, jog and even do headstands—the Bone Fone stays on no matter what the activity. The Bone Fone stereo brings beautiful music and convenience to every indoor and outdoor activity without disturbing those around you and without anything covering your ear.

#### SKI INVENTION

The Bone Fone was invented by an engineer who liked to ski. Every time he took a long lift ride, he noticed other skiers carrying transistor radios and cassette players and wondered if there was a better way to keep your hands free and listen to stereo music.

So he invented the Bone Fone stereo. When he put it around his neck, he couldn't believe his ears. He was not only hearing the music and stereo separation, but the sound was resonating through his bones giving him the sensation of standing in front of a powerful stereo system.

#### AWARDED PATENT

The inventor took his invention to a friend who also tried it on. His friend couldn't believe what he heard and at first thought someone was playing a trick on him.

The inventor was awarded a patent for his idea and brought it to JS&A. We took the idea and our engineers produced a very sensitive yet powerful AM/FM multiplex radio called the Bone Fone.

The entire battery-powered system is selfcontained and uses four integrated circuits and two ceramic filters for high station selectivity. The Bone Fone weighs only 15 ounces, so when worn over your shoulders, the weight is not even a factor.

#### **BUILT TO TAKE IT**

The Bone Fone was built to take abuse. The large 70 millimeter speakers are protected in flexible water and crush resistant cases. The case that houses the radio itself is made of rugged ABS plastic with a special reinforcement system. We knew that the Bone Fone stereo may take a great deal of abuse so we designed it with the quality needed to withstand the worst treatment.

The Bone Fone stereo is covered with a sleeve made of Lycra Spandex—the same material used to make expensive swim suits, so it's easily washable. You simply remove the sleeve, dip it in soapy water, rinse and let the sleeve dry. It's just that easy. The entire system is also protected against damage from moisture and sweat making it ideal for jogging or bicycling.

The sleeve comes in brilliant Bone Fone blue—a color designed especially for the system. An optional set of four sleeves in orange, red, green and black is also available for \$10. You can design your own sleeve using the pattern supplied free with the optional kit.

#### YOUR OWN SPACE

Several people could be in a car, each tuned to his own program or bring the Bone Fone to a ball game for the play by play. Cyclists,

joggers, roller skaters, sports fans, golfers, housewives, executives—everybody can find a use for the Bone Fone. It's the perfect gift.

Why not order one on our free trial program and let your entire family try it out? Use it outdoors, while you drive, at ball games or while you golf, jog or walk the dog. But most important—compare the Bone Fone with your expensive home stereo system. Only then will you fully appreciate the major breakthrough this product represents.

#### **GET ONE SOON**

To order your Bone Fone, simply send your check or money order for \$69.95 plus \$2.50 postage and handling to the address shown below. (Illinois residents add 5% sales tax.) Credit card buyers may call our toll-free number below. Add \$10 if you wish to also receive the accessory pack of four additional sleeves.

We'll send you the entire Bone Fone stereo complete with four AA cell batteries, instructions, and 90-day limited warranty including our prompt service-by-mail address.

When you receive your unit, use it for two weeks. Take it with you to work, or wear it in your car. Take walks with it, ride your bicycle or roller skate with it. Let your friends try it out. If after our two-week free trial, you do not feel that the Bone Fone is the incredible stereo experience we've described, return it for a prompt and courteous refund, including your \$2.50 postage and handling. You can't lose and you'll be the first to discover the greatest new space-age audio product of the year.

Discover the freedom, enjoyment, and quality of the first major breakthrough in portable entertainment since the transistor radio. Order a Bone Fone stereo at no obligation, today.

Pending FCC approval



© JS&A Group, Inc., 1979

# SALE of Regency

Communications Electronics." world's largest distributor of radio scanners. is pleased to announce that all Regency brand scanners are on sale during our world's biggest scanner sale. From now until January 31, 1980, you can save hundreds of dollars during our multi-million dollar scanner sale!

Even the new Regency models K500, M100 and R-804 are on sale. If you don't own at least one scanner, your missing all the action of police, fire, marine and government transmissions. Since you can monitor most business or government broadcasts in your area, it's like listening to a party line full of vital information.

Since CE distributes more scanners worldwide than anyone else, we can give you rock bottom prices. Our warehouse facilities are equipped to process over 1,000 Regency scanner orders per week and our order lines are always staffed 24 hours. We also export Regency scanners to more than 300 countries and military installations. Almost all items are in stock for immediate shipment, so save now and get a Regency scanner during the world's largest scanner sale!

# NEW! Regency® K500 List price \$399.00/CE price \$259.00 40 Channel • Synthesized • Service Search

Digital count • Weather with tone alert
Search/Store • Priority Channel • AC/DC
Frequency range: 30-50, 144-174, 440-512 MHz.
The new Regency Touch K500 is an advanced synthesized scanner with many new features. In addition to the conventional no-crystal touch entry programming for 40 channels, there are over 500 preprogrammed channels for receiving selected services such as police, fire, marine and mobile phone. It's like having an accurate frequency directory built into your scanner. The K500 will also find new frequencies in your area and store them in memory so you may enjoy them later. There is a built in digital clock that also functions as an alarm

clock to wake you to a 60 second beep.

When you activate the priority feature, you can program calls coming in on your favorite frequency to override all others. If you have a National Weather Service transmitter in your area, the K500 can alert you to severe weather warnings. The count" feature, automatically counts the number of transmissions on each channel to determine the most active frequencies. The Touch K500...for those who won't settle for anything less than

Regency® K100
List price \$279.00/CE price \$179.00
10 Channels • Crystalless • Searches Wood Cabinet . AC/DC . Delay feature

Frequency range: 30-50, 144-174, 440-512 MHz The Regency Touch K100 brings the versatility of a totally synthesized scanner within anyone's reach. It's the lowest cost no-crystal scanner that we have ever offered. By merely touching the pressure pads, you can receive any one of 15,757 frequencies. The possibilities are endless. Imagine putting the whole world of police, fire, weather, emergency broadcasts and more at the tip of your finger. The Regency Touch K100...where computer control brings new dimensions to scanning



**NEW! Improved Regency K500** 

#### The World's biggest NEW! Aircraft Regency 720-A



## **NEW!** Aircraft radio Regency® Touch 720-A List price \$349.00/CE price \$229.00 16 channels • Two separate priority channels

AC/DC ● Search or Scan ● Synthesized Frequency range: 108-136 MHz.

The new Regency Digital Flight Scan uses advanced computer circuitry to put any civil aircraft navigation or communications frequency at the tip of your finger. From Lear Jet to DC-10 you'll hear it all.

You can store your favorite frequencies in the sixteen

channels then watch the LED's sequentially scan for a call. There's even a two channel priority scan function. So you can listen for bone chilling "maydays" on 121.5 MHz., plus any other frequency of your choice.

NEW! Regency® M100
Available February - March, 1980
List price \$279.00/CE price \$179.00
10 Channels • Backlighted Program Panel
Synthesized • Priority • AC/DC • Searches
Frequency range: 30-50, 144-174, 440-512 Mhz.

The Regency Touch M100 provides the ease of computer controlled, touch-entry programming in a compact sized scanner for use at home or on the road. Enter your favorite public service frequencies by simply touching the numbered pressure pads. You'll even hear a "beep" tone to ensure you've entered a command. The multi-function digital display shows channel numbers during the scan mode, channel and frequency when a call is received, loss of power, delay function status, channel lockout and search mode selection. In addition to scanning the programmed channels, the M100 has the ability to search through an entire band for an active frequency. When a call is received, the frequency will appear in the digital display. Special features of the M100 include: channel 1 priority, scan or search delay and a brightness switch for day or night operation. Reserve your *Regency* Touch M100 now for February March, 1980 delivery

Regency® E-106
List price \$149.00/CE price \$99.00
Performance and Priority in one Scanner
Frequency range: 30-50, 146-174, 450-512 MHz. Easy. That's the word to describe the Regency E-106 scanner. First, easy crystal access is made possible through a special bottom panel. Second, listening to your favorite frequency is easy with the Priority feature on channel one. An all-new wood grain cabinet and smart control panel design make the Regency E-106 one of the best looking scanners around. Not to mention that you get ten crystal controlled channels to listen in on police, fire and emergency calls. Crystal certificates #A-135cc are \$4.00 each.

Regency® R-106
List price \$129.00/CE price \$85.00
Hear 10 channel action at home or on the go.
Frequency range: 30-50, 146-174, 450-512 MHz. A versatile scanner, the Regency R-106 is built to provide maximum reception at home or on the road AC/DC power cords for versatility of operation from almost anywhere. External speaker jack, external

# antennajack and mobile mounting bracket are standard.

New! Regency® R-804
List price \$119.00/CE price \$79.00
The first full feature budget priced scanner.
Frequency range 30-50, 146-174, 450-512 MHz.

Value. That's the word that best describes the R-804. Because this is the first full-featured scanner that has ever been offered at such a low price. You'll hear all the action of police, fire, weather, and emergency calls on a full eight channels. Crystals are easily inserted and programmed through a flip-top panel. Supplied with detachable, swivel mount antenna and AC power cord AC only. Also order crystal certificates at \$4.00 each.



Lowest Cost! Regency K100

CIRCLE NO. 1 ON FREE INFORMATION CARD

#### INCREASED PERFORMANCE ANTENNAS

If you want the utmost in performance from your Regency scanner, it is essential that you use an external antenna We have six base and mobile antennas specifically designed for receiving all bands. Order #A60 is a magnet mount mobile antenna. Order #A61 is a gutter clip mobile antenna. Order #A62 is a trunk-lip mobile antenna. Order #A63 is a % inch hole mount. Order #A64 is a % inch snap-in mount, and #A70 is an all band base station antenna. All antennas are \$25.00 and \$3.00 for UPS shipping in the continental United States.

#### TEST A REGENCY SCANNER FREE

Test any Regency brand scanner purchased from Communications Electronics\* for 31 days before you decide to keep it. If for any reason you are not completely satisfied, return it in new condition with all parts in 31 days, for a courteous and prompt refund (less shipping and handling charges).

#### NATIONAL SERVICE BY MAIL

With your Regency scanner, you will receive a complete set of simple operating instructions and a one year limited warranty. If service is ever required for any Regency scanner, just send your receiver to Regency at their headquarters in Indiana for prompt repair.

#### BUY IN QUANTITY - SAVE EVEN MORE

As incredible as our sale prices are on Regency scanners, you can save even more when you order in quantity or in our incentive program. Order one extra scanner with your order, save 1%. Order two extra scanners, save 2%. You can save up to 5% when you order five or more extra scanners at the

#### **BUY WITH CONFIDENCE**

All Regency scanners are extraordinary scanning instruments. They provide virtually any scanning function that the most professional monitor could require. To get the fastest delivery from CE of any Regency scanner, send or phone your order directly to our Scanner Distribution Center." Be sure to calculate your price using the CE prices in this ad. Michigan residents please add 4% sales tax. Written purchase orders are accepted from approved government agencies and most well rated firms at a 10% surcharge for net 30 billing. All sales are subject to availability. All sales on accessories are final. Prices and specifications are subject to change without notice. Out of stock items will be placed on backorder automatically unless CE is instructed differently. International orders are invited with a \$10.00 surcharge for special handling in addition to shipping charges. All shipments are F.O.B. Ann Arbor, Michigan. No COD's please. Cashier's checks will be processed immediately and receive an order priority number. Personal checks require three weeks bank clearance.

Mail orders to: Communications Electronics;
Box 1002, Ann Arbor, Michigan 48106 U.S.A. Add
\$5.00 per scanner for U.P.S. ground shipping,
\$9.00 for faster U.P.S. air shipping or \$30.00 for
overnight delivery to most major U.S. cities via
Federal Express or Airborne Air Freight. If you have a Master Charge or Visa card, you may call anytime a Master Charge or visa card, you may car anytime and place a credit card order. Order toll free 800-521-4414. If you are outside the U.S. or in Michigan, dial 313-994-4444. You may also order via TWX 810-223-2400. Dealer inquiries invited. All order lines at Communications Electronics are staffed 24 hours

Since this multi-million dollar scanner sale the world's largest, please order today at no obligation to assure a prompt order confirmation and delivery.

When you follow the leader to real excitement, your journey ends at Communications Electronics

Autoprogramming, "Scanner Distribution Center" and CE logos are trademarks of Communications Electronics." Regency is a federally registered trademark of Regency Electronics Inc.

Copyright 1979 Communications Electronics









854 Phoenix Box 1002 Ann Arbor, Michigan 48106 U.S.A. Call TOLL-FREE (800) 521-4414 or outside U.S.A. (313) 994-4444

We're first with the best.™

POPULAR ELECTRONICS

**Construction Articles** 

Columns



Feature Articles	
FAX:THE QUIET GIANT / Daniel M. Costigan ————————————————————————————————————	39
COMPUTER-AIDED MORSE-CODE PRACTICE / Terry Mayhugh ———————————————————————————————————	64
SUPER DISCS/ Harold A. Rodgers————————————————————————————————————	71
ENGLISH BROADCASTS AUDIBLE IN NORTH AMERICA / Glenn Hauser	88
POPULAR ELECTRONICS 1979 ANNUAL INDEX	99

#### About the cover:

The electronic transmission of text and graphics over phone lines is becoming increasingly popular.

Photo by Justin Kerr

JOSEPH E. MESICS Publisher	
ARTHUR P. SALSBERG Editorial Director	
LESLIE SOLOMON Technical Director	

JOHN J. McVEIGH Technical Editor

JOHN R. RIGGS Managing Editor

HAROLD A. RODGERS

Senior Editor

ALEXANDER W. BURAWA

Features Editor

EDWARD I. BUXBAUM Art Director

ANDRE DUZANT

Technical Illustrator

**CARMEN VELAZQUEZ** Production Editor

**BETTY LOUISE KNOWLES** Editorial Assistant

Contributing Editors erlin, Lou Gerner, Glenn Hause Julian Hirsch, Forrest Mims

JEFF NEWMAN

Assistant to the Editor

LINDA BLUM

Advertising Service Manager

MARIE MAESTRI Executive Assistant

EDGAR W. HOPPER Publishing Director

FUN PROJECTS FOR THE NEW YEAR A LED TRAFFIC LIGHT / Ray Wilkins  For model railroad and car layouts.	51
PLAY VIDEO GAMES WITH "SCOPE-ONG" / Al Plavcan  Convert your oscilloscope to a video display for electronics games.	56
THE AUDIO ARTIST/ Jim Barbarello	60 75
RADIOTELETYPE READER FOR SHORTWAVE RECEIVERS, PART 2 / George Steber Construction, alignment and use.	75

	4.0
STEREO SCENE / Harold A. Rodgers	16
Specifications and Beyond. II.	
EXPERIMENTER'S CORNER / Forrest M. Mims	85
Modifying Calculators.	
COMPUTER BITS / Leslie Solomon	92
New Developments in Bubble Memories.	
SOFTWARE SOURCES / Leslie Solomon	96
PROJECT OF THE MONTH/ Forrest M. Mims	98
Pseudorandom Number Generator	

Julian Hirsch Audio Reports	
KENWOOD MODEL KR-6050 AM/FM RECEIVER	22
TECHNICS MODEL RS-M33 CASSETTE DECK	30

#### **Electronic Product Test Report 1** 82 KROHN-HITE MODEL 1200 SWEEP GENERATOR \_

<b>Departments</b>	THE COLUMN TWO IS NOT THE OWNER.
EDITORIAL / Art Salsberg	4
Decade of the Hand-Held Calculator.	
LETTERS	6
OUT OF TUNE	6
STOCKING STUFFERS	
ELECTRONICS LIBRARY	
OPERATION ASSIST	
ADVERTISERS INDEX	
PERSONAL ELECTRONICS NEWS	118

POPULAR ELECTRONICS (ISSN 0032-4485); Published monthly by Ziff-Davis Publishing Company, at One Park Avenue, New York, NY 10016. Philip B. Korsant, President, Selwyn Taubman, Treasurer; Philip Sine, Secretary, One year subscription, U.S. and Possessions, \$13.00; Canada, \$16.00; all other countries, \$18.00, cash orders only, payable in U.S. currency. COPYRIGHT \*\* 1979 BY ZIFF-DAVIS PUBLISHING COMPANY, ALL RIGHTS RESERVED.

# **Popular Electronics**\*

ZIFF-DAVIS PUBLISHING COMPANY Editorial and Executive Offices One Park Avenue, New York, New York 10016 212-725-3500 Joseph E. Mesics (725-3568) John J Corton (725-3578)

> Midwestern Office Ted Welch Suite 1400, 180 N. Michigan Ave. Chicago, IL 60601 (312 346 2600)

Bonnie B. Kaiser, Eastern Adv. Mgr., (725-3580)

Western Office 3460 Wilshire Blvd , Los Angeles CA 90054 213-387 2100

Western Representative. Norm Schindler 7050 Owensmouth Ave . #209 Canoga Park, CA 91303 (213 999-1414)

Japan: James Yagi. Oli Palace Aoyama, 6 25, Minami Aoyama, 6 Chome, Minato-Ku Tokyo 407-1930/6821, 582-2851

ZIFF-DAVIS PUBLISHING COMPANY Philip B Korsant, President Furman Hebb. Executive Vice President Phillip T. Heffernan, Sr. Vice President Edward D. Muhlfeld, Sr. Vice President Philip Sine, Sr. Vice President, Secretary Lawrence Sporn, Vice President, Circulation and Marketing Richard Friese. Sr. Vice President Baird Oavis, Vice President, Production George Morrissey, Vice President Sydney H. Rogers, Vice President Sidney Holtz, Vice President Albert S. Traina, Vice President Paul H. Chook, Vice President Edgar W\_Hopper, Vice President Robert N. Bavier, Jr., Vice President Selwyn Taubman, Treasurer

W Bradford Briggs, Vice Chairman

ZIEE CORPORATION William Ziff, Chairman l. Martin Pompadur, President Hershel B. Sarbin, Executive Vice President

POPULAR ELECTRONICS, December 1979, Volume 16, Num ber 6. Published monthly at One Park Avenue, New York, NY 10016 One year subscription rate for U.S. and Possessions. \$13.00. Canada, \$16.00, all other countries, \$18.00 (cash orders only, payable in U.S. currency). Second class postage paid at New York, NY and at additional mailing offices. Authorized as second class mail by the Post Office Department, Ot tawa. Canada, and for payment of postage in cash POPULAR ELECTRONICS including ELECTRONICS WORLD.

Trade Mark Registered Indexed in the Reader's Guide to Periodical Literature

COPYRIGHT c 1979 BY ZIFF-DAVIS PUBLISHING COMPANY

ALL RIGHTS RESERVED

Ziff-Davis also publishes Boating, Car and Driver, Cycle, Flying, Popular Photography, Skiing, Stereo Review, Electronic Experimenter's Handbook, Tape Recording & Buying Guide, Stereo Directory & Buying Guide, and Communications Hand-

Material in this publication may not be reproduced in any form without permission. Requests for permission should be directed to Jerry Schneider Rights and Permissions. Ziff-Davis Publishing Co., One Park Ave. New York, NY 10016

Editorial correspondence: POPULAR ELECTRONICS, 1 Park

Ave New York, NY 10016 Editorial contributions must be accompanied by return postage and will be handled with reasonable care, however, publisher assumes no responsi bility for return or safety of manuscripts, art work, or models

Forms 3578 and all subscription correspondence: POPULAR ELECTRONICS, Circulation Dept., P.O. Box 2774, Boulder, CO 803D2 Please allow at least eight weeks for change of address. Include your old address, enclosing, if possible, an address label from a recent issue

The publisher has no knowledge of any proprietary rights which will be violated by the making or using of any items disclosed in this issue









#### DECADE OF THE HAND-HELD CALCULATOR

Can you imagine a world without hand-held calculators? They're among the most pervasive electronic products in the U.S. today. About 50-million of them, in fact, have been sold in the last two years. Yet, the first one was introduced only nine years ago-two years after Armstrong walked on the moon! And Hewlett-Packard debuted the first programmable model two years

So here we are with a recently developed product, based on an ever-evolving electronic technology, that is now part of our lives. There seems to be a hand-held calculator for virtually every need. Yesterday's \$100 four-function model is today's \$5 throwaway. There are also low-cost scientific models, programmable units that can hack it against computers, paper-thin ones to carry in a pocket; wristwatch models that are right there when you want them; learning-aid types to teach children math; you name it.

Shopping for a hand-held calculator, therefore, can be a challenging experience. Should you get an LCD or LED display? Should it have an algebraic Operating System or a Reverse Polish Notation one, the latter developed by Jan Lukasiwicz in 1951? (If it doesn't have an equal sign, it's likely to be the latter.) Would it be useful to have one with CMOS circuitry to hold memory even when the unit is switched off? How many memory registers? And what about size, key-pad type, preprogram cards, price, etc.?

Morever, new developments in calculator design continue to pour out of the labs, attracting buyers who already own a few models. For example, my family of four owns five hand-held calculators at this time, yet I'm looking hungrily at an HP-41C hand-held calculator system as well as Sharp's EL-5101 rolling writer model. (But then I'm also intrigued by an extension of calculators/computers—the hand-held language translator, especially Texas Instruments' model that displays foreign words and pronounces them for you too!)

Most people, it seems, don't take full advantage of a hand-held calculator's capability. That's a shame. The situation can be corrected, though, by investigating books relating to calculators. TI's Learning Center has a fine one, Understanding Calculator Math. Matrix's Sippl and Sippl Programmable Calculators is another interesting text. It analyzes various models. If scientific analysis is your bag, try Wiley-Interscience's Scientific Analysis On The Pocket Calculator by Jon M. Smith. A fine book on programming is Prentice-Hall's How to Program Your Programmable Calculator, with 160 examples and exercises in a variety of fields. Consider, too, TI's Sourcebook for Programmable Calculators, which includes large sections on using a programmable for music theory and biomedical engineering, among others.

As one who taught students how to use a slide rule (remember the "slip stick"?) many years ago, I'm especially intrigued by the utility, power, low cost, and portability of today's crop of hand-held calculators. However, the end is surely not in sight. Observing new devices in the development stage, I would be truly disappointed if the hand-held calculator did not become the hand-held computer some time in the 1980s.

Best Wishes for a Jorous Polidar Season and a Happy New Pear

At Salsherg



#### STEP UP TO A C4P FROM OHIO SCIENTIFIC

You know about computers. In fact, you probably own one now. One that you might be thinking of expanding, we have a petter idea. Take a giant step in othe personal computing future with an amazing, new C4P from Ohio Scientific.

## SPEED SEPARATES THE COMPUTERS FROM THE TOYS

The C4P MF has execution speed that is twice as fast as Apple II or Commodore PET and over THREE times as fast as TRS-80. They are many times faster than the recently introduced flock of video game type computers. And, as if that weren't fast enough, the C4P nearly doubles its speed when equipped with the GT option.

Just look at the back panel of the C4P MF.



All the I/O you'll ever need!

Apple II Commodore PET, TRS 80, aria Alan B)Dara resusered trade names of Apple
omp-ster inc., "Commodore Business Nachines Etc., Ropo Shack, Alari, respectively.

SOUND

- 1—programmable tone generator 200 20KHz
- 1—E bit companding digital to analog converter for music and voice cutput.

#### HUMAN INPUT EXPANSION

2—8 axis joystick interfaces 2—10 key pad interfaces

#### HOME INTERFACE

1-AC-12 AC remote control interface

#### DISPLAY

32 x 64 with upper and lower case 2048 Characters. 256 x 512 effective Graphic Points 16 Colors

#### SOFTWARE

Ohio Scientific offers a comprehensive library of both systems and applications software for the C4P.

The C4P is an outstanding premium computer — years ahead of the market. We know because there's nothing quite like it for the price, anywhere. And probably won't be for a very long time.

CIRCLE NO. 45 ON FREE INFORMATION CARD

www.americanradiohistory.com

#### C4P 5698

EF BASIC-in-ROM, 8K of static RAM and audio cassette interface. Can be directly expanced to 32K static RAM and wo mini-floopy disks.

#### C4P MF \$1695


All the features of the C4P plus real time clock, home security system interface, modem interface, printer interface, 16 parallel lines and an accessory BUS. The C4P MF starts with 24K RAM and a single mini-floppy and can be directly expanded to 48K and two mini-floppies. Over 45 diskettes now available including games, personal, business, educational and home control applications programs as well as a real time operating system, word processor and a data base management system.

Computers come with keyboards and floppies where specified Other equipment shown is optional.

#### OHIO SCIENTIFIC

1333 S. Chillicothe Road Aurora, Ohio 44202 (216) 562-3101

# \$140 Gets It All.



We just knocked down the last reasons for not going digital in a multimeter. Fast continuity measurement. And price.

Beckman's exclusive Insta-Ohms™ feature lets you do continuity checks as fast as the analogs. And Beckman's superior technology and experience let you own this beauty for such a reasonable price.

Of course you get a lot more. Like 7 functions and 29 ranges including 10 amp ac/dc current capability. 0.25% Vdc accuracy. In-circuit resistance measurements and diode/transistor test function. Two years' typical operation from a common 9-volt battery. In other words, all the features you want in one hand-held unit of exceptional good looks and design.

With 1500 Vdc overload protection, 100% instrument burn-in, plus rugged, impact-resistant case, you're assured of the utmost in dependability and long-term accuracy. You get a tough meter that keeps on going, no matter how tough the going gets.

So visit your dealer today and get your hands on the DMM that does it all. Or call (714) 871-4848, ext. 3651 for your nearest distributor.





#### **POCKET-SIZE COLOR ORGAN**

The "Hand-Held LED Spectrum Analyzer" (September 1979) has a more common use than that mentioned in the article. By changing the display-board pattern from rows and columns to a group of concentric circles, each of a different color LED, a color organ can be produced for much less than the cost of most commercial color organs. Also, the "color organ" is small enough to fit into a pocket. —Kenneth Lorber, Washington, DC.

#### TV PROBLEMS INTERCHANGED

You have undoubtedly noticed by now that the diagram with the first problem in "Ten Uncommon TV-Receiver Problems" (October 1979) has to do with the sixth problem on page 60.—Glen McDougal, Osage, MO.

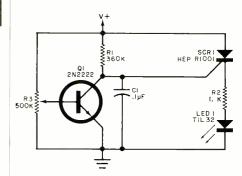
#### CHANGE OF SUPPLIER

Many thanks for mentioning my book, Home Recordings for Musicians, in the October 1979 Electronics Library column. I would like to point out, however, that Guitar Player Books, listed as the supplier, is no longer in business. Any reader who wishes to obtain this book can do so from Music Sales Co , 33 West 60 St., New York, NY 10023.—Craig Anderton, Clayton, CA.

#### MISSING DIAGRAM

In "Tips & Techniques" for October 1979, the "Low Voltage Indicator" diagram was omitted.— S. Lay, Huntington Beach, CA.

Sorry, Here it is. -Ed.



# Out of Tune

In "NASA Motor-Control Circuit Cuts Electric Cost" (October 1979), the lengths of wire necessary to fabricate *R1* (under "Construction" on page 43) should be 9" of #22 or 10" of #24.

# First aid.

When digital circuitry isn't behaving as regically as it should, you need answers—fast. A buick, unambiguous look at what's happening. To show you at a glance the state of any point or port in the circuit.

To show you at a glance the state of any point or port in the circuit.

That's the logic behind our logic probes. A pocket-size, circuit-powered family of multi-family instruments that dramatically cut the time (and cost) of diagnosing ogic.

They're quick enough to catch narrow pulses, one-shot events and transitions—to 10 nanosecones and past 50 MHz—that even last scopes might miss. They help keep track of pulse trains, even approximate the duty cycles of asymmetrical waveforms.

All with higher speed, precision, versatility and economy than any other testing method (or any other log c probes, that matter).

Available singly or in Logic Analysis Test Kits, with cur Logic Monitors and Digital Pulser, CSC logic probes dramatically simplify maintenance and field service—as well as design, production and education.

CSC logic proces. When it comes to digital testing inc wonder so many people come to us



CSC logic probes capture pulses as narrow as 10 nanoseconds, to over 50 MHz. Priced from \$28.00 to \$77.00\*.

Smarter tools for testing and design.


CONTINENTAL SPECIALTIES CORPORATION

70 Fulton Terr., New Haven, CT 06509 (203: 624-2103, TMX 710-465-1227 OTHER OFFICES: San Francisco (415) 421-8872, TWX 910-372-7992 Europe: CSC UK LTD. Phone Saffron-Walden 0799-21682. TLX 817477 Canada: Len Finkler Ltd., Ontaño



Call toll-free for details 1-800-243-6077 8:30AM-5:00PM Eastern Time

\*Suggested Ü.S. resale. Available at selected local distributors. Prices, specifications subject to change without notice. © Copyright 1979 Continental Specialties Corporation CIRCLE NO. 18 ON FREE INFORMATION CARD



is an experience that you will never forget Sometimes the first light you see in the sky is not a star, but a bright planet. Venus, Venus is just on the other side of the Sun from the Earth and will appear over the horizon as the sun sets

A sightseeing trip through space will help you understand the mysteries of the universe

#### **EARLY DISCOVERIES**

Galileo, the Italian astronomer, built his first telescope in 1609. It was a crude instrument. In fact, the most powerful telescope that Galileo ever built magnified objects only 33 times. Furthermore, it was possible to see only a small field of view, less than one-fourth of the diameter of the moon. Nevertheless, Galileo made some outstanding discoveries. He was able to see the rings of Saturn, four of the satellites of Jupiter and the mountains and craters

Today, we have come a long way since the days of Galileo. Scientists and Astronomers working together have developed the most advanced telescopes of our time to keep up with the ever increasing space activity in the heavens above

#### WE ANALYZED THE MARKET

There are several Celestial/Terrestrial Telescopes on the market, but most of them cost between \$480 and \$2,000. A few months ago we purchased a Terra Refractor-Zoom Telescope from Tasco Incorporated and discovered a superior quality instrument at an affordable

The new Terra Refractor-Zoom Telescope offers several innovations in the world of Astronomy. First, it is inexpensive - only \$199.95. Secondly, compared with others, its impressive specifications and its wide field of view gives you clear, bright images of the heavens or distant landscapes in any weather

Finally, it is a product with years of major telescopic technology behind it. The manufacturer of the Terra Refractor-Zoom Telescope has become the standard of the industry with more design — invention breakthroughs than any other company in the business.

#### JUDGE THE QUALITY YOURSELF

The precise craftsmanship and matchless versatility makes it ideal for the amateur or professional astronomer. You will appreciate the crisp, sharp, right-side-up images with the fully coated achromatic 60mm objective lens. 20X-60X zoom eye lens and 4X15 finderscope The new Terra Refractor-Zoom Telescope is considered by astronomers as a scope for all purposes. Its new special lens design increases the field of view at 1.000 yards from the normal 40 to 50 feet to a wide 8712 feet. The all metal telescoping tripod adjusts to 54 inches in height, while the rubber tipped feet and accessory tray add to the simplicity of operation. It keeps its celestial object centered during observation by compensating for the earth's rotation with a system of micro-adjustments for altitude and azimuth control. It is 211/2 inches long and has a total weight of 15 lbs. It comes complete with "Keys To Worlds Beyond" instruction booklet and the official "Rand McNally" outer space and moon maps

#### LIFE-TIME LIMITED WARRANTY

The Terra Refractor-Zoom Telescope comes with a life-time limited warranty on all parts and labor — backed by two substantial companies. Your Terra Refractor-Zoom Telescope should function properly for many years without a problem, but if it ever needs repair, there is a complete service-by-mail facility as near as your postman. Just slip it into its convenient mailer and send it back for repair - further reassurance that service and the quarantee was an important consideration in our decision.

#### PRICE BREAKTHROUGH

The new advanced Terra Befractor-Zoom Telescope is available from Chandler's for only \$199.95 complete with telescoping tripod, maps and all components. We suggest you order yours and try it out. Test it in your own back yard. Take it with you on trips to the mountains or the shore. Explore the exciting Space Frontier, Stars and Planets that you have only heard or read about before. After you have discovered how facinating our universe can really be - then decide if you want to keep it.

CIRCLE NO. 13 ON FREE INFORMATION CARD

There will be positively no questions asked and we will even refund our \$3.50 postage and handling charge. We want you to judge for yourself the truly outstanding quality of the telescope, before you decide

Tasco Incorporated is a substantial American company with over twenty years of manufacturing and importing the most advanced telescopic products known and Chandler's is one of America's innovative marketing companies specializing in unique products-additional assurance that your prudent investment is well secured

The Terra Refractor - Zoom Telescope comes in Two Models for your convenience The Model 88T Polar White has a 54 inch telescoping tripod and the Model 89T Ruby Red has a 66 inch telescoping tripod.

To order your Terra Refractor - Zoom Telescope, send your check for \$199.95 for the 88T Polar White Model with 54 inch telescoping tripod or \$219.95 for the 89T Ruby Red Model with 66 inch telescoping tripod along with \$3.50 per order for postage and handling (Virginia residents, please add 4% sales tax) to our address shown below or credit card buyers may call our 24-hour Toll-Free number below.

We will promptly ship your telescope, complete instructions, life-time parts and labor limited warranty, telescoping tripod and all components. Try your own adventure in astronomy and prove for yourself how remarkable the Terra Refractor-Zoom Telescope really is.

There's no risk when you can own the best. Order your Terra Refractor-Zoom Telescope with complete confidence, at no obligation

# Chandler's

Dept. LC. One Chandler Plaza, Box 137 Chantilly, Virginia 22021 (703) 631-1456

Call TOLL-FREE.....800-638-1287 In Maryland Call.... 800-492-1275 **ASK FOR OPERATOR #102** 


Chandlers, Inc., 1979

POPULAR ELECTRONICS

# Stocking Stuffers

#### Linear Tracking Turntable

An advanced gimbal suspension and linear-tracking tonearm allow Technics' Model SL-10 direct-drive turntable to be operated flat or upright on edge. The machine has the



same length and width as an LP's record jacket. Designed in two halves, the cabinet's upper half contains the tonearm, its drive system, and microcomputer control block, while the lower half has a direct-drive motor and PLL control circuit. To play, a record is loaded and the cabinet closed; operation is then fully automatic. Features include: built-in cartridge preamplifier; Technics' 310 moving-coil cartridge; auto lead-in and disc-size selection; search capability; auto repeat; auto stop and return; built-in 45-rpm adapter; and a dial scale that shows tonearm position on the record's surface. Power can be either ac line or 12 volts dc.

CIRCLE NO. 91 ON FREE INFORMATION CARD

# Heath "Electronic Weatherman"

Heath's microprocessor-based Model IWD-4001 (ID-4001 kit) digital Weather Computer gives time, date and past, present, and future weather data. It stores high and low temperatures, minimum and maximum baro-



metric pressures, peak and average winds, and date and time each occurred. It also calculates wind-chill factor and the rate at which barometric pressure changes to warn of storm fronts. A compact transmitter with infrared sensing devices mounts atop a TV antenna mast, while the computer console remains indoors. Ac operation with optional external battery for memory backup. \$369.95 kit; \$595 wired.

CIRCLE NO. 90 ON FREE INFORMATION CARD

#### Sansui Digital Receiver

Sansui's Model G-7700 receiver contains a true digital FM tuner and a 120-W/ch (8 ohms) power amplifier. A quartz time base,



frequency divider, and digital comparator in the FM tuner automatically lock in the signal. The patented circuitry is claimed to have a wider lock-in range than most PLL systems. FM sensitivity is 9.8 dBf (1.7 $\mu$ V); S/N is 76 dB; distortion, 0.1%; capture ratio, 1 dB; and selectivity, 70 dB. The AM section's frequency, although not digitally tuned, is digitally displayed. Amplifier response is dc to 200,000 Hz +0/-3 dB, and slew rate is 60 V/ $\mu$ s. Phono overload is 250 mV. A 15-segment LED bar display indicates instantaneous power in each channel. Full two-way, two-deck tape dubbing is built in. \$800.

CIRCLE NO. 92 ON FREE INFORMATION CARD

# CSC Digital Capacitance Meter

The line-powered Model 3001 3%-digit, 0.5-inch-high LED, bench-style capacitance meter from Continental Specialties Corp. can



measure from 1 pF to 199.9 µF, in nine ranges. Basic accuracy is rated at 0.1% on all but the two highest ranges, where accuracy is 0.5% of reading. A ZERO CAL control is provided for nulling out stray or cable capacitance, and can be adjusted over a 100-pF range. A unique dual-threshold scheme is the key to the instrument's accuracy.

CIRCLE NO. 93 ON FREE INFORMATION CARD

# Remote Phone Answering System

The dual-cassette Phone-mate Remote 930 telephone answering system from Communication Electronics has a built-in remote control feature that allows one to play back re-

corded messages via the telephone line from anywhere in the world by using a coded tone key. Other features include: a digital LED received-message counter, an Audio-Scan system that allows rapid location of messages, Controlled Voice Activation (C-VOX) that allows more messages to be recorded,



and ring adjust. A microprocessor-based failsafe systam provides self-correcting backup measures. The system, set up for automatic phone answering only, allows the user to record up to 30 seconds.

CIRCLE NO. 94 ON FREE INFORMATION CARD

# Portable Video Cassette Recorder

Portability in a VHS video cassette recorder can be enjoyed with Panasonic's Model PV-2200. This four-hour color VCR has de-



tachable electronic pushbutton vhf and uhf tuners. It can be programmed with up to four selections on any channel over a seven-day period. Features include: electronic digital clock/timer with on/off for preset recording; solenoid-operated pushbutton transport controls; r-f modulator (TV channels 3 and 4); ac-line/car battery/rechargeable battery (provided) powering option. Supplied with shoulder strap. \$1450.

CIRCLE NO. 95 ON FREE INFORMATION CARD

#### Alpine Car Tuner/Cassette Deck

Alpine's Model 7307 AM/FM tuner/cassette deck/preamplifier for cars features five-station preset tuning, Dolby noise reduction on tape, and automatic replay at end of rewind.

## Stocking Stuffers

It also has a noise-eliminator switch (N.E.S.), FeCr/CrO<sub>2</sub> tape selector, MUSIC SENSOR in fast forward and rewind, MUTE and LOUDness switches, automatic eject at end of play and fast forward and when ignition is turned off.



Separate BASS, TREBLE, and BALANCE controls, tone-bypass switch, and DIN connector round out features. Specifications:  $1.4\,\mu\text{V}$  FM usable sensitivity; 72 dB FM S/N ratio; 1.5 dB FM capture ratio; 40 to 16,000 Hz tape frequency response; 65 dB S/N on tape; 0.09% wow and flutter. \$380.

CIRCLE NO. 106 ON FREE INFORMATION CARD

#### **Crown 11-Band Equalizer**

Eleven bands of equalization are available from Crown's Model EQ-2 two-channel synergistic equalizer. Center frequencies are set at 20, 40, 80, 160, 320, 640, 1250, 2500, 5000, 10,000, and 20,000 Hz. Boost/cut



range is  $\pm$  15 dB, and each channel has its own frequency adjust control. The tone controls have  $\pm$  20-dB ranges, with bass hinge points adjustable from 180 to 1800 Hz and treble hinge points adjustable from 1000 to 10,000 Hz. There are also equalizer and tone-cancel master controls and overload indicators. Specifications: 20 to 20,000 Hz  $\pm$  0.1 dB frequency response with controls flat; 90 dB below rated output hum and noise; 0.01% IM distortion at rated output; 2.5 volts rms rated output. \$1095.

CIRCLE NO. 96 ON FREE INFORMATION CARD

# DSI Mini Frequency Counter

The pocket-size Model 500 HH 50-Hz to 500-MHz digital frequency counter from DSI Instruments, Inc. is claimed to provide the accuracy and readability of full-size counters. Rated accuracy is 1 ppm (TCXO time base) from 17° to 40°C (31° to 71° F). An eight-digit LED display features automatic decimal point shifting and zero blanking. Sensitivity is

rated at 30 mV from 100 Hz to 250 MHz and 50 mV from 250 to 450 MHz. Prescale input resolution is only 10 Hz in 0.1 second (1 Hz in 1 s). Input impedance is 1 megohm direct, 50



ohms prescaled, both into BNC connectors. The counter operates on a built-in rechargeable battery pack or ac power with an external battery eliminator/charger. 7%"H X 3½"W X 1¼"D (197 X 89 X 32 mm). Price is \$169.95.

CIRCLE NO: 108 ON FREE INFORMATION CARD

# Realistic Computer-Controlled CB Base Station

Radio Shack's Realistic Model TRC-459 40channel, digital LED readout, AM/SSB CB base station provides instant channel access by entering the channel number on a keyboard. Moreover, any five channels can be stored in memory and they or all 40 channels can be scanned for busy or clear channels. The SWR meter is digitally displayed, time in hours and minutes (12/24-hr format) is displayed separately. All controls (volume, r-f gain and tone) are slide-type potentiome-



ters. The unit also has a clock alarm, headphone jack, and PA provision. Rated sensitivity is  $0.5\,\mu\text{V}$  on AM,  $0.25\,\mu\text{V}$  on SSB for 10 dB (S + N)/N; adjacent-channel selectivity is 80 dB; image rejection is 80 dB or better. Requires 117 volts ac or 12 volts dc, positive or negative ground. \$439.95.

CIRCLE NO. 109 ON FREE INFORMATION CARD

# Hewlett-Packard Calculator "System"

Hewlett-Packard's hand-held, LCD-display HP-41C may well be the "dream" calculator you've always wanted. It offers some 130 functions and 400 lines of program memory or 63 data-storage registers and optional plug-in Memory Modules to expand programming power. Alphanumeric capability permits labelling of programs, functions, variables, and constants and allows prompting with words or sentences. Any standard function or program can be reassigned to any desired keyboard location. Even when power is off, the HP-41C "remembers" all program, data, and key assignments. Other features include up to 6 levels of subroutines, 10 conditional and 56 external flags, specific loop control,



indirect addressing, and local and global branching. \$295 for basic HP-41C; \$45 each for optional Memory and Application Modules; \$195 for "extra-smart" card reader; \$350 for thermal printer. Optional "Wand" input device for reading "bar codes" available soon.

CIRCLE NO. 110 ON FREE INFORMATION CARD

# Sony Stereo Cassette Deck

Sony's Model TC-K65 cassette deck features a metallic tape setting and a newly developed Sendust and Ferrite record/playback head. The deck has two servo motors, one for capstan drive and the other for spool rewind, and microprocessor solenoid-logic controls. Peak recording levels are displayed and held on 16-segment LED program meters. Features include: Dolby noise-reduction circuitry; Random Music Sensor for preprogramming up to 16 selections; Auto-Space mute for eliminating unwanted program material during record; master record-



level control with separate line and microphone mixing; timer-activated record/playback. Frequency response is rated at 30 to 18,000 Hz ±3 dB; wow and flutter is 0.04% wrms. \$500.

CIRCLE NO. 111 ON FREE INFORMATION CARD

# Ohio Scientific's Top Personal Computer

Ohio Scientific's most powerful personal computer, Model C4P MF, features a 2048-character (32 × 64) video display with (Continued on page 13)





# TLED Adigital

Try 10 DAK high energy cassettes risk free for only \$2.19 each and get a beautiful \$69 value LCD digital watch for only \$5.

It's your choice. Think about the kind of music you like. You don't want to think about cassettes jamming, loss of high frequency response or tape hiss.

DAK manufactures a cassette that you can really forget about. Great sound, and no problems. And, for only \$5 we hope you will think a lot about your new LCD digital quartz watch.

YOUR TIME IS PRECIOUS

Imagine yourself just finishing recording the second side of a 90 minute cassette and horrors, the cassette jams. Tape is wound around the capstan, your recorder may be damaged and you've just wasted 90 minutes of your time and perhaps lost a great recording off FM.

Enter DAK. We manufacture over one million units of cassette tape each month in our North Hollywood factory. Many of our tapes are used for high speed duplication where they are recorded at speeds up to 8 times normal. This is the ultimate stress for cassettes and causes more failures than any other use.

#### **MOLYSULFIDE**

We developed polyester slip sheets with raised spring loaded ridges to guide each layer of tape as it winds. We coat them with a unique formulation of Graphite and a new chemical, molysulfide.

Molysulfide reduces friction several times better than graphite and allows the tape to move more freely within the cassette. The molysulfide is tougher and makes the liner more resistant to wear. Evidently 3M and TDK were hot on our heels, because they have now also come out with new liners.

Hi frequency protection! Tape is basically plastic, and as it moves within the cassette friction causes the build up of static electricity, much as rubbing a balloon against your hair, or scuffing your shoes on a carpet in dry weather.

Static electricity within the cassette is drastically reduced by the low friction of the molysulfide so that its tendency to erase very high frequencies is drastically reduced. A very important consideration for often played tapes.

#### **MAXELL IS BETTER**

Yes, honestly, if you own a \$1000 cassette deck like a Nakamichi, the frequency responses of Maxell UDXL or TDK SA are superior and you just might be able to hear the difference. DAK ML has a frequency response that is flat from 40cps to 14,500cps

±3db Virtually all cassette recorders priced under \$600 are flat ±3db from 40cps to about 12,500cps, so we have over 2000cps to spare, and you'll probably never notice the difference.

No apology. We feel that we have

equaled or exceeded the mechanical reliability of virtually all cassettes and offer one of the best frequency responses in the industry. Maxell UDXL is truly the Rolls Royce of the industry, and DAK is comparable to the 100% US made Cadillac or Corvette!

Price DAK manufactures the tape we sell. You avoid paying the wholesaler and retailer profits. While Maxell UDXL 90s may sell for \$3.50 to \$4.50 each at retail. DAK ML90s sell factory direct to you for only \$2.19 each complete with deluxe boxes and index insert cards.



#### A \$5 LCD WATCH?

Of course not! This is an incredible offer. Countless stores throughout the country sell LCD quartz crystal watches like this for up to \$69.

This beautifully styled slim silvertone watch is loaded with features. LCD means that the time in hours and minutes always shows without having to push buttons. Push the button once, and you'll see the date in months and days, and push the button again and the watch shows seconds.

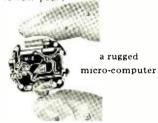
Night light. Usually only found in the most expensive watches. Simply push a button and the entire time section lights up for convenient night viewing.

Quartz crystal accuracy means constant time within 1 minute per month. Crystals use little electricity, so the battery should last up to a year, and may be easily changed by any jewler. Stainless steel band for long life and

CIRCLE NO. 22 ON FREE INFORMATION CARD

comfort. No cheap imitation, a first rate locking adjustable band.

It's quaranteed. This fine watch comes with a manufacturer's limited warranty for one full year.



#### **DAK TAKES A RISK**

Obviously giving away quality watches is not going to make DAK rich. Even giving away cheap watches wouldn't help. We are betting that you will buy our cassettes again, and we are putting our money where our mouth is!

Customers like you are very valuable in the form of future business. We anticipate receiving over 6000 orders and 4500 repeat customers from this advertisement to add to our list of over 57,000 actives.

#### TRY DAK ML90 CASSETTES FREE

Try these high energy cassettes on your own recorder without obligation for 30 days. If you aren't 100% satisfied for any reason, simply return the tapes and the watch to DAK for a full refund.

To order your IO DAK ML 90 minute high energy cassettes at \$2.19 each and the \$69 value watch with your credit card, simply call the toll free number below, or send your check for \$21.90 plus \$5 for the watch and \$3 for postage and handling for each group of 10 cassettes and each watch to DAK. (Calif. residents add 6% sales tax ) DAK unconditionally guarantees all

DAK cassettes for one year against any defects in material or workmanship.

Why not order an extra group of 10 DAK ML90 cassettes for yourself or a friend? We will add one free ML90 cassette to each 10 you buy and of course you can buy one \$69 value watch for \$5 with each group you buy.

© DAK Industries, Inc., 1979



Call TOLL-FREE .. (800) 423-2636 In California Call . (213) 984-1559 10845 Vanowen St., North Hollywood, CA 91605

# fact: professional studio technology comes to home hi-fi!

There is a new phono cartridge line that is the talk of the recording and broadcasting industries: the Shure SC39 Series. It is the first professionally optimized combination of true high fidelity performance, superb trackability, resistance to stylus damage under grueling conditions, and prolonged record life. These unique features make the SC39 ideal for high quality home applications as well.

### if you transfer discs to tape

Use the cartridge developed for professional recording studios. The SC39 Series has a special strengthened internal stylus-support wire and elastomer bearing to improve stability when professional backcuing and slip-cuing techniques are employed.

In addition, the SC39 offers a unique stylus tip not available on any other cartridge: the MASAR" tip, designed for playing even delicate lacquer masters, without objectionable noise buildup or "cue-burn" damage. It even helps when playing discs with high surface noise, or 45 rpm records made from reprocessed, substandard vinyl or polystyrene.



### if youngsters have access to your hi-fi



This cartridge also comes close to being "butterfinger-proof." Most stylus damage is caused either by dropping the cartridge or by pushing the stylus sideways against the edge of a record. To protect against this, the SC39 is equipped with two remarkable features. The first is the Lever-Operated Stylus Guard, which locks the stylus guard in safety position when not in use. With the flip of a thumb, the guard snaps up and the operating lever turns into a handy cuing aid.

In addition, the SIDE-GUARD Stylus Deflector protects the stylus shank from damage by withdrawing it safely into the cartridge body in response to sideways impacts.



SIDE-GUARD Stylus Deflector

## if you prefer professional response

The transparent sound of the SC39 Series is due to its optimized professional response which is virtually flat through the upper mid-range, with a smooth and gentle rolloff at the highest frequencies. It is especially pleasant when used with loudspeakers that tend to exaggerate the high frequencies.

There are three models in the SC39 Series: SC39ED—Biradial (Elliptical) stylus for  $\frac{3}{2}$  to  $\frac{3}{2}$  gram tracking; SC39EJ—Biradial (Elliptical) stylus for  $\frac{1}{2}$  to  $\frac{3}{2}$  gram tracking; and SC39B—Spherical stylus for  $\frac{1}{2}$  to  $\frac{3}{2}$  gram tracking.

SC39ED

SC39EJ

SC39EJ

Typical Frequency Response

Send for brochure AL620.

## SC39 series professional phono cartridges...by



Shure Brothers Inc., 222 Hartrey Ave., Evanston, IL 60204 In Canada: A. C. Simmonds & Sons Limited

Outside the U.S. or Canada, write to Shure Brothers Inc., Attn: Dept. J6 for information on your local Shure distributor.

Manufacturers of high fidelity components, microphones, sound systems and related circuitry.

CIRCLE NO. 54 ON FREE INFORMATION CARD

POPULAR ELECTRONICS

#### Stocking Stuffers

(Continued from page 10)

16 colors and 256  $\times$  512 point graphics resolution. The standard model comes with 24K of static RAM and a minifloppy disk drive (directly expandable to 48K and two



drives). Features include: 64-character line width; full keyboard with upper- and lowercase characters; line printer interface; advanced disk-BASIC software; instant program loading; high speed animatiom sound output; D/A converter; joystick interfaces; and home-security and fire-alarm interface.

CIRCLE NO. 112 ON FREE INFORMATION CARD

# SAE "Class A" Power Amplifier

SAE's Model X-10A "Hypersonic Class-A" 100-W/channel power amplifier employs a new high-efficiency output-stage design that is said to achieve the advantages of Class A

operation with Class AB efficiency. Another design innovation is the use of balanced fully complementary mirror-image amplifiers that are claimed to correct linearity problems



common to transistors. Among its features are "True Power" display indicators, gold-plated connectors, and turbo-flow heat sinking for output transistors. Specifications: 100 W/channel output power into 8 ohms at 20 to 20,000 Hz  $\pm 0/-0.25$  dB frequency response with 0.02% THD and IM; 120-dB S/N; 1.4 volts high-level sensitivity; 60 volts/ $\mu$ s slew rate; and greater than 100 kHz power bandwidth. \$800.

CIRCLE NO. 113 ON FREE INFORMATION CARD

# RCA "Limited Edition" Color-TV Receiver

The Contura GD930R "Limited Edition" color-TV receiver from RCA features a 25"-diagonal 100° picture tube, automatic color control, fleshtone correction, light sensing,

and contrast/color tracking. It also has a BlackLock contrast circuit. ChanneLock keyboard electronic tuning with programming memory, and XL (XtendedLife) chassis. Features include Dual Dimension. Sound (one each 9" and 6" oval speakers) for synthetic stereo, and Dynamic Detail Processor to improve video resolution. An electronic remote



control system controls power/volume and up/down channel selection for all 82 channels. The contemporary cabinet is made from pecan solids and veneers and simulated wood trim.

CIRCLE NO. 114 ON FREE INFORMATION CARD

#### Pioneer Auto-Reverse Open-Reel Tape Deck

The Model RT-909 open-reel stereo tape deck from U.S. Pioneer Electronics Corp. features three motors and a four-head auto-



## Stocking Stuffers

matic reversing system. It can accommodate reels up to 10½" (267 mm) in diameter. The closed-loop dual-capstan transport is operated by solenoids controlled via touch-sensitive electronic switches. Capstan drive is provided by a dc servo motor, whose playback speed can be adjusted through a range of ±6% by a "pitch control." A 24-segment



Fluroscan meter displays recording levels, and a four-digit electronic index counter monitors tape usage. Signals from MIC and LINE inputs can be mixed prior to recording. Specifications: 30 to 30,000 Hz  $\pm 3$  dB frequency response at 7½ ips (20 to 18,000 Hz  $\pm 3$  dB at 3¾ ips); more than 50-dB channel separation; crosstalk more than 50-dB down; greater than 60-dB S/N at 7½ ips (55 dB at 3¾ ips); 0.04% wrms wow and flutter at 7½ ips (0.08% at 3¾ ips); 1% maximum harmonic distortion at 7½ ips.

CIRCLE NO. 115 ON FREE INFORMATION CARD

# Magnavox Videodisc Player

Magnavox brings the optical videodisc player to the consumer market with its Model 8000 Magnavision. The player connects to the antenna terminals of any home color or monochrome TV receiver. It employs a tiny laser beam to relay picture and sound information that are said to be equal in quality to the best broadcast TV reception and better



than videotape playback. Features include: halt (freeze frame), slow, fast, and reverse play; rapid random access; instant replay; frame-by-frame readout; and outputs for connection to AUX inputs of a hi-fi system. An extensive library of discs is available for \$5.95 to \$24.95 each. \$775.

CIRCLE NO. 116 ON FREE INFORMATION CARD

# Kloss Projection TV System

The Novabeam<sup>T</sup> Model One large-screen color-TV projection system from Kloss Video Corp. is claimed to offer the brightest picture ever provided by a projection system for



home use. This two-piece system consists of a receiver/projector console and a separate free-standing  $6\,\%'$  (2-meter) diagonal-measure screen that yields a  $5\,\%' \times 4'$  ( $1.7 \times 1.2$  m) picture. The receiver employs a comb filter for greater picture resolution and offers random-access electronic tuning with full-function wireless remote control. Three Novatron projection tubes, operated on a modified Schmidt principle, are used. \$2500.

CIRCLE NO. 117 ON FREE INFORMATION CARD

# Kenwood Precision FM Tuner

Designed for the purists among FM listeners, the Kenwood L-07TII tuner employs several high-technology devices in its circuitry, including surface acoustic wave filters (for enhanced selectivity) and a pulse-counting detector (for lower distortion). Wide or narrow intermediate-frequency bandwidth can be selected to help preserve as much of the tonal



quality in the signal as possible. In addition, the tuner incorporates such niceties as signal-strength and channel-center meters, as well as a highly legible dial. Specifications: 37.2-dBf/40- $\mu$ V 50-dB quieting sensitivity in stereo; 84-dB mono, 80-dB stereo S/N; 0.7-dB WIDE, 1.3-dB NARROW capture ratio; 30-dB WIDE, 100 dB NARROW alternate-channel selectivity; 20-to-15,000-Hz  $\pm$ 0.2/ $\pm$ 1-dB frequency response; 120-dB spurious and image response ratio; 110-dB i-f-response ratio; 45-dB WIDE, 38-dB NARROW separation, 50 to 10,000 Hz.

CIRCLE NO. 118 ON FREE INFORMATION CARD

#### Telequipment Oscilloscope

Telequipment's Model D1016, from Tektronix, is a moderately priced, dual-trace 15-MHz scope that offers automatic, normal, and TV triggering, X-Y display capability, and X5 magnifier to meet a wide range of servicing and experimenting needs. It has sensitiv-



ity ranges of from 5 mV to 20 volts/division and switchable 0.2-us to 200-ms/division time-base sweep speed (40 ns/division with magnifier). An uncalibrated sweep control is used for variable sweep rates between positions of the time/division switch and extends the slowest sweep speed to 500 ms/division. Suggested retail price is \$895.

CIRCLE NO 119 ON FREE INFORMATION CARD

# Chafitz Modular Game System

Chafitz's BORIS 2.5 modular game system, is designed so that a control panel slides into a storage position under the playing board. Chess pieces are displayed electronically on the board. It analyzes its next best move while waiting for its opponent's response and even gives game-related mes-



sages, such as "MATE IN THREE." A backspace control allows erasure of up to three moves per side to remedy blunders and evaluate varying response strategies. It can also evaluate up to five full moves ahead and if you haven't time to finish a game, piece position will be held in memory indefinitely on ac and for five days in battery mode. Other features: seven playing levels; tournament timer; audio alert tones for various modes; rank display and position verification; position programming; handicapping; move monitor; and alphanumeric display. Can be operated on ac-line power or up to six continuous hours on optional rechargeable battery pack. Updating modules will be available.

CIRCLE NO. 120 ON FREE INFORMATION CARD

# The logic behind the Revox B77.

The logic is the logic which is built-in.

It's an ingenious and highly sophisticated system—much like the human nervous system—which controls the deck's functions.

You can push any button in any order with no chance of damaging your tapes. Our motion sensing system constantly feeds status reports to the logic circuitry which activates your commands in proper sequence.

The logic also permits full-function remote control, and an editing mode that keeps the playback circuitry live, even when the motors are stopped. You can make your splices right on-the-beat, and our built-in splicing block makes it easy.

The design and construction of the Revox B77 further guarantee smooth and accurate operation. To get the

long-life advantage of ferrite without static build-up or heat degradation, we use Revox's exclusive Revodur heads, made of metal to dispel heat and static, and vacuum-coated with permalloy for durability.

The B77 has a unique capstan motor that's monitored by a tacho head to precisely control speed and limit wow and flutter to professional studio standards.

Revox offers many options with the B77 including a full range of speed configurations from 15/16 IPS to 15 IPS, variable speed control, 4 track record/playback and more.

All this professional quality is neatly engineered to fit in a deck you can carry After all, if you own a machine this good, it's logical to take it with you.

Experience the B77 and the full line of Revox audio components at your franchised Revox dealer today.



STUDDER REVOX America, Inc.
1819 Broadway, Nashville, TN 37203-615-329-9576/In Canada: Studer Revox Canada, Ltd.
CIRCLE NO. 67 ON FREE INFORMATION CARD



# Stereo Scene

By Harold A. Rodgers Senior Editor

#### SPECIFICATIONS AND BEYOND II

AST MONTH, we started to look at some of the pitfalls inherent in excessive reliance on numerical specifications in appraising the performance of audio products. In fact, our investigation barely scratched the surface of that topic. Having dealt with amplifier power and distortion specifications, let's examine specs for some other components and see what they do or do not tell us about how the product will behave under real operating conditions. We'll begin—with appropriate trepidation—by looking at transducer specifications.

The Record's the Thing. As many readers are doubtless aware, the exact measured frequency response given for a phono cartridge depends on the test record used. As can be seen in Fig. 1, the differences are not great and are fairly well confined to the region above 10 kHz.

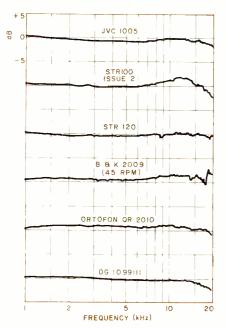


Fig. 1. Frequency response of test records using same cartridge. (Courtesy of Stanton Magnetics.)

However, they are of sufficient magnitude to make the choice of a cartridge that is flat within  $\pm 1$  dB over one whose limits are  $\pm 2$  dB fatuous. Clearly, when interpreting pickup frequency-response data, the best course is simply to ignore small variations. You can

never be sure that they exist in practice, and they can be equalized in any case.

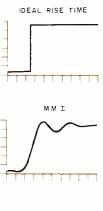
Separation, too, depends as much on the record as on the cartridge. First, since the modulation on one groove wall can cause the stylus to deform the modulation of the opposite wall slightly, the hardness of the vinyl is a factor. Second, not all cutters use the same geometry. Some, rather than keeping the left and right modulation mutually orthogonal, that is, 90 degrees apart, use, for technical reasons, some other angle, say 91 or 92 degrees. This difference is for all practical purposes inconsequential. It does, however, limit separation measurements to the neighborhood of 25 dB. One pickup manufacturer went so far as to optimize the geometry of a new model for a 92-degree cutting angle so that a separation spec on the order of 35 dB could be obtained with a popular test record. This does not compromise the product in any significant way, nor does it help-except for yielding that lovely data.


Of course, many of these impressive numbers represent overkill. It is generally recognized, for example, that a stereo image is not enhanced by pickup separation in excess of 17 dB or so, and few listeners can distinguish  $\pm 1$  dB from  $\pm 2$  dB in frequency response. By all means, take the numbers into account, but remember that tracking ability—which depends on stylus mass and geometry and a proper choice of dynamic compliance—is the sine qua non of a phono cartridge. If the stylus cannot trace the groove accurately (and without recutting it), none of the other characteristics of the pickup are apt to help matters very much.

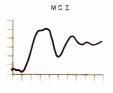
Note also that the mass of the tonearm is a crucial factor. The more massive the arm, the less compliance there can be if the low-frequency resonance of the arm/cartridge system is to be kept out of the recordwarp band.

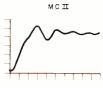
It may prove tempting to use listening tests as the bottom line in selecting a cartridge, but great caution should be exercised. Using a pre-selected disc, it is quite possible to make a demonstrably inferior unit sound better than one that is well designed. The prudent auditioner will use his own records and double-check on a reasonably large number of them before reaching a decision.

For some audio hobbyists, it seems that the specification that a pickup is a moving-coil design is sufficient to win it a place in a highly preferred category. A few moments of consideration suggests that such a view might be misguided. It can be stated on the basis of the physics involved that a conduc-









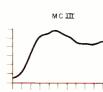


Fig. 2. Rise time of movingmagnet (MM) and moving-coil (MC) cartridges. Lateral scale; 10 microseconds/div. (Courtesy of Stanton Magnetics.)

tor moving with respect to a magnetic field has no way of "knowing" whether or not it is moving or stationary with respect to this or that frame of reference. The same relative motion between the conductor and field induces the same voltage regardless of the external frame of reference. Therefore, whatever it is, if anything, that makes the moving-coil pickup special, it is not the transduction principle per se.

It has been suggested that moving-coil designs are less subject to back-and-forth scrubbing motions of the stylus than are fixed-coil designs, but this point seems at least arguable. Perhaps less controversial is the idea that moving-coil pickups are less likely to interact with preamp inputs than are fixed-coil types. This property would appear to be related to their low output impedance and the fact that they are isolated from the standard phono preamp by the head amp needed to boost their low output. Even when the boost is supplied by a transformer, the impedance reflected by the secondary is in

(continued on page 21)

# For the Best and Latest in Computer Technology . . . Come to The Source—Howard W. Sams & Co., Inc.

There's something for everyone—from those who want to discover what computers are all about to those who are already into computers and programming.

The fundamentals . . . programming . . . interfacing . . . logic—we're the complete source for home, business, educational and professional users.

#### The "Starters" The "Computer "Logic" Cookbooks Technology" Microcomputer Primer by Waite and Pardee. Leaders A beginner's guide to microcomputers CMOS COOKBOOK and how they work. 224 pages, No. 21404, \$7.95 The Z-80 Microcomputer The well-known author, Don Lancaster Handbook presents an information-packed guide The Howard W. Sams to this low-cost, fun-to-work with digiby Barden Crash Course in tal logic family. 146 pages, No. 21398, Gives current and prospective users a one-stop source to Z-80 technology new Microcomputers hardware and software aspects and in-TTL Cookbook The first complete crash course in mistrumentation problems, 304 pages, No. 21500, \$8.95 crocomputers for everyone-from the by Lancaster. 336 pages, No. 21305, \$9.50 average consumer to the Doctor of Sci-Using the 6800 ence. 256 pages, No. 21634, \$16.95\* The Cheap Video Cookbook Microprocessor **Getting Acquainted With** by Lancaster. by Poe. Microcomputers 256 pages, No. 21524, \$5.95 Acquaints you with the hardware and software of the "6800" by Frenzel. fun machine. 176 pages; No. 21512; \$6.95 IC OP-AMP Cookbook Gives you a complete working knowledge of the microcomby Jung. puter-organization, operation, and programming. 288 pages, No. 21486, \$8.95 592 pages, No. 20969, \$12.95 **How To Buy & Use Minicomputers** RTL Cookbook and Microcomputers by Lancaster. "Interfacing" by Barden. 240 pages, No. 20715, \$6,50 A single source to buying and using a computer in your home or business to handle recreational or practical tasks from TV Typewriter Cookbook **Bookshelf** playing games to setting up a burglar alarm. 240 pages, No. by Lancaster. Microcomputer-Analog 256 pages, No. 21313, \$9.95 21351, \$9.95 Converter Software & Fundamentals of Digital Computers (2nd Ed.) IC Converter Cookbook Hardware Interfacing by Spencer. ■ by Jung by Titus, Titus, Rony, and Larsen. 576 pages, No. 21527, \$13.95 Unravels the mysteries of computers and programming, 320 pages, No. 21534, \$9.95 Concepts and techniques of interfacing digital computers to analog devices. 288 pages, No. 21540; \$9.95 \*Tentative price TRS-Interfacing by Titus. 192 pages; No. 21633; \$8.95 ORDER FORM Interfacing & Scientific Data HOWARD W. SAMS & CO., INC. 4300 WEST 62ND STREET. P.O. BOX 7092 INDIANAPOLIS, INDIANA 46206 **Communications Experiments** The by Rony, Larsen, Titus & Titus, 160 pages, No. 21546, \$5.95 (317) 298-5400 "Programmers" Microcomputer Interfacing With the Indicate quantity in boxes above and complete ordering in-8255 PPI Chip How to Program formation below: by Goldsbrough **Microcomputers** 224 pages, No. 21614, \$8.95 Sub Total. by Barden A popular, complete guide to assembly language programming of the Intel 8080, Motorola MC6800, and MOS Technology MCS 6502 Microprocessors. 256 pages, No. 21459, \$8.95 Z-80 Microprocessor Programming Add lucal sales tax where applicable\_\_\_ & Interfacing, 2 Volumes by Nichols, Nichols & Rony. GRAND TOTAL 800 pages, No. 21611, \$21.95. ☐ Bill Me (Shipping and Handling Charge will be added) Introductory Experiments in Digital **Basic Primer** ☐ Fayment Enclosed (No Shipping Handling Charge) Electronics and 8080A Microcomputer J by Waite and Pardee. Programming and Interfacing, 2 Volumes. Covers everything from getting organized to writing a game program, 240 pages, No. 21586, \$8.95 Check ☐ Money Order by Rony, Larsen, and Titus 912 pages; No. 21552; \$20.95 DBUG: An 8080 Interpretive Debugger ☐ Bank Americard/Visa by Titus and Titus. Covers program operation and how it's applied to program development and testing. 112 pages, No. 21536, \$4.95 Exp. Date\_ 8080/8085 Software Design, II NEW 2 volumes "Reference" Interbank No .\_\_ (Master Charge Only) Volume 1 gives you an introduction to assembly language Library programming. 336 pages, No. 21541, \$9.50—Volume 2 is a unique, one-of-a-kind, computer science book for the design Minimum Credit Card Purchase \$10.00 540 Pre-Pub Offer-Save \$2.50 (expires COMPUTER Flease send free 1980 Computer Book Catalog. Written in Intel machine code, 352 pages, No. engineer. Wr 21615; 9.95 DICKSNEE Two-volume set No. 21659, \$17.50 Signature. Computer Dictionary & Handbook (3rd Ed.) NEW by Sippl and Sippl. 6502 Software Design Name by Scanion. The best and latest resource for anyone Tells how to program for the 6502 assembly language. Ap-Address... involved in computers or computer approximately 288 pages, No 21656, \$9.95\* plications, over 900 pages; No. 21632 \_\_State\_\_\_ ONLY \$23.45 Computer Graphics Primer new Prices subject to change without notice. All books available by Waite. Shows how to create your own graphic affects-from de-Computer Dictionary (2nd Ed.) from local Sams Distributor. Offer good in U.S. only. tailed drawings to moving figure animation. Approximately 192 pages, No. 21650; \$10.95\* by Sippl and Sippl Note: Distributor, computer store and dealer inquiries are

DECEMBER 1979

Over 12,000 entries, 488 pages, No. 20943, \$9.50

CIRCLE NO. 52 ON FREE INFORMATION CARD

# Even the most enlightened consumer can get eaten alive in the hi-fi jungle.

There are probably few places where the phrase "caveat emptor"— let the buyer heware is more applicable than in high fidelity.

beware—is more applicable than in high fidelity.

The average consumer walks into a hi-fi store only to be confronted by a morass of receivers, turntables and tape decks, running the gamut from the unaffordable to the unpronounceable. And to make matters worse, the salesman seems to speak some bizarre dialect about megahertz and transient response.

At Sony, we sympathize with the plight of the music lover caught in this rather distressing situation. And to this end we offer some reassurance:

Since 1949, Sony has been at the very forefront of high fidelity. (In fact, our name is derived from the Latin word "sonus" for sound.)

And while the technology has changed, one thing hasn't: Since the beginning we've never put our name on anything that wasn't the best.

The V4 receiver: You don't need an engineering degree to understand what makes it superior.

Put as clearly as possible, the V4 was designed for people who are as interested in getting good value as they are good sound.

In terms of power, for example, the V4 offers ample wattage to fill almost any size living room with clean, clear sound. (55 watts per channel at 8 ohms from 20 to 20,000 hertz, with less than 0.1% total harmonic distortion.)

It has absolutely no audible distortion.

It features the same kind of "direct coupled" circuitry used in the most expensive professional broadcast amplifiers to ensure rich bass.

It's completely encased in metal to reduce interference.

It's capable of running two sets of speakers without straining, and has something called a "phase-locked-loop IC"

stereo multiplex stage"

that guarantees
extraordinary
FM reception.
All of

which explains why if you pay a few dollars less for one of our competitor's


receivers it's probably because you're getting less receiver.



The new Sony micro components: small in everything but performance.

he V4 Receiver: the latest from the company that founded the era of transistorized high fidelity.

© 1979 Sony Industries, a division of Sony Corp. of America, 9 West 57th Street,



Proof, once again, that Sony is the real pioneer in high fidelity.

Today, virtually all of the world's most expensive turntables feature "quartz lock." An electronic circuit that works like a quartz watch to ensure perfect turntable speed.

Now Sony has improved on this incredibly accurate system in the only way

possible: by making it less expensive. But to buy the X30 on it's price alone would be

selling it short.

Like today's most expensive turntables, the X30 features a direct-drive motor that eliminates pulleys and unreliable belts. But unlike models built by Pioneer and Technics, our direct-drive motor is both brushless and slotless which means it's more accurate.

Instead of using an inexpensive particle-board base like many of our competitors, the X30's base is made of a Sony patented "bulk direct-drive turntable it even compensates for warped records. molding compound" that reduces acoustic feedback.

And we've even made the X30's platter mat slightly concave—so if your records are a bit warped, they won't sound that way.

Sony developed "pulse power supplies" that reduce distortion almost to the point of being unmeasurable. SSU-2070 speakers: Sony remains one of the only hi-fi companies to produce

Or the way our new SSU-2070 speaker system guarantees you'll hear

space here to tell you the whole Sony hi-fi story.

Like the way our new micro components use

every part of the music with distortion reducing carbon fiber speaker cones. And a computerdesigned speaker arrangement that makes sure you hear the music exactly as it was recorded.

The point of all this, however, is that for over three decades Sony has built superior audio equipment. Extraordinary products whose reputation for quality, value and reliability is unsurpassed.

So even if you don't know watts from ohms, at least you'll be able to survive in the hi-fi jungle by knowing Sony.

For more information, or the name of your nearest Sony dealer, write us at Sony, P.O. Box CN-04050, Trenton, N.J. 08650.

#### SONY AUDIO

We've never put our name on anything that wasn't the best.

New York, N.Y. 10019. Sony is a registered trademark of the Sony Corporation.

CIRCLE NO. 60 ON FREE INFORMATION CARD

# VOICE COEAKS TO YOU COEAKS TO YOU COEAKS TO YOU











A perfect chess opponent, the Challenger® can play against you at infinite levels of skill, from beginner to expert. And ... it speaks to you...calling out all moves, catching errors and announcing game progression. The Challenger® is also a superb teacher and it will even suggest your best move. Be warned, however, that the Challenger® has 1200 classic book-opening moves and can analyze over three million board positions stored in its tiny computer brain. So, it can be very tough. It is so sophisticated, it is available in either English, Spanish, German or French language.

Other challenging computer games from Fidelity include...BRIDGE...CHECKERS...and BACKGAMMON. At fine stores everywhere.



FIDELITY ELECTRONICS, LTD.

Miami, Florida 33178

The world's largest manufacturer of self-contained, microprocessor based, board games.

#### STEREO SCENE (Continued from page 16)

most cases lower than that of a fixed-coil design.

But moving-coil pickups have their problems too. Their moving structures tend to be fairly massive and their suspensions correspondingly stiff. This necessitates relatively high tracking forces if groove contact is to be maintained at high frequencies. The slower risetimes shown by many moving-coil pickups (Fig. 2) do not necessarily correspond to or indicate sonic deficiencies. They do, however, make claims of electrical superiority and better high-frequency response and tracking less supportable.

As far as we are concerned, neutrality with respect to transduction principle is proper. We have seen good and bad examples of both varieties. It should be noted, however, that in a massive tonearm, the relatively stiff (noncompliant) suspension of the cantilever may give a moving-coil pickup an advantage, though possibly at the cost of faster wearing of records.

The Ultimate Can of Worms. If there is an audio component more refractory than a loudspeaker when it comes to numerical specification of performance, I do not know what it is. For example, if we are given a frequency response curve for a speaker, under what conditions does it apply? As Dr. Amar Bose once pointed out at a press seminar, frequency response curves have meaning when we have defined the input and output ports of the unit under test. But where is the output port of a loudspeaker? At a point one meter away on axis where such curves are often taken? (Who listens from there?) At a "normal" listening position—whatever that may be? Or shall we try to sum the total output power; and if so, how?

Whatever method we settle on, we have to decide where to put the speaker. In an anechoic chamber? If here, how does the data relate to a real room? In a real room? Then how does data taken in that room relate to performance in my room, which almost undoubtedly has different acoustic properties. No matter what we do, we are, as the Australians might say, up a gum tree. The data will disclose only the grossest anomalies and certainly cannot be used to distinguish a good product from one that is excellent. Granted, loudspeaker engineers manage to interpret such data quite well. But in addition to their considerable knowledge and experience, they have the opportunity to take many sets of curves with all parameters under reasonably tight control.

When frequency-response data is given as, say 40-18,000 Hz  $\pm 2$  dB (note that limits are included to make the numbers "meaningful"), the situation is even worse. Looking at Fig. 3, one can easily see that

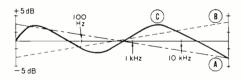


Fig. 3. Three possible speaker response curves; all  $\pm 3$  dB.

the summary description given above applies equally well to all three curves, each of which could be expected to give a different sonic effect. A more careful description would include the rms ripple across the passband, and the slope of the best straight-line approximation would help to distinguish curves two and three.

Not too surprisingly, data on loudspeaker distortion can be equally uninformative. I can recall an instance in which a speaker with an audibly defective midrange driver gave a plot of second- and third-harmonic distortion that even the manufacturer's chief engineer considered perfectly normal. The difficulty is that, as with amplifiers, the spectrum of the distortion is not adequately taken into account. A detective driver, for example, is not likely to contribute much in the way of second and third harmonics. Its unsolicited output will probably consist mainly of fifth, seventh, or even higher-order partials.

I could continue to point out serious ambiguities in specs and numerical performance evaluation ad nauseam, but I suspect that the point has been made. The purpose of this discussion has not been to damn specs out of hand, only to suggest that they be interpreted with care and caution. Many designers insist on the importance of correlating that which is measured with that which is heard, but I know of none who would say that the process is easy. Further, I suspect that virtually all check their handiwork in careful listening. After all, no engineer could keep a job very long by turning out products with great specs and mediocre sound.

# YOUR INVITATION TO COMPUTING ADVENTURE



#### INTERFACE AGE HAS EVERYTHING YOU WANT TO KNOW ABOUT COMPUTING

Every issue is written and edited by experts. Every issue brings you how-to's and know-how on:

- •Tutorials on all phases of computing technology
- •Software and Hardware
- •New Product Design and Reviews
- •Business, Accounting, Investment Analysis, Law and Medical Applications
- •Educational and Developmental Applications
- •Personal and Home Projects
- •Games, Robotics and Energy

It's a 12-month program to help you enjoy all computing activities and it's all yours. All the spectacular computing fun, adventure and know-how that you have dreamed about. We guarantee\* it.

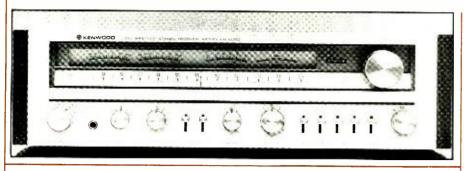
#### **DON'T WAIT! SUBSCRIBE TODAY!**

\*Unless you are completely satisfied with INTERFACE AGE, you may cancel your subscription at any time and receive a full refund for all unmailed copies.

☐ 1 Yea☐ 1 Yea☐ 1 Yea☐ 1 Yea☐ Check o⊓	nter my su r (12 Issue r Canada/ r Foreign S Money O ck or mone ACE AGE	s) \$18 Mexico Surface I <mark>rder m</mark> ey orde <b>Maga</b> a	\$20 \$28	¹ Air M in U.S. F e to: ), Box 1	ail \$50 <b>unds</b> 234. (	<b>drawn c</b> Cerritos.	on U.	90701	ik.
Signature RUSH ri	ny copie	s to:						Ez	pires
First Initial	Middle Initial	S	urname				1		$\prod$
Address			Ш	Ш		Ш	t	Ц	H
City				5	late	Zij	,		

CIRCLE NO. 32 ON FREE INFORMATION CARD

# Julian Hirsch Audio Reports



# Kenwood Model KR-6050 stereo receiver with "high-speed" dc amplifiers



Kenwood's new stereo receiver line features "high-speed" dc amplifiers whose claimed slew rates exceed those of

competitive receivers as well as previous Kenwood models. With a slew rate of  $\pm\,100$  volts/microsecond and an audio power rating of 60 watts/channel into 8 ohms from 20 to 20,000 Hz with no more than 0.02% THD, the Model KR-6050 is typical of the current Kenwood design philosophy. The FM tuner section offers selectable wide and narrow i-f bandwidths, a feature rarely found in medium-priced receivers. In most respects, the KR-6050 closely resembles the higher-priced Kenwood receivers, the chief exception being its modest output-power rating.

Housed in a walnut-grained vinyl wooden cabinet, the receiver measures 201/4 W  $\times$  161/4 "D  $\times$  6"H (516  $\times$  409  $\times$  154 mm) and weighs 28.7 lb (13 kg). Suggested retail price is \$490.

**General Description**. Two of the four meters behind the upper half of the receiver's front panel indicate audio power into 8-ohm loads. Their logarithmic scales are calibrated from 0.01 to 120 watts. The other two meters are conventional tuning indicators, one for relative signal strength on AM and FM and the other for center-channel tuning on FM only.

The SPEAKER selector switch turns on and off the power to the receiver and controls two pairs of speaker outputs simultaneously. It can also silence all speakers for headphone listening.

The control complement consists of SUBSONIC and HIGH filter switches; BAL-ANCE and VOLUME controls; and FM MODE, TAPE MONITOR, FM IF BANDWIDTH, and two TAPE MONITOR switches. The STEREO/MONO FM MODE also controls muting,

which is always on in the automatic-stereo mode and always off in the mono mode. When both TAPE MONITOR switches are set to PLAY, the output of deck B is monitored while it is recording from the output of deck A. The input selector switch has positions for AM, FM, PHONO, and Aux program sources

On the rear of the receiver are insulated binding-post speaker connectors and a hinged ferrite-rod antenna for AM and binding-post terminals for both AM and FM antennas. One of the two accessory ac outlets on the rear apron is switched. Inside the cabinet is a switch by which the time constant of the FM deemphasis can be set at 25, 50, or 75 microseconds.

Kenwood does not supply a schematic diagram with the KR-6050, but the user's manual points out the receiver's exceptional slew rate, 0.95-microsecond rise time, and use of FETs in the low-level audio stages and a MOSFET in the r-f section. The FM multiplex decoder has a pilot-signal canceller instead of the usual notch filter to remove the 19-kHz pilot carrier from the audio.

**Laboratory Measurements.** Following the one-hour preconditioning period at one-third rated power and five minutes at full power, the top of the receiver was moderately warm. With both channels driven at

distortion into 8 ohms was less than 0.008% from 0.1 to 65 W/channel 1000 Hz into 8 ohms, distortion was a nearly constant 0.0055% to 0.008% from 0.1 to 65 watts/channel output. Clipping occurred at 70 watts/channel. With 4-ohm loads, the distortion was slightly greater, measuring about 0.016% between 0.1 and 80 watts and 0.02% at 90 watts before output clipping at 93 watts. Although the receiver is not rated to drive 2-ohm loads, tests revealed 0.028% distortion from 0.1 to 20 watts and 0.032% between 30 and 40 watts, with clipping occurring at 50 watts with such low-impedance loads.

Driving 8-ohm loads at 60 watts, the distortion was very low at bass and midrange frequencies, dropping from 0.004% at 20 Hz to 0.0022% between 100 and 300 Hz and rising to a constant 0.009% from 1000 to 20,000 Hz. At lower power, the shape of the curve was similar, but the distortion levels were slightly lower. Although the POWER meter reads typically 10% to 50% high on continuous signals, it was about 10% low at 60 watts.

A high-level input of 90 mV drove the amplifier to a reference 1-watt output, with an A-weighted S/N ratio of better than 90 dB (our measurement limit). Phono sensitivity was 0.28 mV at 79 dB S/N referred to 1 watt. Phono preamplifier overload occurred at 225 mV at 20,000 Hz (converted to an equivalent 1000-Hz level). IHF clipping headroom at 8 ohms was 0.68 dB, and dynamic headroom was 2.07 dB, corresponding to a short-term output of 96.7 watts. Into 4 ohms, the short-term output was 144.7 watts/channel, which is consistent with Kenwood's rating of 300 watts of total dynamic output power at 4 ohms.

The IHF slew factor exceeded our measurement limit of 25. Slew rate measured about 168 volts/microsecond, and rise time was approximately 1 microsecond.

The tone controls had rather moderate characteristics, with the bass turnover frequency shifting between 100 and 500 Hz as the control was varied and the treble response hinging at about 2000 Hz. Maximum boost or cut at the frequency extremes was about 10 dB. Loudness compensation boosted only the lower frequencies, beginning at about 1000 Hz. The SUBSONIC filter had a very slight effect in the audio range (about 1 dB at 20 Hz), and the HIGH filter had a 6 dB/octave slope with 3-dB frequency at 5000 Hz. RIAA phono equalization was flat within +0.2/-0.8 dB from 20 to 20,000 Hz. When we measured the phono frequency response through the inductance of a phono cartridge, there was a broad high-frequency rise between 3000 and 17,000 Hz, wtih a maximum of +2 dB at 11,000 Hz falling off to -1 dB at 20,000 Hz. Phono input impedance was 52,000 ohms in parallel with 250 picofarads

We measured most of the FM tuner characteristics separately for the wide and NARROW i-f bandwidths, which can affect many of the results. Among the few characteristics not affected by the bandwidth were the muting/stereo threshold of 17 dBf (4 microvolts), 19-kHz pilot carrier leakage of -58 dB, the tuner hum level of -70 dB, and image rejection of about 90 dB.

(Continued on page 30)



# OUR \$69 SOLAR ALARM. A CHALLENGE TO EVERY CHRONOGRAPH

People are bumping into more watch ads these days than at any other point in history.

And if you think companies like Seiko with their \$295 solar alarm chronographs are fighting hard for a place on your wrist, you should see the battle in the Under-\$100-Watch Category.

It's Dog-Eat-Dog.

So where did we get the gumption to offer *another* popular-priced minigenius through the mail? You'd have it too, if you had this watch.

Our \$69 Xernus (its price in stainless) provides every watch and stopwatch function you could ask for (see description below).

Even more important, it offers a level of workmanship and design that you just won't find elsewhere—at even \$20 or \$30 more.

We know, we've looked.

Its display is liquid crystal; the digits are crisp and clear. You get the uncommon convenience of a 24-hour alarm, precise time information for two different time zones. Plus, the latest solar cell technology—to keep your Xernus working for up to 5 years on its original set of batteries. And with an uncanny ± 15 seconds per month quartz accuracy. By the way, Xernus is pronounced Zer'nus.

Its case, bracelet and back are machined from solid stainless steel. Instead of the thinly plated chrome construction you find on virtually all other chronographs at or near its price.

It's also an incredible 8mm thin. Much thinner than the Texas Instruments alarm chronograph; much, much thinner than the widely advertised Jupiter. Xernus is even trimmer than the comparably clever \$295 Seiko. By more than 2 mm.

Want more? You get a face crystal that's made from tough, hard mineral glass. Most other chronographs in this price field give you nothing better than plastic. And nothing picks up scratches faster than plastic.

#### Save \$60 while Xernus is hungry.

This isn't a small watch company, or even a very new one. In fact, this pioneer in microcomputer timepieces has

See hours/minutes/seconds, AM/PM, day. Date on command.

12-hour timing to 1/10 second. Even lap and 1-2 finishes.

Set for AM or PM. Audible beep lasts a full minute.

Set time/date for 2 time zones End-of-month adjustment is automatic.

Push a button for bright face litumination. already sold a phenomenal number of chronographs around the world; in countries like Germany, Switzerland and France.

This superb timepiece has been practically everywhere but the U.S. And for that reason, Xernus has agreed to let us offer their chronograph at a dramatic discount. In stainless, it lists for \$129, but you get it at a \$60 savings.

You save even more when you order the Xernus solar alarm in gold (a generous 5 microns over stainless). To be exact, \$70 less than your friends

overseas have to pay.

Each Xernus comes gift-boxed with full instructions, service-by-mail convenience, if needed, and a full one-year guarantee against defects by its manufacturer.

And The Sharper Image gives you two weeks to decide if it's really the watch for you. If not, simply send it back as new for a full and prompt refund. But order now to take advantage of this special introductory price.

#### ORDER TOLL-FREE.

Credit card holders may use our toll-free ordering number. Or send check for \$69 for stainless, \$79 for gold (In California, add \$4.14 and \$4.74 sales tax respectively). Plus \$2.50 delivery.

NOT THE REAL PROPERTY OF THE REAL PROPERTY AND THE PROP


**800 227-3436** In California 800 622-0733

#### THE SHARPER IMAGE

260 California St., Dept. XE-049 San Francisco, CA 94111 (415) 788-4747

# Microcomputers are here! Get in on the ground floor with NRI's new "at home" training in computer technology.

Only NRI Gives You "Hands-on" Experience as You Build Your Own Designed-for-learning Microcomputer

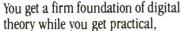


The microprocessor, that amazing little chip which shrinks electronic circuitry to microscopic size, has changed the world of the computer with dramatic speed. Now, bigperformance computers are here in compact sizes...priced to make them practical for thousands of medium and small businesses, even homeowners and hobbyists.

Microcomputers are already being put to work on jobs like inventory control, payrolls, cost analysis, billing, and more. In homes, they're able to handle budgets and tax records, control environmental systems, index recipes, even play sophisticated games. And hobbyists across the country are expanding the state of the art while developing their own programs.

#### Become a Part of This Incredible World ... Learn at Home in Your Spare Time

NRI can give you the background you need to get into this booming new field. Microcomputers require a new discipline, a broader viewpoint.... the ability to think in both hardware and software terms. And NRI's new course in computer technology is geared to bridge the gap.







"hands-on" experience working with the NRI Discovery Lab®, assembling test instruments you keep, and even building your own fully functional microcomputer.

Best of all, you do it at your own convenience. You learn at home with clearly written, "bite-size" lessons that carry you through the course in logical progression. There's no need to go to night school or quit your job...you progress at the pace that's most comfortable to you, backed by your personal NRI instructor and individual counseling whenever you want it.

#### Assemble an Advanced Microcomputer with Exclusive Designed-for-Learning Features

Only NRI trains you with a microcomputer that's specifically designed to teach you important principles as you build it. This state-of-the-art unit performs every function of comparable commercial units, has capabilities well beyond many. But each step of construction provides specific training, reinforces theory to make it come alive. And once you've finished, your microcomputer is ready to go to work for you. Or you can even sell it commercially.

You also assemble professional test instruments for use in your training. You get your own CMOS digital frequency counter and transistorized volt-ohm meter to keep and use in diagnosing problems and servicing computers. Together with up-to-theminute lessons and NRI's 60-plus years of home study experience, you get the most in training and value.

## Other Courses in Today's Electronics

Even the servicing of home entertainment equipment has taken quantum jumps forward. NRI keeps you right up with the latest, with training in stereo, video tape and disc players, and the latest TVs. You even build your own 25" diagonal color TV, the only one complete with built-in digital clock, varactor tuning, and computer control that lets you program an entire evening's entertainment. In our complete communications course, you learn to service two-way radio, microwave transmitters, radar, AM and FM transmitters, CB radio, paging equipment, and more. And you build your own 2-meter transceiver or 40channel CB while you learn.




#### Free 100-Page Catalog No Salesman Will Call

Send the postage-paid card today for your personal copy of the NRI electronics course catalog. It shows all the equipment, training kits, and complete lesson plans for these and many other courses. There's no obligation of any kind and no salesman will ever bother you. Find out how you can learn new skills, keep up with technology, advance your future with training for new opportunities. Get in on the ground floor now! If card has been removed, write to:



NRI Schools McGraw-Hill Continuing Education Center 3939 Wisconsin Ave. Washington, D.C. 20016



# Introducing the new Heathkit® Screen Star:

# It's 8 times bigger than the screen you're watching now.\*

Now the things that just have to be seen on the big screen can be seen on your own big screen right at home.

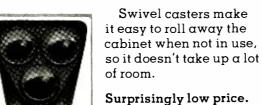
The new Heathkit Screen Star TV has a 6-foot diagonal screen that's eight times bigger than a 25-inch screen.

Three projection tubes give you bright, vivid color. And the finest F1.0 lenses you can buy keep your picture sharp and clear.

Your favorite movies, musicals and sports never looked so good.

#### Easy adjustment. Roll-away convenience.

The new Heathkit Screen Star is designed to require minimal convergence adjustment. Convenient front panel controls let you adjust to a beautiful picture in seconds.



Heath engineers have built in quality while maintaining a price you can afford. The new Heathkit Screen Star is one of the lowest-priced

three-tube TV's you can buy. Your Heathkit Catalog lists all prices.

#### Build it yourself - service it vourself.

This is Heath's easiest-to-build solid-state TV. It's actually easier than conventional TV's. Like all Heath electronic kits, it comes with an easy-to-follow assembly manual that takes you step-bystep through every phase of assembly.

And when you build it yourself, you can service it yourself. Every set includes a detailed service manual that can save you money over the years.

#### Free Heathkit Catalog with complete details.



Complete details and prices on the Heathkit Screen Star are in the new Heathkit Catalog. It's free and it contains nearly 400 beautiful electronic kits for your home, work or pleasure. Send for yours today or pick one up at your nearest Heathkit Electronic Center.

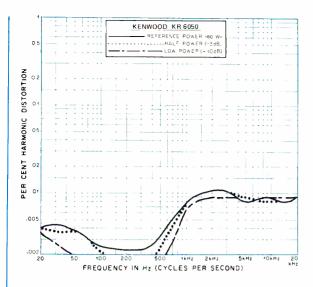
\*If the screen you're watching now is a 25" diagonal. If it's smaller, the Heathkit Screen-Star is proportionately larger. Simulated TV picture.

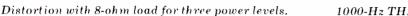
# Heathkit

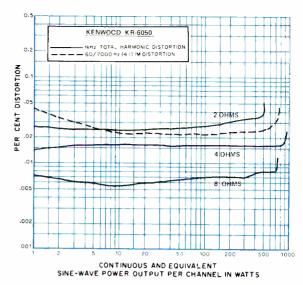
Heath Company, Dept. 010-600, Benton Harbor, MI 49022

Heathkit Products are also sold and serviced at Heathkit Electronic Centers (Units of Schlumberger Products Corporation) in major cities throughout the U.S. and Canada. See your white pages.

GX-364







1000-Hz THD, both channels driven, right measured.

#### (Continued from page 22)

In the WIDE mode, IHF usable sensitivity was 11 dBf (2 microvolts) in mono. The 50-dB quieting sensitivity in mono was 14.5 dBf (2.9 microvolts) with 0.63% THD and 35 dBf (30 microvolts) with 0.36% THD in stereo. Distortion at a 65-dBf (1000-microvolt) input was 0.12% in mono and 0.1% in stereo, with respective S/N measurements of 82 and 71.5 dB.

With NARROW bandwidth, mono IHF sensitivity was 14.5 dBf (2.9 microvolts). The 50-dB quieting sensitivity in mono was 14 dBf (2.7 microvolts) with 3.6% THD, and 35 dBf (30 microvolts) with 0.55% THD in stereo. The tuner's distortion at 65 dBf was 0.215% (mono) and 0.29% (stereo). The mono and stereo S/N measurements were 78.5 and 71 dB, respectively. Although tuning for minimum distortion was fairly easy with wide bandwidth, it was extremely critical with NARROW bandwidth. In practice, one could expect the distortion to be several times higher than we measured.

The FM tuner frequency response was almost perfectly flat up to 7000 Hz and rose to +1 dB at 15,000 Hz. Channel separation was unusually uniform with frequency. With wIDE bandwidth, it averaged about 46 dB and exceeded 42 dB over the full 30-to-15,000-Hz range. With NARROW bandwidth, separation was 24 dB from 30 to 10,000 Hz and 25.5 dB at 15,000 Hz.

In the WIDE mode, capture ratio was an excellent 0.9 to 1 dB, depending on signal strength. AM rejection was an unimpressive 53 dB at a 45-dBf (100-microvolt) input but increased to an excellent 72 dB at 65 dBf. When we used NARROW bandwidth, the capture ratio degraded to about 2.8 dB. AM rejection, at 65 dB, was also slightly lower.

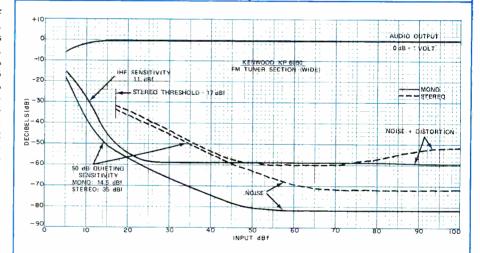
As might be expected, selectivity was directly affected by the i-f bandwidth. The i-f passband was rather asymmetrical, but the averaged alternate-channel selectivity was 72 dB in wide and 85 dB in NARROW. Respective adjacent-channel-selectivity readings were 4.7 and 20 dB. The only measurement we made on the AM tuner section was of its frequency response, which gradually sloped below 1000 Hz to

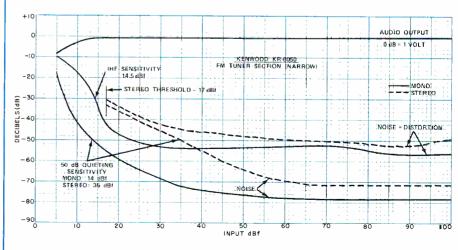
#### FM response was nearly flat to 15,000 Hz

-6 dB at 120 Hz and rapidly fell above 2000 Hz to -6 dB at 3200 Hz.

**User Comment.** The KR-6050 impressed us most with its superb audio section. Distortion was not only extremely low, but nearly constant with power and fre-

(Continued on page 32)





Noise and sensitivity curves with wide and narrow bandwidths.

## Sabtronics NEW Hand-held Digital Multimeters...

The only thing that beats their performance is their price.

Accurate performance you can rely on, time after time. That's what you expect from a quality DMM. But don't expect to pay as much for it any more. Because now Sabtronics brings you top quality DMMs with more features and better accuracy than other comparable units on the market today. And they cost surprisingly less!

#### We cut the price. Not the quality.

What you get is a precision crafted unit that features single-chip LSI logic, laser trimmed resistor network and a stable band-gap reference element for better long term accuracy. Basic DCV accuracy is 0.1%. The Model 2035A gives you 32 measurement ranges over 6 functions and the Model 2037A an additional two temperature ranges.

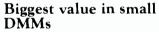
### First in features. First in price.

Both models feature touch-and-hold capability with the optional probe — its so convenient, you'll wonder why the expensive models haven't got it yet! And two-terminal input for all measurement functions — this eliminates lead switching and makes your job easier. The Model 2037A even has a built-in temperature measuring circuit with a -50°C to +150°C range (-58°F to +302°F) and is supplied complete with the sensor

probe. Of course, auto zero, auto polarity and overload protection are standard. And you get 200 hour operation from a single 9V transistor battery. A low battery indicator warns you of the last 20% of battery life. The large, crisp LCD readouts allow easy viewing even in bright sunlight.

Assembling either kit is simple with our easy-to-follow, step-by-step instructions. And the built-in calibration references allow you to calibrate the unit any time, any place.

We've even eliminated difficult inter-connect wires. All parts mount on the PC board. The only wires you solder are the two battery-snap leads.



To sell hand-held DMMs with all these features at such low prices, we had to sacrifice profits. But we never sacrificed quality or performance. We are so sure that the Model 2035A and 2037A are the best values available that we offer a money-back guarantee. Examine either unit in your own home for 10 days, and if you are not convinced that it is the best value for your money, return it in its original condition for a prompt

and courteous refund of the purchase price (less shipping and handling). Order yours today! Use the convenient order form or call us with your Master Charge or Visa number.

1000 mA 1000 kg

Making Performance Affordable



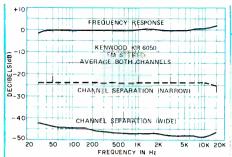
13426 Floyd Circle M/S 24 • Dallas Texas 75243 Telephone 214/783-0994

#### **BRIEF SPECIFICATIONS:**

DC VOLTS:  $100\mu V$  - 1000V, 5 ranges AC VOLTS:  $100\mu V$  - 1000V, 5 ranges DC CURRENT:  $0.1\mu A$  - 2A, 5 ranges AC CURRENT:  $0.1\mu A$  - 2A, 5 ranges AC CURRENT:  $0.1\mu A$  - 2A, 5 ranges Hi-OHMS:  $0.1\Omega$  -  $20M\Omega$ , 6 ranges Lo-OHMS:  $0.1\Omega$  -  $20M\Omega$ , 6 ranges TEMPERATURE:  $-50\,^{\circ}\text{C}$  -  $+150\,^{\circ}\text{C}$  ( $-58\,^{\circ}\text{F}$  -  $+302\,^{\circ}\text{F}$ ), 2 ranges (Model 2037A only)

WEIGHT: 11 oz. (excl. battery)
OVERLOAD PROTECTION: 1000V DC
or ACpeak all voltage ranges; 250V DC
or ACpeak all Ohms ranges; 2A/250V
fuse all current ranges.

Mail to: Sabtronics International, Inc.,	13426 Floyd Circle, M/S 24,	Dallas, Tx 75243
Please send me		



Frequency response and crosstalk.

quency over the entire normal operating range of the receiver.

The importance of very-high slew rates in an amplifier is still a matter of controversy, but in the case of the KR-6050's high-speed amplifier, we observed very low distortion at the highest audio frequencies. An amplifier using slow, narrow-band output transistors will have a marked increase in harmonic distortion at the higher audio frequencies at almost any power level. This effect was notably absent.

The selectable bandwidth of the FM tuner section might prove to be a useful feature in some locations plagued by severe adjacent- or alternate-channel interference problems. Selectivity in NARROW is appreciably better than in wIDE, but the latter gives a very good 72-dB reading, and it would be an exceptional situation that would produce interference with 72 dB selectivity and not with 85 dB! The difference between the two adjacent-channel readings was much more striking, and the 20

#### Performance Specifications

#### Specification AMPLIFIER SECTION Power output (8 ohms, 20–20,000 Hz, 0.02% THD)

20–20,000 Hz, 0.02% THD Dynamic power (4 ohms) Slew rate

Rise time Input sensitivity: (for 60 watts)

PHONO

S/N ratio (A-weighted):

AUX PHONO AUX

Maximum phono level Frequency response:

Tone control:

RIAA AUX BASS TREBLE

Loudness control (volume at -30 dB)

Subsonic filter
High filter
FM TUNER SECTION
Usable sensitivity
50-dB quieting
sensitivity

S/N ratio at 65 dBf

THD

Capture ratio
AM suppression ratio
Stereo separation
Subcarrier product
ratio

Rating

60 watts

300 watts ±100 V/μs 0.95 μs 2.5 mV/50k ohms

200~mV/50k ohms 84~dB/2.5~mV

105 dB/200 mV 200 mV

20-20,000 Hz ±0.2 dB 5-240,000 Hz -3 dB ±9 dB at 100 Hz ±9 dB at 10 kHz

+ 10 dB at 100 Hz 18 Hz, 6 dB/octave 5 kHz, 6 dB/octave

10.3 dBf 16.1 dBf mono 37.9 dBf stereo 83 dB mono 75 dB stereo 0.08% mono 0.09% stereo 1.0 dB 65 dB

40 dB, 50-10.000 Hz

60 dB

Measured

Confirmed

290 watts ± 168 V/μs

1  $\mu$ s 0.28 mV for 1 watt (IHF) 52k ohms/250 pF 19 mV for 1 watt (IHF) 79 dB/1 watt (IHF) 90 dB/1 watt (IHF) 225 mV

+0.2/-0.8 dB 20-20,000 Hz ±0.1 dB +8/-9 dB


+8/-9 dB+8/-10 dBConfirmed

Not measured Confirmed

11 dBf 14.5 dBf 35 dBf 82 dB mono 71.5 dB stereo 0.12% mono 0.10% stereo 1.0 dB 72 dB

42 dB, 30-15,000 Hz 58 dB





For A Demonstration Or Further Information Contact Your Local Computer Store.





dB we measured in NARROW is one of the best we have found on any FM tuner. Except where a serious interference problem exists, we strongly recommend that the wide mode be used at all times. Not only are its capture ratio and distortion much lower than in the NARROW mode, but we found it extremely difficult to tune a station for minimum distortion in NARROW, whereas in wide, it is as easy as with any other receiver. Tuning "feel" is smooth, with a noise-free muting system that is positive and devoid of any signs of thumping. FM

dial-scale calibration on our test sample was so accurate that frequencies could be read or set within 100 kHz with ease. Tuner noise level, too, was considerably lower than average.

Judged by our measurements and listening evaluations, the "high-speed," dc amplifier incorporated in the KR-6050 is a success. Though we cannot attest to any obvious differences between its sound and that of any other fine-quality amplifier, its distortion and noise measurements are impressively low and nicely complemented

by the performance of the FM tuner section. This, of course, does not rule out audible differences, though it suggests that they are very subtle. It is noteworthy that the amplifier measurements—rise time and slew rate in particular—were made with signals injected via the Aux input. Rise time and slew rate data thus apply to low-level gain and tone-control stages as well as the power amplifier, normally the only section so rated. This can be regarded as a neat little bonus to top off the product.

CIRCLE NO. 101 ON FREE INFORMATION CARD



# Technics Model RS-M33 cassette deck displays level on fluorescent bar graph



Technics' mediumpriced Model RS-M33 cassette deck offers operating and convenience features usually found

only in more expensive decks. For example, this front-loading deck has two heads and a frequency-generator-controlled doservo motor that drives the capstan and tape hubs. Instead of analog meters or LED overload indicators, the RS-M33 has a fluorescent bar-graph level display that responds instantaneously to program peaks, with no overshoot or lag. In the bar graphs, the 16 elements that extend from -20 to 0 dB are colored yellow, while the four that indicate from 0 to +8 dB are longer and colored orange.

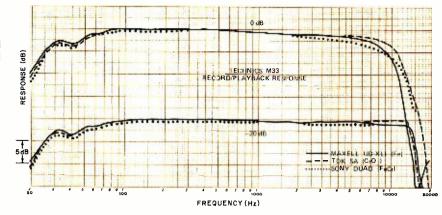
(Continued on page 34)

-		TEXAS	· <del></del>				
	EXIDY	INSTRUMENTS	ATARI	APPLE	COMPUCOLOR	COMMODORE	TANDY
FEATURES	SORCERER	99/4	800	II	MOD III	PET	TRS-80
Price of Minimum Configuration	\$995	\$1150	\$999.99	\$1150	\$1495	\$795	\$599
Computer Type	<b>Z8</b> 0	9900	6502	6502	8080	6502	Z80
Maximum RAM n Unit	48K	16K	49.1K	48K	32K	8K	16K
ROM Supplied	12K	26K	16K	8K	17K	14K	4K
Display	B/W	Color	Color	Color	Color	B/W	B/W
CHAR/Line	64	32	40	40	64	40	64/32
Line/Screen	30	24	24	24	16/32	25	16
Graphic Resolution	512/240	192/256	380/192	280/192	128/128	320/200	128/48
Keyboard	79 Key Typewriter	40 Key Calculator	57 Key Typewriter	52 Key Typewriter	77 Key Typewriter	73 Key Calculator	53 Key Typewriter
Lower Case Standard	Yes	No	No	No	No	No	No
Numeric Keypad Standard	Yes	No	No	No	Yes	Yes	No
Programmable Characters Standard	128	No	No	No	No	No	No
I/O Electronics Included	Dual Cassette RS232 Communications 8 Bit Parallel	Joystick Sound	Joystick Serial Single Cassette	Single Cassette Joystick	Single Disk R5232 Communication	Single Cassette IEEE 488	Single Cassette
Expansion Bus	S-100	No	No	Yes	Yes	IEEE 488 Daisy Chain	Yes
Disk Available	630K Byte	No	92K Byte	116K Byte	51.2K Byte	125K Byte	45K Byte
System Software Available	ROM Basic ROM Assembler ROM Word Processor CPM EXT. Basic CPM Fortran CPM Cobol CPM APL CPM Pascal	ROM Basic	ROM Basic ROM Assembler	ROM Basic Disk Basic Pascal	Disk Basic	ROM Basic Disk Basic	ROM Basic Disk Basic Cassette Assemble

ices and specifications available June 1979.

ADVERTISEMENT

390 Java Ave. Sunnyvale CA. 94086 (408) 734-9410



Frequency responses at 0 and  $-20~\mathrm{d}B$  for three different tape types.

Separately switchable bias and equalization permit the deck to operate with normal ferric-oxide, chromium-dioxide, and ferrichrome tapes. Dolby noise reduction, as one would expect, is built in. The recording inputs can be switched to either line or microphone sources, which cannot be mixed. With an external timer, advance set-up can be made for unattended playback or recording.

The deck measures 16½" W  $\times$  10½" D  $\times$  55½" H (430  $\times$  267  $\times$  142 mm) and weighs 14 lb 13 oz (6.7 kg). Suggested retail price is \$350.

#### medium-priced deck has low 0.04% wow and flutter

**General Description.** From the front, the Technics RS-M33 resembles a typical front-loading cassette deck, with the cassette compartment at the left and the transport keys below it. When the EJECT key is pressed, the door swings out with a smoothly damped motion, and the cassette is lifted slightly for easy withdrawal from the door guides. Almost all of the label of a running cassette can be seen and there is backlighting to allow the amount of tape on each hub to be estimated.

The controls for INPUT LEVEL are con-

centric and affect the channels individually; a smaller Output Level knob controls both channels together. The two MIC jacks are provided, as is a PHONES jack. A small control near the bar-graph display regulates its brightness. Lever switches control the Dolby system, select LINE or MIC recording inputs, and set the recording bias to HIGH, MED, or LOW values for CrO<sub>2</sub>, FeCr, or NOR (ferric) tapes. A similar EQ switch gives a choice of 70-microsecond (for the first two tapes) and 120-microsecond equalization (ferric tape).

A MEMORY rewind system that can be set to stop the tape or put it into play when the index counter reaches 000 during rewind is provided. In addition, REWIND AUTO PLAY rewinds the tape to its beginning and plays it automatically. (Normally, the transport mechanism shuts off and mechanically disengages when the tape stops at the end of a cassette.)

If the fast-forward or rewind key is held down during play, the tape moves fast in the selected direction and a low-level, high-pitched sound can be heard from recorded sections of the tape. Releasing the key restores normal playback. When the tape is stopped, the fast-speed controls operate in the customary way.

**Laboratory Measurements.** We tested the RS-M33 with Maxell UD-XLI for NOR, TDK SA for CrO<sub>2</sub>, and Sony Duad for FeCr bias and equalization. These were the tapes used by Technics as the basis for the deck's published ratings.

A LINE input of 60 mV or a Mic input of 0.27 mV was required to obtain a 0-dB recording level. Microphone preamplifier

overload occurred at a relatively low 31-mV input. Depending on the tape used, the playback output from a 0-dB recording was 0.66 to 0.73 volt. (Maxell UD-XL I gave the highest output.)

At a 0-dB recording level at 1000 Hz, the playback signal had a third-harmonic distortion of 0.8% with UD-XL I, 1.6% with SA, and 1.3% with Duad tapes. The 3% reference distortion level was reached at inputs of +6, +3, and +4.5 dB, respectively. Referred to these levels, the unweighted signal-to-noise (S/N) ratio was 51 dB for Duad and UD-XL I tapes and 48 dB for SA tape. With A weighting, S/N was 57 dB for UD-XL I, 56.6 dB for SA, and 58.7 dB for Duad. Dolby noise reduction and CCIR/ARM weighting improved these figures to 63 dB for UD-XL I, 62.6 dB for SA, and 64.8 dB for Duad.

Through the MIC input at maximum gain, the noise level was 4.7 dB greater than through the LINE input. At reduced gain settings, however, the increase in noise was negligible. Crosstalk from right to left channel at 1000 Hz was 40 dB down.

Response of the fluorescent bar-graph indicators was virtually instantaneous, so that 0.3-second tone bursts gave the same reading as a continuous signal of the same amplitude. Standard Dolby-level tapes gave readings within 1 dB of the +3-dB reference calibration marks on the display scales. The playback frequency response had a pronounced high-frequency loss with both 120- and 70-microsecond equalization. TDK AC-337, Teac 116SP, and the new DIN test cassettes from BASF all showed this effect to some degree. This appears to be a matter of head alignment, since the record/playback frequency response was excellent.

At a -20-dB recording level, the response of Maxell UD-XL I varied by only 2 dB between 50 and 14,000 Hz. Low-frequency head-contour ripples were moderate in amplitude, and the output did not drop appreciably below 30 Hz.

Above 14,000 Hz, output fell sharply. The response of a 0-dB recording was good up to 8000 Hz; the 0-dB curve intersected the -20-dB curve at 13,000 Hz.

As expected, TDK SA and Sony Duad tapes at -20 dB behaved much like UD-XL I, but the 0-dB response extended to 10,000 Hz and never intersected the -20-dB curve. Tracking of the Dolby circuits was excellent, with no more than 1-dB change in frequency response between Dolby IN and OUT conditions at levels between -20 and -40 dB.

Flutter was 0.04% in a weighted rms (JIS) measurement and ±0.07% in a weighted-peak (CCIR) measurement. The major flutter components were in the range from 30 to 40 Hz. Tape speed was 0.2% slow at the beginning and 0.5% slow at the end of a cassette. A C-60 cassette could be fast-wound in 86 seconds.

**User Comment.** Mechanical operation of the transport's piano keys was silky smooth. Even so, the similarity of all the keys made it too easy to inadvertently press the wrong one, in spite of the fact that the PLAY and STOP keys are somewhat wider than the others. However, we particularly appreciated the manner in which the cassette was partially raised out of the well

#### Performance Specifications

Specification	Rating	Measured
Wow/flutter	0.05% wrms	0.04% wrms
Frequency response	CrO <sub>2</sub> /FeCr 30-17,000 Hz (no tol.)	CrO <sub>2</sub> 50-14,000 Hz +0/-2 dB FeCr 55-14,500 Hz +0/-2 dB
	Normal Tape 30-14,000 Hz (no tol.)	UD-XL I 50-14,000 Hz +0/-2 dB
S/N ratio	Dolby in: 67 dB (above 5 kHz)	65 dB (CCIR/ARM)
(FeCr tape)	Dolby out: 57 dB	58.7 dB (A-wtd)
FF/RW time (C-60)	Approx. 90 seconds	86 seconds
Input sensitivity	MIC: 0.25 mV	0.27 mV
	LINE: 60 mV	60 mV
	MIC: Overload (NA)	31 mV

# **DIGITAL ACCURACY AT YOUR FINGERTIPS**



On the bench, in your hand or on-the-go, LX303 is your number one value in a compact DVOM. Even though it is low priced, the LX303 provides the level of performance you'd expect to find in more expensive instruments. A full 3½ digit display (1.999) full-scale reading) provides range-to-range overlap for best accuracy and typical precision of better than 1%. The 100 mV DCV range gives you low level measurement capability usually found on instruments costing nearly twice the price. The maximum resolution of 0.1 ohms lets you accurately check ballast resistors, windings, coils, etc. The low-power output (0.35 V max. full-scale voltage) makes in-circuit resistance measurements sure and easy.

Fast, easy, one hand operation. Automatic polarity, automatic zero, automatic overrange indication and a rapid (3 per second) reading rate speed up and simplify operation. R. F. shielding assures you of jitter free

readings on the big, ½ inch high, easy reading, wide angle, LCD display. Panel switches are human engineered for easy one hand operation.

Years of hassle-free reliability. The 300 hour typical battery life means you'll only need to install a new battery once every 6 months or so (at 2 hours/day, 5 days/week). A convenient battery check capability is built in. The LX303's excellent overload characteristics also assure long reliable operation. All DC V ranges will take 1000 volts without damage except the 100 mV range which will handle 500 volts. All AC V ranges will withstand 600 volts. The ohms ranges are fully protected too — up to 120 volts AC or DC without damage — up to 240 volts short term.

**10,000 Volt Protection (optional).** For applications where the LX303 will be used around voltages over 1000 volts — such as TV chassis, etc., the optional x10 probe

adapter (model VP-10) provides protection of up to 10,000 volts when making DC voltage measurements.



The LX303 is designed to withstand a drop from 4 feet without damage.

Built to "take it". The high impact thermoplastic case and cover protect the LX303 from abuse in transportation and storage. Glass-epoxy pc board construction with a minimum of hand-wiring greatly reduces the possibility of field failures. Even the operating panel nomenclature is protected by a .010" thick layer of GE Lexan® to keep it clean and easily readable even after extended usage. LSI circuitry and a laser-trimmed thick film resistor network provide a very low parts count inside, so there's less to go wrong in a variety of temperatures, climates and working situations. All plugs and lacks are recessed and all metal parts fully insulated for your safety even in hand-held usage.

Order with confidence. Thousands of these units are already in use by engineers and technicians from many of the largest U.S. corporations. LX303 is manufactured in the U.S.A. and carries a full one year warrantee from the Hickok Electrical Instrument Company with over 65 years of test equipment production experience. Your LX303 comes to you fully assembled and calibrated, complete with test leads and instruction manual.

**Call TOLL FREE 1-800-321-4664** for your nearest Hickok dealer, or use the coupon below to place your order.



THE HICKOK ELECTRICAL INSTRUMENT CO.

#### LX 303 SPECIFICATIONS

DC Voits (5 RANGES): 200mV to 1000V full scale, RESOLUTION 0.1mV ACCURACY:  $\pm$  (0.5% rdg + 0.5% f.s.): INPUT IMPENDANCE: 10M2: OVERLOAD PROTECTION, 1000VDC or peak AC all ranges. AC VOLTS (40 Hz to 5kHz): 200V to 600V full scale: RESOLUTION: 0.1v ACCURACY:  $\pm$  (1.0% rdg - 0.5% f.s.): 2.0 db at 5kHz: OVERLOAD PROTECTION: 600VDC or rms. RESISTANCE (6 RANGES, LOW POWER): 200Q to 20MQ full scale; RESOLUTION: 0.1Q; ACCURACY:  $\pm$  (0.5% rdg + 0.5% f.s.)  $\pm$  (1.5% rdg + 0.5% f.s.) arge; OVERLOAD PROTECTION: 120VDC or rms all ranges, 240V rms for 30 sec. DC CURRENT (6 RANGES): 20 nA to 200 mA full scale: ACCURACY:  $\pm$  (0.5% rdg + 0.5% f.s.)) cVERLOAD PROTECTION: 80V on 10 nA to 10  $\mu$  ranges, 25 mA on 100  $\mu$ A range and 500 mA on 100 mA range. GENERAL: DIMENSIONS: 5% × 3% × 1% (14.7 × 8.5 × 4.3cm); WEIGHT: 12 oz (0.33kg); POWER 9V battery (not incl.) or Hickok AC Adapter: BATTERY LIFE: Alkaline, 300 hours typical READ RATE: 3/sec.; TEMPERATURE: 0 C to 50 C operating. - 35 C to + 60 C storage.

		VISA
LEASE SEND ME		
	B Digital Multimeters	
	oter, 115VAC (220VAC avail.)	
CC-3 Deluxe 0	Carrying Case	@, 6.00 ea. ⊘ 16.50 ea
VP-10 X10 DC	V FIUDE AUAPTET	
	Current Shunt	
TP-20 Temper	ature Probe (specify Cor F) ny: Master Charge VISA L	@ 39.95 ea.
TP-20 Temper Payment encl. [] Bill n	ature Probe (specify Cor F)	@ 39.95 ea.
TP-20 Temper Payment encl. ( ) Bill n	ature Probe (specify Cor F) hy: Master Charge VISA L Exp. Date	@ 39.95 ea
TP-20 Temper Payment encl. [] Bill n	ature Probe (specify C or F) ny: Master Charge VISA L Exp. Date	@ 39.95 ea

Now there's finally a scanner for those who simply will not settle for anything less than everything. We call it the Touch K500. And we've included everything it takes to make public service band scanning more enjoyable and more exciting than ever.

If you want it all, the place to start is with all the frequencies. The Touch K500 covers each one by searching. It's like tuning the dial on an ordinary radio, but much more precise and versatile. You see, when it hears something, you don't have to remember a thing. Just keep on searching and enjoying.


Later you can go back and ask the memory to recall the active frequencies. It never forgets.

Now, if you're into scanning, you know that sometimes a scanner will miss some calls you want to hear. Remember what we said about everything? With the Touch K500 you can stick around for a reply to a call by



delaying scan resumption for up to 4 seconds. If you need more time, you can program an indefinite hold.

You'll never have to miss calls on your favorite frequency either. Just touch priority and the Touch K500 will sample channel 1 every 1.5 seconds. Another feature to interrupt




things is the Weather Alert® we've included to respond to severe weather alerts direct from the National Weather Service.

"Everything" is a big subject. We're just beginning. Next consider the scan channels: all 585 of them. We built-in an amazing 40 RAM\* channels for conventional touch entry crystalless scanning. But even that's not enough for you. So we gave it 545 ROM\* channels that let you scan just by selecting the type of frequency you want to hear. Touch the flasher symbol for police, the flame for fire or the sailboat for marine, weather, or mobile phones. The Touch K500 will cover any common frequency in the ROM set you select.

There's also an LED quartz clock with an alarm. A counter that tallies the number of times a channel is used. Plus a device that can remotely activate electrical equipment.

To really experience it all, see your Regency retailer. When it comes to scanners, he has everything.

# The scanner for those who won't settle for anything less than everything.



\*RAM: Regency Alterable Memory

\*ROM: Regency Organized Memory

#### The Regency K500 Scanner is available at the following dealers:

**CALIFORNIA** 

Culver City

Interspace Electronics Garden Grove

Willis Communications Glendale

CB Electronics Center

Inglewood Radioland

Lodi

Sak's TV

Reseda

All American Radio Mart Sepulveda

Lucky's Two-Way Radio

Stockton Jim Soares

**COLORADO** 

Aurora Aurora Electronics Colorado Springs Sunshine Radio

Denver

CW Electronics Harvey Park Radio

CONNECTICUT

Quality Line Electronics

**FLORIDA** 

Orlando

CB Country Radcom, Inc.

Pinellas Park

Alexander Elect., Inc. Titusville

Com-Tec Assoc.

**GEORGIA** 

Gainsville Electronic Sales

Hawkinsville Saxon Music

ILLINOIS

Chicago

Erickson Communications

Prescott's Home Furn.

East Moline

Redbird CB Sls. & Svc.

Eureka

Robinson's Radio Lab Fairfield

Kincaid's

Lincoln

Joe's Auto Air Rock Falls

Prescott's Home Furn.

Rockford

Weise's Dept. Store

Lafayette Radio

**INDIANA** 

Evansville

Kuester's Hardware, All stores

Wakarusa

Wakarusa Electronics

**IOWA** 

Ankeny Carney TV

Burlington Electronic Applications

Clarksville

George's TV

IOWA (cont.)

Clinton

**RJS Electronics** 

Davenport

Quad City CB

River City Electronics

Des Moines

Johnson Communications

Dubuque

ACE Radio & TV

Grinnell

Williams Sales & Service

North English

English Valley TV & Electronics

MAINE

Rockland

Kelsey's Audio Video

MARYLAND

Baltimore

Personics

**Poptronics** 

**MASSACHUSETTS** 

Danvers

Ann & Hope

Fitchburg

Fitchburg Emergency Equip. Brunswick

Lunenburg

C & D Radio

Wrentham Jason Sales

**MICHIGAN** 

Coldwater

Short & Sons

Grand Rapids

Morris Bros. Electric

Port Huron Main TV Radio Elect.

St. Clair Shores

**Bell Electronics** 

Traverse City

Alford Distributors

Whitehall

Home TV

MINNESOTA

St. Paul

Action Radio

NEBRASKA

Omaha

Anderson Fire Equipment

**NEW HAMPSHIRE** 

American Comm. Supply Co.

**NEW JERSEY** 

Bloomfield Mongiellf's

NEW YORK

Buffalo

Purchase Radio

Kingston

Greylock Electronics

New Rochelle City Line Electronics

Newburgh

Action Audio Stoney Point

Jake's CB Sales NORTH CAROLINA

Asheboro

**Buddy's Distributors** 

NORTH CAROLINA

(cont.)

Forrest City

Cowan Tire & Battery

Greensboro Belk's

Henderson

Audio TV Center

Hickory

Clark Tire & Auto

Marion

Carolina Tire

Monroe

Brand Jlrs. & Dist.

Newland

Carolina Tire

Rutherford

Cowan Tire & Battery Salisbury

Flemming Candy Co.

Saul's Discount Elect.

Shelby

Bobby's Music

Sprace Pine

Tri-County Wholesale

CB City

Cincinnati McAlpin's, All stores

Cleveland

CB Palace

Mentor

CQ Sales Middlefield

Jobar

Toledo

Jerry's CB Center

**PENNSYLVANIA** 

King of Prussia Philadelphia Distributors

McKeesport

HI FI Center

New Cumberland

Mark Bitting Co.

Shiremanstown B & B Communications

RHODE ISLAND

Providence

Ann & Hope, All stores SOUTH CAROLINA

Spartanburg Brokell Enterprises

**TEXAS** 

Amarillo

Circle N Appliance Lubbock

Radio Lab **UTAH** 

Ogden Communication Spec.

Salt Lake City Universal House of CB

WISCONSIN

Lancaster Murray Electronics

Madison Elmquist Electronics

Milwaukee Adam's TV

#### **HIRSCH REPORTS**

(Continued from page 34)

door when the EJECT button was pressed.

When we recorded interstation hiss from an FM tuner and compared the playback to the incoming signal, there was a tendency toward brightness in the playback, even when the "average" recording level was as high as -5 dB. This was actually an instantaneous peak reading, and a conventional meter would have produced a much lower reading. This serves to emphasize that one can-and should-record at substantially higher indicated levels using peak meters than with a similar deck having slower meters

At any rate, the added brightness was slight and overall fidelity was easily as good as we have found on other cassette decks in the RS-M33's price range. With musical-program material from FM broadcasts the deck did a virtually perfect job of recording. We noted that the headphone volume was too low for use with 200-ohm

phones, however. Concerned about the apparent azimuth misalignment of the record/playback head (which does not affect the overall record/ playback frequency response), we played a number of high-quality commercially recorded Advent CR/70 series cassettes. The highs appeared to be all there and general sound quality was as good as we have ever heard from these cassettes. Of course, the loss of highs was less evident with the 70-microsecond equalization used with the Advent cassettes; material record-

ed on ferric tape might not do quite as well. To sum up, we found the Technics RS-M33 easy to use and above average in versatility. With these characteristics and very fine sound quality, it is an excellent

value in its price range. CIRCLE NO. 102 ON FREE INFORMATION CARD




"And make sure, Moses, you don't fold, spindle, or break these commandments.




















ORIGINAL MASTER RECORDINGS...
The State Of The Art.

The key high fidelity component guaranteed to improve your stereo system. Super High Fidelity is achieved by total quality control, using only Original Stereo Master Tapes! Our exclusive Half-Speed Mastering technique insures natural musical clarity and impact; our high definition Super Vinyl disc is custom pressed overseas. The pressing is protected by a Static Free Inner Sleeve and placed in a Special Heavy Duty Each pressing is protected by a Static Free Inner Sleeve and placed in a Special Heavy Duty. Frotective Package. The result is your favorite music by your favorite artists on the highest quality. Protective Package. The result is your favorite music by your favorite of the original performance!

# Available from select audio and record stores coast to coast.



## ALSO AVAILABALE...

THE MANHATTAN TRANSFER
STEVE MILLER BAND
THE MYSTIC MOODS ORCHESTRA
JOHN KLEMMER
STEELY DAN
THE CRUSADERS
L.A. PHILHARMONIC ORCHESTRA
GEORGE BENSON
LITTLE FEAT
GRATEFUL DEAD
EMMYLOU HARRIS



P.O. BOX 919 • CHATSWORTH, CA 91311 • (213) 993-4945

CIRCLE NO. 63 ON FREE INFORMATION CARD



BY DANIEL M. COSTIGAN



ONG BEFORE television became a commercial reality some 33 years ago, the electronic transmission of still pictures-news photos and weather charts in particular-was already an established routine. In fact, pictures were being experimentally transmitted by wire for many years before the telephone was invented in the 1870s.

Somewhere along the way, the process became known simply as "facsimile"-"fax" for short-and, as one of the more slowly evolving inventions of modern times, it has exhibited a phenomenal endurance record. It was very nearly consigned to oblivion in 1950 when the greater popular appeal of TV precluded fax's debut as a viable home news and information medium via FM radio. Instead, it asserted its tenacity and went on to become one of today's principal business communication tools.

Today's typical fax machine is a telephone-coupled transceiver capable of sending or receiving an 81/2" × 11" page of text or pictures in anywhere from a few seconds to several minutes, depending on cost/legibility/speed tradeoffs. And, depending on the level of sophistication (some units automatically answer the phone or skip rapidly over blank spaces in the copy), it can cost from \$1000 to \$20,000 to purchase, or \$39 to \$400 a month to rent.

One terminal can be in New York, the



www.americanradiohistory.co

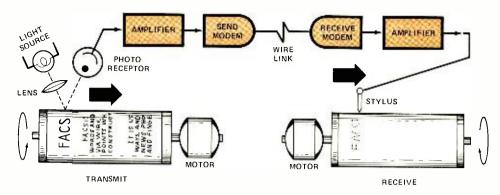


Fig. 1. Drum scanning, a concept originated in the 1850s, is still widely used in modern fax equipment.

other in San Diego. The distance between terminals depends only on the communication link (typically the telephone dial network) and government regulations.

Many (perhaps most) existing fax machines are acoustically coupled to the phone line via the telephone handset. The current trend, however, is toward direct hook-up via plugs and standard phone jacks. The FCC has an ongoing program through which fax machines can be certified for that purpose. Direct hook-up of noncertified, or unregistered, machines is strictly forbidden.

The only nonacoustic alternative to the FCC-certified plug-in arrangement is indirect connection via a certified protective phone coupler, which until recently was usually provided for a nominal monthly fee by the telephone company. But now this so-called "data access arrangement" (DAA) is in the process of being phased out in favor of direct plug/jack connections.

Makers and Users. A dozen or more domestic firms and a greater number of foreign ones currently produce some 100 different models of fax machines for use in a wide variety of applications. Among the better known names currently associated with fax are Xerox, 3M, Litton Industries, Exxon, Burroughs, Stewart-Warner, Matsushita (Panasonic), and Toshiba. Rumor has it that IBM may soon be added to this list.

At last count, there were more than 150,000 fax machines in use in this country alone, and the number is steadily growing throughout the world. Besides the Federal Government (notably the National Weather Service) and the major news agencies, publishers, banks and law-enforcement agencies are principal users of specialized fax terminals.

But the vast majority of the machines produced are of the office variety and are used to dispatch documents of every conceivable type: reports, charts, rush orders, engineering and software changes, anything that must reach its destination in less than the day or more it would take by mail. "Electronic mail" is a current buzz term that is frequently applied to fax. Indeed, it is hard to find a mail room or communication center in today's business world that doesn't have at least one fax machine.

**Scanning Methods.** Prevailing fax technology is a mixed bag of the old and the ultra-new. The vast majority of transmitters still use electromechanical scanning—most often a scan head consisting of a miniature incandescent lamp and photodiode, screw- or belt-driven axially along a spinning drum containing the document being sent (Fig. 1).

Scan resolution is typically slightly more than 60, or slightly less than 100

scan lines per linear inch of copy. At drum speeds of 180 rpm, this amounts to transmit times of 4 or 6 minutes, respectively, for an 8½" × 11" page—or 2 or 3 minutes, using bandwidth compression techniques. These are typical parameters for phone-coupled fax terminals, the output frequencies of which (including sidebands) must remain within the flat portion of the telephone bandpass, which is roughly 300 to 2500 Hz.

Transmitters are also available with feed-through scanners, permitting insertion of the document into a slot rather than wrapping it on a drum. These use relatively fast-moving multiple-scan heads that sweep across the slowly advancing page, or perhaps a laterally moving aperture in a fixed optical path. One of the more modern mechanical techniques uses a fiber-optic array to convert a rotary scan to a repeating linear sweep, as depicted in Fig. 2.

The most advanced fax transmitters, however, use arrays of charge-coupled

(Continued on page 47)

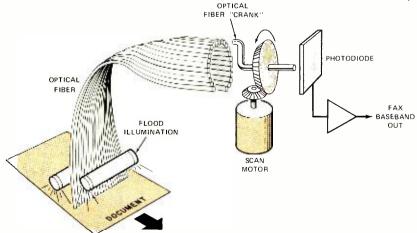


Fig. 2. Use of fiber optics to convert a linear scan to a circular path is one scanning technique used in fax. It permits the dark-light variations within a scan line to be read serially by simple rotary mechanism.



essor, the new Chess Challenger-7. is infinitely more powerful'.

-S. Samole President, Fidelity Electronics

vin the nament. s. Personal ary, 1979, reemerged as the two draws and no

#### e Performers

ateurs in the championv contender bore the brand i electronic chess game, and companied by its entourage of rogrammers, and engineers. After itestant had played all of the oppoin round robin fashion, the brilliant allenger-10, stood far ahead of its second ace runner-up

**Nobody Knew**Unknown to the other companies, the undefeated tournament leader was being retired after the contest. Taking its place was a far more powerful chess computer, the Challenger "7." This new micro-computer had already beaten the official undefeated champ during a series of pre-tournament warm-up games at the factory. Its engineers explain that it is simply 14 months ahead in technology, in finer algorithm sophistication and in its superb performance

Improve Your Game to Near Brilliant

Within its seven different levels of play, you can enjoy every degree of chess competition, from beginner to tournament skill. Its total flexibility lets you change games mid-stream or switch sides with the computer to see how it would handle your dilemma. You can add pieces to your side or take away the computer's Queen. It is a superb teacher!

Touch the PV key and the "7's" total recall memory will verify every piece position on the board. You can even set up hypothetical encounters to test its reaction at each level.

Fidelity's Challenger "7" is able to analyze over 3,024,000 board positions. It masterfully handles over one thousand book openings and will respond to any deviation. Academic openings as Sicilian, French, Ruy Lopez and Queen Gambit Declined, are just some of the challenges to keep you on your

It Knows Every Rule in the Book
The Challenger "7" will permit you to castle or perform an En Passant capture or do so itself, if that is its best move. When your pawn has reached the eighth rank, it will be automatically raised to a Queen, unless you tell the computer to promote it to another piece. It will take on any player and sharpen his skills considerably...but it won't permit

At Level 1, its average response time is 5 seconds. At Tournament Level 7, the Challenger makes championship decisions in just 3 minutes

Unbeatable in Price As Well As Play

Best of all, the Chess Challenger "7" is just \$89.95 complete with chessmen and UL approved 110V AC adaptor.

All pieces are magnetized, to stay where you place them on the permanent metal board. The set is mounted in a simulated wood-grained housing which measures 121/4" x 8" x 1." Bright, one-half inch tall LED electronic digits, provide unmistakably clear readout.

Final Results Reprinted Courtesy of Personal Computing, February, 1979. P. 66. (Darker lines ours.)

		0	PPO	NE	NT:	S										
	CONTESTANTS		,	2	3	4	5	6	7	8.	9	۔ ا	am Drawn	Lost	FINAL SCORF	POS
ı	MICRO-CHESS I 0 (Heath H-8)	W B	X	1/2	Ø 1/2	0	0	Ø	0	Н		1	3	8	21/2	7*
2	MICRO-CHESS I 5 (TRS-80)	W	1/2	X	1/2	1/2 Ø	Ø	Ø ½	0	П		ø	5	7	21/2	6*
3	MICRO-CHESS 2.0 (PET)	W	1/2	1/2	X	1/2	0	0	1/2 0	H		3	4	5	5	4
4	CHFSS CHALLENGER (3 Level)	W B	0	1/2	1/2 Ø	X	0	1/2 Ø	1/2 1/2	H		2	5	5	41/2	5
5	CHESS CHALLENGER (10 Level)	W	-	1	1	-	X	1	1/2	H		10	2	0	П	1
6	BORIS	WB	1	1/2 	1	1 1/2	0	X	Ø	П		7	2	3	8	3
7	SARGON I (TRS-80)	WB	1	1	1/2	1/2	1/2 1/2	0	X	H		6	5	1	81/2	2
8	ATARI Did not play	WB			F	F.	F		F	M						
·N	ote: Microchess 1.5 wins 6th place of the tie-breaking analysis of relative	over e str	Mici	ocl	ness lop	1.0 por	by	virt s	ue							

#### A MAJOR ADVANCE **VOICE CHESS**

Brand new from Fidelity—the grand-daddy of them all. VOICE CHALLENGER. It may look something like the "7," but it's a great deal more. Increased microprocessor brain offers all of the 7's ability plus three additional levels beyond the seven: Excellent (6 minutes), Expert (11 minutes) and Infinite (from 5 seconds to days). But, you needn't wait days. You can command this level to move at any time. So many readers have asked for maximum

Most incredible, it TALKS. In addition to its display, an electronic miracle of voice synthesis permits this phenomenal Challenger to speak. It's not a tape, but a computer-created voice distinctively announces each move it makes. It verbalizes your moves, too. It has a vocabulary of over 50 words which will also suggest a

move for you if you take too long.

If the Voice Challenger is about to set up a mate-in-two offense, it will flash, 'Mate-in-Two!' From here on, you'd better be a whiz to avoid defeat. This set (same size as "7") comes in a black enamelled hardwood cabinet. Hand-carved Staunton pieces in tan and black are magnetized to stay put. The unit is complete with a durable ABS carrying case.

Both units are backed by a 90-day manufacturer's limited parts and labor warranty.

#### PLAY CHESS FOR 10 DAYS AT OUR EXPENSE

As a gift or for yourself, the "7" and the "Voice" are unquestionably the finest chess computers you can select...but, if within 10 days, you are not pleased, return your purchase for a prompt refund.

#### CREDIT CARD ORDERS CALL TOLL FREE 800-621-5809

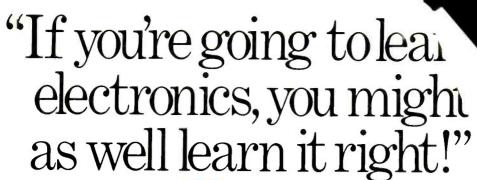
ILLINOIS RES: 800-972-5858

	/ DATE OF WEEK	
☐ Please send me \$89.95 plus \$3 00 for ship ☐ Send me \$3.00 shipping and insura Ill. residents add 5% sales within 10 days for a refun	ping and insurance, le Challenger(s) at \$ ince. Price includes of tax. If not satisfied, I of	259 95 plus case.
<ul> <li>□ Encłosed please find c</li> <li>□ Charge My Credit Card</li> <li>□ American Express</li> <li>□ Bank Amer./Visa</li> </ul>	1	
Credit Card No.		
Master Charge #	Exp Date	
Name		
Address		
City		
State		
Signature		
PE12		Camelot '79



801 Green Bay Rd., Lake Bluff, IL 60044

A DIVISION OF UNITED EDUCATORS, INC.





ou've probably seen advertisements from other electronics schools. Maybe you think they're all the same.

They're not!

CIE is the largest independent home study school in the world that specializes exclusively in electronics.

## Meet the Electronics Specialists.

When you pick an electronics school, you're getting ready to invest some time and money. And your whole future depends on the education you get in return.

That's why it makes so much sense to go with number one ...with the specialists...with CIE!

### There's no such thing as bargain education.

If you talked with some of our graduates, chances are you'd find a lot of them shopped around for their training. Not for the lowest priced but for the best. They pretty much knew what was available when they picked CIE as number one.

We don't promise you the moon. We do promise you a proven way to build valuable career skills. The CIE faculty and staff are dedicated to that. When you graduate, your diploma shows employers you know what you're about. Today, it's pretty hard to put a price on that.

# Because we're specialists, we have to stay ahead.

At CIE, we've got a position of leadership to maintain. Here are some of the ways we hang onto it...

# Our step-by-step learning includes "hands-on" training.

At CIE, we believe theory is important. And our famous Auto-Programmed® Lessons teach you the principles in logical steps.

But professionals need more than theory. That's why some of our courses train you to use tools of the trade like a 5 MHz triggered-sweep, solid-state oscilloscope you build yourself—and use to practice trouble-shooting. Or a beauty of a 19-inch diagonal Zenith solid-state color TV you use to perform actual service operations.

### Our specialists offer you personal attention.

Sometimes, you may even have a question about a specific lesson. Finc. Write it down and mail it in. Our experts will answer you promptly in writing. You may even get the specialized knowledge of all the CIE specialists. And the answer you get becomes a part of your permanent reference file. You may find this even better than having a classroom teacher.

### Pick the pace that's right for you.

CIE understands people need to learn at their own pace. There's no pressure to keep up... no slow learners hold you back. If you're a beginner, you start with the basics. If you already know some electronics, you move ahead to your own level.

# Enjoy the promptness of CIE's "same day" grading cycle.

When we receive your lesson before noon Monday through Saturday, we grade it and mail it back the same day. You find out quickly how well you're doing!

### CIE can prepare you for your FCC License.

For some electronics jobs, you must have your FCC License. For others, employers often consider it a mark in your favor. Either way, it's government-certified proof of your specific knowledge and skills!

More than half of CIE's courses prepare you to pass the government-administered exam. In continuing surveys, nearly 4 out of 5 CIE graduates who take the exam get their Licenses!

#### For professionals only.

CIE training is not for the hobbyist. It's for people who are willing to roll up their sleeves and go to work ... to build a career. The work can be hard, sure. But the benefits are worth it.

# Send for more details and a FREE school catalog.

Mail the card today. If it's gone, cut out and mail the coupon. You'll get a FREE school catalog plus complete information on independent home study. For your convenience, we'll try to have a CIE representative contact you to answer any questions you may have.

Mail the card or the coupon or write CIE (mentioning name and date of this magazine) at: 1776 East 17th Street, Cleveland, Ohio 44114.



Patterns shown on TV and oscilloscope screens are simulated.

	Accredited Member National Home Study Council
catalog – including details of home study information.	best of everything! Send me my FREE CIE school about troubleshooting courses—plus my FREE package PE-04
Print Name	
Address	Apt
	Apt
City	·

DECEMBER 1979 45

# DSI HAS DONE IT AGAIN QUIK-KIT II® WITH 10 MHz PROPORTIONAL OVEN TIME BASE

- DC-BATT-AC (W-AC9)
- 95% Factory Assembled
- External 10 MHz Input
- External 10 MHz Output
- 100% Factory Tested
- .2 PPM 10° to 40° C Accuracy
- . 9 Digits .5 Inch LED's
- 0.1 HZ Resolution
- Auto Zero Blanking

**MODEL 5600A KIT** 



WHY BUY A 5600A: Because 95% of the assembly is completed by DSI and you are only one hour away from solving all those difficult bench problems, from setting the frequency of a audio signal to within 1/10 of a HZ, to checking the frequency of a 486 MHZ mobile radio. Whether you are servicing a VTR, trouble shooting a PLL circuit, the 5600A is the right counter with accuracy that will meet any FCC land mobile, broad-cast, or telecommunications requirements. On the bench or in the field the 5600A will-do the job you need. The 5600A includes a self contained battery holder providing instant portability or we offer a 10 hour rechargeable battery pack option. Other options include a audio multiplier which allows you to resolve a 1/1000 of a HZ signal and finally a 25db preamplifier with an adjustable attenuator making the 5600A perfect for communications, TV servicing, industrial testing or meeting your QSO on the correct frequency every time.

FACTS ARE FACTS: With the introduction of the 5600A. The sun has set on the competition. This may sound like a bold statement on the part of DSI BUT FACTS ARE FACTS. No counter manufacturer except DSI offers a Full Range 50 HZ to 600 MHZ counter with — 9 Digits — 0.1 HZ resolution — .2 PPM 10° to 40° C proportional oven — RF pre-amp — 600 MHZ prescaler - three selectable gate times - oven ready, standby and gate time indicator lights as standard features - For only \$149.95 kit and \$179.95 factory wired. In fact the competition doesn't even come close unless you consider \$200.00 to \$800.00 close. With DSI having the best price to quality features ratio in the industry, no wonder we've become one of the world's largest manufacturers of high quality frequency counter instrumentation.

#### FOR INFORMATION — DEALER LOCATION — ORDERS — OEM CALL 800-854-2049 CALIFORNIA RESIDENTS CALL 800-542-6253

			Accuracy		Sensitivity		Number	Size		
Model	Price	Frequency Range	Over Temperature	@ 100Hz-25MHz	@ 50-250MHz	@ 250-450MHz	of Readouts	of Readouts	Power Requirements	Size H W D
5600A-K	\$149.95	50Hz-600MHz	Proportional Oven	10MV	10MV	50MV	9	.5 Inch	*115 VAC or	34" x 91/2" x 9"
5600A-W	\$179.95		.2 PPM 10° -40° C						8.2-14.5 VDC	
3550	99.95	50Hz-5 <b>50</b> MHz	TCXO 1 PPM 17°-40°C	25MV	25MV	75MV	8	.5 Inch	*115 VAC or 8.2-14.5 VDC	2%" x 8" x 5"
500НН	\$149.95	50Hz-550MHz	TCXO 1 PPM 17°-40°C	25MV	20MV	75MV	8	.4 Inch	*115 VAC or 8.2-14.5 VDC or NICAD PAK.	1" x 3½" x 5¾"

600A wired factory burned in 1 year limited warranty 5600A kit 90 day limited warranty rices and/or specifications subject to change without notice or obligation.

MODEL 3550K T101 Ant.....\$3.95 AC-9 AC Adaptor ...... 7.95 

**3550 OWNERS** 

You can add the 35P.2 .22 PPM 10° to 40° C proportional oven to your existing 3550

Factory Installed ...... 49.95

AMERICAN





#### DSI INSTRUMENTS, INC.

9550 Chesapeake Drive #201 San Diego, California 92123

TERMS: MC - VISA - AE - Check - M.O. - COD in U.S. Funds. Please add 10% to a maximum of \$10,00 for shipping, handling and insurance. Orders outside of USA & Canada, please add \$20.00 additional to cover air shipment. California residents

CIRCLE NO. 21 ON FREE INFORMATION CARD

5600	A Kit\$	149.95
5600	A Wired	179.95
AC-9	AC Adaptor	7.95
T600	BNC Ant	7.95
	<b>BUILT-IN OPTIONS</b>	
BA56	6 Rechargeable	
10 H	r. Bat. Pack	29.95
AM5	6 Audio Multiplier	

34.95

59.95

.001Hz Resolution .....

with Attenuator .....

PA56 25dB Preamplifier

devices (CCDs) or similar solid-state imaging arrangements to eliminate all moving parts except those necessary to feed the document (Fig. 3).

**Signaling.** The amplified dc baseband output of the scanner—or, in the latest generation of fax systems, a digital representation thereof—modulates an audio-frequency carrier for transmission over telephone circuits. Both amplitude and frequency modulation are used in analog fax systems, and phase modulation is favored for digital systems. Unlike some other types of data terminals, fax machines generally have their own builtin modems.

Some analog systems use bandwidth compression techniques to achieve a 2:1 increase in transmission speed. The basic technique resembles "duobinary," a data signaling process introduced some years ago. In essence, each white-black-white cycle of the scanner baseband triggers a flip to the opposite side of the base line. As transmitted, the flip may be in the form of either a frequency or amplitude shift. In either event, the effect is to halve the number of base-line crossings, thus, in effect, halving the output frequency. An inherent drawback of the process is that it somewhat reduces the signal-to-noise ratio, making the signal more susceptible to the effects of certain transmission impairments.

Although most fax systems currently in use are of the relatively simple analog variety, the trend is toward increasing use of sophisticated digital techniques to improve transmission efficiency. The result is an average fourfold increase in terminal cost, which, however, is offset by an average *six*fold increase in transmission speed.

Digital data compression, as applied to facsimile, utilizes a process called "run-length coding" to reduce signaling redundancy. The scanner output is first "thresholded" (Fig. 4A) to reduce the copy elements to either black or white (no grays). This "squared-off" baseband signal then enters a buffer, where the information content of each scan line is automatically analyzed for number and location of white-black-white transitions. "Transitions" is the key word here, because what is put out on the communications channel is a series of binary code words (Fig. 4B) describing the occurrence of these tonal transitions and their location within a scan line.

Naturally, if the page being scanned contains a great deal of intricate detail,

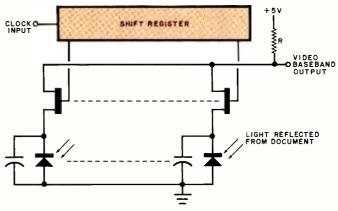


Fig. 3. Solid-state scanning uses photosensors and shift-register action to produce serial variations of output.

the encoding process can be quite slow, and transmission speed suffers accordingly. But, on the average, the number of digital bits required to locate and identify transitions is about one-sixth the number required to transmit each and every elemental segment of a given scan line, many of which represent spaces. (In digital systems, each 8½-inch scan line is normally segmented into either 1024 or 1728 elements, or "address points.")

Skipping of unessential elements in the copy can be achieved to some degree by analog techniques as well. Xerox's recently announced Telecopier 485, for example, has a microprocessor-controlled scanner that "looks ahead" and, sensing blank space, commands the send and receive mechanisms to speed up until the next appearance of image details on the page.

Conventional analog systems, have the advantage of being able to transmit the gray tones of a picture (or various colors interpreted as grays) as well as the black and white elements. The tonal range is limited mainly by the reproduction process and by transmission characteristics. It is a capability that comes naturally to analog signaling and does not ordinarily impose additional costs.

**Handshake.** Besides the picture signal that conveys the content of the input document to the remote receiver, most

modern fax systems exchange control signals that permit varying degrees of automatic operation. Collectively, these signals are called the "Handshake."

For example, when an unattended fax receiver responds to the telephone ringing current and, in effect, puts the phone "off-hook" to complete the connection, it sends a tone of a given frequency back to the transmitter, acknowledging that it is on-line. Recognizing the tone as that of a machine with which it is compatible, the transmitter may then return to a different tone, identifying the speed/resolution combination at which it is set to operate and, at the same time, testing the condition of the line. After the last chirps of the picture signal have been received, there is a "stop" tone from the transmitter, indicating the end of transmission and cueing the automatic receiver to hang up the phone.

**Synchronization.** For a document to be properly reproduced at the receive end of a fax system, the interconnected machines must be synchronized. In an analog system, this generally requires an initial "phasing" step in which one machine runs slower than the other until the "start-of-line" pulses that are generated by both machines occur simultaneously. Then the slower machine immediately accelerates to normal speed. This ensures that the copy will be properly

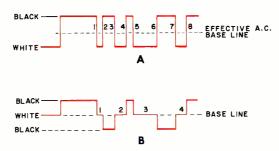


Fig. 4. In basic analog bandwidth compression concept, polarity switching of alternate black pulses (A) reduces baseline crossings by half (B).

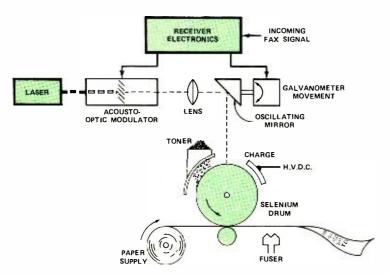


Fig. 5. Laser technology is used with Xerography to produce fax copy.

framed on the sheet of recording paper.

Thereafter, the two machines must be synchronized to prevent "skewing" of vertical copy elements, or to keep the recorded copy from gradually drifting off the edge of the page from top to bottom. This is most often achieved by the simple expedient of having the synchronous motors of each machine operate from

the machine's own precision power supply. The crystal-controlled power supplies are present at the factory to ensure frequency differences no greater than a few parts per million.

Synchronization of digital fax terminals is basically no different from that of many other types of data terminals. Paper is advanced by a "stepper" motor,

the size of the steps determining the scan resolution (lines per inch) of the system. At the receiver, the 1024 or 1728 separate elements of each scan line—some black, some white (as determined by received codes)—are simply "clocked out" serially from a buffer to the recorder, a line at a time. Since the recorder at the receiver does not have to track with the remote scanner in real time, the positioning of the lines on the paper is controlled locally within the receiver. The transmitter has to provide start-of-line and end-of-line codes.

**Recording.** The transmitted page is reproduced at the receiver by one of several processes. The oldest of these uses wet electrolytic paper on which dark marks are formed by a stylus in proportion to the strength of the picture signal current passing through it. Though inexpensive and still used extensively in weather chart recorders, this process has declined in popularity in recent years.

There are at least three processes using plain bond paper. One developed by a West German firm records with wet ink

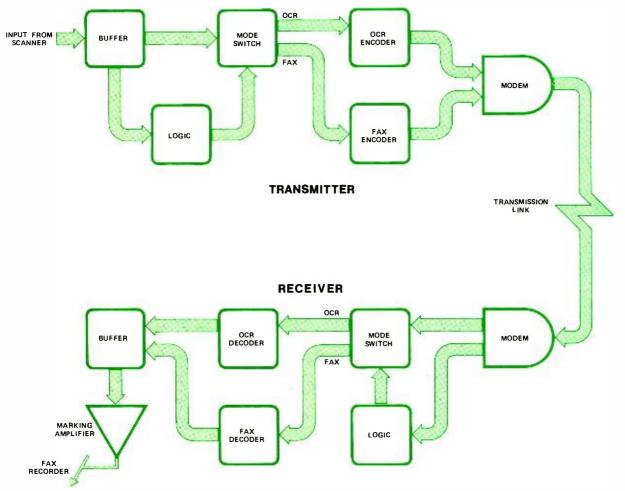


Fig. 6. Hybrid fax system uses optical character recognition (OCR) to increase transmission efficiency.

impressions on a plastic ribbon and transfers the ink to paper, line by line. Another, found only in older machines, "hammers" the marks out through carbon paper with a vibrating stylus.

The latest of the plain paper processes uses a mechanically deflected laser beam to record the picture elements as electrostatic charges on a photosensitive selenium drum. From there, the process is identical to that used in some office copiers. The latent electrostatic image is "developed" by application of "toner," an electrostatic ink that is then transferred from the drum to the paper and fused to it by heat. The basic operation of the system is shown in Fig. 5.

More prevalent are electrostatic processes in which the latent images are produced by a signal-energized stylus on specially coated paper. As in the transfer process just described, images are developed by toner. Digital fax systems use this process almost exclusively, and the stylus is usually in the form of a "pin printer," which consists of a row of fixed styli (usually 1024 or 1728 of them) successively energized by the clocked-out bits that constitute the black/white make-up of a given scan line.

There are both wet and dry photographic processes in which light-sensitive paper is used. However, they are usually for weather, news-photo, and law-enforcement applications.

Perhaps the most widely used process at the present time is one in which images are formed when the signal-energized stylus burns away the white or metallic coating of special paper, revealing a black underlayer. The paper is comparatively expensive, running 10¢ to 12¢ a sheet, but it has indefinite shelf life, and the simplicity of the process permits the design of relatively simple and inexpensive machines.

What's Coming? Already available, but not in wide use as yet, are systems that combine fax scanning with optical character recognition (OCR) to optimize transmission efficiency (Fig. 6). Through its ability to recognize characters and symbols and convert them to simple binary codes, OCR enables transmission of alphanumeric documents with far greater efficiency than is possible with fax. Pictorial documents, however, are another matter. Combined OCR/fax systems therefore offer the best of both

worlds—OCR for alphanumeric transmission and fax for graphics. In one prototype system, selection between the two modes is automatic, based on what the scanner sees. In the form of software/hardware add-ons, such systems may add up to \$15,000 to the cost of a conventional fax system.


Meanwhile, on the drawing boards—and to some extent in prototype—are 2-dimensional data-compression fax and other more complex systems that do for graphics what OCR does for letters and numbers. That means digitizing not just "runs" within a scan line, but whole image features: width and height. Called "feature" encoding or "blob" encoding, the process requires relatively complex software, but the hoped-for payoff will be in greatly improved efficiency in the transmission of all sorts of documents.

These developments, together with the imminent merging of fax with communicating word processors, promise some interesting advances in document communication within the next couple of years. How about electronic mail? The components are there. All that's needed is for them to be assembled into an economical configuration.

# BATTERY-WRAP WIRE WRAPPING TOOL

MODEL BW-2630

- POSITIVE INDEXING
- ANTI-OVERWRAPPING
- BITS AVAILABLE FOR AWG 26, 28 & 30
- BATTERY OPERATED
- LIGHT WEIGHT



\$19\frac{85}{\*}

BATTERIES AND BIT NOT INCLUDED

U.S.A.
FOREIGN
PATENTS
PENDING

BW-2630	<b>BATTERY-WRAP TOOL</b>	\$19.85
BT-30	BIT FOR AWG 30	\$ 3.95
BT-2628	BIT FOR AWG 26 & 28	\$ 7.95
RB-20	TWO NI-CAD BATTERIES	\$10.75

\*MINIMUM BILLING \$25.00 / ADD SHIPPING CHARGE \$2.00 / NEW YORK CITY / STATE RESIDENTS ADD APPLICABLE TAX



OK MACHINE & TOOL CORPORATION 3455 CONNER STREET, BRONX, N.Y. 10475, U.S.A. PHONE (212) 994-6600 • TELEX: 125091



#### Low Cost Add-On Storage for Your TRS-80\*. In the Size You Want.

When you're ready for add-on disk storage, we're ready for you. Ready with six mini-disk storage systems — 102K bytes to 591K bytes of additional on-line storage for your TRS-80\*.

- Choose ⊕ither 40-track TFD-100™ drives or 77-track TFD-200™ drives.
- One-, two- and three-drive systems immediately available.
- Systems include Percom PATCH PAK #1™, on disk, at no extra charge. PATCH PAK #1™ de-glitches and upgrades TRSDOS for 40- and 77-track operation.
- TFD-100<sup>™</sup> drives accommodate "flippy disks." Store 205K bytes per mini-disk.
- Low prices. A single-drive TFD-100™ costs just \$399. Price includes PATCH PAK #1™ disk.
- Enclosures are finished in system-compatible "Tandy-silver" enamel.

Whether you need a single, 40-track TFD- $100^{TM}$  add-on or a three-drive add-on with 77-track TFD-200™s, you get more data storage for less money from Percom.

Our TFD-100™ drive, for example, lets you store 102.4K bytes of data on one side of a disk — compared to 80K bytes on a TRS-80\* mini-disk drive and 102.4K bytes on the other side, too. Something you can't do with a TRS-80\* drive. That's almost 205K bytes per mini-disk.

And the TFD-200™ drives provide 197K bytes of on-line storage per drive 197K, 394K and 591K bytes for one-,

two and three-drive systems.

PATCH PAK #1™, our upgrade program for your TRSDOS\*, not only extends TRSDOS\* to accommodate 40and 77-track drives, it enhances TRSDOS\* in other ways as well. PATCH PAK #1™ is supplied with each drive system at no additional charge.

The reason you get more for less from Percom is simple. Peripherals are not a sideline at Percom. Selling disk systems and other peripherals is our main business - the reason you get more engineering, more reliability and more back up support for less money.

In the Product Development Queue . . . a printer interface for using your TRS-80° with any serial printer, and . . . the Electric Crayon  $^{\rm TM}$  to map your computer memory onto your color TV screen — for games, animated shows, business displays, graphs, etc. Coming PDQ!

TM TFD-100, TFD-200, PATCH PAK and Electric Crayon are trademarks of PERCOM DATA COMPANY. \*TRS-80 and TRSDOS are trademarks of Tandy Corporation and Radio Shack which have no relationship to PERCOM DATA COMPANY



To order add-on mini-disk storage for your TRS-80\*, or request additional literature, call Percom's toll-free number: 1-800-527-1592. For detailed Technical infor-mation call (214) 272-3421.

Orders may be paid by check or money order, or charged to Visa or Master Charge credit accounts. Texas residents must add 5% sales tax.

Percom 'peripherals for personal computing'



- A LED TRAFFIC LIGHT
- VIDEO GAMES WITH "SCOPE-ONG"
- NEW SOUNDS FROM AN AUDIO ARTIST

# A LED Traffic Light

BY RAY WILKINS

For model railroad and car layouts

buffs will find the miniature trafficlight project presented here an attractive device to add to their layouts. It also makes an interesting "do-nothing" attention getter on an office desk or home coffee table. And now that the holiday season has arrived, those of you who have visions of setting up a miniature village display for ornamental purposes can add a touch of realism with our miniature traffic light.


Unlike other miniature systems, our traffic light emulates real traffic signals, with only a brief display of the yellow cycle, which comes on just before the switch to red. The light even has signals for crossing traffic. Built around high-

brightness LEDs and a low-power CMOS system, the traffic light can be powered from a standard 9-volt battery or any dc supply rated at 7 to 15 volts.

**About the Circuit.** The six signals required to sequentially operate the traffic lights are illustrated in Fig. 1. They are generated by the circuit shown in Fig. 2.

The basic timing oscillator in Fig. 2 is made up of *R1*, *R2*, *C2*, and two sections of *IC1*. The rate at which the LEDs sequence is determined by the value of *C2*. Therefore, if you wish to speed up or slow down the sequencing rate, simply

(Continued on page 54)







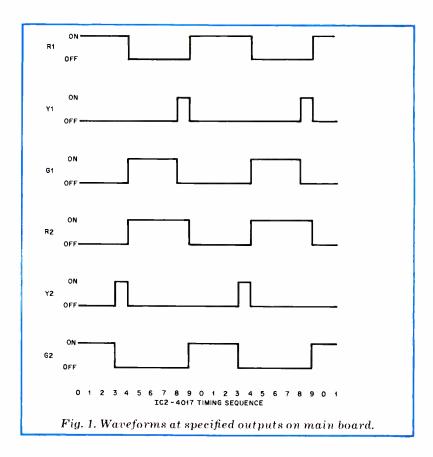


(Continued from page 51)

adjust *C2*'s value accordingly. The clock signal drives CMOS decade counter/divider *IC2*, whose outputs are decoded to provide the on times for each LED.

LED driving output Y1 (Y is for yellow, G is for green, and R is for red) is on only during clock pulse 8 from pin 9 of *IC2*, while Y2 is on only during clock pulse 3 from pin 7 of *IC2*. The R1 and R2 red and G1 and G2 green LEDs obtain their longer on-time pulses from set/reset flip-flops made up of cross-coupled NOR gates in *IC1* and *IC3*. For example, G1 comes on with clock pulse 4 and goes off with clock pulse 8, for a total time on of four clock pulses.

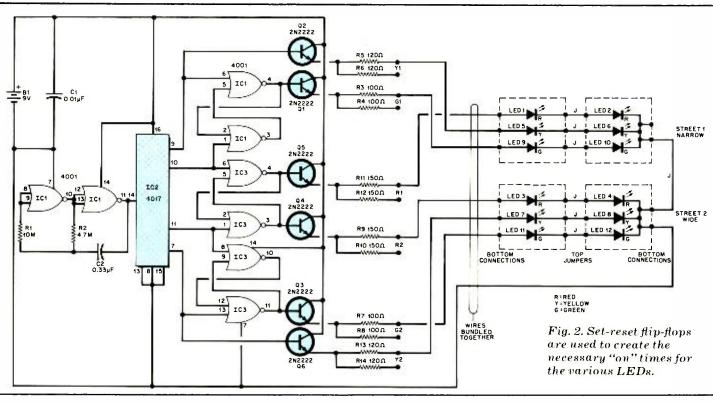
The six signals are fed through transistor drivers Q1 through Q6, each of which is capable of driving two LEDs. Hence, two traffic-light display systems can be driven by the transistor array. Current-limiting resistors R3 through R14 have been selected to provide additional current to the less-efficient green and yellow LEDs so that all three colors appear to be equal in brightness. The system is designed to be powered by 9-volt battery B1. However, you can use a



standard regulated 12-volt dc supply, but you must double the values of the current-limiting resistors if you do so.

**Construction.** To keep the project as compact as possible, it is recommended that you use printed-circuit boards for

parts mounting and wiring. An actualsize etching-and-drilling guide and a components-installation diagram are shown in Fig. 3. Do NOT cut apart the etching-and-drilling guide to make the boards separately. Rather, etch and drill all nine pc boards as a single piece and



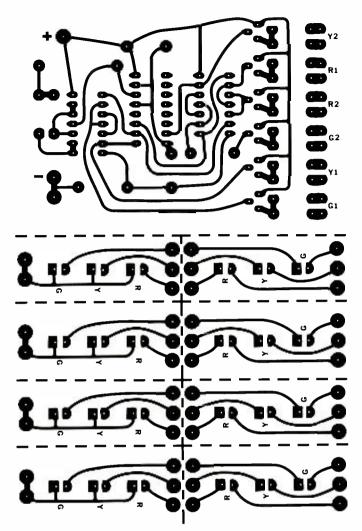


Fig. 3. Actual-size foil pattern (above) and component layout (right). Board is divided into nine sections.

**PARTS LIST** 

B1—9-volt battery or 7-to-12-volt dc power supply (see text)

C1-0.01-µF disc capacitor

C2-0.33-µF capacitor

IC1,IC3—4001 CMOS quad 2-input NOR gate

IC2-4017 CMOS decade counter/divider

LED1 thru LED4—Red light-emitting diode

LED5 thru LED8—Yellow light-emitting diode

LED9 thru LED12—Green light-emitting diode

Q1 thru Q6—2N4401 or 2N2222 transistor

All resistors 1/4-watt, 10% tolerance:

R1-10 megohnis

R2-4.7 megohms

R3,R4,R7,R8—100 ohms (see text)

R5.R6,R13,R14—120 ohms (see text)

R9 thru R12—150 ohms (see text)

Misc.—Printed-circuit boards; battery connector; silicone-rubber cement; insulated hookup wire; on/off switch (optional); machine hardware; spacers; plastic tape; etc.

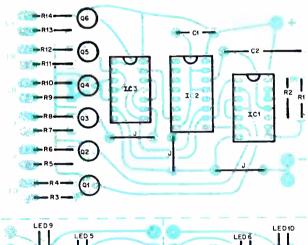
Note: The following are available from Ray Wilkins. Box 551. Hanover, NH 03775: etched and drilled glass-epoxy pc board for \$7.50 and extra-bright LEDs for 75¢ each.

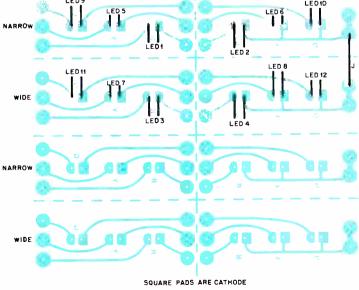
then carefully cut along the dashed lines to separate the individual boards. Note that of the eight LED boards four are slightly wider than the others.

Wire the large board as shown. Do not forget the three jumpers. The eight small boards can be used to make two traffic lights, each built on two wide and two narrow boards, with the small boards propped between the larger ones. Install the LEDs in their respective locations on the boards, making certain that their cathode leads are inserted in the holes surrounded by the *square* pads.

Now, stand the two narrow and two wide boards up, positioning the red LEDs at the top and with the boards forming a square when viewed from the top. Use silicone-rubber adhesive to cement the sides together along the edges where they meet. Then set the assembly aside until the adhesive sets.

Looking down into the assembly from the red-LED top end, note at the top edge there are three solder pads on each board. Use short insulated wire jumpers to connect from one pad to the pad directly opposite it on the other







board. Repeat for the other two sets of pads on the first pair of boards. Rotate the assembly 90° and interconnect their pads in the same manner. When you are through, there should be six insulated jumpers forming a tic-tac-toe pattern with one extra horizontal and one extra vertical line.

Invert the assembly so that the green

LEDs are at the top. Looking into the open end of the assembly, you will note that two of the boards have three independent solder pads while the other two boards have only two pads that are bridged together. Solder a bare-wire jumper diagonally across the corner to interconnect the common-pair pads.

Now, determine the desired distance between the decoder/driver board and traffic-light display assembly. Cut six lengths of color-coded insulated hookup wire to this length and a seventh wire to a  $3\frac{1}{2}$ " (90-mm) longer length. Solder one end of the long wire to the diagonal jumper in the LED assembly and the other wires to the six pads on the

green-LED end of the assembly.

Referring to Fig. 2, connect and solder the free ends of the wires into their respective holes in the decoder/driver board. (The free end of the long wire goes to the pad labelled — on the main board.) Note that the pads on the main board are set up for two traffic-light assemblies. Use only one of each pad if you plan to use only one light assembly and, if desired, you can eliminate the unused resistors.


Bundle and tape together the wires to form a "lamp post." Plug a 9-volt battery into the connector or connect the project to a dc power supply and your traffic light is ready to go.

# Play Video Games with "SCOPE-ONG"

BY AL PLAVCAN

Now you can play hockey, tennis, and other games on your oscilloscope





HERE IS a way to build a video-game project and avoid problems meeting FCC regulations. Moreover, it frees your TV receiver for normal use. Simply use your oscilloscope instead of a TV receiver to display game graphics. This way, you avoid the possibility of TV interference and do not have to pay a premium for an FCC-approved Class I device (r-f modulator and isolation switch). The "Scope-Ong," described here, works just this way.

The circuit uses the readily available General Instruments AY-3-8500-1 game chip, found in many video games on the market. Programmed into this chip are squash, hockey/soccer, and tennis. Automatic on-screen scoring and user-selectable paddle size, ball angle, ball speed, and auto/manual ball serve round out the chip's features. The only requirements for the oscilloscope to be used as the graphics display are that it have provisions for external sync and a Z-axis input.

**About the Circuit.** Sections A and B of *IC2* in Fig. 1 are used as a crystal-controlled oscillator circuit to drive

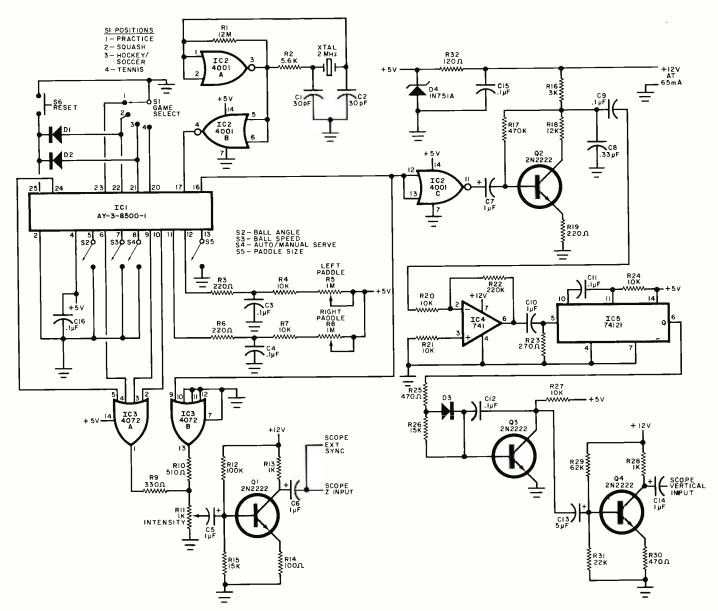


Fig. 1. Adding vertical sweep generator to basic game circuit permits use with conventional oscilloscope.

C1,C2—30-pF disc capacitor

C3,C4,C9,C11,C12,C15,C16—0.1-μF, 20-V

C5,C6,C7,C10,C14-1-µF, 20-V capacitor

C8---0.33-µF, 20-V capacitor

C13-5-µF, 20-V capacitor

D1,D2,D3—1N914

D4-1N751A, 5-V zener

IC1—AY-3-8500-1 game chip (General Instruments) (available from Poly Paks, James Electronics, and other advertisers at the back of this magazine)

IC2-4001 (or 4011) quad 2-input NOR gate

IC3—4072 dual 4-input OR gate

IC4-741 op amp

1C5-74121 monostable multivibrator

PARTS LIST

Q1 through Q4—2N2222 transistor The following are ½-watt, 10% resistors unless otherwise noted:

R1-12 megohms

R2-5600 ohms

R3,R6,R19-220 ohms

R4,R7,R20,R21,R24,R27-10,000 ohms

R5,R8-1-megohm potentiometer

R9-330 ohms

R10-510 ohms

R11-1000-ohm, pc-mount potentiometer

R12-100,000 ohms

R13.R28-1000 ohms

R14—100 ohms

R15,R26-15,000 ohms

R16-3000 ohms

R17—470,000 ohms

R18—12,000 ohms

R22-220,000 ohms

R23—270 ohms

R25,R30-470 ohms

R29-62,000 ohms

R31-22,000 ohms

R32-120-ohm, 1-watt resistor

S1-4-position rotary switch

S2 through S5—Spst switch

S6-Normally open pushhutton switch

XTAL-2.0-MHz crystal

Misc.—Paddle cable; scope interconnecting cable; power supply (12 V, 65 mA); suitable enclosure; dry-transfer lettering kit; machine hardware; hookup wire; etc.

game chip *IC1*. Composite sync pulses generated within *IC1* are available at pin 16; they are buffered by *IC2C* and fed to sync separator *Q2* to extract the vertical-sync pulse.

The vertical pulse is amplified by *IC4* DECEMBER 1979

and applied to pulse stretcher *IC5*. The output of *IC5* drives linear ramp generator *Q3*, whose output signal is inverted by *Q4* and used as the vertical input of the scope.

The video outputs from IC1 available

at pins 6, 9, 10, and 24 are combined in *IC3A* to form a composite-video signal, which is then combined with the sync pulse present at the output of *IC3B* to generate the composite sync/video signal across INTENSITY control *R11*. Am-

# Fun Projects

plification and inversion of the composite signal occurs in Q1, which then feeds the EXT SYNC and Z-axis scope inputs.

Available Z-axis output potential from the project is approximately 10 volts peak-to-peak. To determine if your scope can use this signal, apply at least +5 volts dc to the Z-axis input while a trace is on the screen. If the trace extinguishes or at least changes considerably in intensity, the circuit shown in Fig. 1 can be used.

**Construction.** The circuit can be assembled on a small printed-circuit board, the etching-and-drilling and components-placement guides for which are shown in Fig. 3. Once the pc-board assembly is wired, it and a 12-volt, 65-mA power supply (Fig. 2) can be mounted inside an appropriate enclosure. Mount the five selector switches, RESET push-

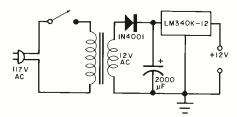


Fig. 2. This simple supply can be built to power the project.

button switch, and game "paddles" *R5* and *R8* on the top of the enclosure.

If desired, the game paddles can be housed in small separate boxes and connected into the circuit via cables and jack/plug assemblies. The jacks for the three scope signals can be mounted on the rear of the box. Finally, if you use a power supply with a power switch, mount the switch wherever convenient on the box. Label the controls, switches, jacks, etc., with dry-transfer lettering.

**Checkout and Use.** Set your scope's controls as follows: vertical input to 1 volt/cm, horizontal sweep to 5  $\mu$ s/cm, and sync to EXT. Connect the three leads from the Scope-Ong to the X, Y, and Z inputs of the scope (don't forget

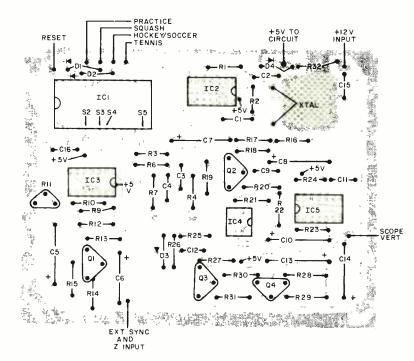
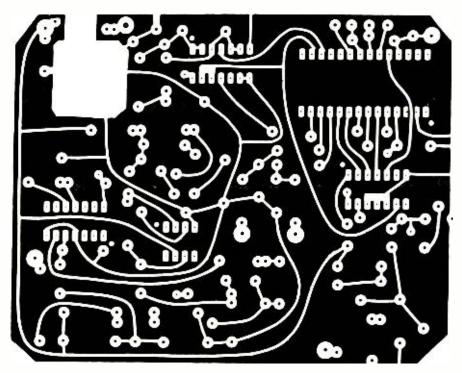


Fig. 3. Actual-size foil pattern for "Scope-Ong" is below. Component installation layout is shown above.



the ground connection). Now, set INTENSITY control *R11* to midrange and turn on both scope and game player.

Select a game via S1 and note the activity on the scope's screen. Adjust R11 and the scope's horizontal and sync controls for the best image of the selected game.


Press and release RESET switch S6; the score displayed should be 0–0. Closing AUTO/MANUAL SERVE switch S4 (AUTO position) causes the ball to be served automatically until the end of the

game. If desired, S4 can be opened and then closed each time you wish the ball to be served. Among the project's other options are S2 that changes ball angle, S3 that changes ball speed, and S5 that changes paddle size.

In Closing. The Scope-Ong provides most of the functions and all of the features found in similar video-game devices on the market. The one thing it does not give you is possible trouble with your neighbors over TVI. ⋄

(More Fun Projects on page 60)

# In recent years over 500,000 music lovers chose a <u>Realistic</u> receiver over Kenwood, Pioneer and Technics...



# Why?

We make it easy for you. Radio Shack is a retailer as well as a manufacturer. When the store is also the factory, you're apt to get less fiction and more fact. Also, Radio Shack has more company-owned and operated service stations than almost anyone we know of in the audio business (54 to be specific).

We've stood the test of time. Could it be we sell so much Realistic because we've been around since 1921 — long before those other brands were even a twinkle in daddy's eye? Although hi-fi is typically a younger person's product, maybe the kids prefer to bet their hard-earned bucks on the outfit with the grayest hair.

We have the edge on technology. Then there's this to consider: The same company that puts Realistic out front also builds and markets the world's most popular personal computer, the TRS-80.™ It seems to us that a company smart enough to design

equipment as innovative and complex as a computer is a logical one to choose to build your stereo receiver!

We're close to you. Need another good reason to buy Realistic? Let's take availability. Instead of tens or hundreds of places to find it, we offer over 7,300 — wherever you go in the USA or Canada — and a surprising number of overseas locations as well. Being more available doesn't necessarily make us more lovable. But it goes a long way towards assuring you of being able to get in touch with us when you need advice on adding a tape deck or replacing a lost instruction manual.

We've challenged the rest and won your trust. Incidentally, we're not picking on Kenwood, Pioneer and Technics. The same half-million-plus folks who chose Realistic also probably had a crack at buying Sansui,\* Marantz\* and Fisher.\* The important thing is ... they didn't!



A DIVIS ON OF TANDY CORPORATION FORT WORTH TEXAS 76102

The Nationwide Supermarket of Sound®



# AUDIO ARTIST OUT SUSTAIN SUSTAIN TEMPO CLOCK

BY JIM BARBARELLO

# The AUDIO ARTIST Sound-Effects Machine

You can create any of a number of sounds--from a siren's wail to a clock's tick--to enhance your tape recordings

WHETHER you're an amateur recording engineer, electronic musician, or simply a "sound bug" or chronic knob twiddler, the Audio Artist is sure to appeal to you. It's a special-effects generator which can be used to create such sounds as the wail of a siren, the bubbling splash of a rock falling into a pond, the stock Hollywood sound of a flying saucer, the complex whirring generated by some futuristic machine, and much more. The Audio Artist's five controls interact with each other, resulting in a large variety of possible sound effects.

The project can double as a metronome whose rate is variable from less than 1 Hz to more than 250 Hz. Displaying the output of the Audio Artist on an oscilloscope also creates some interesting effects. The project is easily built, and the total cost of construction is less than \$25.

About the Circuit. The Audio Artist employs essentially the same circuit as that of the Cabonga Percussion Synthesizer and its Auto Trigger accessory (POPULAR ELECTRONICS, August and September 1977). It is shown schematically in Fig. 1. A comparison of the two reveals that the Cabonga's manual PITCH control has been replaced with a FET to allow voltage control of the output frequency.

That portion of the circuit built around

IC2B is the triggering and tone-generating section. Field-effect transistor Q1 is voltage-sensitive device whose source-to-drain resistance varies with the magnitude of the voltage applied between its gate and source. The signal applied to the gate of Q1 is a triangle wave which varies the effective channel resistance of the FET at a rate determined by the setting of potentiometer R20. Transistor Q1, along with op amp IC2B, R11, R12, and C4 through C7, form a twin-T, active bandpass filter which will generate a damped sinusoidal output each time it is triggered by a positive-going pulse. Damping of the output waveform is determined by the setting of R10, and can be varied between the extremes of no output at all and sustained oscillation.

Dual operational amplifiers *IC1* and *IC3* each form oscillators. One (*IC1*) is used to generate trigger pulses which stimulate the active filter into oscillation. The other (*IC3*) produces triangle waves which modulate the channel resistance of *Q1* and hence sweeps the filter. In each oscillator, the noninverting stage (*IC1A* or *IC3A*) acts as a comparator and the inverting stage (*IC1B* or *IC3B*) functions as an integrator. Assuming that the output of the comparator is changing state from V – to V+, the resulting positive voltage step is integrated into a ramp with a positive slope. When

the amplitude of the ramp reaches V+/2, the comparator again changes state, generating a negative-going step which is integrated into a ramp with a negative slope. The comparator changes state once more when the amplitude of this ramp reaches V-/2.

This process continues cyclically, producing a square wave at the comparator's output and a triangle wave at the output of the integrator. The slope of the ramp (triangle waveform) determines how quickly the comparator changes state and, consequently, the frequency of oscillation. That slope is determined by the current supplied to C1 (C8) via R3 and R4 (R19 and R20). Therefore, the frequency of oscillation is governed by the setting of a single control (R4 or R19) over a range of from 0.5 to more than 250 Hz.

This square-wave output of the tempo generator (*IC1*) is shaped into trigger pulses for active filter *IC2B* by the RC network *R7C2C3* and diodes *D1* and *D2*. Triangle waves generated by *IC3B* are applied to the gate of FET *Q1* via DEPTH control *R18* and *R15*, causing *IC2B* to produce a constantly changing pitch. The two generators (*IC1* and *IC3*) oscillate independently of each other, and can thus be adjusted to beat, to run asynchronously, or to run synchronously for different effects. The project's controls can be adjusted to produce some

**POPULAR ELECTRONICS** 

# Fun Projects continued

very unusual sounds, in addition to a damped, repetitive sine wave whose frequency varies pseudorandomly.

Signals generated by *IC2B* are buffered by *IC2A*, a unity-gain inverting amplifier, and are presented to output jack *J1* for further amplification or recording. The output signals are of line level and should not be applied to microphone or other weak-signal inputs. The bipolar voltages required by the project's op amps can be furnished by either a line-powered supply or batteries. The author's prototype employs batteries for portability. Total current demand is relatively modest, making the use of a battery supply a practical alternative to a line-powered one.

**Construction.** The Audio Artist can be assembled using either a perforated or a printed-circuit board (Fig. 2). When assembling the circuit board, be sure to employ the minimum amount of heat and solder consistent with the formation of good solder joints. Take care to observe the polarities of electrolytic capacitors and the pin basings of semiconductors. Mounting the ICs in sockets or Molex Soldercons is recommended.

The project's circuit board can be housed in any suitable enclosure. One measuring 6!/2 "  $\times$  3-3/4"  $\times$  2" (15.9  $\times$  9.5  $\times$  5.1 cm) will provide adequate room for the circuit board, a battery power supply, and the various controls. Mount the board in the enclosure using standoffs and machine hardware. Similarly, install the potentiometers, power switch, and output jack using the hardware supplied with these components. Secure the batteries (if used) to the interior of the enclosure with home-brew or commercial brackets.

Label the various control positions us-



Photo of author's prototype shows pots on front and pc board at rear.

ing dry-transfer lettering. Once the controls, switch and jack have been mounted and identified, interconnect them with the project's circuit board using suitable lengths of flexible hookup wire. Be sure

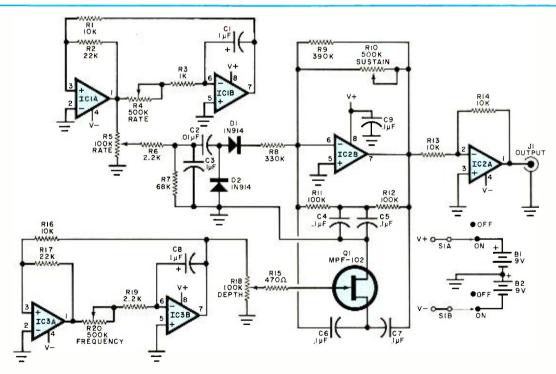


Fig. 1. The circuit around IC2B is the tone-generating section.

The five controls react with each other to provide various sound effects.

#### **PARTS LIST**

B1, B2-9-volt battery

C1, C8-1-µF, 16-volt upright electrolytic

C2-0.01-µF disc ceramic capacitor

C3 through C7, C9—0.1µF disc ceramic capacitor

D1, D2-1N914 or 1N4148

IC1, IC2, IC3-MC1458N dual op amp

J1—phono jack

Q1-MPF-102 n-channel JFET

The following are 1/4-watt, 10% tolerance, car-

bon-composition resistors unless otherwise noted:

R1, R13, R14, R16-10,000 ohms

R2, R17-22,000 ohms

R3-1000 ohms

R4, R20—500,000-ohm audio-taper pot.

R5, R18--100,000-ohm linear-taper pot.

R6, R19-2200 ohms

R7—68,000 ohms R8—330,000 ohms R9-390,000 ohms

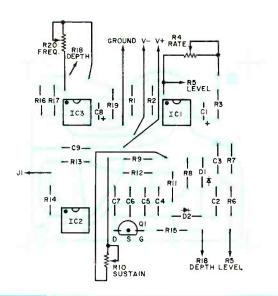
R10—500.000-ohm linear-taper pot.

R11, R12-100,000 ohms

R15-470 ohms

S1—Dpdt switch

Misc.—Suitable enclosure, printed circuit or perforated board, IC sockets or Molex Soldercons, battery clips, battery holders, drytransfer lettering, control knobs, hookup wire, machine hardware, solder, etc.



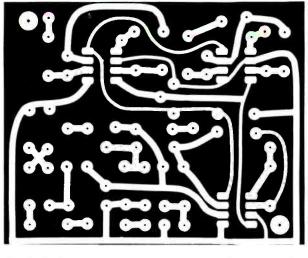


Fig. 2. Foil pattern and component layout for pc board.

to double check your wiring to catch any errors that might have inadvertently been made.


**Use.** Patch signals from the output jack of the Audio Artist to an audio amplifier which in turn drives a loudspeaker or pair of headphones. Depending on the settings of the Audio Artist's controls, the peak voltage across the output jack can vary from less than one to nine

volts. To avoid overloads, apply drive to a line-level input and initially keep the volume low.

Apply power to the Audio Artist and the amplifier and adjust the amplifier's gain control for a comfortable listening level. Setting the SUSTAIN control at its minimum position will reduce the output signal to zero.

Begin to experiment with the Audio Artist by rotating the wiper of the susTAIN potentiometer to a maximum of midscale and the wipers of the other controls to their maximum settings. Slowly vary the settings of the RATE and SUSTAIN potentiometers. Vary each control in turn, noting how it affects the sound generated by the project. You will quickly be creating unusual sound effects, and will be surprised to discover how many different sounds the Audio Artist is capable of producing.





CIRCLE NO. 16 ON FREE INFORMATION CARD



electronics kits from Heath save you money when you build,...and in upkeep, if technical assistance is needed, it's a phone call away at the Heath factory, or at 55 sales and service locations\* nationwide.

#### Something for everyone in the Heathkit catalog!

 Energy conservation
 Computers
 Stereo systems • Electronics test instruments • Home security . Amateur radio . Family health . Treasure hunting . Color television . Weather . Aeronautics • Education • Automotive • Short wave listening • Radio control modeling • Marine

> If coupon is missing, write: Heath Company, Dept. 010-600 Benton Harbor, MI 49022

\*Heathkit products are displayed, sold and serviced nationwide at Heathkit Electronics Centers (Units of 5chlumberger Products Corporation) listed in the white pages of your phone book

Heathkit	Heath Company, Dept. 010-600 Benton Harbor, MI 49022	CA
Please send me my FREE Hea I am not currently receiving		
Name		
Addréss		
City	5tate	
CL-722	Zip	

NEW Digital
Darkroom Timer
for the photo buff

NEW! State-of-

Receiver

# Computer-Aided Morse Code Practice

#### BY TERRY MAYHUGH

Here's a program for a 6800 MPU-type microcomputer that provides perfect code at virtually any selected speed

HETHER you are a beginner or an experienced "brass pounder," this program will enable your 6800 microcomputer to give you plenty of receiving practice with machine-perfect Morse code at practically any speed you wish.

ship-to-shore stations, and amateur radio operators.

Each character in the Morse-code set is uniquely defined by a senes of elements ("dots" and "dashes") in the form of ones turned on and off for prescribed

with element spaces between them. Table I gives the complete list of characters and corresponding Morse equivalents.

Morse code's inherent efficiency is just one of the reasons it has been around for so long, even though the variable element lengths and lack of provision for error detection make it seem primitive. Another advantage is that it has a long-term energy saving factor of

TABLE I—MORSE CODE

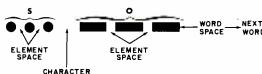


Fig. 1. Relative lengths of code characters, and word, character, and element spaces.

If you already have a ham license and are operating a CW rig, the program will allow you to create a message containing up to 1024 characters for automatic transmission. The single-bit computer output can be used to drive a keying relay that replaces the code-practice oscillator used in this project.

Morse Code. Before examining the program, a review of the basics of International Morse code should prove helpful to the novice. The Morse method of encoding letters, numerals, and punctuation marks permits messages constructed from these characters to be transmitted by wire or wireless. Although somewhat primitive in comparison to Baudot or ASCII encoding, Morse is widely used by the commercial press,

periods of time. The durations of these dots and dashes, and the spaces between them are multiples of a fundamental time unit as follows:

Code Element	Time Uni
Dot—	1
Dash	3
Element space	1
Character space	3
Word space	7

The length of this time unit is inversely proportional to transmitting speed. Dots and dashes within a character are separated by element spaces, while whole characters and words are separated by character and word spaces, respectively. For example, as shown in Fig. 1, the word "so" consists of three dots (S) with element spaces between them, a character space, and then three dashes (O)

I ADEE I—R	IORSE CODE
A . –	N
В	0
C	P
D	Q
E.	R
F	S
G	T_
н	U –
1	V
J	W
K	X
L	Y
M	Z
1	6
2	7
3	8
4 –	9
5	0
Period	Colon
Question Mark	
Double Dash	
End of message	

POPULAR ELECTRONICS

#### Explorer/85

100% compatible with all 8080A and 8085 software & development tools!

No matter what your future computing plans may at \$129.95—is your starting point.

De, Level "A —at \$127,32—is your starting point.

Starting at just \$129,95 for a Level "A" operating system, you can now build the exact computer you want. Explorer/85 can be your beginner's system. OFM controller, or IBM-formatted 8" disk small business system. yet you're never forced to spend a penny for a component or feature you don't mail affordable stens!

Jorea to spend a penny for a component or feature you anni want and you can expand in small, affordable steps!

Now, for just \$129.95, you can own the first level of a fully expandable computer with professional capabilities—a computer which features the advanced Intel 8085 cpu, thereby giving you immediate access to all software and development tools that exist for both the 8085 and its 8080A predecessor (these are 1008), colourer computer, which

iools that exist for both the 8085 and its 8080.4 predecessor (they are 100% sof/ware compatible)—a computer which features onboard S-100 bus expansion—plus instant conversion to mass storage disk memory with either 5-17.4" diskettes or standard IBM-formatted 8" disks.

For just \$129.95 (plus the cost of a power supply, keyboard/terminal and RF modulator, if you don't have them already), Explorer/85 lets you begin computing on a significant level... applying the principles discussed in leading computer magazines... developing "state of the art" computer solutions for both the industrial and leisure environment.

#### Level "A" Specifications

Explorer/85's Level "A" system features the advanced Intel 8085 cpu, an 8355 ROM with 2k deluve monitor/operating system, and an 8155 ROM-I/O—all on a single motherboard with room for RAM/ROM/PROM/EPROM and S-100 ex-

pansion, plus generous prototyping space.

(Level "A" makes a perfect OEM controller for industrial applications and is available in a special Hex Version which can be programmed using the Netronics Hex Keypad/

PC Board: glass epoxy, plated through holes with solder mask

1/O: provisions for 25-pin (DB25) connector for terminal



"A" at \$129.95 is a

complete operating system, perfect for beginners, hob-biests, or industrial controller use.

(DB25) connector for terminal serial I/O, which can also sup-port a paper tape reader ...provision for 24-pin DIP socket for hex keyboard/dis-play...cassette tape recorder input...cassette tape recorder output...cassette tape control output...speaker output... LED output indicator on SOD (serial output) line...printer interface (less drivets)...total of four 8-bit plus one 6-bit I/O ports • Crystal Frequency: 6.144 MHz • Control Switches: reset and user (RST 7.5) interrupt...additional provisions for RST 5.5, 6.5 and TRAP interrupts onboard • Counter/Timer: programmable, 14-bit binary • System RAM: 256 bytes located at F800, ideal for smaller systems and for use as an isolated stack area in expanded systems... RAM expandable to 64k via S-100 bus or 4K on motherboard.

System Monitor (Terminal Version): 2k bytes of deline .cassette tape recorder output...cassette tape control

expanded systems. ... RAM expandable to 64k via S-100 bus or 4K on motherboard.

System Monitor (Terminal Version): 2k bytes of deluve system monitor ROM located at 16000 leaving 00000 free for user RAM/ROM. Features include lape load with labeling... tape dump with labeling... examine/change contents of memory insert data... warm start... examine and change all registers ... single step with register display at each break point, a debugging/training feature... go to execution address... move blocks of memory from one location to another... fill blocks of memory with a constant... display blocks of memory ... automatic baud rate selection... variable display line length control (1-255 characters/line)... channelized 1/O monitor routine with 8-bit parallel output for high speed printer. serial console in and console out channel so that monitor can communicate with 1/O ports.

System Monitor (Hex Version): Tape load with labeling... tape dump with labeling... examine/change contents of memory... insert data... warm start... examine and change all

Netronics R&D Ltd., Dept. PE-12 333 Litchfield Road. New Milford, 06776

Please send the items checked below—

Explorer/85 Level "A" Kit (ASCII

Version), \$129.95 plus \$3 p&h.

☐ Explorer/85 Level "A" Kit (Hex Version), \$129.95 plus \$3 p&h.

□ Level "B" (S-100) Kit, \$49.95 plus

52 pcn.
☐ Level "C" (S-100 6-card expander)
Kit, \$39.95 plus \$2 p&h.
☐ Level "D" (4k RAM) Kit, \$69.95

plus \$2 p&h.

☐ Level "E" (EPROM/ROM) Kit,

☐ Deluxe Steel Cabinet for Explorer/ 85, \$49.95 plus \$3 p&h.

☐ ASCII Keyboard/Computer Ter-minal Kit (features a full 128 character

set, upper & lower case, full cursor control, 75 ohm video output convertible to baudot output, selectable baud rate, RS232-C or 20 ma. 1/O, 32 or 64 char-

acter by 16 line formats, and can be used with either a CRT monitor or a TV

8k Microsoft BASIC on cassette tape, \$64.95 postpaid.

8k Microsoft BASIC in ROM Kit (requires Levels "B," "D," and "E"), By Netronics

registers...single step with register display at each break point ...go to execution address. Level "A" in the Hex Version makes a perfect controller for industrial applications and can be programmed using the Netronics Hex Keypad/Display.



#### Hex Keypad/Display Specifications

Calculator type keypad with 24 system defined and 16 user defined keys. 6 digit calculator type display which displays full address plus data as well as register and status information

Level "B" Specifications

Level' B "provides the \$-100 signals plus bufters/drivers to support up to six \$-100 bus boards and includes: address decoding for onboard 4k RAM expansion selectable in 4k blocks ... address decoding for onboard 8k EPROM expansion selectable in 8k blocks ... address and data bus drivers for onboard expansion. wait state generator (jumper selectable), to allow the use of slower memories ... two separate 5 volt regulators.



Explorer/85 with 1 "C" card cage.

Level "C" Specifications
Level "C" expands Explorer's
motherboard with a card cage. allowing you to plug up to six S-100 cards directly into the motherboard. Both cage and cards are neatly contained inside

"C" card cage.

Explorer's deluxe steel cabinet.

Level "C" includes a sheet metal superstructure, a 5-card gold plated S-100 extension PC board which plugs into the mother-board. Just add required number of S-100 connectors

#### Level "D" Specifications

Level "D" provides 4k or RAM, power supply regulation, filtering decoupling components and sockets to expand your Explorer/85 memory to 4k (plus the original 256 bytes located in the 8155A). The static RAM can be located anywhere from 80000 to FFFF in 4k blocks.

#### Level "E" Specifications

Level "E" adds sockets for 8k of EPROM to use the popular Intel 2716 or the TI 2516. It includes all sockets, power supply regulator, heat sink, filtering and decoupling components. Sockets may also be used for soon to be available RAM IC's (allowing for up to 12k of onboard RAM).

#### Order A Coordinated Explorer/85 Applications Pak!

Experimenter's Pak (SAVE \$12.50)—Buy Level "A" and Hex Keypad/Display for \$199.90 and get FREE Intel 8085 user's manual plus FREE postage & handling!

Student Pak (SAVE \$24.45)—Buy Level "A," ASCII Key-board/Computer Terminal, and Power Supply for \$319.85 and get FREE RF Modulator plus FREE Intel 8085 user's manual lus FREE postage & handling!

Engineering Pak (SAVE \$41.00)—Buy Levels "A," "B,"
"C," "D," and "E" with Power Supply, ASCII Keyboard/
Computer Terminal, and six S-100 Bus Connectors for \$514.75 and get 10 FREE computer grade cassette tapes plus FREE 8085 user's manual plus FREE postage & handling!

Business Pak (SAVE \$89.95)—Buy Explorer/85 Levels "A," "B," and "C" (with cabinet), Power Supply. ASCII Keyboard/Computer Terminal (with cabinet), 16k RAM, 12" Video Monitor, North Star 5-1/4" Disk Drive (includes North Star BASIC) with power supply and cabinet, all for just \$1599.40 and get 10 FREE 5-1/4" minidiskettes (\$49.95 value) plus FREE 8085 user's manual plus FREE postage & handling!

#### Continental U.S.A. Credit Card Buyers Outside Connecticut CALL TOLL FREE 800-243-7428

To Order From Connecticut Or For Technical

Assistance, Etc. Call (203) 354-9375 sonalized disk operating system-ins plug it in and you're up and running!), \$699.95 plus \$5 p&h.

plus \$2 p&ii. Deluxe Steel Cabinet for ASCII Keyboard/Terminal, \$19.95 plus \$2.50 ☐ Power Supply Kit (±8V @ 5 amps) in deluxe steel cabinet, \$39.95 plus \$2 ☐ Gold Plated S-100 Bus Connectors,

\$4.85 each, postpaid ☐ RF Modulator Kit (allows you to use your TV set as a monitor), \$8.95

☐ 16k RAM Kit (S-100 Board expands to 64k), \$199.95 plus \$2 p&h.

☐ 32k RAM Kit, \$329.95 plus \$2 p&h 48K RAM Kit, \$459.95 plus \$2 p&h. 64k RAM Kit-\$589.95 plus \$2 p&h.

☐ 16k RAM Expansion Kit (to expand any of the above up to 64k), \$139.95 plus \$2 p&h each. ☐ Intel 8085 cpu User's Manual, \$7.50

Special Computer Grade Cassette Tapes, \$1.90 each or 3 for \$5, postpaid.

☐ 12'' Video Monitor (10 MHz bandwidth), \$139.95 plus \$5 p&h.

□ North Star Double Density Floppy Disk Kit (One Drive) for Explorer/ 85 (includes 3 drive S-100 controller, DOS, and extended BASIC with per-

□ Power Supply Kit for North Star Disk Drive, \$39.95 plus \$2 p&h. ☐ Deluxe Case for North Star Disk Drive, \$39.95 plus \$2 p&h. Experimenter's Pak (see above), \$199.90 postpaid. Student Pak (see above), \$319.85 postpaid. ☐ Engineering Pak (see above), \$514.75 postpaid. ☐ Business Pak (see above), \$1599.40 postpaid. (Bank # \_\_\_\_ Signature \_ Exp. Date \_ Name Address \_

Zip.

☐ Send Me Information == ==

By Netronics

#### ASCII/BAUDOT. STAND ALONE



# Computer Terminal

The Netronics ASCII/BAUDOT Computer Terminal Kit is a

The Netronies ASCII/BADDOT Computer Terminal Kit is a microprocessor-controlled, stand alone keyboard/terminal requiring no computer memory or software. It allows the use of either a 64 or 32 character by 16 line professional display format with selectable baud rate. RS232-C or 20 ma. output. full cursor control and 75 ohm composite video output. The keyboard follows the standard typewriter configuration and generates the entire 128 character ASCII upper/lower case set with 96 printable characters. Features include onboard regulators, selectable parity, shift lock key, alpha lock jumper. a drive capability of one TTY load, and the ability to mate directly with almost any computer, including the new Explorer/85 and ELF products by Netronics.

The Computer Terminal requires no I/O mapping and includes 14 of memory, character generator, 2 key rollover,

The Computer Terminal requires no 1/O mapping and includes 1k of memory, character generator, 2 key rollover, processor controlled cursor control, parallel ASCII/BAUDOT to verial conversion and serial to video processing—fully crystal controlled for superb accuracy. PC boards are the highest quality glass epoxy for the ultimate in reliability and loga life.

#### VIDEO DISPLAY SPECIFICATIONS

VIDEO DISPLAY SPECIFICATIONS

The heart of the Netronics Computer Terminal is the microprocessor-controlled Netronics Video Display Board (VID)
which allows the terminal to utilize either a parallel ASCII or
BAUDOT signal source. The VID converts the parallel data to
serial data which is then formatted to either RS232-C or 20 ma.
current loop output, which can be connected to the serial I/O
on your computer or other interface, i.e., Modem.
When connected to a computer, the computer must echo the
character received. This data is received by the VID which
processes the information, converting to data to video suitable
to be displayed on a TV set (using an RF modulator) or on a
video monitor. The VID generates the cursor, horizontal and
vertical sync pulses and performs the housekeeping relative to

vertical sync pulses and performs the housekeeping relative to which character and where it is to be displayed on the screen

Video Output: 1.5 P/P into 75 ohm (EIA RS-170) • Baud Rate: 110 and 300 ASCII • Outputs: RS232-C or 20 ma. current loop ASCII Character Set: 128 printable characters

#### aBILEGUXPASI\$4080222025;÷\$[]++++ !"#\$%&^()++,-./0123456789:;<=>? rrbodefghijklinnoporstuwkyz(\)^ abcdefghijklmnopqrstuvvxyz{;}

BAUDOI Character Set: A BCDEFGHIJKLM NOPQ RSTUVWXYZ-2\* 3\$#,0...9014!57:2/68\* Cursor Modes: Home, Backspace, Horizontal Tab, Line Feed, Vertical Tab. Carriage Return. Two special cursor sequences are provided for absolute and relative X-Y cursor addressing\* Cursor Control: Erase, End of Line, Erase of Screen, Form Feed, Delete \* Monitor Operation: 50 or 60Hz (jumper solucibile)

Continental U.S.A. Credit Card Buyers Outside Connecticut

CALL	<b>TOLL</b>	<b>FREE</b>	800-2	43-74	2
Tot	Order From	n Connecti	cut Or For	Technical.	

Assistance, Etc. Call (203) 354-9375
Netronics R&D Ltd., Dept. PE-12
333 Litchfield Road, New Milford, CT 06776
Pleuse send the items checked below—
□ Netronics Stand Alone ASCII Keyboard/Computer Terminal Kit, \$149.95 plus \$3.00 postage & handling.
Deluxe Steel Cabinet for Netronics Keyboard/Termi-
nal In Blue/Black Finish, \$19.95 plus \$2.50 postage
and handling.
<ul> <li>Video Display Board Kit alone (less keyboard), \$89.95 plus \$3 postage &amp; handling.</li> </ul>
12" Video Monitor (10 MHz bandwidth) fully assem-
bled and tested, \$139.95 plus \$5 postage and handling.
<ul> <li>RF Modulator Kit (to use your TV set for a monitor), \$8.95 postpaid.</li> </ul>
5 5 5 5 5 5 5 5 5 5 5 5 5 5 5 5 5 5 5
(±8VDC @ 5 amps, plus 6-8 VAC), \$39.95 plus \$2
postage & handling.
Total Enclosed (Conn. res. add sales tax) \$ By—
Personal Check
□ Visa □ Master Charge (Bank # )
Acct. #
SignatureExp. Date
Print
Name
Address
City

Zip

Send Me More Information

set (if you have an RF modulator), \$149.95 plus \$2.50 p&h. Hex Keypad/Display Kit, \$69.95 CIRCLE NO. 41 ON FREE INFORMATION CARD

\$99.95 plus \$2 p&h.

\$5.95 plus 50¢ p&h

State.

# The better your ear, the more you need new Audio-Technica

Every wire, every connection in your stereo system is a source of trouble, a chance for losses which can keep your system from achieving its full potential.

Introducing three new Vital Link wire sets from Audio-Technica...each a positive step toward ideal performance and trouble-free operation.



Start at the cartridge with the AT609 Head Shell Wire Set. Color-coded, insulated wires with 14 strands of pure silver Litz wire, terminated in corrosion-free gold terminals. No losses, no intermittents. Easy to install. Just \$6.95 and worth every penny



Between turntable and amplifier (or any two stereo components) use new AT610a High Conductivity Cable. A stereo pair 60" long, plus an independent ground wire with lugs. Each goldplated plug is colorcoded. Both resistance and capacitance are far

below ordinary cables. Only \$9.95.

For the most critical installations use our AT620 Superconductivity Cable Set. Two individual cables, each 48" long, with heavily goldplated plugs. Inside the wire shield is a second conductive

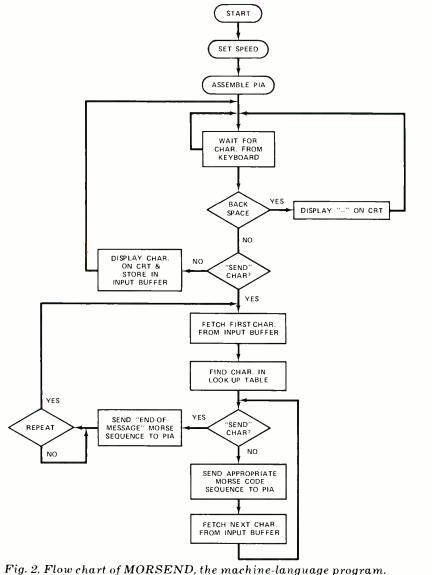


layer of polypropylene shielding. Special foam dielectric keeps capacity low, while superb conductivity is assured by using Litz-wire inner conductors with maximum surface area which reduces high frequency losses. The set lists for \$29.95.

From phonograph cartridge to loudspeaker, each audio system is a chain, no stronger than its weakest link. Connect your system with Vital Link cables from Audio-Technica. At your A-T dealer now. Or write for our complete audio accessory catalog.



AUDIO-TECHNICA U.S., INC. 33 Shiawassee Avenue Fairlawn. Ohio 44313



about 50% when compared to other forms of transmission in which the carrier is always present. Also, the code is optimal, since the most often-used characters in the English language are assigned the shortest lengths. Finally, the simplicity of the equipment required to transmit Morse code has made it a practical, low-cost form of communication that has been popular for many years.

Learning the Code. One of the most important things to keep in mind when beginning to learn Morse code is that it is a language of sound. Characters must not be learned as combinations of dots and dashes. Instead, the "sound" of the character should be learned using someone (or something) to actually send the characters until the sound and rhythm of the code elements can be associated with the proper characters.

Learn the code by listening to it. Listen

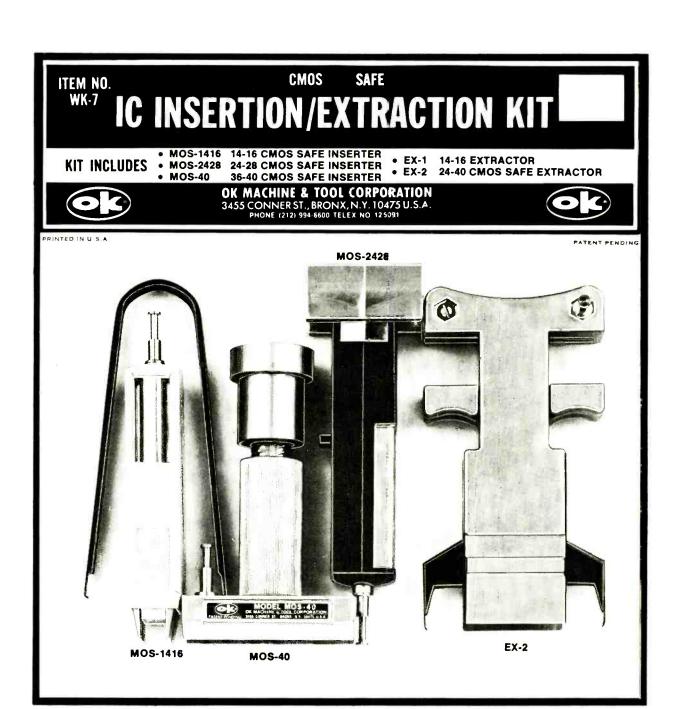
to a few characters at a time repeatedly and, initially, do not worry about speed. Before attempting to increase receiving speed, you must be able to recognize the characters without hesitation.

Learning the code, particularly when using a computer, is not at all difficult. With less than an hour of practice per day, an average individual will be able to receive code at a speed of 5 to 7 words per minute in less than two weeks. More information on learning Morse code is available from the American Radio Relay League, Newington, CT 06111.

About the Program. A flow chart of MORSEND, a machine language program written for a SWTP 6800 microcomputer equipped with a parallel interface board (PIA) in the number 2 interface slot, is shown in Fig. 2. Only

(Table II on pages 68 and 69) (Text continues on page 70)

**POPULAR ELECTRONICS** 



WK-7	COMPLETE IC INSERTER/EXTRACTOR KIT	\$20.05
VVIX-/	COMPLETE TO INSERTER, EXTRACTOR RIT	Φ23.33

#### INDIVIDUAL COMPONENTS

MOS-1416	14-16 PIN MOS CMOS SAFE INSERTER	\$ 7.95
MOS-2428	24-28 PIN MOS CMOS SAFE INSERTER	\$ 7.95
MOS-40	36-40 PIN MOS CMOS SAFE INSERTER	\$ 7.95
EX-1	14-16 PIN EXTRACTOR TOOL	\$ 1.49
EX-2	24-40 PIN CMOS SAFE EXTRACTOR TOOL	\$ 7.95

MINIMUM BILLING \$25.00. ADD SHIPPING CHARGE \$2.00. NEW YORK RESIDENTS ADD APPLICABLE TAX.

OK MACHINE & TOOL CORPORATION 3455 CONNER ST., BRONX, N.Y. 10475 (212) 994-6600/TELEX 125091

98458 9468 BD 942F T000T JSR DOT 91886 	0 04F9 26 09 0 04FE BD 0468 0 04FE BD 0483 0 0501 7E 0488	BNE LTRG JSR TODOT JSR DSHDOT
PRICE 001 MORSEND NOM MODERNO 01026		· ·
Sept a Multi Linkstin 81934	0 0007 01 77	LIDO CMP A #YG
00020	0 0506 26 09 0 0508 BD 0441 0 0508 BD 0483	BNE LTRH JSR DASH JSR DSHDOT
00060 8008 PIRA EQU \$8008 00475 *GENERATE 2 DASHES: 01076 00066 3009 PIRC EQU \$8009 00480 0475 BD 0441 TODSH JSR DASH 01086 0475 BD 0441 TODSH JSR DASH 01086 0475 BD 0441 TODSH JSR DASH	0 050E 7E 048A 0 0511 81 48	JMP FOUND
00068 0015	0513 26 09 0 0515 BD 0468	BNE LTRI JSR TODOT
00090 0016 0400   INBUFF RMB   1024   00150 047C BD 042F DOTDSH JSR DOT 01126   00095	0516 7E 0488 0 051E 81 49	JMP FOUND LTRI CMP A #1
00097 *FUNDAMENTAL TIME 00530 0482 39 RTS 01150 00098 *ELEMENT: 01160 01160 01160	0 6520 26 66 0 6522 BD 0468 0 6525 7E 048A	JSR TODOT JMP FOUND
00020	0 0528 81 4A 0 052A 26 09 0 052C BD 047C	LTRJ CMP A #/J BNE LTRK JSR DOTDSH
98148 9418 26 91 BNE DLY2 91292 98158 9410 39 RTS 98578 8488 BD 6459 FRIND ISP SPECI 91228	0 052F BD 0475 0 0532 7E 048A 0 0535 81 48	JSR TODSH JMP FOUND LTRK CMP A #/K
001580 0480 08 INX 01236 00160 041E 5A DLY2 DEC B	0 0537 26 09 0 0539 BD 0483	BNE LTRL JSR DSHDOT
00590 048E 7E 048A JMP TABLE 01250 00170 041F 27 F9 8EQ DLY1 005593 *LOCATE STACK AND 0126E	3 0530 BD 0441 3 053F 7E 0488 3 0542 81 46	JSR DASH JMP FOUND
08180 0421 20 FB   BRA DLY2   08595 0491 8E A042   LDS #\$A042   01250   0125	9 <b>0542 01 40</b> 9 <b>0544 26 09</b> 9 <b>0546 B</b> D 047C	BNE LTRM JSR DOTDSH
00160 041E 5A	9 9549 BD 9468 9 9540 7E 948A	JSR TODOT JMP FOUND
06200         0424         86         5F         LDA A         #\$5F         06630         049C         67         8008         STA A         PIAA         01328           06210         0426         BD         E1D1         JSR         OUTEEE         00640         049F         86         04         LDA A         #\$104         01338           06210         0426         BD         E1D1         JSR         OUTEEE         00650         0491         B7         8009         STA A         PIAC         01348	0 054F 81 4D 0 0551 26 06 0 0553 BD 0475	LTRM CMPR #/M BNE LTRN JSR TODSH
00220 0429 7E 04AA JMP RESTRT 00652 04AA 73 8008 COM PIAA 01350 00655 *MOVE POINTER TO 01360 00655 **********************************	8 0556 7E 0488 9 0559 81 4E 9 0558 26 06	JMP FOUND LTRN CMP A #/N RNF LTRO
98657 **AND WALL FOR INPUT 91388 99658 **FROM KEYBOARD.	9 0550 BD 0483	JSR DSHDOT
08240 0420 20 75   BRA RESTRT   08660 0447 CE 0016 STHRT LDX #TMBUFF 01460   04670 044A BD E1AC RESTRT JSR INCEE   01410   06245   *SINGLE DOT ROLLTING   08670 04AA BD E1AC RESTRT JSR INCEE   01410   0446	9 0563 81 4F 9 0565 26 09	LTRO CMP A #10 BNE LTRP
00250 042F 36 00 DOT	056A BD 0475 056D 7E 048A	JSR TODSH JMP FOUND
06659 048F 27 BE BEQ ISLE1 01450 06250 0437 7F 8008 CLR PIAH 00700 0481 A7 00 STA A 0, X 01450 06250 0437 7F 8008 CLR PIAH 00705 0481 A7 00 STA A 0, X 01450	1 0570 81 50 3 0572 26 09 3 0574 BD 0470	BNE LTRQ JSR DOTDSH
98290 9430 BD 9416	<b>05</b> 77 BD <b>04</b> 83	JSR DSHDOT
00300 0440 39 RTS 00730 0487 CE 0016 REPEAT LDX #22 01490 00730 0488 R6 00 TRELE LDA # 0.X 01560	0 057A 7E 048A 0 057D 81 51 0 057F 26 09	JMP FOUND LTRQ CMP_A #′Q BNE LTRR
98395 *SINGLE DHSH KUUTINE: 00746 *CHARACTER LOOK UP 01520 98718 8441 86 88 DESH IDE 8 ***********************************	9581 BD 0475 9584 BD 047C	JSR TODSH JSR DOTDSH
08320 0443 E7 8008	9 0587 7E 048A 9 058A 81 52	
98349 8443 BD 8416	0 0580 26 09 0 058 <b>E B</b> D 0470	BNE LTRS JSR DOTDSH
08800 04C8 26 09 BNE LTRC 01580 08360 044F 7F 8008 CLR FIRA 08810 04CR BD 0483 JSR D5HDOT 01590 01590	) 0591 BC 042F ) 0594 7E 048A ) 0597 81 53	JSR DOT JMP FOUND LTRS CMP A #'S
08370 0455 BD 0416	) 0599 26 09 ) 0598 BD 042F ) 059E BD 0468	BNE LTRT JSR DOT JSR TODOT
08850 0405 39 RTS 08850 0405 26 09 BNE LTRD 01640 08860 0407 BD 0483 JSR DSHDOT 01660	0 05A1 7E 048A 0 05A4 81 54 0 05A€ 26 06	JMP FOUND LTRT CMP A #/T BNE LTRU
08386         *GENERATING SPACE         08870         040H BD 0488         JSR         DSHDUT         01680           08387         *BETWEEN CHRRACTERS:         ABSS0 040D 7F 0489         IMP 50 MD         01690	0588 BD 0441 0588 7E 0488 058E 81 55	JSR DASH JMP FOUND LTRU CMP A #/U
06490 0456 B7 8008	0580 26 09 0582 BD 0468 0585 BD 0441	BNE LTRV JSR TODOT JSR DASH
01730 00420 0461 BD 0416	0588 7E 048A 0588 81 56 0580 26 09	JMP FOUND
09948 0464 BD 0416	05BF B0 0468 05C2 B0 0470	JSR TODOT JSR DOTDSH
ପଞ୍ଚଳ ଖନ୍ମ ଅଧି ଖଣ୍ଟ JSK ଅଧ୍ୟ ପ୍ରଥମ ଉଥ୍ୟ ଓ ୧୯୮୯ - ଅଧିକ ଅଧିକ ମଧ୍ୟ ପ୍ରଥମ ଅଧିକ ଅଧିକ ଅଧିକ ଅଧିକ ଅଧିକ ଅଧିକ ଅଧିକ ଅଧିକ	0505 7E 048A 0508 81 57 050A 26 09	JMP FOUND LTRN CMP A #'N BNE LTRX

#### MORSE CODE PRACTICE

RSE CODE PRAC	TICE	:									
01810 0500 BD 042F 01820 050F BD 0475 01830 0502 7E 0488 01840 0505 S1 58 01850 0507 26 09 01860 0509 BD 0483	LTRX	JSR JSR JMP CMP A BNE JSR	DOT TODSH FOUND #'X LTRY DSHDOT	02640 02650 02660 02670 02680 02690	0689 0680 0680 0683 0686	75 81 26 88 88 88 88 88 88 88 88 88 88 88 88 88	0488 20 00 0475 0468 0475 0488	COMMA	JMP CMP BNE JSR JSR JSR JSR	Ĥ	FOUND #1/ QUES TODSH TODOT TODSH FOUND
01870 05DC BD 047C		JSR	DOTDSH	02710 02710 02720	068C 06BE	81 26	3F 80	QUES	CMP BNE	A	#12 DDRSH
01880 050F 7E 048R 01890 05E2 81 59 01900 05E4 26 09 01910 05E6 BD 0483 01920 05E9 BD 0475	LTRY	JMP CMP A BNE JSR JSR	FOUND #*Y LTRZ DSHDOT TODSH	02730 02740 02750 02760 02770 02780	9605 9605 9606 9606 9609	80 80 7E 81 26	0468 0475 0468 0488 20 00	DDASH	JSR JSR JSR JMP CMP BNE	A	TODOT TODSH TODOT FOUND #1- COLON DSHOOT
01860 8509 80 8483 01870 850C 80 047C 01880 850F 7E 0488 01890 85E2 81 59 01900 85E4 26 09 01910 85E6 80 0483 01920 85E9 80 0475 01930 85EF 81 58 01940 85EF 81 58 01950 85F1 26 09 01960 85F3 80 0475 01970 85E6 80 0488 01990 85F6 81 31 02000 85F6 81 31 02000 85F6 80 0475	LTRZ NUM1	JMP CMP A BNE JSR JSR JMP CMP A BNE	FOUND #/2 NUM1 TODSH TODOT FOUND #/1 NUM2	02890 02810 02820 02830 02830 02840	04DE 04DG 04DG 04DG 04DG	80 SE 81 SE 81	0463 0463 0441 0438 38 00	COLON	JSR JSR JSR JMP CMP BNE	Ħ	TODOT DASH FOUND #1: SMICOL
02910 0600 BD 0470		JSR	DOTDSH TODGU	02850 02860	06E0	<b>B</b> D	84.5 848]		JSP JSP		DSHDOT
02000 85FE 26 0C 02010 0600 BD 047C 02020 0603 BD 047C 02030 0600 FE 044B 02040 0600 FE 044B 02050 0600 FE 044B 02050 0600 E 06 0C 02070 0610 BD 044S 02080 0613 BD 0475 02090 0616 BD 044B 02100 0616 BD 044B 02110 0616 BD 044B 02110 0616 BD 044B	NUM2	JSR JSR JMP CMP A BNE ISD	DASH FOUND #12 NUM3	02870 02880 02890 02900	06E6 06E9 06E0 06EE	80 75 81 26	9468 9488 38 90	SMICOL	JMP		FOUND
02080 0613 BD 0475 02090 0616 BD 0441		JSR JSR	TODSH DASH	02910	06F0	EO	Ø <b>48</b> 3		JSR		DSHDOT
02100 0619 7E 048A 02110 0610 81 33	NUM3	JMP CMP A	DASH FOUND #/3 NUM4 TODOT	02920	06F3	B0	0483		JSR JSR		DSHDOT DSHDOT
02120 061E 26 0C 02130 0620 BD 0468 02140 0623 BD 047C		JSR ISB	NUM4 TODOT DOTOCH	02930	инго	50 7F	0460 0460		JMP		FOUND
02150 0626 BD 0441		JSR	DASH	02950 02960	06FC 06FE	81 26	28 Ø0	LPAREN	OMP.	Я	
02160 0629 7E 0488 02170 0620 81 34	NUM4	JMP CMP A	FOUND #14	02970	<b>0700</b>	₽Đ	0483		JSR		DSHOOT
02180 0625 26 00 02190 0630 BD 0468 02200 0633 BD 0468		BNE JSR JSR	TODOT TODOT	02980 02990	9793 9796	80 80	0475 0470		JSR JSR		TODISH DOTDSH
02110 0611 81 33 02120 061E 26 0C 02130 0626 BD 0468 02140 0623 BD 047C  02150 0626 BD 0441 02160 0629 7E 0488 02170 0620 81 34 02180 0625 BD 0468 02200 0633 BD 0468 02200 0633 BD 0468 02200 0633 BD 0468 02210 0636 BD 0441 02220 0639 7E 0488 02260 0640 BD 0468 02260 0640 BD 0468 02260 0643 BD 0468 02260 0648 BD 0488 02260 0646 BD 0425 02300 0650 BD 0483	NUM5	JSR JMP CMP A BNE JSR	FOUND #15 NUM6 TODOT	03000 03010 03020 03030	0709 0700 070E 0710	7E 81 26 80	0488 29 00 0483	RPAREN	JMP CMP BNE JSR	Ĥ	FOUND #1) FBAR DSHDOT
02250 0643 BD 0466 02270 0646 BD 042F 02280 0649 7E 048A 02290 064C 81 36	NUM6	JSR JSR JMP CMP A	DOT FOUND #16	03040 03050	0713 0716	80 80	0475 0470				
92309 964E 26 9C 92319 9659 BD 9483 92329 9653 BD 9468		BNE JSR JSR	NUM7 DSHDOT TODOT	03060 03070 03080 03090	0719 0710 071E 0720	7E 81 26 80	0488 2F 00 0483	FBAR	JMP CMP BNE JSR	Я	FOUND #1/ SPACE DSHOOT
02330 0656 BD 042F 02340 0659 7E 048R	MIM7	JSR JMP	DOT FOUND	03100	0723	BD	Ø470		JSR		DOTOSH
02350 065C 81 37 02360 065E 26 0C 02370 0660 BD 0475 02380 0663 BD 0425 02390 0666 BD 042F 02400 0669 7E 048A	NOTE	CMP A BNE JSR JSR JSR JMP	#17 NUM8 TODSH TODOT DOT FOUND	03110 03120 03125 03126 03130 03140	0726 0729	80 7E	042F 0488		EN W CMP	ORD	
02410 066C 81 38 02420 066E 26 0C 02430 0670 BD 0475 02440 0673 BD 0483		CMP A BNE JSR JSR	#18 NUM9 TODSH DSHDOT	03150 03160 03165	0730 0733 0736	B0 B0	0459 0459 0416		BNE JSR JSR JSR		SEND SPAC1 SPAC1 INTYRL
02450 0676 BD 042F 02460 0679 7E 048A 02470 067C 81 39 02480 067E 26 0C 02490 0680 BD 0475	NUM9	JSR JMP CMP A BNE JSR	DOT FOUND #19 NUMØ TODSH	03170 03180 03190 03200 03201	0730 073E	81 26	SE F9	SEND OF		A RA	Ε.
92599 9683 BD 9475 92519 9686 BD 942F 92529 9689 7E 948R 92539 9680 B1 39 92549 968E 26 90	NUMO	JSR JSR JMP CMP A BNE	TODSH DOT FOUND #10 PERIOD	03201 03210 03220 03225 03226 03230				*END-08 *CHARA(		(SP)	SPACI SPACI SE DOTOSH
02550 0690 BD 0475 02560 0693 BD 0475		JSR JSR	TODSH TODSH	03240					JSR		DOTOSH
02570 0696 BD 0441 02580 0699 7E 048R	PER I OD	JSR JMP	DASH FOUND #' COMMA	03250 03255 03256 03260 03270	074F	BD.	E1AC	*LOOP # *REPEAT		RÉS	
02620 0683 BD 047C		JSR JSR	DOTDSH	03280					JMF		REPEAT
02630 06A6 BD 047C		JSR	DOTDSH	03290 T0TAL	ERROR	S 0	0000		END		
						_					



Thinnest Alarm

Price!

Chronograph On the

Market For This Low

### Alarm Chronograph Now! With 9.5 millimeters

thin styling, 12 or 24 hour selection, 24 hour alarm. full 12 hour chronograph all at an affordable price.

#### Featuring:

- · Famous Quartz Accuracy
- 12 or 24 Hour Selection Built-in Electronic Calendar
- 24 Hour Alarm
  - Constant Liquid Crystal Display
  - · Night Light For Evening Viewing

Quartz quality is now combined with a remarkably thin design to bring you an exciting new 12/24 Hour Alarm Chronograph. It's styling and value that can't be matched by any other model for less than \$100!

#### See the value you get for only \$39.95

- 24 Hour Alarm Pleasant but effective alarm can be preset for any minute of day or night. Constantly read
- indicator lets you know when the alarm is set.

   12/24 Hour Selection You make the choice conventional 12 hour time or 24 hour military time BOTH are built-in and available at the touch of buttons Switch back and forth as often as you choose! Or, leave it on 12 or 24 hour time for as long as you want. Ideal for pilots, military personnel or anyone who wants the option of 12 or 24 hour time

  • Full 12 Hour Chronograph — With up to 1/10 sec-
- ond precision, add time, and tap time. Add time lets you time everything from a telephone call to a trip up to 12 full hours. Lap time lets you time each com-ponent within an event. Perfect for production managers. sports fans, coaches or anyone with a critical time dependent activity



#### Continuously Shows:

- · Hours, Minutes and Seconds or Date
- Day of Week Flag
  AM/PM Notation in 12 Hour Mode
- Quartz Accuracy --- To ± 5 seconds a month
- . Month, day and date at the push of a button

SUNMON TUES WED THUFRI SAT	•===
9:48	

#### Shown September 18 Tuesday

**COMPARE THINNESS!** Thinnest Alarm Chronograph on the market for under \$100

Seiko	\$250	10 5 mm
Citizen	\$255	11.0 mm
Texas Instruments	\$125	12.0 mm
12/24 Hour Advance	\$ 39.95	9.5 mm

Value and quality plus handsome styling, now available to you in Silvertone at \$39.95 or Goldtone (with 3 micron gold plating) at \$47.50

Easy to order. Call our Toll Free Number below or fill in the convenient order form. 15 day return option if not completely satisfied. One year factory warranty. Comes in an attractive gift box. Order yours TODAY!

Media Marketio	NG. INC.				
10155-9 Plano Rd. Dallas, TX 75238					
<ul><li>Yes, please send me</li></ul>	Thin 12/24 Hour				
Quartz Alarm Chronograph(s) at	\$39.95 each, plus				
\$2.50 postage and handling. Texa	s residents add 5%				
tov					

Silvertone	☐ Goldtone \$4	7.50
Name Address City		
State	Zip	
Check or Mone		
Charge to:  Mas	ster Charge	Expires
□ VIS	A	F

Account Number Signature **ORDER TOLL FREE 1-800-527-7066** 

In Texas Call 1-214-349-3120 \* MMI 1979

# **DENON** *Masters of PCM*

The first digitally master-recorded disc was released by Denon in 1972. A revolution was thus begun in stereo phonograph discs that have better dynamics without tape hiss that magnetic mastering can produce.

Discwasher now offers the Denon catalog of 90 classical and jazz releases featuring such artists as Jean-Pierre Rampal, the Czech Philharmonic, the Suk Trio, Sonny Stitt, Billy Harper and Archie Shepp, with selections from Telemann to Beethoven.

Knowledge and experience with PCM recording technique make Denon the clear-cut master of the digital revolution. And your audio system will prove it!

DENON DIGITAL RECORDINGS—from Discwasher. Inc

discwasher, inc. 1407 N. Providence Rd Columbia, Missouri 65201



This is the "great" version of Schubert's 9th Symphony. With extra-wide groove spacing for greater dynamic range, this recording fills four sides of a double album at a special low price of \$18.



(Continued from page 66)

MIKBUG subroutines INEEE and OU-TEEE are required for input and display. The program is given in Table II.

The schematic diagram of a suitable code practice oscillator (CPO) that interfaces with the 0 output bit of the computer's PIA is shown in Fig. 3. The CPO has both volume and pitch controls and can be built very inexpensively.

The entire program requires less than 2K bytes of memory, which includes a 1K character buffer memory. The program should be entered from the keyboard (and can be taped for future use), and the program counter (addresses A048 and A049) should be loaded with

IN914

2N2369

NE-555

PITCH

33µF

100K

VOLUME
CONTROL

SPKR
4-50 Ω
IMPEDANCE

PIA OUTPUT BIT Ø
(PIN AØ ON SWYP MP-LA BOARD)

Fig. 3. Code-practice oscillator is driven by A0 from MP-LA parallel interface board.

0491, the starting address of the program. Sending speed must be entered next using the monitor's memorychange function. A hex number is entered into location 0015 (SPEED) to set the sending speed. The number to be entered will, of course, depend on the CPU clock frequency, but approximate numbers can be obtained from the formula (derived empirically for the SWTP 6800):  $SPEED_{10} = 75 - 2.7 \times wpm$ . Enter the hex equivalent of SPEED<sub>10</sub> into the SPEED location in the program. For example, to practice at 5 wpm (a good speed to begin learning), enter 3D into location 0015. To get more accurate speed control, it is best to measure the machine's speed with a stopwatch at two different speeds (assume five letters to a word) and then linearly interpolate for any other speed.

To start the program, type G and then the text to be sent back in code. For the novice, repeated groups of no more than five new characters should be taken per session. For the experienced individual who wants to increase his speed, fiveletter code groups of random characters provide excellent practice. If an error is made in entering the text, just press and hold SHIFT and type 0 and an underline will be displayed to indicate a backspace. Release SHIFT and type the desired character. Following this procedure, the error character will not be transmitted. (Up to 1024 characters may be entered before typing "\*\" to initiate the sending sequence.)

To delay the sending sequence after "\( \)" is typed, enter a series of spaces as the initial characters. When the machine has sent the complete text, it automatically sends the "end-of-message" sequence and stops. If you want to repeat the text already entered, key in "\( \)" again. If new text is to be entered, press system RESET, change speed if desired, and then type in G again. If any characters other than those shown in Table I are typed, they are stored in the character buffer, but the machine will ignore them when sending back the message in code equivalents.

**Summing Up.** As you practice using the program over a period of weeks, with the hints given here, you should note a marked increase in your copying speed. The more proficient you become, the faster will be your speed.



"It makes the job of keeping tabs on the kids much easier."



N THE early days of high fidelity, program material was regarded as a given. The signal had been engraved in the record groove, and it was up to the designers of playback equipment to extract it. This was to be done, of course, with as little loss in fidelity as possible to phono cartridges that couldn't quite track, amplifiers that gave limited power andby today's standards-huge amounts of distortion, and speakers of limited bandwidth that insisted on adding their own not-always-pleasant personalities to the music. As home equipment got better and better, however, it became clear that a good deal of the performance of which it was capable could not be realized-it simply wasn't in the recordings to begin with. While hardware had been advancing the state of the art, phonograph records had remained on a plateau on which the sun was now beginning to set. Or so it seemed to dedicated audiophiles.

The situation was not accepted with quiet resignation or anything close to it. Audio editors railed against the deplorable quality of discs then available. Record companies countered by pointing out that the vast majority of their customers found their products eminently satisfactory and that to upgrade them for the benefit of a tiny minority who had elaborate playback equipment and could tell the difference was simply not economically justified. Further, they explained, it would be suicidal for them to produce records that only a few critically engineered phono cartridges could track. And that was that—until recently.

The Making of a Disc. To under-DECEMBER 1979

# SUPER DISCS:

# A Revolution in Recording

BY HAROLD A. RODGERS
Senior Editor

stand how the modern, high-end, specialty disc came into being, it will be necessary to digress for a time and examine the way in which records are produced. Most records begin life as tape recordings. Often, the original recording is made on 16, 24, or more separate tracks that are "mixed down" to make a two-channel version, but whatever its origins, the two-channel tape is the starting point for disc manufacture.

The signal from the tape is fed to a cutting lathe on which a lacquer blank rotates, much the way it would on any turntable. A stylus activated by the signal from the tape cuts a groove in the blank that corresponds to the signal. After this, the lacquer master, as it is now called, is plated with metal. The metal master thus formed, bearing a negative impression of the original grooves, is then stripped away. In the next step, a metal mother is grown from the metal master by further plating. The mother,

which bears a positive groove impression, is checked for quality and, in another plating operation, is used to make stampers that bear, once again, a negative impression. The stampers can then be locked into presses in which vinyl discs are formed.

Re-enter Direct Cutting. Noting that some early electrical recordingsmade before tape recorders were invented-had clarity, warmth, and musicality missing from latter-day discs, Lincoln Mayorga and Doug Sax, founders of Sheffield Lab Inc., began to consider the tape-recording step suspect. Accordingly, they tried eliminating it, thus returning to the "primitive" technique of the Edison era-recording directly onto the lacquer. This, they found, produced a superior recording; and, in 1970 the young company began to produce what has become a series of notable releases, featuring Thelma Houston, Harry James, and others.

As time passed, other companies, such as Crystal Clear, Miller & Kreisel, Direct-Disk Labs, Nautilus, and Telarc in the U.S.; Umbrella in Canada; and RCA, Toshiba EMI, Philips, and East Wind in Japan began to release directly mastered recordings too, and the specialty-disc revolution was under way.

Direct mastering, although it produces superior recordings, introduces numerous practical difficulties as well. One notable problem is that while recorded tapes can be cut, spliced, and edited, a lacquer disc cannot. In fact, once the cutting process begins, it must proceed without interruption or the entire side is lost. This means that the musicians

have to do a complete side at a time with no possibility of correcting errors, just as if they were performing live.

The effect of this limitation is controversial. Some claim that knowing a take is "for real" and must be done perfectly produces an excitement akin to that of a real, live performance. Others object that pressure of this sort leads musicians to restrict their creativity and play in a conservative manner that results in a dull or "uptight" sound. Examples can be found to support either of these arguments.

Another potential source of trouble is that the mastering engineer has to adjust the cutting pitch—the spacing between adjacent grooves-by hand. (When a tape master is transferred to disc, an extra "preview" head on the playback tape machine feeds the signal to a computer one revolution or so before it reaches the cutter head. The computer then sets the pitch automatically.) If the engineer tries to get too much material on a single side and puts the grooves too close together, a loud signal may cause overcutting and ruin the take. On the other hand, if he is too conservative and places the grooves farther apart than necessary, he may run out of recording time before the end of the selection, also ruining the take. All of this places an additional burden on the musicians, who must not surprise the engineer with any unplanned changes in loudness or tempo.

Perhaps the most serious limitation of direct cutting is that a metal master, of which there is only one, can only produce a limited number of stampers. Since stampers often have distressingly short lifetimes, it's rare to find as many as 50,000 copies of a direct-cut edition. Here is a difficult economic situation in which the cost of a difficult and risky recording technique must be recovered from a limited amount of product. Small wonder that such limited-edition discs are expensive.

**Keeping the Advantages of Tape.** The problems of direct cutting being as difficult as they are, it is not surprising that some specialty-disc makers prefer to use tape for the original recording. Gale Records, for example, works on the premise that much of the signal degradation associated with tape is a result of aging, and makes the transfer to the lacquer disc immediately after the master tape is recorded. Plating of the master disc is also done right away, as this too is felt to be a point at which ag-

ing can detract from sonic fidelity. Only the metal master is deemed stable.

In another approach to the use of tape as a transfer medium, an advanced compander system operates on the signal before recording and after playback, reducing the noise level, extending dynamic range, and, by allowing lower recording levels, reducing distortion. Decibel Records implements this method by means of a Burwen Model 2000 Processor, and is not hesitant to apply other signal processing where it is deemed appropriate.

Generally, these extremely careful tape transfers produce discs whose sonic characteristics place them a good cut above those ordinarily available. Many listeners find that their sound rivals, but does not quite equal, that of a well-made direct cut. But unlike direct cuts, recordings made on tape can be edited, which allows errors to be removed.

Digital tape recording, a relative newcomer to the scene, has proved itself the most powerful tape recording system yet developed. With a 90-dB dynamic range and almost vanishingly small noise and distortion, digital recording challenges the human ear to detect its imperfections. In addition to these virtues, a digital master can be copied through an un-

# A Sampler of

GORDON LIGHTFOOT: **Sundown Mobile.** Fidelity MFSL 1-018.

I'll bet very few Gordon Lightfoot fans have ever heard one of his albums that sounded like this. There is solid bass, exceptional treble and midrange clarity, low surface noise, and a good sense of ambience. The clear highs expose a touch of sibilance in the vocal that is obviously on the master tape, but it's not enough to be serious. It's nice to hear the instrumental parts holding their own rather than being overwhelmed by the voice.

HAMMOND CASTLE PIPE ORGAN, VOL. I. **Douglas Marshall.** Decibel 1000.

John Hays Hammond, the jacket notes tell us, built his medieval-style castle around a pipe organ, although, somewhat anachronistically, the organ design sounds typical of the 19th century. The registrations are a bit thick, especially for the Baroque selections, something for which I suspect the instrument rather than the artist is responsible. The recording has excellent dynamic range and enough bass to rattle your teeth. Virtual absence of hiss and a pleasant recreation of hall ambience are also characteristics of this disc.

ROBERT BAKER, *Organist Vol. I & II.* Sonar SD-160, 161.

Well-played, tastefully registered organ music is what you'll hear on these discs. The sound gets big in some of the romantic selections, with no loss of clarity and dynamic expression. The delicate textures and polyphonic characteristics of the Baroque selections are also well rendered in this recording. There is lots of power when it is called for, but one finds more deftness and subtlety than in your basic blood-and-thunder, room-shaking organ record.

CANTATE DOMINO: Oscars Motettkör, Torsten Nilsson, directing. Proprius PROP 7762 (Distributed by Audio Source).

A choir can be fearsomely difficult to record well, but an unusually good job has been done on this disc. The words are easily audible (which is unusual), and screechiness and sibilance are absent. Organ is used as accompaniment for the choral selections, and the overall ensemble is reproduced with excellent dynamic range. The delicate textures of organ solos show up nicely too. The repertoire, though nicely varied, may not be everyone's cup of tea, but the disc is a joy to hear.

A TRIBUTE TO ETHEL WATERS. Diahann Carroll and the Duke Ellington Orchestra under Mercer Ellington. Orinda ORC 400.

This is an elaborate, multichannel mix and doesn't have a great sense of depth and ambience, but the sound quality is just luscious. Balance between voice and instruments and bass and treble is excellent, and there is outstanding dynamic range. A trace of noise (from the thirty-odd mike preamps used) obtrudes, but just slightly. This album has received four Grammy nominations, and you can hear why.

NATURALLY: *Mel Lewis and the Jazz Or-chestra*. Telarc DG 10044 (Distributed by Audio Technica).

This recording, like Telarc's classical releases, was made with a three-microphone pickup, except that here spot mikes are occasionally used to highlight solos. The sound is not of the ultrabrilliant close-miked variety found on many jazz discs, but it is certainly brilliant enough. In addition, it has a fine sense of detail and acoustic space, together with wide dynamic range and clean transients. An auspicious move into popular music by a company whose forte has been classical recording.

limited number of generations with each dub remaining sonically identical to the master. Although digital tapes must be edited electronically rather than by means of the time-tested razor blade and splicing block, they can be joined in a way that is virtually undetectable by any means as long as there are no tattle-tale discrepancies of musical pitch or tempo between segments.

Discs made as transfers from digital master tapes are available and have demonstrated excellent sound quality. They are so good that some observers speculate that digital transfers may drive direct cutting into obsolescence. Telarc has abandoned direct mastering for digital transfer via a Soundstream recorder, the same as that used by Orinda in making its now-famous recording of Diahann Carroll and the Duke Ellington orchestra. Studio 80 too has produced some notable digital transfers using a recorder developed by 3M Company. And London has become the first of the major companies to try the digital waters with a two-record set of Viennese waltzes.

Digital recording has also been used in Japan, where the technique is known as PCM (pulse-code modulation). Denon, one of the pioneers in the field, has produced an extensive catalog of PCM-

mastered discs, many of which are available in the U.S. through Discwasher.

But not all producers and engineers of specialty discs feel that digital mastering is the total answer. Many, possibly suspicious of the sharp low-pass filtering that the digital method requires or skeptical about its high cost, remain fiercely loyal to direct mastering.

Upgrading Disc Transfers. Tape recording is not the only process that allows fidelity to leak away. One notable source of distortion is disc cutting itself. Unfortunately, the signal cut into the disc by the cutting stylus is not a perfect replica of the signal delivered to the drive coils. As is the case with playback styli, the distortion the cutter produces is a function of the velocity with which it moves in tracing the groove, not the amplitude of the signal that is being cut. A playback stylus, of course, must trace the groove as it has been cut, with the disc rotating at the proper speed. Otherwise, the music will not be heard at the correct pitch and tempo.

During the cutting process, however, no one is listening. It makes no difference what speed the cutter runs at as long as the groove in the lacquer is properly cut. Therefore, it is possible to run

both the tape playback and the cutting lathe at, say, half the normal speed. When this is done, the range of velocities to which the cutting stylus is subject is reduced by one-half. Now the cutter is operating where its distortion performance is considerably better. Another benefit cutting engineers appreciate is that the power required to drive the cutter is reduced by a factor of four. The demands on the drive amplifier and cooling system are thus much reduced.

Of course, there is more involved in half-speed cutting than just running the tape recorder and cutting lathe at reduced speed. Appropriate compensation must be made in the tape playback equalization and the RIAA disc preemphasis. These steps turn out to be worthwhile for, as it turns out, the tape recorder too works better at half speed.

In many tape recorders, the tendency of the tape heads' inductance to roll off high-frequency response is compensated by networks that are resonant near 20 kHz. This maintains high-frequency response, but sharp transients may cause these networks to "ring" slightly and produce high-frequency smearing. At half-speed the spectra of these transients fall below the resonances, resulting in a cleaner playback.

(Continued on page 74)

# **Super Discs**

BETTER THAN LIVE: Larry Coryell and the Brubeck Brothers. Direct Disk Labs D.D. 109.

This selection comes close to being a sonic spectacular, but somehow the synthesized sounds don't quite come off. Acoustic instruments, on the other hand, are reproduced in a most satisfying manner. The recording has good dynamic range and frequency balance as well as nice, clean transients. The music is not mind-blowing, but it surely makes for enjoyable listening.

SCHUBERT: SYMPHONY NO. 9 IN C MAJOR. Heinz Rogner/Berlin Radio Symphony Orchestra. Denon OB-7350-51 (Distributed by Discwasher).

This is a deluxe recording of the symphony, with each movement assigned to its own record side. Thanks to the absence of dynamic compression, the climaxes and crescendos have a sense of suspense—you are never sure quite how loud they will get. The sound is very clear, and there is good delineation of instrumental timbres.

BAROQUE BRASS: Empire Brass Quintet. Sine Qua Non/ dbx SNQ SA 2014.

Even where the music was originally com-

posed for brasses, the approach taken here is very modern sounding, and the arranged selections will leave purists shaking their heads. The sound is spectacular, though. The playing is of high quality, and the dynamic range verges on awesome, so once again you must not let the silent leadin groove tempt you to set the gain too high. Don't forget—you'll need a dbx decoder to enjoy this one.

WAGNER—DIE WALKURE: RIDE OF THE VALKYRIES; TRISTAN UND ISOLDE: PRELUDE TO ACT I; GOTTERDAMMERUNG: SIEGFRIED'S FUNERAL MUSIC; SIEGFRIED: FOREST MURMURS; Erich Leinsdorf/Los Angeles Philharmonic. Sheffield Lab 7.

Leinsdorf brings out not just the brute power of Wagner but his subtlety as well; and from what I can hear, the record captures just about all of it. One is aware of full dynamic range, good ambience, the cutting edge on the brass instruments, and the sparkle of the percussion, to mention a few things that give this disc its special quality. The gentle rise and fall of Wagner's extended phrases is especially well preserved. There is an occasional minor noise—a turning page, a tapped music stand, or whatever—that might have been repaired in a taped version, but I heard

nothing I could call a fluff. This is an outstanding example of what direct mastering can do.

FRIENDSHIP: Lee Ritenour. JVC Direct Disc VIDC-3 (Distributed by Nautilus).

This disc gives an impression of startling clarity and natural frequency balance. The instruments stand out clearly in a well-defined acoustic space, and the transients sound almost too good to be true. Piano sound in particular is excellent. The Japanese-language liner notes are not very informative to an English-speaking person, but don't let that keep you from enjoying a very fine recording.

FOR DUKE: Bill Berry and His Ellington All-Stars. M & K RealTime Records RT-101

The lead-in groove of this disc is so silent that one is tempted to boost the volume to be sure it is playing. Do that and you'll be sorry, however, for there is a lot of dynamic range. Transients are sharp and clear, and the overall frequency balance is very good. The recorded perspective is a little flat and the ambience somewhat sparse, but these factors lend a pleasing sense of intimacy to the instrumental solos.

Naturally enough, only recordings made on tape can be transferred to disc at half speed. This is done with Telarc's digital recordings, and Mobile Fidelity is leasing master tapes of important records and reissuing them as half-speed-cut versions. These do not sound quite as good as direct cuts and digital transfers, or even analog tape transfers in which the tape has not been stored for a long time. But they are demonstrably better than the original commercial versions. And half-speed cutting can be applied to any existing master tape.

This points up what has so far been a dilemma for the prospective buyer of discs. At one end of the scale there are discs of maximum fidelity carrying performances by relative unknowns; at the other end there is the usual run of commercial discs carrying recordings of firstline artists. Bridging the gap somewhat are the half-speed-cut releases, but these are relatively few as yet. Don't go away, though. As the Sampler included here shows, the artists and the technology are beginning to come together. And more of the major record companies are beginning to experiment with digital recording techniques.

Discs with Noise Reduction, No.

matter how advanced the technology used ahead of it, discs inherently have less dynamic range than music really demands. Rigorously careful manufacturing through all stages helps (that's part of what the hefty prices specialty discs command is for), but even then, the medium is limited. One interesting solution that has been tried is to apply noise reduction to the discs themselves. That is, the disc contains a highly compressed version of the recording, which, as it emerges from the phono preamp, is fed to an expander that returns the signal to its normal form, greatly reducing the noise from the disc in the bargain. The disadvantage here is that the expander is needed in the playback chain.

A system of this type—and a few encoded discs—was introduced by dbx several years ago, but never really caught on. The company has recently reintroduced the system, this time with a low-cost, disc-playback-only expander and a larger catalog of discs. It has been suggested that direct-cut and digitally-transferred discs with dbx encoding will be introduced soon. Telefunken has demonstrated that its High-Com II noise-reduction can be used in the same way, and, further, that it is more "compatible" in the sense that it is not as unpalatable

to listen to undecoded as some other noise-reduction systems are. No commercial application of this system to discs has yet been made, however.

**Conclusion.** Specialty discs of all types have evolved to meet a need in the market—the demand for disc records capable of doing justice to a fine home music-reproduction system. That does not necessarily mean that you need a very expensive system in order to hear the difference; it is audible on equipment of quite modest capabilities. It does mean that to hear *all* of the difference, your equipment must be first rate. And the difference can be stunning!

Some audiophiles use specialty discs to challenge and test their systems. But, unless you know that your power amps and speakers are equal to the task, be judicious about volume levels. (An unexpected loud transient could cause considerable damage.)

If low recorded distortion, wide dynamic range, and excellent frequency response interest you, try a specialty disc and see if your system is up to snuff. You can probably find some at your local audio salon, or you can write directly to the companies listed in the box below.

#### Some Sources for Super Discs

American Gramaphone Co. 24310 2nd Place West Bothell, WA 98011

Audio Source 1185 Chess Drive Foster City, CA 94404

Audio-Technica U.S. Inc. 33 Shiawassee Ave. Fairlawn, OH 44313

Century Records 6550 Sunset Blvd. Los Angeles, CA 90028

Crystal Clear P.O. Box 3864 San Francisco, CA 94119

dbx Incorporated 71 Chapel Street Newton, MA 02154

**Decibel Records** P.O. Box 631 Lexington, MA 02173

**Delos Records** 855 Via de la Paz Pacific Palisades, CA 90272 Direct-Disk Records 16 Music Circle South Nashville, TN 37203

**Discwasher** 1407 N. Providence Rd. Columbia, **MO** 65201

D & W Records Great White Whale 348 E. 84th St. New York, NY 10028

Great American Gramophone Co. 6550 Sunset Blvd. Hollywood, CA 90028

**Golden Crest Records** 220 Broadway Huntington Station, NY 11746

Gryphone Productions 157 W. 57th St. New York, NY 10019

Halpern Sounds P.O. Box 720 Palo Alto, CA 94302

Insight Records 7726 Morgan Ave. South Minneapolis, MN 55423 Island Records 7720 Sunset Blvd. Los Angeles, CA 90046

Mark Levinson Acoustic Rec, LTD. 55 Circular Avenue Hamden, CT 06514

M & K RealTime Records 8719 Wilshire Blvd. Beverly Hills, CA 90211

Mobile Fidelity Sound Labs. P.O. Box 919 Chatsworth, CA 91311

Nautilus Records 761 Shell Beach Rd. Shell Beach, CA 93449

Orinda Records 23 Altarinda Rd. Orinda, CA 94563

Phase One Recording Studios 3015 Kennedy Rd., Unit 10 Scarborough, Ont. M1V 1E7 Canada

Philips Records 810 Seventh Ave. New York, NY 10019 RCA LTD 225 Mutual St. Toronto, Ont. M5B 2B4 Canada

Reference Recordings P.O. Box 5046 Berkeley, CA 94705


Salisbury Labs. 33 Harbour Sq., Suite 2226 Toronto, Ont. M5S G2G Canada

Sheffield Lab Inc. P.O. Box 5332 Santa Barbara, CA 93108

Sonar Records Corp. P.O. Box 455 Kingsbridge Station Bronx. NY 10463

Varese International 6404 Wilshire Blvd. Los Angeles, CA 90048

Worldway, Inc. 111 Ellis St. San Francisco, CA 94102



# Part 2: Construction, Alignment and Use

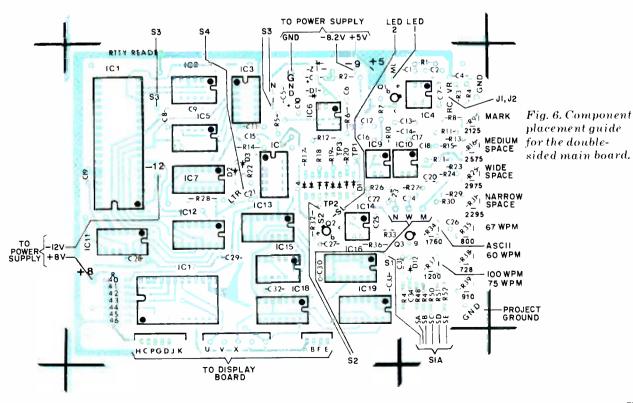
AST MONTH, in Part 1 of this article, we discussed the basics of radioteletype communications. We also gave a summary of how the circuit of the RTTY Reader works to convert the incoming signal (in Baudot or ASCII code) into moving characters on a display. In this final Part, we describe how to construct the RTTY Reader, as well its alignment and use.


**Construction.** The RTTY Reader is most easily constructed using printed-circuit assembly techniques. Three circuit boards, two of them double-sided, are required. The component-placement


guide for the double-sided main board is in Fig. 6. Full-size etching and drilling guides are shown in Fig. 7. Similarly, the full-size, etching-and-drilling guides for the double-sided display board are in Fig. 8, with the component-placement guide in Fig. 9. Etching-and-drilling and parts-placement guides for the power-supply board are in Figs. 10 and 11, respectively.

Be sure to observe good construction practices during the assembly of this project. For example, use the minimum amount of heat and solder consistent with the formation of good solder joints. When assembling the printed circuit boards, check your work to spot any cold solder joints or solder bridges between adjacent foils that might have been inadvertently created.

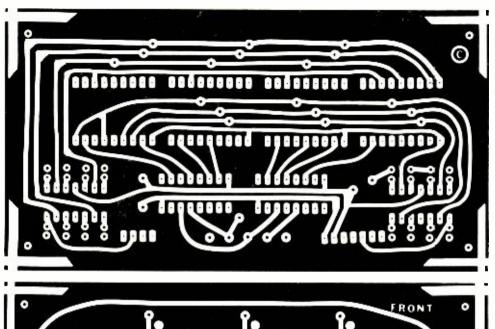
Wire the main pc board first, using Fig. 7 as a guide. Start by inserting and soldering the IC sockets or Molex Soldercons. Install the smallest components next, gradually working up to the larger ones. For example, mount the ¼-watt fixed resistors, then the diodes, the small capacitors, transistors, and finally the large capacitors. Be sure to observe the pin basings of semiconductors and the polarities of tantalum and aluminum electrolytic capacitors.








 $Fig.\ 7.\ Etching\ and\ drilling\ guides\ for\ both\ sides\ of\ main\ pc\ board.$ 





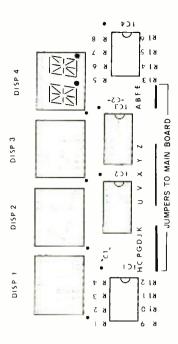


Fig. 9. Component layout for display pc board.

Fig. 8 Etching and drilling guides for the display pc board.

Note that the main and display pc boards are double-sided. Those sold by the kit supplier have plated-through holes, so you need only solder component leads to the foils on the bottom sides of such boards. Make sure that components are installed correctly before soldering them, because removing them is difficult once their leads have been soldered.

Notice that the power supply, display, input jacks, MARK and SPACE LEDs, LTRS pushbutton, speed-selector, NOR-MAL/INVERT, and shift-selector switches are not mounted on the main pc board. Insulated leads of necessary lengths should be soldered to the appropriate points on the pc board for connection to these items (except for the display, which is connected to the main board as described later) after the main board has been mounted in the project enclosure. Consideration should be given to mounting the off-board components on the project enclosure, which should have a cutout for the eight-character LED display and a red filter to enhance legibility.

Wire the display board next. Use Mo-

lex Soldercons to mount sockets for the dual-character IEE 3785R LED displays. Make sure they are lined up properly before soldering them to insure a good fit. Resistors, capacitors, and sockets or Soldercons for the ICs should be installed next. The resistors should be mounted in a vertical position. Note that there are a number of jumper wires which mate the display board to the main circuit board. They should be fairly heavy-gauge solid wires such as the cuttings of excess leads from resistors or other components. The jumpers should be about ½ in. (1.3 cm) long and bent into "L" shapes. Install them on the top of the display board extending parallel to it.

Mate the display board perpendicular to the main board by inserting the jumper wires from the display board through the appropriate holes on the main board. Push the display board down until it touches the main board. Check the physical alignment of the boards and then solder the jumpers to the bottom of the main board. Cut off excess lengths.

Install the four LED readouts in their

sockets. Do the same for all ICs, on both boards. Make sure these are properly oriented (for example, the decimal point of each LED display should be in the lower right corner.) Observe the usual precautions with regard to bending leads and damaging MOS devices with static electricity.

The 1702A PROM, whose truth table is given in Table II, must be properly programmed. Some parts dealers (including the supplier given in the Parts List) will program the 1702A if you include the truth table with your order.

Next, build the power supply according to the component layout diagram. When you have completed it, apply line power to the supply and verify that the correct voltages are being produced. The voltages will be about five to ten percent higher than those specified (except for those regulated by the zener diode) because the supply is unloaded. Do not apply line power any longer than is necessary to avoid overheating the zener diodes. If the voltages are correct, you are ready to proceed with the final assembly.

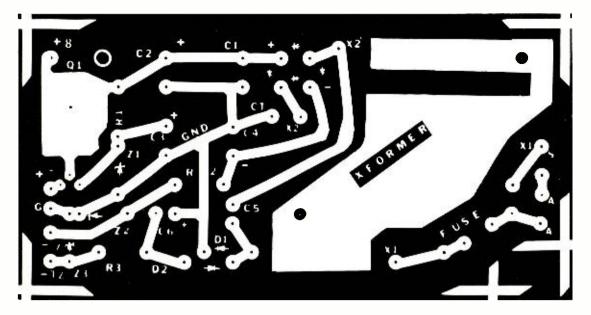


Fig. 10. Full-size etching and drilling guide for power supply pc board.

First mount the boards in the project enclosure and connect the leads from the main circuit board to the power supply, jacks, LEDs, switches, etc. Note that \$1, the speed-selector switch, has two poles, each with six positions. One pole (\$1A) controls the baud-rate clock. The remaining pole (\$1B) is used as the power supply's on/off switch. See Figs. 3, 5, 7, and 11 for wiring of this switch. Be careful to avoid a wiring error that would apply 117 V to the main board.

Double check all wiring before proceeding. If everything appears to be in order, apply line power to the project. Segments of several or all of the displays should begin to glow. If they do not, immediately disconnect power and locate the source of the problem. Be on the lookout for loose wires, poor solder connections, solder bridges, etc.

**Alignment.** Two sections of the RTTY Reader must be aligned. They are the mark-and-space active bandpass filters and the baud-rate clock. A function generator, an ac voltmeter or oscilloscope, and a frequency counter are required for alignment.

To align the mark filter, apply a low-level (100-mV) sine wave at a frequency of 2125 Hz across the input jack. Adjust R9 for maximum signal at test point TP1 as indicated on the ac voltmeter or oscilloscope. The MARK LED should glow brightly at this time. Next, align the narrow-shift space filter. Set the frequency of the function generator's output waveform to 2295 Hz. With the shift-selector switch set to NARROW, adjust R31 for maximum signal at TP2. The space LED should glow brightly.

Now set the output frequency of the function generator at 2575 Hz and place the shift-selector switch in its MEDIUM position. Adjust *R16* for maximum signal voltage at *TP2*. To align the remaining space filter, set the function generator's output frequency to 2975 Hz and the shift-selector switch to its WIDE position. Adjust *R25* for maximum signal voltage at *TP2*. This completes alignment of the mark and space filters.

To adjust the baud-rate clock, connect a frequency counter to test point *TP3*. With the speed-selector switch set to 60 wpm, adjust *R38* for a 728-Hz reading on the counter. Then switch *S1* to its 67

WPM position and adjust *R35* so that the counter indicates 800 Hz. With *S1* in its 75 WPM position, adjust *R39* so that the baud-rate clock oscillates at 910 Hz. Next, place the speed-selector switch in its 100 WPM position and adjust *R37* for a reading of 1200 Hz at *TP3*. Finally, place the switch in its Ascii position and adjust *R34* for a reading of 1760 Hz on the frequency counter. An accuracy of two percent or better is sufficient for these adjustments because the UART can compensate for errors in the frequency of the baud-rate clock.

Those readers lacking access to the test equipment required for instrument alignment can follow an alternate (albeit coarser) procedure which employs an alignment tape offered by the kit supplier. The cassette tape has 2125-, 2295-, 2575-, and 2975-Hz tones recorded on it, as well as samples of text transmitted in Baudot at 60, 67, 75, and 100 wpm and ASCII at 110 baud. It can be used to align the mark and space filters as follows. Run a patch cord from the line-level output jack of a cassette player to the input jack of the RTTY Reader. Turn the cassette player on, insert the alignment tape and advance to the segment containing the 2125-Hz tone. Adjust R9 for maximum brilliance of the MARK LED.

Next, advance the tape to the portion containing the 2295-Hz tone. Place the shift-selector switch in its NARROW position, play the prerecorded tone and adjust R31 for maximum brilliance of the SPACE LED. Advance the tape to the portion containing the 2575-Hz tone and place the shift-selector switch in its MEDIUM position. Adjust R16 for maximum brilliance of the SPACE LED. Then advance the tape to that segment containing the 2975-Hz tone, place the shift-selector switch in its WIDE position, and

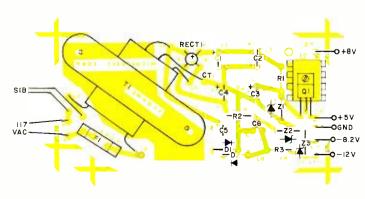


Fig. 11. Component layout for power supply board.

		TABI	LE II—TRUT	H TABLE	FOR P	ROM IC17 (I	Hexidecin	nal Not	ation)		
Character	Address			Address		Character	Address		Character	Address	Data
BAUDOT CODING	i		K	DO	49	С	7C	C1	"	5D	50
Α	DC	C9		90	24	_	3C	80		1D	00
	9C	49	LTRS SHIFT	CO	00	D	7B	90	· #	5C	59
NULL	DF	00		80	00		3B	D1		1C	98
т	9F	00	5	EF	A8	E	7A	C9	\$	5B	D8
ı	CF 8F	00	9	AF	84	_	3A	80		1B	99
CR	D7	10 00	9	E7 A7	C8 49	F	79	C9	%	5A	6C
On	97	00	SPACE	FB	00	G	39	00 C1	&	1A 59	2D <b>A</b> 9
0	C7	C1	OF AGE	BB	00	G	78 38	89	α	19	84
	87	C1		E3	00	н	77	49	,	58	10
SPACE	DB	00		A3	02	• • •	37	49		18	00
	9B	00	4	F5	48	1	76	90	(	57	00
н	CB	49		B5	49		36	90		17	24
	8B	49	8	F9	C9	J	75	01	)	56	24
N	D3	61		B9	C9		35	C0		16	00
М	93	45	0	E9	C5	K	74	49	•	55	3C
M	C3 83	61	•	A9	E1		34	24		15	3C
LINE FD	DD	61 00	3	FE	88	L	73	41	+	54	18
LINE PD	9D	00	6	BE	C9	М	33	80		14	18
L	CD	41	6	EA AA	C9 89	IVI	72 32	61 61	1	53 13	04 00
_	8D	80	/	E2	04	N	71	61	_	52	08
R	D5	C9	,	A2	20	.,	31	45		12	08
	95	4C	2	EC	89	0	70	C1		51	00
G	C5	C1		AC	C8		30	C1	•	11	02
	85	89	7	F8	80	Р	6F	C9	, .	50	04
ŀ	D9	90		B8	41		2F	48		10	20
	99	90	1	E8	10	Q	6E	C0	0	4F	C5
Р	C9	C9		A8	10		2E	C5		0F	E1
•	89	48	-	FC	80	R	6D	C9	1	4E	10
С	D1	C1	¢	BC	08		2D	4C		0E	10
V	91 C1	80 45	\$	F6 B6	D8 99	S	6C	C8	2	4D	89
v	81	20	•	F2	B0	т	2C 6B	89 90	3	0D 4C	C8 88
Ε	DE	C9	•	B2	30	'	2B	10	3	0C	C9
_	9E	80	+	E5	18	U	6A	41	4	4B	48
Z	CE	84		A5	18	•	2A	C1		0B	49
	8E	A0	,	F4	10	V	69	45	5	4A	A8
D	D6	90		B4	00		29	20		0A	84
_	96	D¹	(	F0	00	W	68	45	6	49	C9
В	C6	90		BO	24		28	45		09	89
S	86 DA	D9	)	ED	24	X	67	24	7	48	80
3	9A	C8 89	"	AD	00	.,	27	24	•	08	41
Y	CA	20		EE AE	50 00	Y	66 26	20 30	8	47 07	C9 C9
•	8A	30	:	F1	00	z	26 65	84	9	46	C8
F	D2	C9	•	B1	88	2	25	A0	3	06	49
	92	00	:	E1	oC	ſ	64	00	?	40	80
X	C2	24	•	A1	00	•	24	24		00	58
	82	24	?	E6	80	\	63	20	=	42	08
W	CC	45		<b>A</b> 6	58		23	10		02	88
	8C	45		F3	04	1	62	24	:	45	00
J	D4	01		B3	00	_	22	00		05	88
EIGO OUIET	94 C4	C1	END BAUDOT			٨	61	04	;	44	OC
FIGS SHIFT	C4 84	00 00	A SCUL CO DUNC				21	04		04	00
U	D8	41	ASCII CODING NULL	5F	00	_	60 20	08	<	43	00
9	98	C1	HOLL	1F	00	SPACE	20 5F	08 00	>	03 41	24 24
Q	C8	C1	Α	7E	C9	OF ACE	or 1F	00		01	00
	88	C5		3E	49	1	5E	B0	END ASCII	٥.	
			В	7D	90		1E	30			
				3D	D9						

adjust *R25* for maximum brilliance of the SPACE LED. This completes alignment of the mark and space filters. The method might strike you as crude, but actually it is very effective.

Alignment of the baud clock without instruments is, of necessity, by trial and error. The trimmer potentiometer governing the clock frequency for a given

text speed should be adjusted until intelligible copy appears on the LED display. For example, with the cassette playing the sample of 60-wpm Baudot, adjust R38 until an understandable message can be read from the display. Repeat this procedure for each position of the speed-selector switch and its corresponding trimmer potentiometer. This is

a tedious procedure but it will produce useful results if performed patiently.

**Use.** The RTTY Reader is very easy to operate. However, because of the large number of RTTY "standards" in use today, some care and patience are required if the right combination of frequency shift, speed and mark frequency

# ONLY \$650. UNBELIEVABLI

Introducing the Schober Showman Automatic Electronic Organ, Two keyboards, 27 pushbuttons. Four rotary controls. Three chord pedals. Eight rhythm patterns. An incredible 60 automatic chords. Plus more automatic features and ways to combine them for greater musical versatility than any instrument of its type. You build it yourself from our complete kit. So simple, anyone can do it.



To order enclose	
Address	
City For additional free info	StateZip rmation □

CIRCLE NO. 65 ON FREE INFORMATION CARD

# SEE YOUR DEALER TODAY

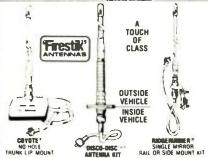
# DEMAND THE ORIGINAL

THE FUEL-SEEKER"

DON'T TAKE NO FOR AN ANSWER!! THE #1 WIRE-WOUND AND MOST COPIED ANTENNA IN THE WORLD! Rugged, Shatterproof Fiberglass

Antennas and accesories for marine, RV truck, auto, van and motorcycles, etc

Five Colors Spun Gold, Silver-Gray, Black, Red and White



# SEND FOR FREE CATALOG

'Firestik'' Antenna Company 2614 East Adams/Phoenix, AZ 85034

Name Street

City State

Zip Our 17th Year Serving the CB & Communications Market

5-YEAR REPLACEMENT

CIRCLE NO. 48 ON FREE INFORMATION CARD

IC or FET's WITH \$5 & \$10 ORDERS.1 DATA SHEETS WITH MANY ITEMS

OIODES	TRANSIST	rors	TRANSIS	TDRS	TRANSIS	TORS	LINEARIC	5
ZENERS &	26/06	SO 24	2N4121	3/\$1	ZN5638	2/\$1	LM340K 5	\$1 20
RECTIFIERS	216718	24	214122		ZN5640	2/51	LM3401 5	1 20
18456 to	210720	48			CP643	S4 00	LM3401 6	1 20
1N458 6 S1	21918		2N4248		CP658	\$5 00	LM380T 12	1 20
1 N 746 to	2N1613		ZN4249		CP651	\$4 00	LM3401 15	1 20
18759 4/\$1	281711	29	2N4250		E 100	4 \$1	LM3401 24	1 20
1N914 15 S1	2%2219	24	ZN4274		E 101	3 \$1	LM376N	55
19967 to 4 S1	2%2222	6/\$1	2%4302	S0 29		3 \$1	LM3776	2 50
1N974 4 31		5/\$1	2%4303		£ 175	3/\$1		1 28
1N3064 6/\$1	2 N 2 3 6 9	5/\$1	2N4338	\$1		3/\$1	NE555V	2/\$1
1N3600 6/S1	2N 2606 to	\$2	244360M		MPF 104		NE 556 A	\$0 90
194001 12/\$1	2 N 2609		244391	\$1	MPF112	4/\$1	LM709CH	29
1N4002 12/\$1	2N2905	S0 24	244392	28 90	MPS6515	3/\$1	LM709CN	29
1N4003 12/\$1	2N2906A	24	244416	2/31	SE 1001	4/\$1	LM723H	2/\$1
1N4004 12/\$1	2N2907 2N3553	5/\$1 \$1.50	2N4416A	28 80	SE1002	4/\$1	L007230	3/\$1
184005 18/51			2N4856 to 2N4861	\$1	SE 2001	4/\$1	LM7394	\$1.00
184006 18/\$1	2N3564		2%4867E	3/6 -	LINEAR	ır'€	LM741EH	3/\$1
194007 10/\$1	2N3565 to		2%4868F		LM100H	\$7.50	LM741CN LM741CN14	4 \$1 34
184148 15/\$1	2N3568	6 '51	284881	62.60	LM301AN	27	LM 74 7CN	65
1N4154 25/S1 1N4370 to	2N3638	6/\$1	ZN4888		LM307H	27	N5556V	95
1843/0 to 2 S1	2N3638A	5/\$1	214965		LM308N		N5558V	50
18472810	2N3903 to		ZN5457		L0030916	1 25	4A7805UC	1 25
194753 3 \$1		6/\$1	2N5458		LM311%	90	8038 DIP	3 75
	1			53 34				

## \* \* \* KITS \* \* \*

LOGIC PROBE KIT CN /5 TTL TITL HTL HTL HTLL Botter position was at

LOGIC PROBE KIT CM /S TIL TIL HTT HTT H NIL B - map fection in the typic of all or minds and the place of the second CO Place of the seco

MALL NOWIFERE DATA SMEETS supplied with many terms from this ad FREE ON COURS? 741 Op almop anth weeky order of \$5 is more 749 Oual Op almop in read FROE OF Listente week order of \$100 armop order of \$100 armop in 107 at 179,000 feet feet from profile FROM SERIES SHIP this is moving order U.S. for all is the first. A full 5 containe for U.S. and a series of \$100 hours or have order U.S. for all is the first. A full 5 containe for U.S. and a series of the serie

MONEY-BACK GUARANTEE

NEW 1980 CATALOG-SEND 28° STAMP

**ELECTRONICS** BOX 4181 E WOODSIDE, CA 94062 Tel. (415) 328-1500

CIRCLE NO. 6 ON FREE INFORMATION CARD

to provide readable copy is to be found. Amateur radio operators seem to have settled on the use of narrow (170-Hz) shift, 60- or 100-wpm Baudot, and "upright" or normal mark frequency. Amateurs can often be found transmitting RTTY around 3.600 and 14.080 MHz on the hf bands.

Considerably more challenging is tuning for RTTY stations on the shortwave utility bands. It is difficult to tell only by listening to any given signal which RTTY parameters (speed, shift and mark frequency) are being employed. However, they can often be discovered by a small amount of experimentation.

When tuning in an unknown RTTY signal, try to match the frequency shift of the RTTY Reader to that of the station. Don't worry yet whether the mark frequency is normal or inverted. Vary the position of the RTTY Reader's shiftselector switch and adjust the receiver's tuning knob until both the MARK and SPACE LEDs are glowing most brightly and flicker in step with the incoming signal. If only one LED can be made to flicker, you probably have selected the wrong shift. Try different shifts and retune the receiver until both LEDs flicker.

Next, try different positions of the speed-selector switch until you obtain intelligible copy on the LED display. If you cannot get meaningful copy after running through each position of the speed-selector switch, try switching your receiver to the other sideband and retuning it. Alternatively, flip the RTTY Reader's NORMAL INVERT switch. If you are seemingly copying the signal OK but only numbers or punctuation are displayed, the Reader may be in the wrong operating mode. Press the LTRs pushbutton switch to place the decoder circuit back in the letters mode.

You will find that there will be a number of signals that appear to be RTTY that the project cannot decode into intelligible copy, no matter what combination of switch positions and receiver tuning you try. There are several possible explanations for this. Some stations transmit text composed of letters of the Cyrillic instead of the Latin alphabet. Russian telegrams are an example of this. Other stations use encrypted Baudot to prevent SWLs from reading the traffic. There are also many strange signals on the hf bands that sound like RTTY signals but are really something else. Examples are twinplex, frequency-division multiplex, time-division multiplex, and messages sent by high-speed Morse or Moore code.

**POPULAR ELECTRONICS** 

Some weather and military stations transmitting RTTY use special characters of five-letter/number groups to transmit information. Very often these transmissions are easy to copy but impossible to understand. Similarly, there are many commercial-press stations transmitting RTTY in French, Spanish, and other languages. Copying these stations can be lots of fun, especially if you are conversant in the language or just beginning to learn it.

Table III lists some RTTY stations you should tune in to gain experience using your RTTY Reader. To simplify matters, each station's frequency, shift, mark format, text speed and language are included. Once you have tried your hand at tuning in the stations suggested in the Table, you will be better prepared to venture out into the shortwave utility bands in search of unusual RTTY "catches."

It's fairly easy to copy a radio amateur typing on a keyboard at 20 wpm or so. However, copying text generated by a punched-paper-tape reader at 60 wpm or more requires a fair amount of concentration. Machine-generated RTTY at 100 wpm is a real challenge! Because the RTTY signals appearing at the output of your receiver are audio in nature, you can record them on a magnetic tape as they are received for subsequent

# **PARTS AVAILABILITY**

The following are available from Microcraft Corp., P.O. Box 513, Thiensville, WI 53092: complete kit of parts (No. RRK-1) including ICs, sockets, pc boards, all displays and prepunched and lettered enclosure at \$189.95 plus \$3.50 handling and shipping within continental U.S. Also available separately are: set of three pc boards (main, display, and power supply) (No. RB-1) at \$24.00; programmed 1702A PROM (No. RPROM-1) at \$10.00; one dual-character IEE 3785R LED display (No. DSP-1) at \$9.00; alignment cassette tape (No. RRT-1) at \$7.00. On last four items, add \$1.50 shipping and handling within continental U.S. Wisconsin residents, add 4% sales tax.

playback. This also allows you to catch something you might have missed the first time around.

Finally, remember that it is illegal to disclose to third parties any information gleaned from RTTY traffic you have received. This prohibition does not apply "... to the receiving, divulging, publishing, or utilizing the contents of any radio communication, which is broadcast or transmitted by amateurs or others for the use of the general public, or which relates to ships in distress" (Quoted from the Communications Act of 1934, Section 605).

Frequency (MHz)	Shift (Hz)	Normal/ Inverted	Speed (wpm)	Comments			
3.600	170	N	60	Various radio amateurs			
3.625	170	N	60	ARRL Station W1AW			
4.003	425	1	60	News (Spanish)			
4.874	850	1	60	Air Force MARS			
5.462	425	N	60	Voice of America News (English			
5.940	850	N	60	Weather Station WSY70			
6.312	425	ľ	60	News (Spanish)			
7.095	170	N	60	ARRL Station W1AW			
7.404	425	1	67	Telegrams (Spanish)			
7.767	425	1	67	News (Italian)			
8.140	850	N	100	U. S. Navy Station WX10			
9.052	425	1	67	Radio Havana			
10.215	425	1	67	Associated Press News (English			
10.562	425	1	67	News (French)			
10.787	425	1	67	News (French)			
10.952	850	1	100	Weather bulletins			
10.973	425	1	67	News (English)			
11.016	425	N	67	News (Spanish)			
12.282	425	1	67	News (English)			
13.625	850	1	100	Weather bulletins			
14.088	170	N	60	Various radio amateurs			
14.095	170	N	60	ARRL Station W1AW			
14.530	850	1	60	Telegrams (English)			
14.722	850	1	67	News (French)			
15.436	850	1	67	News (English)			
16.372	425	N	60	News (English)			

# See the logic of it all

# with B&K-PRECISION logic and pulser probes



**DP-50 \$50** 

**DP-100 \$80** 

Armed with only two portable instruments, you can now trace logic levels through the most popular types of logic circuitry...TTL, MOS, CMOS, even HTL and HiNIL.

The new B&K-PRECISION DP-100 is a digital pulser probe that's a great aid to fast analysis and debugging of integrated circuit logic systems. Simple to operate, the DP-100 can be used alone or with a logic probe or oscilloscope. It generates a "one shot" pulse train at a 5 Hz rate and senses circuit conditions to pull an existing high state to a low or a low state to a high.

The B&K-PRECISION DP-50 is the digital probe that offers more than logic. In addition to logic status, it actually displays pulse presence to 50 MHz. The intensity of its PULSE LED reveals the duty cycle of the signal observed.

Both the DP-50 and DP-100 are well protected against overload and accidental polarity reversal. You can see the logic of it all today! Contact your B&K-PRECISION distributor for immediate delivery.



6460 West Cortland Street Chicago, Illinois 60635 • 312/889-9087

In Canada, Atlas Electronics, Ontario Inti, Sis, Empire Exp., 270 Newtown Rd., Plainview, L.I., NY 11803

CIRCLE NO. 10 ON FREE INFORMATION CARD

# LLE PO BOX 401244 P GARLAND TEXAS **ELECTRONICS** 75040

SE 01 Sound Effects Kit \$16.95



The SE-01 is a complete kit that contains all the parts to build a programmable sound effects generator. Designed around the new Texas Instruments AFFACT SCHOOL CONTROL OF THE NEW TEXAS INSTRUMENTS OF THE NEW TEXAS IN THE NEW

76477 CHIP IS INCLUDED, EXTRA CHIPS \$2,95 EACH . \$16.95 LESS SPEAKER & BATTERY

From T.I: TL490 BAR/DOT DRIVER IC. Drives 10 LED's with adjustable analog steps. Units are cascadable up to 10 (100 steps). Drives LED's directly. Great for voltage, current, or audio displays. Similar in features to LM3914 with specs and circuit notes

2.95





# .6" JUMBO LED DIGITS

7 SEGMENT

RED 99¢





6920 COMMON CATHODE IOW A SUPER READOUT AT A SUPER BUY! These are factory fresh nds or rejects as sold by others. Compa price and send for yours today, but hurry, the supply is limited 
SPECIFY: COMMON ANODE OR COMMON CATHODE

# **NEW ITEMS**

M3046 LM3909 CA3086 MC1438R LM3302 2SC1849

(CA3046) Transistor Array	.75
Led Flasher	-50
RCA Transistor Array	.80
Power Op Amp/Driver	.50
Prime Full Lead	.50
Quad Comparator	.89
High Freq NPN TO-92	.00

#### POTENTIOMETER ASSORTMENT

A mix of new. some with switches

10/2,00 1/2W RESISTOR ASSORTMENT

A good mix of 5% and 10% values in both full lead and PC lead devices. All

new, first quality

SLIDE SWITCH ASSORTMENT An outstanding bargain Includes miniature and standard sizes and multi-position units. All new first quality, name brand switches, Try one pack and you'll reorder more: SPECIAL — 12 for \$1.20 (Assortment)

| PARTS | 3/1 DO | 723 VOLT REG 10 LEAD CAN | 50 | 13/24 FEE IN PUT 74 I MINI DUP 3/11 DO | 13/24 CONTROL | 13/24 FEE IN PUT 74 I MINI DUP 3/11 DO | 13/24 CONTROL | 13/24 CON PARTS

LFD'S JUMBO GREEN MEDIUM RED (%") MEDIUM GRN OR YELLOW

# 7 WATT AUDIO AMP KIT

SMALL SINGLE HYBRIO IC AND COMPONENTS FIT ON A 2" x 3" PC BOARD (INCLUDED) RUNS ON 12 VOC. GREAT FOR ANY PROJECT THAT NEEDS AN INEXPENSIVE AMP LESS THAN 3% THO @ 5 WATTS, COMPATIBLE WITH SE-01 SOUND KIT \$5.95

# 6 DIGIT AUTO/VAN CLOCK

- + LARGE \* CHARACTERS (LED)
   QUARTZ XTAL TIMEBASE
   ALARM & SNOOZE OPTIONS
   NOISE FLITERING
   EASY TO ASSEMBLE
- . DRILLED & PLATED PC BOARDS

COMPLETE KIT 12 VDC

ULTRASONIC RELAY KIT INVISIBLE BEAM WORKS LIKE A PHOTO ELECTRIC EYE USE UP TO 25 FT APART COMPLETE KIT ALL PARTS & PC BOARDS \$21.50

SEND CHECK M O OR CHARGE CARD NO PHONE ORDERS ACCEPTED ON ISA AND MASTERCHARGE ONLY

(214) 278-3553

ADD 5% FOR SHIPPING TX RES. ADD 5% STATE SALES TAX

FOREIGN ORDERS ADD 10% (EXCEPT CANADA) 20% AIRMAIL) U.S. FUNDS ONLY

CIRCLE NO. 12 ON FREE INFORMATION CARD



# Krohn-Hite Model 1200 **Full-Function** Sweep Generator



rohn-Hite's Model 1200 sweep sig-and triangle wave outputs and an extended frequency range of 0.2 Hz to 3 MHz. Pushbutton switches and rotary controls permit simplified setup and operation. Flexibility is enhanced by the instrument's six BNC-type input and output connectors.

The 1200 measures 9"W  $\times$  8½"D  $\times$  $3\frac{1}{2}$ "H (22.9 × 21.6 × 8.9 cm) and weighs 5 lb (2.3 kg). Price is \$325.

Technical Details. The sweep generator's frequency range is obtained with a combination of a single-turn FRE-QUENCY dial; three-position  $\times 1$ ,  $\times 100$ , and ×10K multiplier (for 1500:1 coverage); and separate vernier (VERN) control. The latter permits accurate "dialing in" of a desired frequency and has a 5% adjustment range. Frequency accuracy is rated at 5% at calibration settings of 0.2, 10, 100, and 300 on the FREQUENCY dial and 20% max, at all other settings.

The high-level output is rated to be 20 volts peak-to-peak (10 volts p-p with a 50-ohm load). The low-level output is 2 volts p-p open-circuit (1 volt p-p into 50 ohms). The output can be floated at up to 200 volts peak between outputs and

instrument case. Amplitude stability is rated at 0.02% after 10 minutes warmup and 0.1% after 24 hours of operation. An AMPLITUDE control permits the output-signal level to be adjusted down to less than 5 mV.

Frequency response in the sine-wave mode is less than 0.1 dB variation between 0.2 Hz and 300 kHz and 1 dB from 300 kHz to 3 MHz. Distortion is rated to be less than 0.5% from 2 Hz to 300 kHz and 3% from 300 kHz to 3 MHz.

Rise and fall times of the square-wave output are rated at less than 40 ns, while the triangle output's linearity is specified at greater than 99% from 0.2 Hz to 300 kHz and 95% from 300 kHz to 3 MHz.

Duration of the sweep is switchselectable. It ranges from 1000 seconds to 1 second in one range and from 1 second to 1 ms in the other range. The ramp output is a maximum 5-volt sawtooth and is frequency adjustable with a front-panel control. It has a range of 0.001 Hz to 1000 Hz. Ramp retrace time is less than 75 μs, and output impedance is a constant 600 ohms.

External frequency control over a 0-to-3-volt range, variable  $\pm 10$ -volt dc offset, and a TTL-compatible output at generator frequency are also featured.

**POPULAR ELECTRONICS** 

# Sabtronics new counter gives you 600 MHz capability for only \$89.95



This highly accurate frequency counter can be yours at the unbelievably low price of \$89.95. The Sabtronics 8610A is your best buy today in a lab-quality instrument.

We spent our efforts where they count: applying Sabtronics' advanced digital technology in the design and engineering of a superior frequency counter — in simple kit form.

# You count your savings:

You spend a little time (and a lot less

# **BRIEF SPECIFICATIONS**

• Frequency Range: 10 Hz to 600 MHz guaranteed (5 Hz to 750 MHz typical). • Sensitivity: ≤ 10 mV RMS, 10 Hz to 100 MHz, prescaler mode; 50 mV RMS, 100 MHz to 450 MHz; 70 mV RMS, 450 MHz to 600 MHz • Impedance: 1 M $\Omega$ , 10 MHz & 100 MHz range; 50Ω, 600 MHz • Temperature Stability: 0.1 ppm/°C • Gate Time: Switch-selectable, 0.1 sec., 1 sec., 10 sec. • Ageing Rate: ∠ ±5 ppm/yr Accuracy: 1 ppm +1 digit. Protection: 150 V RMS, 5 Hz to 10 kHz; 90 V RMS, 10 kHz to 2 MHz; 30 V RMS, 2 MHz to 100 MHz; 10 V RMS, 100 MHz to 750 MHz. • Power Requirement: Battery-operated, 4.5 to 6.5 VDC @ 300 mA. External power supply, 7.5 to 9 VDC @ 300 mA • Size: 8"W x 6.5"D x 3"H (203 x 165 x 76 mm) • Weight: Without batteries, 1.2 lbs. (0.54 kg).

money!) for a compact bench-portable counter that measures up to 600MHz (typically even higher).

# Measures up on every count:

It has what you want. Guaranteed from 10Hz to 600MHz in three ranges (typically 5Hz to 750MHz). Sensitivity that holds well over the entire range. Selectable gate time for optimum resolution: 0.1, 1, or 10 seconds. With a stability of 0.1 ppm/°C. And the guaranteed frequency range has a measurement accuracy of 1 ppm + 1 digit -0.0001%.

Highly accurate time base and excellent ageing rate. 8-digit LED display with automatic decimal point placement, leading zero suppression and overflow indicator.

Start counting the day you receive it: You can assemble your 8610A in an evening with our easy-to-follow, step-by-step instruction manual.

Count on satisfaction: Keep our kit for 10 days' free trial examination. If you're not completely satisfied for any reason whatsoever, simply return it unassembled for a prompt and courteous refund of your purchase price.

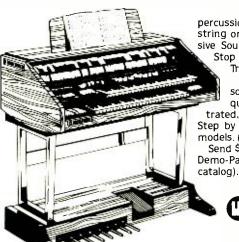
Making Performance Affordable



13426 Floyd Circle M/S24 • Dallas, Texas 75243 Telephone 214/783-0994

	Model 8610A	_
Frequency Counter Kit	s @ \$89.95 ea.	\$
Shipping & handling, p	per kit, \$6.00*	<b>\$</b>
Texas residents add 5	% sales tax	\$
Total enclosed		\$
, 5 tai 55.500 a		
l enclose □ check □ r order. Please allow tim	noney order. (For faster delivery, se ne for personal checks to clear ban	
l enclose □ check □ r order. Please allow tim Charge: □ Visa □ Ma	ne for personàl checks to clear ban ster Charge	k.)
l enclose □ check □ r order. Please allow tim Charge: □ Visa □ Ma Account No.	ne for personal checks to clear ban	k.)
I enclose	ne for personal checks to clear ban ster Charge	k.)Exp. Date

# **BUILD A MASTERPIECE OF SOUND**



percussion and sustain. Wersi's famous string orchestra and bass guitar. Exclusive Sound Computer for 32-128 "One Stop Sounds" (total organ presets).
Transposer. And lots more.

Build your own masterpiece of sound. No technical knowledge required. Just follow the clearly illus-

trated, easy to understand instructions. Step by step. Choose from at least 10 models. (Also factory assembled.)

Send \$6.00 with coupon for your Wersi Demo-Package (LP with 104-page color

DWER51

Wersi has combined select features of the electronic music field, added its own creations and years of research by top engineers and musicians, to produce an incomparable line of organs.

Space-age technology. True-to-life voicing with full drawbar system. Polyphonic

	PE 129
	Wersi Organs & Kits 14104 E. Firestone Blvd.
1720 Hempstead Road Lancaster, PA 17601	Santa Fe Springs, CA 90670
Editodotei, 171 17 do 1	January of Springer, Springer
Enclosed is \$6.00 for my	Demo-Package (LP with
104-page color catalog.	
	i
Name	_ !
Address	

CIRCLE NO. 68 ON FREE INFORMATION CARD

# **GRAPHIC EQUALIZER KIT** only \$100



- 12 bands per channel
- Only 10" W x 3-3/16" H x 4-3/8" D
- Can be wired for 100 dB S/N
- Only .02% THD
- Solid walnut end-panels
- "Offers equalization capabilities of more expensive commercially built units at just a fraction of the cost" - Len Feldman in the May 1978 Radio-Electronics cover story
- Schematic, review and assembly manual \$2.50. refundable with order.

FREE INFORMATION:



SYMMETRIC SOUND SYSTEMS

Dept. B 912 Knobcone Place, Loveland, CO 80537

CIRCLE NO. 66 ON FREE INFORMATION CARD



# 10% OFF Radio Shack TRS-80 and accessories (full warranty)

All printers below interface to TRS-80

# **CENTRONICS**

779-1, no tractor, list \$1245 \$	949
779-2 with tractor, List \$1350	1049
702-2 with tractor VFU, List \$2480	1995
703-2 with tractor VFU, List \$2975	2395
730-1 parallel interface, List \$995	895
T.I. 810 for TRS-80, List \$1940 \$	1735
NEC Spinwriter for TRS-80, letter-	
quality, 55 cps	2475

# TRS-80 DISK DRIVES

AS LOW AS \$369

flob. Syracuse. New York Prices subject to change and offers subject to withdrawal without WRITE FOR FREE CATALOG

# niMicroMart

1618 James St., Syracuse NY 13203 (315) 422-4467 TWX 710-541-0431

CIRCLE NO. 38 ON FREE INFORMATION CARD

The TTL output can drive 10 TTL loads that have rise and fall times of less than 15 ns. A control-voltage output, variable over a range of 2 mV to 3V, proportional to generator frequency is provided.

All input and output connectors are arranged in a row across the bottom of the front panel, where they and the cables connected to them will not interfere with operation of the controls. Power for the instrument is from the ac line.

User Comment. We used the sweeper and an oscilloscope to check various bandpass filters in accordance with instructions detailed in the instrument's user's manual. When the waveforms were viewed on an oscilloscope screen, they were quite good. We did notice, however, that some waveforms appeared to be off-frequency. This was readily adjustable, a very simple task to perform with the display running. Adjustment yielded a much-improved response. Using the traditional point-topoint plotting technique would have consumed considerable time, but the sweeper, operated in the sweep mode, made short work of the bandpass plots.

The single-frequency function generator built into the instrument came in handy for checking both analog and digital circuits. We used the square-wave function as a variable-speed "clock" to clock speeds to more easily observe circuit operation with a logic probe.

Past experience has revealed to us that a good triangle wave is best for audio-circuit testing. This waveform readily shows amplifier clipping because its sharp tip visibly flattens even with slight clipping that would be undetectable on a sine wave. Differential and group gain and phase problems are also much easier to analyze along the straight-line ramps of the triangle wave.

The only thing lacking from this sweeper is some form of on-screen indicator to identify the selected test frequency. Like most other sweepers, the Model 1200 requires the operator to interpret the frequency using the settings of the various controls.

The Model 1200 frequency generator/ sweeper would be a useful asset on any electronics workbench. It is certainly a "full-function" signal source for design, test, and troubleshooting purposes in both analog and digital electronics. In fact, for the price of a good variabe-frequency multiwaveform signal generator, you can get the Krohn-Hite Model 1200 with sweep action.

CIRCLE NO. 105 ON FREE INFORMATION CARD

POPULAR ELECTRONICS



By Forrest M. Mims

## **MODIFYING CALCULATORS**

NOW THAT "four-banger" electronic calculators are so inexpensive, modifying them for special-purpose applications is an attractive and cost-effective possibility. This month, we'll examine several ways of adding external features to a four-function calculator incorporating an automatic constant. To determine if a calculator you are thinking of modifying has an automatic constant, enter the following keystroke sequence: 1; +; =; =; =. If the display reads 3, the calculator is equipped with an automatic constant feature.

A Calculator Event-Counter. As you discovered when you ran through the simple keystroke sequence given above, a calculator with an automatic constant can count the number of times the "=" key is pressed. To automate this counting ability, it's necessary to connect an external switch across the contacts of the "=" key.

The calculator I modified, a Texas Instruments TI-1200 purchased new for about \$6.00, has a  $5\times4$  matrix keyboard. This keyboard is readily accessible by removing the four screws which hold the calculator's front cover in place. It has nine flexible leads, four of which address the vertical columns of keys and five the horizontal rows. The '='' key is accessed by the first and eighth wires from the top left of the keyboard.

Other calculators have different keyboard arrangements, and some recent models do not have a separate keyboard at all. Unless both sides of the circuit board are visible, you'll have to determine which wires access the "=" key by trial and error. Simply enter the sequence: 1; +; =; and, with the help of a jumper, begin shorting pairs of wires or foil conductors leading to the keyboard. Shorting digit keys may overwrite the 1 in the display. If so, reenter the 1; +; = sequence before trying again.

When you find the conductors that lead to the "=" key, carefully solder an insulated wire lead to each of them using a grounded or battery-powered iron. There is room in the TI-1200 and some other calculators for one or more miniature phone jacks. If your calculator has this extra space, drill a mounting hole, install a jack and solder the leads to it. Once the calculator has been reassembled, it can be used for both calculating and event counting.

Many different devices can be used to actuate the "=" function. For manual operation, an ordinary spst pushbutton switch connected to a two-conductor cable and plug is sufficient. For automatic counting, a magnetic reed switch or phototransistor can be used.




Fig. 1. A phototransistor connected to a calculator.

Figure 1 shows how a common npn phototransistor can be connected directly across the "=" key. Flashes of light will then actuate the "=" function. This permits moving objects to be counted without the need for mechanical contact. It also permits such novel applications as counting nearby lightning strokes during a nighttime storm.

A standard npn transistor can also be used as a switch. For example, to determine the maximum count rate for a TI-1200 calculator, I connected a 2N2222 across the "=" key and applied pulses from a variable-rate pulse generator as shown in Fig. 2.

The maximum usable count rate of each of these add-on circuits will be limited by the rate at which the calculator scans its keyboard to detect key closures. The TI-1200 that I modified has a multiplex rate of about 360 Hz, but that doesn't mean the unit will accept 360 closures of the "=" key each second. All twenty key locations are scanned one at a time by the multiplex circuit so, it would at first appear, the maximum number of counts per second is 20. Actually, my unit will accept a maximum of only

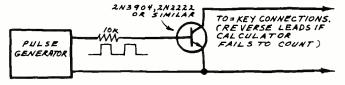


Fig. 2. Using a pulse generator with a calculator.

13.44 counts per second. That's because only those input signals present when the "=" key is in the process of being scanned are accepted. Those which arrive and depart between scans are not detected.

This can cause problems in applications where the pulse to be counted is very brief. For example, the reason I decided to modify my calculator was to count the number of times the front wheel of my bicycle rotated during specific time intervals (to determine the average speed of the bike) and during various trips (to determine the total distance travelled). A magnetic reed switch secured to the front fork was connected in parallel with the "=" key. A magnet attached to the wheel rim served as its actuator. It didn't take me long to discover that at speeds greater than about 5 mph some wheel rotations were not counted because the switch closed and opened again between the time intervals when the calculator was scanning its "=" key. This problem can be remedied by moving the magnet and switch closer to the hub assembly (using care to keep these components and the connecting wires away from the spokes!) or by adding a one-shot between the reed switch and the calculator to stretch out the pulses generated by the switch.

Calculator as a Timer. The addition of a simple timebase permits the TI-1200 or other low-cost calculator to function as a programmable timer. Figure 3, for example, is a simple CMOS timebase that can be assembled on a small circuit board to be tucked either between the display and keyboard or below the battery compartment of a TI-1200.

Two of the gates in a 4011 are connected as an astable multivibrator that delivers a stream of pulses to the LED in an optoisolator. The collector and emitter of the phototransistor in the optoisolator are connected directly across the "=" key.

For 0.1-second resolution, it's necessary to calibrate the timebase so that it generates pulses at a rate of 10 Hz. This can be done by using a physically small trimmer potentiometer for R1 and connecting a frequency counter to the output of the timebase. The prototype timebase that I assembled generated a 10-Hz output when C1 was nominally 4.7  $\mu F$  and R1 was adjusted to 2270 ohms.

To operate the calculator as a timer, enter the sequence: :; 1; + and then close St (Fig. 3) to allow the timebase to feed pulses to the "=" key. Release St when the event being timed is over. Read the elapsed time to the nearest one-tenth of a second from the display. You can then use the calculator to convert the time, which is displayed in seconds, into minutes or hours.

For precision timing, a crystal-controlled timebase is required. A few years ago, Charles Stanford described in this magazine a simple, external, crystal-controlled timebase that can be added to most four-function calculators having an automatic constant. (See "How to Convert a 'Four Banger' for Stopwatch Functions,"

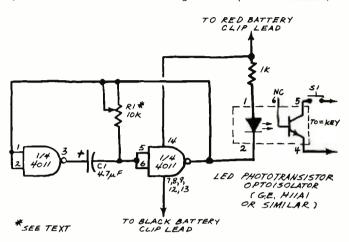


Fig. 3. CMOS time base converts calculator into timer.

August 1977.) The circuit employs a readily available 3.579545-MHz color-television crystal, a programmable counter/divider, and a divide-by-six counter to provide an accurate 10-Hz output. This pulse train actuates an analog switch connected across the calculator's "=" key.

Charles' circuit is excellent, and I recommend it highly if your timing applications require a high degree of accuracy. Incidentally, if you want to use the foil pattern included as Fig. 2 in the article, note that the component-location designations of *IC1* and *IC2* are transposed. The schematic diagram is correct.

Adding an Output Port. Upon the addition of an output port, a low-cost calculator can become a primitive, but useful, digital controller. Microprocessor chips usually have one or more pins designated as ports. The ports permit external devices to influence the microprocessor when they are functioning as input ports or to be controlled by the microprocessor when they are acting as output ports.

There are several ways to add one or more output ports to a calculator. So far, the two simplest methods I've identified are monitoring the minus sign and the decimal point in the display. Let's see how the decimal point can be monitored.

If you enter in the keystroke sequence: 10.0; -; 1.0 on a TI-1200 or similar calculator, the display will be decremented by 1.0 each time the "=" key is pressed. That is, the display will read 10.0; 9.0; 8.0; . . . 2.0; 1.0; 0.; -1.0; etc. Notice that when the count reaches zero the decimal point moves one place to the right. When the count is above or below zero, however, the decimal point stays at least one place to the left of the lowest-order digit in the display.

This makes possible the use of the lowest-order decimal point as an output port. All you have to do is find the contacts on the display that lead to the lowest-order digit and the decimal point.



Stereo . . . Eleven Bands Per Channel • Extremely Low Noise & Distortion • LED Peak Indicators • Center Detent ("flat") sliders • Built-in "record" Switching • Line and Microphone Level Inputs/Outputs • Regulated Power Supply • Fully Guaranteed • Horizontal or Vertical Cabinets • Kit or Fully Assembled • Plus Much, Much More!

Absolutely equals or exceeds overall performance and features of any graphic equalizer made today!

AARON-GAVIN I	NSTRUMENTS,	INC.	
17231 Corla Avenue	Tustin, Califo	ornia 92680	
Yes! I've enclosed \$	pd Horizontal	send brochure  (flat) Vertical (up)	
Name	Card No Exp		
City State Zip	Date	No	

Dealer inquiries invited
CIRCLE NO. 3 ON FREE INFORMATION CARD

For faster service

USE ZIP CODE

on all mail



The TI-1200 display has 17 connection tabs. Tab 9 is connected to the common cathode of the lowest-order digit and tab 13 is connected to the decimal point.

Figure 4 shows one way to interface an external circuit to a decimal-point output port. The LED/LASCR optoisolator provides a latching action that keeps a LED or other output device continuously on once it has been triggered. The calculator display will keep a record of the number of trigger events that occur after the LASCR has fired.

A typical application for a calculator modified to include an output port is a programmable timer (such as one for darkroom use) that is capable of controlling an external device. If the timebase is deliver-

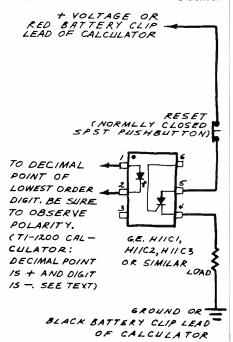


Fig. 4 Adding an output port to a calculator.

ing pulses at a rate of 10 Hz, a maximum delay of up to 9,999,999.0 seconds (more than 115 days!) is available, assuming that the calculator is programmed to decrement the total by 0.1 per clock pulse and that the power supply does not fail. Using a slower clock rate or reducing the tally in much smaller increments can easily increase the longest possible time delay to years!

With a little care, you should be able to fit both the timebase and output-port circuits into the vacant space inside a TI-1200 or similar calculator. Alternatively, the additional circuits can be installed in a small enclosure and interfaced with the calculator using miniature phone plugs.

The output port has a number of applications other than timing. For example, you can program the calculator to count a given number of events (revolutions of a wheel, openings of a door, passing of cars, etc.) and then generate an output signal when the desired number have tak-

en place. Unless you make special modifications which affect the use of the keyboard, the calculator can be used for its normal purpose when it's not being used for special applications.

Going Further. With a little experimentation, you will be able to come up with some clever applications of your own for modified calculators. For starters, you can remotely actuate any key on a calculator keyboard using the same techniques we've described in this column to actuate the "=" key. Keep in mind that the automatic constant feature of the TI-1200 and

many other calculators works for all four primary arithmetic functions.

For advanced applications, consider modifying more powerful calculators. Some programmable calculators are now available for under \$50. If you're not concerned about voiding the warranty of a programmable (or if it has expired), you might consider adding external circuits employing some of the methods described in this column. One possibility is a beeper that's automatically actuated when a long program is completed. Automatic data entry at a specified point in a program is another.



Anyone who appreciates great music is sure to appreciate these special recordings.

recordings.
Each contains selected
cuts performed by some of
the world's greatest jazz,
rock and classical
musicians. And
each has
been

specially selected under our supervision to bring out the most in your equipment.

All you have to do to get one free is buy 3 UD-XL I 90 or 3 UD-XL II 90 cassettes.

That way, you'll not only be getting some great tape, you'll also be getting


some great
music to
listen to.
Offer good
at participating dealers
while supplies
last.



Maxell Corporation of America, 60 Oxford Drive, Moonachie, N.J. 07C74.

# Grandfather's Clock Was Never Like This!

But Santa is delighted he knows the **Amelect** clock is the gift that keeps on giving.



If you love contemporary design but want the more traditional, here is the clock for you. In creating our own version of the ever popular Grandfather Clock, we use the electronic eye to display each second, minute, and hour, and also the simulated pendulum motion.

The diagonal model which has no simulated pendulum is available for wall mounting or with base as a desk clock.

Our synthesized sounds composed of tic toc, modified Westminster Chimes and Bongs are available for any **AMELECT** clock. The chimes and bongs are composed of six frequencies, providing realistic bell sounds. They are totally within clock cabinet.

The **AMELECT** clocks, cabinets may be your choice of Cherry, Mahogany, Maple, or Walnut hardwoods.

Christmas special prices now through December 15th.

Assembled Kit Base

 CL7401A Diagonal
 \$64.50
 \$49.50
 \$8.00

 CL7402 Grandpa
 \$84.50
 \$66.50
 \$6.50

 Chimes
 \$40.00
 \$35.00
 \$6.50

Shipping and Handling, \$3.50 Indiana residents include 4% sales tax. To order write or call

Allow 4 to 6 weeks for delivery

Postoffice Box 367

GOODLAND, INDIANA 47948

Phone 219-297-3320
CIRCLE NO. 7 ON FREE INFORMATION CARD

**English Broadcasts Audible in No. America** 

by Glenn Hauser

by diemi nausei							
TIME!	TIME						
EST	DTC/GMT	STATION	QUAL.	FREQUENCIES, KHZ			
4:00-4.15 a.m.	0900 0915		A	11955, 9640, 9510, 6195			
4:00-4:15 a.m 4:00-5:30 a.m.	0900 0915 0900 1030	R. Japan <sup>3</sup> R. Australia	B B	9505 9670			
4.00-6.00 a.m.		AFRTS-Washington	A	11805, 9700, 9585, 9575, 6030			
4 · 15-6 · 00 a.m.	0915 1100	•	С	17790, 17695			
4:30-5-30 a.m.	0930-1030		C	17780			
5:00-5:05 a.m.	1000 1005	UN Radio	A	15245, 9565, (Tue-Sat.)			
5:00-5:30 a.m. 5:00-5:30 a.m.	10 <b>00</b> 1030 1000 1030	R. Japan R. Korea	B C	9505 11725, 9580, 9525 (frequent			
5 00-5.50 g.m.	1000 1030	II. Kuico	Ü	changes)			
5:00 5.30 a.m.	1000 1030	V. of Vietnam	С	12035, 10040, 7470			
5.00-fade out	1000	R. Australia	В	5995			
5:00 8:00 a.m. 5:00 11:02 a.m.	1000 1300	R. Moscow (via Cuba) ABC, Perth	A B	9600 9610			
5:30-6 30 a.m.		Sri Lanka Br. Corp.	C	17850, 15120, 11835 (not all Eng.)			
5:30-7:00 a.m.		V. of Asia, Taiwan	С	5980 (Sun 1030-1040) (time varies)			
5:55-6:55 a.m.	1055 1155	R. Thailand	С	11905, 9655			
6.00 6.15 a.m	1100 1115 1100 1156	R. Japan R. RSA	B C	9505 25790, 21535			
6:00-6:56 a.m 6:00-7:45 a.m.	1100 1136	TWR-Bonaire	A	15225 (Sat-1330, Sun-1415)			
6:00-7:50 a.m.	1100 1250	R. Pyongyang	C	9977			
6:00-8:00 a.m	1100 1300	R. Australia	А	9580			
6:00-8.30 a.m.	1100 1330	BBC	ΑВ	25650, 21710, 21660, 21550,			
				(11775, 1100-1130 + 1300-1330 only)			
6:00 9:00 a.m.	1100 1400	4VEH, Haiti	В	11750, 9510, 6195 11835, 9770			
6:00-10:00 a.m.	1100 1500	VOA	A	11715, 9565			
6:00 11.00 a.m.	1100 1600	AFRTS-Washington	А	15430, 15330, 11805, 9700			
6 30-6:45 a.m.	1130 1145	R.R.I. Yogyakarta	С	5046			
6:30-9.00 a m.	1130 1400	CBC Northern Service	B B	9625, 6195 (not all English)			
7 00-7 15 a.m. 7.00-7 15 a.m.	1200 1215 1200 1215	Vatican R. R. Japan	В	21485 9505			
7 00 7:15 a.m.	1200 1215	V. of Kampuchean People	C	11938, 9694			
7 00-7:30 a.m.	1200 1230		С	25625, 21495, 17685, 15600, 11620			
7 00-7:30 a.m.	1200 1230	R. Tashkent	С	9600, 9540, 6025, 5975			
7 00 7:45 a.m. 7:00 7:45 a.m.	1200 1245 1200 1245	V of Germany R. Berlin International	B C	21600, 17875, 17765, 15410 21540, 21465, 17700, 15165			
7 00-7 55 a.m.	1200 12 <b>5</b> 5	R. Peking	В	15520			
7:00-8.00 a.m.	1200 1300	HCJB, Ecuador	А	15115, 11740			
7 15-7.30 a.m.	1215 1230	V. of Greece	В	21655, 17785, 11730			
7 20-7.50 a.m.	1220 1250	R. Ulan Bator, Mongolia Austrian R.	D C	12070, 9553 (not Sun)			
7:30-7:55 a.m. 7:30 7:55 a.m.	1230 1255 1230 1255	R. Tuana	D	17860 (frequent changes) 11965, 9515			
7:30-8:00 a.m.	1230 1300	R Sweden	C	21690			
7:30-8:00 a.m.	123 <b>0</b> 1300	BBC (English by radio)	С	21695			
8:00-8:15 a.m.	1300 1315	R. Japan	В	9505			
8:00-8-30 a.m. 8:00-9:30 a.m.	1300 1330 13 <b>0</b> 0 1430	R. Finland HCJB, Equador	C B	15400 17890, 15115, 11740			
8:00-10:00 a.m.	1300 1500	R Australia	В	11705, 9770			
8:00 10:50 a.m	1300-1550	R. RSA	В	25790, 21535, 15220			
8 15-8:45 a.m.	1315 1345	Swiss R. International	С	21570, 21520			
8 30-9-30 a.m. 8-30 10:00 a.m.	1330 1430 1330 1500	R. Finland All India R	C	15400 (Sun. only)			
8.30 11:00 a.m.	1330 1500	BBC	ВС	15335, 11810 25650, 21710, 21660, 21550, 15400			
0.50 11 00 0	70007 1000		5 0	(from 1430), 15070			
8 30 a.m. 5:00 p.m:	1 <b>3</b> 30 2200	R. Moscow (via Cuba)	А	11840			
8 57-11 55 a.m.	1357 1655	V. of Philippines	С	11950, 9579 (Sun 1555)			
9 00-9:30 a.m. 9 00-9:30 a.m.	140 <b>0</b> 1430 1400 143 <b>0</b>	R. Japan R. Sweden	B B	9505 21615			
9.00-9:30 a.m.	1400 1430	R. Norway	В	21730, 17840 (Sun only)			
9:00·9:30 a m.	1400 1430	V. Rev. Party, N. Korea	D	4557, 4109			
9:00 9:30 a.m.	1400 1430	R. Tashkent	С	9600, 9540, 6025, 5975			
9 00-9:45 a.m.	1400 1445	R. Berlin International	C	21540, 21465, 17700			
9:00-10:00 a.m. 9:00 a.m7:00 p.m.	1400 1500 140 <b>0</b> 2400	V. of Indonesia CBC Northern Service	C B	15200, 11789 11720, 9625 (not all English)			
9:30-10:00 a.m	1430 1500		В	15400, 21475			
9:30-10:25 a.m.	1430 1525	R. Nederland	В	21480, 17855			
9:30-11:00 a.m.	1430 1600	HCJB, Ecuador	A	17890, 15115			
9.30-11.00 a.m. 9.30 a.m5:00 p.m.	1430 16 <b>0</b> 0 1430 2 <b>2</b> 00	Burma Br. Ser. UN Radio	D A	5985, 5040 21670, 15410 (also French; when			
э 30 а.нгэ. оо р.нг.	1430 2200	GIV HAUIU	^	in session)			
10:00-10:15 a.m.	1500 1515	R. Japan	С	9505			
10:00-11 00 a.m.	1500 1600	V. of Rev. Ethiopia	D	9560			
10:00-11:00 a.m.	1500 1600	BBC	В	17830, 15260 (Sat, Sun)			
10:00-11:30 a.m. 10:00-12-30 a.m.	1500 1630 1500 173 <b>0</b>	R. Australia BSHKJ, Jordan	C D	9770 9560			
10:15-10:30 a.m.	1515 1 <b>5</b> 30	V. of Greece	В	21455, 17B30, 11730			
				(last two, not Tues.)			
10.30-11:00 a.m.	153 <b>0</b> 1600	R. Afghanistan	D	4775			
10:30-11:00 a.m.	1530 1600	R. Yugoslavia	С	15300, 15240			
10:30-11:00 a.m. 10:30-11:15 a.m.	1530 1600 1530 1615	Swiss R. International R. Tampa, Tokyo	B C	21570 9595, 6055 (exc Sun)			
10.00-11 10 0.01.	1000 1013	rumpa, runyu	U	333, 9000 (646 0010			

10:30-11:30 a.m.	1530-1630	V. of Vietnam	С	12035, 10040, 7470
10:45·11:00 a.m.	1545 1600	R. Canada International	Α	21695, 17820, 15325
11:00-11:15 a.m.	1600-1615	R. Japan	С	9505
11:00-11:15 a.m.	1600-1615	R. Pakistan	C	21755, 21486, 21450, 17910, 17665
11:00-11:30 a.m.	1600-1630	R. Korea	С	11830, 9720
11:00-11:30 a.m.	1600 1630	R. Norway	В	15345, 15175 (Sun only)
11:00 a.m.·12:45 p.m.	1600-1745	88C	В	21710, 21550, 17880, 17830, 15260
11:00 a.m. 1:00 p.m.	1600-1800	AFRTS-Washington	Α	17765, 15430, 15330, 11805
11:00 a.m6:00 p.m.	1600-2300	VOA	Α	26040, 21485, 17870, 17710,
			_	15445, (15410 to 2200)
-11:30 a.m.	-1630	R. Singapore	C	11940 (fade-in time varies)
11:45-12:00 a.m.	1645-1700	R. Canada International	А	21695, 17820, 15325
12:00-12:15 p.m.	1700 1715	R. Japan	С	9505
12:00-12:15 p.m.	1700 1715	Vatican R.	В	17900
12:00-12:30 p.m.	1700 1730	R. Pakistan	C B	15470, 11675
12:00-1:00 p.m. 12:00 p.m12:30 a.m.	1700-1800	HCJB, Ecuador R. New Zealand	С	21480, 17825 (frequent changes)
12:05-12:55 p.m.	1705-1755	R. France International	В	17860, 15345 21705, 21595, 21580
12:10-12:55 p.m.	1710-1755	BRT, Belgium	C	17740
12:45-3:00 p.m.	1745-2000	BBC	Č	15400, 15070, 12095
12.43 0.00 p.m.	1743 2000	000	•	(11820 from 1800)
12:45-5:30 p.m.	1745-2230	All India R.	С	11620
1:00-1:15 p.m.	1800 1815	R. Japan	В	9505
1:00-1:30 p.m.	1800-1830	R. Canada International	В	17820, 15260
1:00-1:30 p.m.	1800-1830	R. Norway	C	11895 (Sun only)
1:00-1:45 p.m.	1800-1845	R. Korea	С	15255, 11830
1:00-2:00 p.m.	1800-1900	V. of Nigeria	С	15119, 15185
1:00-2:00 p.m.	1800 1900	R. Uganda	С	15250
1:00-3:00 p.m.	1800 2000	R. Australia	C	11800
1:00-4:00 p.m.	1800 2100	R. Kuwait	С	11690 (frequent changes)
1:00-5:00 p.m.	1800 2200	AFRTS Washington	Α	21570, 17765, 15430, 15330, 11790
1:15-1:45 p.m.	1815-1845	Swiss R. International	C	21585, 17830, 17730
1:15-2:15 p.m.	1815 1915	R. Bangladesh	Đ	15285, 11765 (both vary, freq. changes)
1:30·1:35 p.m.	1830 1835	UN Radio	Α	21670, 19505-SSB, 15410 (Mon-Fri)
1:30-2:00 p.m.	1830 1900	V. of Revolution, Guinea	В	15308 (varies) (Mon and Fri)
1:45-2:15 p.m.	1845 1915	Sri Lanka Br. Corp.	C	17850, 15120, 15115, 11870
2:00-2:10 p.m.	1900 1910	R. Tahiti	C	15170, 11825 (exc Sun)
2:00-2:15-p.m.	1900-1915	R. Japan	C	15270
2:00-2:30 p.m.	1900 1930	R. Canada International	A B	17760, 15325, 11905
2:00 2:20 n m	1900 1930	R. Afghanistan	С	17820, 15260
2:00-2:30 p.m. 2:00-3:00 p.m.	1900 1930	B.S.K. Saudi Arabia	C	15075 (frequent changes) 11855
2:00-3:00 p.m.	1900-2000	HCJB, Ecuador	C	21480, 17895, 15225 (freq. changes)
2:30-3:30 p.m.	1930-2030	V. of Iran	Č	9139 or 9022 (frequent changes)
3:00-3:15 p.m.	2000 2015	R. Japan	В	15270
3:00-3:30 p.m.	2000 2030	R. Algeria	Č	11615, 9610
3:00·3:30 p.m.	2000 2030	R. Canada International	Α	17820, 17760, 15325, 11905
3:00-3:30 p.m.	2000 2030	Kol Israel	В	17645, 15415, 11655
3:00-4:15 p.m.	2000-2115	BBC	Α	21710, 17840, 15260, 15070, 6175
3:10-4:40 p.m.	2010-2140	R. Habana Cuba	Α	17855
3:30-4:20 p.m.	2030 2120	R. Nederland	В	21640, 17695, 17605, 15220, 11730
3:30-4:30 p.m.	2030 2130	V. of Vietnam	С	15012, 10040
3:50-4·40 p.m.	2050 2140	R. Habana Cuba	C	17750, 9770
4:00-4:15 p.m.	2100 2115	R. Japan	В	15270
4·00·4:50 p.m.	2100-2150	R. RSA	В	21535, 17780, 15155
4:00-5:00 p.m.	2100 2200	V. of Nigeria	C	15185, 15119
4:15-5:00 p.m.	2115-2200 2115-2400	BBC	A B	21710, 15420, 15260, 15070, 6175 15045 (time varies)
4:15-7:00 p.m. 4:30-5:00 p.m.	2130-2200	R. Free Grenada R. Canada International	A	17820, 15325, 15150, 11945
4:30-5:00 p.m.	2130 2200	KGEI, San Francisco	ĉ	15280
4:30·5:00 p.m.	2130-2200	HCJB Ecuador	Č	21480, 17895, 15225 (frequent changes)
4:30-5:00 p.m.	2130-2200	R. Sofia	В	7115, 5915 (frequent changes)
4:30-5:30 p.m.	2130 2230	R. Baghdad	C	9745
4:30-6:00 p.m.	2130-2300	V. of Turkey	С	11955, 11880, 9515, 7170
4:40-5-40 p.m.	2140-2240	V. of Free China	C	17890, 15345, 11745
5:00-5.15 p.m.	2200 2215	R. Yugoslavia	С	9620
5:00-5:15 p.m.	2200-2215	R. Japan	C	17755, 15305
5:00-5:30 p.m.	2200-2230	R. Nacional, Venezuela	В	15400 (irregular)
5:00-5:30 p.m. 5:00-5:45 p.m.	2200 2230	R. Norway	C	15175, 11850, 9590 (Sun only)
3.00·3.43 μ.m.	2200-2245	BBC	Α	21710, 15420, 15260, 15070, 9590, 6175, 6120
5:00-6:00 p.m.	2200 2300	CBC Radio	Α	11925, 9575
5:00-7:00 p.m.	2200-2400	VOA	Ā	21460
5:00-7:00 p.m.	2200 2400	AFRTS-Washington	Ā	25615, 21570, 15430, 15330, 11790
5:30-6:00 p.m.	2230 2300	Kol Israel	Ä	11655, 11638, 9815, 7412.5
5:45-6:00 p.m.	2245 2300	BBC	A	15420, 15260, 15070, 9590, 9410
·				6175, 6120
5:45-6:00 p.m.	2245 2300	SODRE, Uruguay	С	11885, 9515 (time varies)
5:45-6:00 p.m.	2245-2300	UN Radio	Α	15225, 11920 (Man-Fri)
6:00-6:30 p.m.	2300-2330	R. Japan	С	17755
6:00-6:30 p.m.	2300 2330	R. Korea	C	15570, 15385, 11840 (frequent changes)
6:00-6:30 p.m.	2300 2330	R. Sweden	C	11705, 9695
6:00-6:30 p.m.	2300 2330	R. Vilnius	В	17870, 15405, 15180, 12060,
C.00 C.E0	2200 2250	DJ' A A		11790, 11735
6:00-6:50 p.m. 6:00-7:00 p.m.	2300-2350	Rdif. Argentina 4VEH, Haiti	C B	11710 (Mon-Fri)
6:00-7:30 p.m.	2300-2400 2300-2430	BBC	A	11835, 9770 15420, 15260, 15070, 11910, 9590,
0.00 r.30 p.m.	2300-2430	000	~	9580, 9410, 7325, 6175,
				6120, 5975
6:00-7:50 p.m.	2300-2450	R. Pyongyang	С	9977

		BEST IN NEW ELECTRONICS BOOKS	
	JU	The Complete Microcomputer Systems Handbook 322 p.	\$9.95
		Master Hdbk of 1001 MORE Prac. Electronic Circuits 700 p. \$	\$5.95 12.95
			\$9.95 \$6.95
	7.7	Microprocessor Cookbook 266 p., 124 il.	\$5.95 \$7.95
	ij	How To Repair Clocks 182 p., 90 il.	\$5.95
		The Laser Experimenter's Handbook 210 p., 187 il.	\$4.95 \$6.95
			\$7.95 \$5.95
			\$7.95 \$7.95
	ij	Basic Gunsmithing 288 p., 152 il.	\$7.95
	ij	OSCAR: The Ham Radio Satellites 128 p., 95 il.	\$7.95 \$4.95
	Ξ.	How To Build Your Own Working Robot Pet 238 p., 86 il.	\$5.95 \$6.95
		Antenna Data Reference Man.—Incl. dimension tables 266 p. Build a Small Budget Recording Studio From Scratch 336 p.	\$7.95 \$8.95
	ij	How to Make Your Own Solar Electricity 168 p., 87 il.	\$5.95 \$7.95
	Ξ,	How To Build Your Own Self-Programming Robot 238 p.	\$7.95
	_	Radio Control Handbook — 4th Edition 420 p. 315 il.	\$6.95 \$9.95
		Lasers, the Light Fantastic 294 p., 158 il	\$8.95   \$6.95
		The Power Supply Handbook 420 p., 292 il.	\$7.95 \$7.95
	1.1	Artificial Intelligence 252 p., 118 il.	\$7.95
	_		\$7.95 \$5.95
		The "Compulator" Book 322 p., 224 (l. Miniprocessors: From Calculators to Computers 192 p., 67 (l.	\$7.95 \$5.95
	=	Complete Hdbk. of Public Address Sound Sys 272 p., 148 il. Home-Brew HF/VHF Antenna Handbook 210 p., 143 il.	
	ij	IC Function Locator 224 p., 28 il.	\$5.95 \$4.95
	=	Microprocessor Programming for Computer Hobbyists 378 p.	\$8.95
	L	Linear IC Applications Handbook 280 p., 184 il.	\$8.95 \$6.95
		Build-It Book of Optoelectronic Projects 238 p., 175 il. Solid-State Motor Controls 322 p., 162 il.	\$5 95 \$8.95
	۲	Model Railroad Electronics 308 p., 224 il.	\$5.95 \$4.95
	]	Repair Small Gasoline Engines, 2nd Ed 392 p., 251 il	\$6.95
	11	88 Practical Op Amp Circuits You Can Build 140 p., 120 il. How to Build Metal/Treasure Locators 140 p., 58 il.	\$4.95 \$3.95
	11.000	Build-It Book of Digital Electronic Timepieces 294 p., 209 il. C.E.T. License Handbook, 2nd Edition 448 p., 381 il	\$6.95 \$9.95
		Third Class FCC License Study Guide 322 p., 88 il. Practical Solid-State DC Power Supplies 196 p., 151 il.	\$6.95 \$6.95
	1,1	106 Easy Electronics ProjBeyond the Transistor 244 p. Install Your Own Home or Mobile Electric Power Plant 252 p.	\$5.95
	$\overline{}$	besign a build rout own custom it dames 540 p., 244 it.	\$9.95
		Orgital Interfacing With an Analog World 406 p., 277 il.	\$2 95 \$8.95
	П _1		\$5.95 \$4.95
	7		\$5.95
	Ę	Direct Current Motors — Characteris & App 252 p., 170 ii. \$	14.95 \$7.95
	Ĕ	Color TV Trouble Factbook — Prob & Sol-4th Ed 434 p., 617 ii. 9 Radio Control Manual — Sys, Circ, Constr-3rd Ed 256 p., 197 ii. First Class Commercial FCC License Study Guide 392 p.	\$7.95
		First Class Commercial FCC License Study Guide 392 p.	\$7.95
	Ī	Programs in BASIC for Electronic Eng. Tech. & Experiment. 5	\$4.95 \$4.95
	j	Illus Dictionary of Microcomputer Terminology 322 p., 150 ii. S Computerist's Handy Databook Dictionary 96 p., 42 ii.	\$7.95 \$3.95
	$\Box$	303 Oynamic Electronic Circuits 308 p., 303 il. Install E'thing Electronic in Cars, Boats, Planes, Trucks & RV's	\$6.95 \$7.95
			\$4.95
	Ξ	Radar Detector Handy Manual 80 p., 63 il.	\$2.25
	Ĭ	How to Cast Small Metal and Rubber Parts 144 p., 132 il.	5.95
	1.7	Cut Your Elect Bill & Install Your Own Emerg Power System !	
	j	Instrument & Control Sys Engineering Hdbk 434 p., 184 il \$1 Beginner's Guide to Designing/Building Transistor Radios	19.95 \$4.95
	_] 	Automotive Air Conditioning Hdbk—Install Maint/Repair The Master Handbook of Electrical Wiring 406 p., 289 il	6.95 6.95
	Ξ	Understand Sound, Video, & Film Recording 140 p., 74 il. Towers' International FFT Selector 140 n. 97 il.	55.95
	Ē	Beginner's Gde to Computers/Microprocessors — with proj	6.95
	][]	How to Repair Movie & Slide Projectors 304 p., 270 il.	7.95
	=	Towers' International Transistor Selector — 2nd Ed. 200 p. Closed-Circuit TV Installation, Maint., & Repair 294 p., 220 il.	\$6.95   \$8.95
	[][]	Build-It Book of Solar Heating Projects 196 p., 111 il. Solar Flare Monitor & Propagation Forecast Hdbk 196 p. 5	4.95 6.95
	=	57 Practical Programs and Games in BASIC 210 p., 64 il.  Reginner's Guide to Microprocessors 182 n., 106 il.	7.95 5.95
	Ë	Modern Electronics Math 686 p., 424 il.	11.95
	ĭ	Hearing Aid Handbook 336 p., 224 il.	8.95
	=	How To Repair Home Kitchen Appliances 294 p., 205 il.	5.95
	ĭ	Transistor Ignition Systems 252 p., 162 il. Understanding & Using Modern Signal Generators 294 p.	5.95 6.95
		Color TV Case Histories Illustrated — Vol. 2; 352 p 243 il. S Microphones-How They Work & How To Use Them 224 p.	7.95
		as the many sections and the same after a	
	1	Master Handbook of Oigital Logic Applications 392 p., 308 ii. 3 Amateur Radio Nov Class Lic Stdy Gd — 2nd Ed 192 p., 25 ii. 5 CBer's Handybook of Simple Hobby Projects 168 p., 114 ii. Oisplay Electronics 252 p., 195 ii.	3.95 5.95
		Complete Handbook of Siow-Scan 14 305 p., 103 li.	9.33
	Ξ	Broadcast Engineering & Maintenance Hdbk 532 p. \$1	0.05
	[]	Amateur Radio General Class License Study Gde — 2nd Ed S	7.95 5.95 5.95
	_	impedance 196 p., 90 ii.	6.95 1
	SE	NO NO MONEY! We'll invoice you on 10-DAY FREE TRIAL	Clip
	T	AB BOOKS DEPT PE-129 BLUE RIDGE SUMMIT PA 17214	
-			!
		CIRCLE NO. 55 ON FREE INFORMATION CARE	ס



John Simonton's time-proven design provides two envelope generators VCA, VCO & VCF in a low cost, easy to use package.

Use alone with its built-in ribbon controller or modify to use with guitar, electronic piano, polytonic keyboards, etc.

The perfect introduction to electronic music and best of all, the Gnome is only \$59.95 in easy to assemble kit form. Is it any wonder why we've sold thousands?

( ) Send GNOME MICRO- SYNTHESIZER Kit (\$59.95 plus \$2.00 postage) ( ) GNOME MICRO-SYNTHESIZER (Fully Assembled) \$100.00 plus \$2 postage ) Send FREE CATALOG name: card no. **DEPT.** 12-P 1020 W. WILSHIRE, OKLAHOMA CITY, OK 73116



CIRCLE NO. 31 ON FREE INFORMATION CARD

Chicago, Illinois 60611 312-664-0020

6:00-8:00 p.m.		CBC Southern Service	Α	11710, 5960 (Mon-Fri)
6:00:8:00 p.m.	2300-0200	R. Moscow	Α	17720, 15425, 15140, 12050, 7440,
				7205, 7195, 7130, 7115, 7105,
0.05.0.00	2205 2220			6125, 5940
6:05-6:20 p.m.	2305-2320	Austrian R.	C C	12015, 9770, 5945 (Sun only) 17825, 15270
6:45-7:45 p.m.	2345-2445	R. Japan	C	17755
7:00-7:15 p.m.	0000-0015 0000-0025	R. Japan R. Tirana	8	9750, 7065
7:00-7:25 p.m. 7:00-7:30 p.m.	0000-0025	R. Norway	C	6005 (Mon only)
7:00-7:30 p.m. 7:00-7:30 p.m.	0000-0030	Kol Israel	Ä	11638, 9815, 7412.5
7:00-7:55 p.m.	0000-0055	R. Peking	В	17855, 17680, 15520, 15115
7:00-8:00 p.m.	0000-0100	VOA	Α	21460, 15205, 11740, 9650, 6130
7:00-8:00 p.m.	0000-0100	R. Sofia	В	9705
7:00-8:00 p.m.	0000-0100	AFRTS-Washington	Α	25615, 21570, 15330, 11790
7:00-9:00 p.m.	0000-0200	R. Luxembourg	С	6090
7:00-12:00 p.m.	0000-0500	FEBC Philippines	С	17810
7:00 p.m1:06 a.m.	0000-0606	CBC Northern Service	В	9625, 6195 (not all English)
7:05-8:55 p.m.	0005-0155	Spanish Foreign R.	В	11880, 9630
7:15·7:30 p.m.	0015-0030	V. of Greece	В	11730, 9655, 9515
7:15-8:00 p.m.	0015-0100	BRT, Belgium	C	9685, 6080
7:30-7:50 p.m.	0030-0050	SODRE, Uruguay	C	1 1885, 9515 (time varies)
7:30-8:00 p.m.	0030-0100	R. Sweden	C	11905
7:30-8:00 p.m.	0030 0100	R. Prague R. Kiev	C B	6055
7:30-8:00 p.m.	0030-0100	H. KIEV	Ь	17870, 15180, 15100, 7215, 7150, 6020, 5980
7:20 8:00 p.m	0030-0100	La Cruz del Sur, Bolivia	D	4875 (Mon only)
7:30-8:00 p.m. 7:30-9:00 p.m.	0030-0100	HCJB, Ecuador	A	15115
7.30-9:30 p.m.	0030-0230	BBC	A	15260, 15070, 11910, 11750, 9580,
7.30-3.30 p.m.	0030-0230	550		9410, 7325, 6175, 6120, 5975
7:30-12:00 p.m.	0030-0500	HCJB, Ecuador	В	11915, 9745
7:50-8.35 p.m.	0050 0135	TWR-Bonaire	В	11925
8:00-8:15 p.m	0100-0115	R. Japan	С	17755
8:00-8:15 p.m.	0100-0115	Vatican R.	В	11845, 9605, 6015
8:00-8:20 p.m.	0100-0120	RAI, Italy	В	11800, 9575
8:00-8:30 p.m.	0100-0130	Kol Israel	А	11638, 9815, 7412.5
8:00-8:30 p.m.	0100-0130	R. Canada International	Α	11940, 11830, 5960
8:00-8:45 p.m.	0100-0145	R. Berlin International	С	11975, 9730
8:00-8:55 p.m.	0100-0155	R. Prague	В	11990, 9740, 9540, 7345, 5930
8:00-8:55 p.m.	0100 0155	R. Peking	В	17855, 17680, 15520, 15115
8:00-9:00 p.m.	0100-0200	VOA	Α	15205, 11740, 9650, 6130
8:00-9.00 p.m.	0100-0200	V. of Free China	С	17890, 15345, 15270
8:00-11:30 p.m.	0100 0200	AFRTS-Washington	Α	25615, 21570, 15430, 9755, 6030
8:00-10:30 p.m.	0100 0330	R. Australia	В	21740, 17795
8:00-11:50 p.m.	0100 0450	R. Habana Cuba	A	11930, 11725
8:00-12:00 p.m.	0100 0500	WYFR, Family Radio	A	9715
8:30-8:50 p.m.	0130 01 <b>5</b> 0	V. of Germany	А	11865, 9605, 9565, 9545, 6145
0.20.0.55	0120 0155	Acception Death	В	6100, 6085, 6040 9770, 5945
8:30-8:55 p.m. 8:30-8:55 p.m.	0130 0155 0130-0155	Austrian Radio R. Tirana	В	9750, 7120
8:30:9:00 p.m.	0130-0199	R. Budapest	В	17710, 15225, 11910, 9835, 9585,
6 30 3.00 p.m.	0130-0200	п. висорезі		6105 (Wed, Fri only)
8:30-9:25 p.m.	0130 0225	R. Bucharest	С	15380, 11940, 11840, 11735,
				9690, 9570, 5990
8:30-9:30 p.m.	0130 0230	R, Japan	С	21640, 17825, 17725, 15270
8:45-9-15 p.m.	0145 0215	Swiss R. International	В	11715, 9725, 9660, 6135
9:00-9:15 p.m.	02 <b>0</b> 0-0 <b>2</b> 15	R. Japan	С	17755
9:00 9:25 p.m.	0200 0225	R. Warsaw	С	15120, 11815, 9525, 7270,
				7145, 6135, 6095
9:00·9:30 p.m.	0200 <b>0</b> 230	Kot Israel	Α	11638, 9815, 7412.5
9:00-9:30 p.m.	0200-0230	R. Canada International	A	11940, 11845, 5960
9.00 9:30 p.m.	0200 0230	R. Norway	В	11870, 9590, 6005 (Mon only)
9:00·9:30 p.m.	0200 0 <b>2</b> 30	R. Budapest	В	17710, 15225, 11910, 9835, 9585, 6105 (not Mon)
9.00-9:50 p.m.	0200-0250	R. RSA	В	17780, 15220, 15155, 11900
9.00-9:55 p.m.	0200-0250	R. Peking	В	17855, 17680, 15115
9:00-10:00 p.m.	0200-0233	R. Moscow	A	12050, 11960, 9700, 9685, 9600,
3.00 TO 00 p.in.	0200 0000			9530, 7440, 7205, 7195, 7115,
				7105, 6125, 5940
9.00·10 05 p.m.	0200 0305	TIFC, Costa Rica	С	9645, 5055
9:00-10:30 p.m.	0200-0330	R. Cairo	В	12050, 9475
9:00:11:30 p.m.	0200 0430	AFRTS-Washington	Α	21570, 17765, 11790, 9755, 6030
9:15-9:30 p.m.	0215-0230	V. of Greece	В	11730, 9650, 9515
9:30-9:45 p.m.	0230 0245	R. Pakistan	С	21590, 17830
9:30-9:55 p.m.	0230-0255	R. Tirana	В	9750, 7120
9:30 10:00 p.m.	0230-0300	R. Lebanon	D	15440 (frequent changes)
9:30-10:00 p.m.	0230 0300	R. Sweden	C	11705, 9695
9:30-10:15 p.m.	0230 0315	R. Berlin International	C	11975, 9730
9:30-10-25 p.m.	0230-0325	R. Nederland	A	9590, 6165
9:30 10:30 p.m.	0230 0330	BBC	А	11910, 11750, 9580, 9410, 7325,
10:00-10:15 p.m.	U3UU U31E	R. Japan	С	6175, 6120, 5975 17755
10:00-10:15 p.m. 10:00-10:15 p.m.	0300-0315 0300-0315	Austrian Radio	C	9770, 5945 (Sun only)
10:00-10:15 p.m.	0300-0315	R. Warsaw	C	15120, 11815, 9525, 7270, 7145,
. о. оо тольо ранг.	5500 0020		•	6135, 6095
10:00-10:30 p.m.	0300-0330	R. Canada International	Α	11940, 11845, 11770, 9535, 5960
10:00 10:30 p.m.	0300-0330	R. Portugal	В	11935, 6025 (Mon -0320)
10:00·10·30 p.m.	0300 0330	R. Budapest	В	17710, 15225, 11910, 9835, 9585,
				6105
10:00-10:30 p.m.	0300-0330	R. Kiev	В	9580, 7320, 7260, 7215,
				7175, 5970

10:00-10:50 p.m.	0200 020	1 14 (5 0		
	0300-0350		C	17890, 15345
10:00-10:55 p.m.	0300 0355		В	11990, 9740, 9540, 7 <b>34</b> 5, 59 <b>30</b>
10:00-10:55 p.m.	0300-0355		В	17680, 15300, 12055, 11685
10:00-11:00 p.m.	0300-0400	RAE, Argentina	C	9690 (Tue-Sat)
10:00-11:00 p.m.	0300-0400		A	15290
10:00-11:00 p.m.	0300-0400		С	11935
10:00-11:00 p.m.	0300 0400		В	
,	0000 0100	TI. MOSCOTT	ь	7440, 7205, 7195, 7115,
10:00-11:15 p.m.	0300 0415	R. Uganda	D	7105, 6125, 5940
10:00-11:26 p.m.		,	В	15325
10:00-11:30 p.m.	0300 0426		В	17780, 15220, 11900, 9585, 7270
	0300 0430			3300
10 00 p.m2.30 a.m			А	17865, 15240, 9670, 5995
10:30:10:55 p.m.	0330 0355		В	7300, 6200
10 30-10-55 p.m.	0330 0355	Austrian Radio	C	9770, 5945
10:30-11:00 p.m.	0330 0400	R. Australia	В	17795
10:30-11.15 p.m.	0330 0415	R. Berlin International	В	6080, 5955
10:30-11:45 p.m.	0330 0445	BBC	Α	11910 (to 0430), 9410, 6175, 5975
10:30-11:00 p.m.	0330 0400	R. Finland	С	9675
10 30 12.00 p.m.	0330 0500	R. Tanzania	D	15435
10.30 pm. 1:00 a.m.			A	11760
10 51 10 58 p.m.	0351 0358		Ĉ	
	0001 0000	V. O' / E'EVBII	C	15180, 12000, 9735
11:00-11:15 p.m.	0400 0415	D to con		(Sun, Wed, Thu, Sat)
11 00-11 15 p.m		R. Japan	C	17755
11 00-11 13 p.m	0400 0415	R. Budapest	В	17710, 15225, 11910, 9835, 9585,
11.00.11.00				6105 (Wed & Sat) (Mon-0430)
11:00-11:30 p.m.	0400 0430	R. Bucharest	С	15380, 11940, 11840, 11735,
				9690, 9570, 5990
11:00-11:30 p.m.	0400 0430	R. Canada Internationa	I A	11845, 11770, 5960
11:00-11:30 p.m.	0400 0430	R Norway	В	11850, 9610, 5965 (Mon only)
11 00-11:45 p.m.	0400 0445	R. Korea	С	15570, 11820
11.00-11:55 p.m.	0400 0455	R. Pekina	В	17680, 15300, 12055, 11685
11 00 3.00 a.m.	0400 0800	R. Moscow	В	9735, 9665, 9635, 9610, 9580,
			В	7260, 6150, 5905
11:00 12:00 p.m.	0400 0500	R. Australia	В	17795, 15320
11 30 11 55 p.m.	0430 0455	Austrian R.	В	15260
11:30 12:00 p.m.	0430 0500	Swiss R. International	В	
11:30-12:00 p.m.	0430 0500	R. Sofía		9725, 6045
11:30 p.m2:00 a.m	0430-0700		В	7115 (frequent changes)
11.45 p.m.12.45 a.m.		AFRTS-Washington	A	15330, 11790, 9755, 6030
		BBC	A	9510, 6175, 5975
11.55 p.m1.00 a.m.	0455 0600	V. of Nigeria	В	7255
12 00 12 15 a.m	0500 0515	K of Israel	В	15105, 11638, 9815
12 00-12:15 a.m.	0500 0515	R. Japan	C	15270
12:00 12:30 a.m.	0500 0530	R. Portugal	В	11935, 6025 (Mon -0520)
12 00-1:00 a.m.	0500 0600	R. Australia	С	21680, 17890, 17870, 17725
12:00:2:00 a.m.	0500 0700	HCJB, Ecuador	В	11915, 9745, 6095
12.15-1.15 a.m.	0515 0615	Spanish Foreign R.	В	11880, 9630
12.22 12.30 a.m.	0522 0530	UN Radio	Α	9540, 6055 (Tue-Sat)
12:30-12:50 a.m.	0530 0550	V. of Germany	Α	11905, 11785, 9650, 9545,
				6185, 5960
12.30-1.25 a.m	0530 0625	R. Nederland	Α	9715, 6165
12 30-2-30 a.m.	0530 0730	R. New Zealand	C	17860, 6105
12:45-1 00 a.m.	0545 0600	UN Radio	Ā	
12.45-2.30 a.m.	0545 0730	BBC	В	9540, 6055, (Tue-Sat)
	00100700	800	Б	15070, 11955, 11860, 9640,
1:00 1.15 a.m.	0600 0615	R. Japan	С	9510, 6175
1:00 1:30 a.m.	0600 0630	R. Norway	В	15270
1.00 1.30 a.m.				9645 (Mon only)
1:00-2.00 a.m.	0600 0630	R. Australia	С	21680, 21525, 17725, 17755, 15240
1.00 2.00 a.m.	0600 0700	RAE, Argentina	С	9690 (Tue-Sat only)
1.15 1.30 a.m.	0600 0700	R. RSA	C	21535, 17780
	0615 0630	R. Canada International	В	11735, 9730, 9655, 6140 (Mon-Fri)
1 25 3.55 a.m.	0625 0855	V. of Malaysia	C.	15295, 12350, 9750
1.30 2:00 a.m.	0630 0700	R Australia	В	21680, 17725, 15240, 9670
1.30 3·00 a.m.	0630 0800	R. Habana Cuba	А	9525
1:45-2:00 a.ni.	0645 0700	R. Canada International	В	11735, 9730, 9655, 6140 (Mon-Fri)
1:57-4 55 a.m.	0657 0955	V. of Philippines	C	11950, 9579
2:00-2.15 a.m.	0700 0715	R Japan	С	15270
2.00 3:00 a.m	9700 0800	Xandir Malta	D	9670 (Sat only)
				(frequent changes)
2 00-4 00 a.m.	0700 0900	R. Australia	В	21680, 17725, 11740, 9670, 9570
2 07-2-15 a.m.	0707 0715	UN Radio	A	11840, 6135 (Tue-Sat)
2.30 2·45 a.m.	0730 0745	UN Radio	Ä	11840, 6135 (Tue-Sat)
2 30-3 25 a.m.	0730 0825	R. Nederland	В	9770, 9715
2·30·4:00 a.m.	0730 0900	BBC	8	
2:30 6:30 a.m.	0730 1410	R. New Zealand		15070, 11955, 9640, 9510
2 55 a.m. tade	0750 1150		С	11945, 6105
3:00-3:15 a.m.		Action Radio, Guyana	C	5950
	0800 0815	R. Japan	В	9505
3:30-4:25 a.m.	0830 0925	R. Nederland	В	9715
3:30-5:00 a m.	08 <b>3</b> 0 1000	FEBC, Philippines	C	11765

#### Explanatory Notes

- Times in first column are EST. For AST, add 1 hour. CST, subtract 1 hour. MST, subtract 2 hours, PST, subtract 3 hours. Days of week are in GMT.
- 2. Quality: A strong signal and very reliable reception, 8 regular reception, C occasional reception under favorable conditions, D-rarely audible. These ratings are for locations in the central USA. European and African stations are in general, more reliably received in eastern North America. Asian and Pacific stations are more reliably received in western North America. North American stations are received well except in areas too close to the transmitter site.
- 3. The information in this listing is correct to press time. However, frequencies and schedules are constantly changing tisten to "DX Digest" on R. Canada International for late changes, Sunday at 1807, 1915 (to Europe), GMT Mondays at 0117 and 0317, and Wednesdays at 2145.

4. R Radio, V Voice



McIntosh C 32

"More Than a Preamplifier"

McIntosh has received peerless acclaim from prominent product testing laboratories and outstanding international recognition! You can learn why the "more than a preamplifier" C 32 has been selected for these unique honors.

Send us your name and address and we'll send you the complete product reviews and data on all McIntosh products, copies of the international awards, and a North American FM directory. You will understand why McIntosh product research and development always has the appearance and technological look to the future.

Keep up to date. Send now - - -

McIntosh La	boratory Inc.
Box 96 East	Side Station
Binghamton,	NY 13904

Name		
Address		
City	Stato	7in

If you are in a hurry for your catalog please send the coupon to McIntosh. For non-rush service send the **Reader Service Card** to the magazine.

CIRCLE NO. 39 ON FREE INFORMATION CARD



### CIRCLE NO. 61 ON FREE INFORMATION CARD



Computer Bits

By Leslie Solomon Technical Director

## **NEW DEVELOPMENTS IN BUBBLE MEMORIES**

COUPLE of months back, I had the pleasure of speaking with four designers of magnetic-bubble memory chips from four different companies. My interest was in practical applications rather than the research going on. Here are some of the things I found out:

Operating speed is going up. One researcher claimed that 1-MHz operating speed with density expected to top 10<sup>7</sup> bits is in the foreseeable future. The price curve, of great importance to the computer experimenter, is expected to follow that of the microprocessor—down by a factor of 10 in the next three years. (Remember, that the 8080 went from over \$300 in 1975 to about \$10 today.)

The Bell Labs man had some very interesting things to say. The biggest piece of news is that Bell already has an experimental 1-megabyte chip in operation. In comparison, the largest RAM chip is 64K bits (8K bytes) and the largest ROM is 128K bits.

The experimental Bell bubble chip is 1.3" (33·mm) square and has 1792 minor loops, each of which is capable of storing 6441 bits. This yields a maximum capacity of 11.5-megabits, which provides redundancy in the event of minor-loop failure. The bubble domain has been reduced to 1.7 micrometers and separate read and write lines provide access to the minor loops. We could not get a price (which should be tremendous at this time), nor could we obtain information about when this chip will become available.

If Bell Labs continues along these lines (and if other chip manufacturers climb on the high-density, high-speed bubble bandwagon), the day of the solid-state, no-moving-parts (if you don't consider the bubbles as mechanical element even if they do move) replacement for the sometimes troublesome mechanical disk will soon be with us.

**Printer.** The Model 88T dot-matrix impact printer features 100-character-per-second, bidirectional printing at 80, 96 or 132 columns, and can print at 10, 12 or 16.5 characters per inch, with an upper and lower case 96-character ASCII set on a 7×7 dot matrix. It accepts fanfold forms from one to 9.5 inches in width, or it will act as a pressure roll feed when using 8.5-inch roll paper up to 5 inches in diameter. Its continuous-loop ribbon cartridge allows the entire half-inch wide ribbon to be used with the 0.1-inch character height. It will accept RS-232CL or parallel data and has a two-line buffer. Physically,

the 88T is 16<sup>1</sup>4 inches wide by 10¾ inches deep by 6¼ inches high. \$749. Micro Peripherals, Inc., 2099 West 2200 South, Salt Lake City, UT 84119 (Tel: 801-973-6053).

**Apple Joystick.** This X- and Y-axis single joystick is plug-compatible with the Apple-II paddle connector. It has a gimbaled self-centering action and its case and color are consistent with the Apple. It has front-panel X-and Y-axis trimmers and a capacitive-activated closure switch that operates with the touch of a fingertip. This APJS device is \$65 from PAIA Electronics, Inc., 1020 Wilshire Blvd., Oklahoma City, OK 73116 (Tel: 405-843-9626).

PET Toolkit. The "Toolkit" is a 2K ROM that contains 10 new commands for the PET computer. Among these are: AUTO for automatic creation of line numbers; DELETE lines; FIND, which locates lines containing named set of characters; HELP, which prints the line where the error occurred and highlights the erroneous portion; RENUMBER lines; APPEND; and DUMP, which lists names and variables in an executing program. The plug-in version for the 8K PET (attaches to memory expansion port) is \$79.95, while a plug-in Toolkit for the 16K or 32K PET is \$49.95. Palo Alto IC's, 430 Sherman Ave., Palo Alto, CA 94306 (Tel: 415-327-0125).


SS-50 Video Board. The VDB-1 Smokewriter generates an 80 imes 24 display with 32 graphic characters, upper and lower case (with descenders), and 128 character graphics are optional. Its programmable character set a total of 128 characters is in a 2K EPROM with a 256-character 4K EPROM optional. The display features reduced intensity, reverse video and has a programmable display rate of 10-5000 characters per second. It also has protected fields, an addressable cursor, 2K video RAM, 128 bytes of scratch-pad RAM, and a 1K EPROM for software drivers. \$349 from Smoke Signal Broadcasting, 31336 Via Colinas, Westlake Village, CA 91361 (Tel: 213-889-9340).

Apple Speakcontrol. The Model 70 Controller card works with this firm's Model 20A Speechlab for the Apple II computer. The Model 70 provides two spdt relay closures for external control via a spoken word input. Software is available on cassette. Heuristics, Inc., 900 N. San Antonio Rd., Los Altos, CA 94022 (Tel: 415-948-2542).

POPULAR ELECTRONICS

Apple Graphics Tablet. The Apple Graphics Tablet requires Apple II floppy disk and 48K RAM. It uses a standard software package (BASIC) and can be customized with special symbols and functions. The tablet features a Mylar overlaid 11" by 11" drawing surface (containing the menu of tablet functions), a stylus for drawing, disk-based software and a plug-in interface board. The tablet allows freehand drawing (up to 100 points per second); a selection of black, white, magenta, green, orange and blue colors; a Calibrate function that maps a portion of the tablet to the full size of the screen; a Viewport function so that a section of the screen can be used for work with any changes affecting only the specified area; a Reduce function so that the entire tablet surface can be used for a sectioned-off area; and a Box function to allow the user to create a box merely by touching the stylus to two points that are used as the diagonal. The Tablet also allows for color separations. Functions are selected with the stylus. \$795 from Apple dealers.

Apple Graphics. The TEKSIM is a ROMbased "Tektronix Simulator" that enables an Apple-II to emulate a Tektronix 4010-series graphic terminal. No modification to the hostresident program is required to display or input graphical data. The Apple has only one-



The TEKSIM enables an Apple-II to emulate a Tektronix graphic terminal.

fourth the resolution of the Tektronix terminal. Multi-colored displays, selectable erase, and standard video output are provided. \$795. Cybersoft Systems, 301 S. Livernois, Rochester, MI 48063 (Tel: 313-652-9008).

TRS-80 Disk Drive. The Model TF-7 mini disk system features 77 tracks and allows up to 195K bytes of on-line storage with the TRS-80, compared with 80K bytes on 35track models and 100K bytes found on most 40-track versions. The MTI/APPARAT DOS+ disk operating system is also available. \$625. Microcomputer Technology Inc., 2080 South Grand Ave., Santa Ana, CA 92705 (Tel: 714-979-9923).

EPROM Programmer. The PB1 is designed 4K (2708) or 8K (2716) boundary above

**DECEMBER 1979** 

1802 RCA COSMAC CPU Own a powerful home computer system, starting for just \$99.95—a price that

gets you up and running the very first night - with your own TV for a video

display, \$99.95 ELF II includes RCA 1802 8 bit microprocessor addressable to 64k

bytes with DMA interrupt, 16 registers, ALU, 256 byte RAM, full hex keyboard,

two digit hex output display, stable crystal clock for timing purposes, RCA 1861

video IC to display your programs on any video monitor or TV screen and 5 slot

Master ELF II's \$99.95 capabilities, then expand with GIANT BOARD KLUGE BOARD 4k RAM BOARDS TINY BASIC ASCII KEYBOARD LIGHT PEN ELFBUG MONITOR COLOR GRAPHICS & MUSIC SYSTEM TEXT COITOR ASSEMBLER DISASSEMBLER VICED DISPLAY BOARD

**BREAKTHROUGH!** 

Netronics proudly announced the release of

the first 1802 FULL BASIC, written by L.

Sandlin, with a hardware floating point RPN

math package (requires 8k RAM plus ASCII and

video display boards), \$79.95 plus \$2 p&h. Also

available for RCA VIP and other 1802 systems

to program an ELF II in almost no time at all, Our Short Course On Micropro

cessor & Computer Programming—written in non technical language—guides you

through each of the RCA COSMAC 1802's capabilities so you'll understand

everything ELF II can do and how to get ELF II to do it! Don't worry if you've

been stumped by computer books before. The Short Course represents a major

advance in literary clarity in the computer field. You don't have to be a computer

engineer in order to understand it. Keyed to ELF II, it's loaded with "hands on"

illustrations. When you're finished with the Short Course, neither ELF II nor the

In fact, not only will you now be able to use a personal computer creatively you'll also be able to read magazines such as BYTE INTERFACE AGE POPU LAR ELECTRONICS and PERSONAL COMPUTING and fully understand the

articles. And, you'll understand how to expand ELF II to give you the exact

If you work with large computers. FLF II and the Short Course will help you

\$99.95 ELF II includes all the hardware and software you need to start writing

and running programs at home, displaying +:deo graphics on your TV screen and designing circuits using a microprocessor - the very first night-even if you've

ELF II connects directly to the video input of your TV set, without any addi

tional hardware. Dr. with an \$8.95 RF modulator (see coupon below) you can

ELF II has been designed to play all the video games you want, including a

fascinating new target/missile gun game that was developed specifically for ELF II But games are only the icing on the cake. The real value of ELF II is that it gives you a chance to write machine language programs - and machine language

is the fundamental language of all computers. Of course, machine language is

only a starting point. You can also programeELF II with assembly language and

tiny BASIC But ELF II's machine language capability gives you a chance to

develop a working knowledge of computers that you can't get from running only

Get Started For Just \$99.95, Complete!

connect ELF II to your TV's antenna terminals instead

Board includes area for a ROM version.

Master This Computer In A Flash!

RCA 1802 will hold any mysteries for you.

nderstand what they're doing

never used a computer before

in expansion bus (less connectors) to expand ELF II into a giant!

and, another great reason for getting your ELF now

ELF II Explodes Into A Giant!

Write and run programs-the very first night-even if you've never used a computer before! You're up and running with video graphics for just \$99.95 -

then use low cost add-ons to create your own personal system that rivals home computers sold for 5-times ELF II's low price!

ELF II Gives You The Power To Make Things Happen!

Expanded, ELF II can give you more power to make things happen in the real world than heavily advertised home computers that sell for a lot more monay Thanks to an ongoing committment to develop the RCA 1802 for home computer use, the ELF II products-being introduced by Netronics-keep you right on the outer fringe of today's small computer technology. It's a perfect computer for engineering, business, industrial, scientific and personal applications.

Plug in the GIANT BOARD to record and play back programs, edit and debug programs, communicate with remote devices and make things happen in the outside world. Add Kluge (prototyping) Board and you can use ELF II to solve special problems such as operating a complex alarm system or controlling a printing press. Add 4k RAM Boards to write longer programs, store more

information and solve more sophisticated problems.

ELF II add ons already include the ELF II Light Pen and the amazing ELF-BUG Monitor - two extremely recent breakthroughs that have not yet been duplicated by any other manufacturer.

The ELF BUG Monitor lets you debug programs with lightening speed because the key to debugging is to know what's inside the registers of the microproces sor. And, with the ELF BUG Monitor, instead of single stepping through you proprams, you can now display the entire contents of the registers on your TV screen. You find out immediately what's going on and can make any necessary

The incredible ELF II Light Pen lets you write or draw anything you want on a TV screen with just a wave of the "magic wand." Netronics has also introduced the ELF II Color Graphics & Music System-more breakthroughs that ELF II owners were the first to enjoy!

**ELF II Tiny BASIC** 

Ultimately, ELF II understands only machine language—the fundamental coding required by all computers. But, to simplify your relationship with ELF II. w introduced an ELF II Tiny BASIC that makes communicating with ELF II a

#### Now Available! Text Editor, Assembler, Disassembler And A New Video Display Board!

The Text Editor gives you word processing ability and the ability to edit programs or text while it is displayed on your video monitor. Lines and charac ters may be quickly inserted, deleted or changed. Add a printer and ELF II can type letters for you-error free-plus print names and addresses from you mailing list!

ELF II's Assembler translates assembly language programs into hexidecimal machine code for ELF II use. The Assembler features mnemonic abbreviations rather than numerics so that the instructions on your programs are easier to read—this is a big help in catching errors

ELF II's Disassembler takes machine code programs and produces assembly language source listings. This helps you understand the programs you are and improve them when required.

new ELF II Video Display Board lets you generate a sharp professional 32 or 64 character by 16 line upper and lower case display on your TV screen or video monitor—dramatically improving your unexpanded \$99.95 EEF II. When you get into longer programs, the Video Display Board is a real blessing!

# Now Available! ~

( ) I am also enclosing payment (including postage & handling) for the items checked below  $^{\rm I}$ 

A-D/D-A Board Kit includes I channel (expandable to 4) D-A, A-D converters, \$39.95 plus \$2 postage & hand-

□ PILOT Language—A new text-oriented language that allows you to write educational programs on ELF II with speed and ease! Write programs for games...unscrambling sentences...spelling drills...'fill in the missing word' testes, etc.! PILOT is a must for any ELF II owner with children. PILOT Language on cassette tape, only \$19,95 postpaid!

☐ Game Package on cassette tape (requires 4k RAM). \$9.95 plus \$2 postage & handling.

— Clip Here and Attach to Your Order Below!



for 2708 and 5-volt 2716 EPROM's. Two easy-insertion sockets are provided and no external high-voltage supply is required. Programming sockets are addressable to any 4K boundary. A special LED indicator is provided to prevent accidental programming. Software listings are included for checking EPROM erasure, programming and verification. The board also includes four additional EPROM's independently addressable to any 333 Litchfield Road, New Milford, CT 06776 PHONE ORDERS ACCEPTED!

Yes! I want my own computer! Please rush me-

TJ RCA COSMAC ELF III language in sia reaming breakthrough for engineers and layinen had as 599 95 bius \$3 postaged and layer \$5, postgad.

Total Enclosed. \$

Total

Power Suppry required), \$4.95 postpaid.

REA 180 User's Manual \$5 postpaid

Time Peterson - Short Course On Microprocessor & Computer 

want my ELF II wired and tested with power supply. RCA 
short Course —all for just anout everything there is to know. 1802 User's Manual and Short Course—all for just \$149 95 plus 
shift ELF | - any BLA 1802 | required Wilden in non-technolic II \$3.3 p.h.

ALSO AVAILABLE FOR ELF II -GIANT BOARD<sup>TM</sup> air with cassette 1/0 HS /3/ ITx i ( 8 bit P - D decoder for 14 separate I 0 dr., trins and a system mondor editor \$39.95 plus

Kinger (Proteitype) Board accepts up to 46 IC s \$17 00 plus \$1 p.h.
4 k State RAM kin Addressable to any 44 page to 64 889 95 pt 3 \$10.0 for State of the second of the se

Expansion Power Supply (required when adding 4k M) \$34.95 plus \$3.104h

The Professional ASCII Keyboard Fit with 128 ASCII upper obsert lase set the formulate characters onboard regulator party look selection and choice of 4 hand sharing spirits to mate with aimost any computer \$64.95 plus \$2.0 km.

LT Deluxe metal cabinet for ASCH Keyboard - \$19.95  $\rho lu = S_c^2/(6) \, \rho R h$ Video Display Board kill lets you generate a sharp intersional 32 or 64 character by 16 line upper and

Inter-stated System to trade the try to time upper and where case display on your to screen or video monitor—or inter-thy exproving your unexpanded \$99.95 EEF II (First inside ASCII keyboard cabinet.) \$89.95 plus \$2.26.

I ELF II Tiny BASIC on cassette lape. Com nainds include SAVE. LOAD. ± × − ±

2b, variables A.Z. LET IF THEN INPUT PRINT GO TO (O. SUB RETURN END REM CLEAR LIST RUN RCOT PEER PORK Comes tuly documented and in cludes alphanument generator required to display alphanument characters directly on your ty screen with not adminiously abrahamment produced to plays tick take fice plays so chawing gene that uses EEF III. Sheek explant directly so your ty screen with the production of the plays to the plays of away generated the plays to the plays t

ELF-BUG<sup>TM</sup> Deluxe System Monitor on cassette ☐ ELF-BUG\*\*\*\* Deutre System minimum lange Allows displaying the contents of all registers on your trial any point in your program. Also displays 24 bytes of memory, with full addresses. Dinning cursor and auto scrolling. A must for the serious programmer?

\$14.95 postpard

C Test Editor on cassette lape gives you the ability insert idelete or edit lines and words from your prograte white they are displayed no your video monitor. (A printer and you can use ELE 1) to type error tree letter plus insert names and addresses from your mailing its \$19.95 bostpard.

 Assembler on cassette lape translates assembly language programs into hexidecimal machine code for ELF. It use. Mnemonic abbreviations for instructions. trather than numerics) make programs easier to read and help prevent errors \$19.95 postpaid

programs and produces assembly language source list ings to help you understand and improve your programs \$19.95 on cassette tape.

SAVE \$3.90—Text Editor. Assembler & Disassembler purchased rogether. John \$49.95! (Require Video Display Board Dus \$4 memory.).

[] ELF II Light Pen, assembled & tested. \$7.95 Dius \$1.000.

CHARGE IT! Exp. Date \_

□ Visa □ Master Charge (Bank #

ELF II Color Graphics & Music System Board kit \$49.95 plus \$2 p&n

The second of th

Coming and mor		A D	D A	Conve	rier	Controller	В
Print Name	_	_	_	_		_	
Address							

State Disassembler on cassette tape takes machine code \_ DEALER INQUIRIES INVITED \_ 8000 hex. The board is fully buffered and 0 to 4 clock cycle wait states are available. Kit is \$145, and \$219 assembled and tested. Solid State Music, 2116 Walsh Ave., Santa Clara, CA 95050 (Tel: 408-246-2707).

Apple/PET/Kim Interface. The Model 4609 is a peripheral interface "breadboard" that allows the construction of custom circuits for the Apple-II and Superkim computers. It may also be used with the PET if it is provided with an "Expandamem" adapter. This new board has provisions for three I/O connectors, and features a large board area, and dual heavy-duty power busses between the IC leads. The board is 7.7-inches long to take advantage of the unused space within

the Apple and PET enclosures; 14-to-40-pin sockets may be installed in the solder-coated holes, which are also arranged for Wire Wrap. A third bus on the rear may be used at the designer's discretion. Gold-flashed nickel-plate is used on the edge connectors. \$21.50. Vector Electronic Co. Inc., 12460 Gladstone Ave., Sylmar, CA 91342 (Tel: 213-365-9661).

**TRS-80 Printer Interface.** The TRS-80 Print Module plugs directly into the back of the keyboard and eliminates the need for the Expansion Interface when driving such printers as Centronics (P1, 779, and 703), Telpar, and Axium. All line print commands in Level-II BASIC are compatible; and the print module

draws power from the printer. The interface module is \$99.95. American Micro Products, 6550 Tarnef, M/S 11, Houston, TX 77074 (Tel: 713-777-2759).

Apple Talker. Supertalker plugs into an Apple slot and generates speech signals for an external audio system. Initially, spoken words (via the microphone) are digitized into the RAM. Speech data is then manipulated like other stored data. The Supertalker DOS permits speech output under program control with direct I/O routines. You can create voice files on the diskette. BASIC one-line statements are used to output a word or phrase. \$279. Mountain Hardware, Inc., 300 Harvey West Blvd, Santa Cruz, CA 95060.


BASIC Shorthand. TSHORT is a Level-II BASIC shorthand that allows 32 BASIC commands to be entered with a single keystroke. Immediately after the keystroke, the entire command is spelled out on screen in its normal format. TSHORT features a Kustom key.



A set of decals can be affixed to keys to indicate command locations.

changeable at any time, for user-defined functions up to 64 characters of instruction, as well as a GOTO 10 function (line 10 may contain the RUN statement). Comes on cassette with one side for Level-II BASIC and the other for TRS DOS/NEWDOS. A set of pressure-sensitive decals (white letters on clear) are easily affixed to the front surface of each key. It requires 580 bytes of low memory and does not interfere with BASIC, DOS V2.1, 2.2 or user machine-language routines. \$9.95. Web Associates, P.O. Box 60 EA, Monrovia, CA 91016 (Tel: 714-559-6249).

Apple ROM Board. The ROMPLUS+board for the Apple-II offers six individually addressable sockets for 2K ROM's or EPROM's plus scratchpad RAM. On-board firmware allows two or more 2K ROM's to be simultaneously utilized. The board also provides two TTL input connections. One socket contains Keyboard Filter, a 2K program that offers upper/lower case, multiple userdefined character sets, colored or inversecolored letters, keyboard macros, improved cursor control, graphics and editing functions. Compatible with Integer and Applesoft BASIC and DOS. \$169. Mountain Hardware, Inc., 300 Harvey West Blvd., Santa Cruz, CA 95060 (Tel: 408-429-8600).




# A P All-Circuit Evaluator kits give you the best...for less.

Assemble your A P "ACE" yourself (easy with our instructions) and you save money.


Then you save time—time after time—because there's no faster or easier way to prototype.

You figure out your circuit, plug it in for testing. You decide to improve your layout, and you make your moves as quickly as you think them up. It's super-fast breadboarding—with the electronic integrity you expect from A P Products. Our solderless plug-in tie points are a special noncorroding alloy. Use them over and over again. They continue to grip hard, make excellent contact.

Where to buy? Phone (toll-free) 800-321-9668 for the name of your local A P Distributor. And ask for our complete A P catalog, The Faster and Easier Book.



# SAVE AS MUCH AS 20% ON GAS BILLS EVERY MONTH!



# This is not a hype, but instead, one of the most revolutionary discoveries of the century.

With the rising costs of fuel for your car or truck, receiving 20% better MPG without bulky gadgets or useless products cluttering your car's engine is the nation's answer... and the PASER 500 is a proven device.

Over 1,000,000 Units Already Sold

This small, convenient device is easily installed on the distributor of any 4, 6, or 8 cylinder engine, foreign or domestic.

Instead of other problems with your car or truck, the PASER 500 not only gives you better MPG, but also creates a noticeable increase in power, and helps your engine to run cleaner and smoother with less wear on individual parts. Tune-ups become less frequent also.

The PASER 500, after years of extensive research and testing, is guaranteed to perform as we say it will. or we will refund your money instantly — by your request. NO QUESTIONS ASKED.

# Here's how the PASER 500\*works:

Today's engines burn approximately 50% to 60% of the fuel injected into them. Fuel is wasted because of incomplete combustion. Through principles of electrochemistry. The PASER 500 expands molecules within the cylinder—making the best use of the fuel. The PASER 500 is not a voltage booster or a spark intensifier. It is a simple product unlike any other you may have seen on the market.

\* U.S.Patent No. 3613653

The kit we send you includes the PACER 500 and complete step-by-step instructions, making installation as simple as possible.

Take it and use it for 60 days. allowing yourself ample time to judge it properly. If you're not completely satisfied with this dynamic product, return it within the 60 days and we will either replace it for you if it is faulty, or we will refund your money to you, instantly — whichever you prefer. But, we're sure you'll see for yourself, how fantastic the PASER 500 actually performs. Please fill out the coupon below and mail it to us . . . You have virtually nothing to lose and a lot to gain.

The PASER 500 is not available in stores.

self research / P.O. Box	6457, Salt Lake City, Utah 84106
I would like you to send me units of The PASER 500, at \$59.95 plus \$2.00 postage and handling for each unit ordered. Enclosed is my check or money order for	I would like to use my bank card.  VISA #
Please specify: 4 cyl. 6 cyl. 8 cyl. electronic ignition standard Allow 6 to 8 weeks for delivery.	interbank



BASIC Compiler. For 8080 and Z80 CP/M systems, this compiler supports Microsoft BASIC-80, and is in their binary format. Thus, compiled BASIC programs can be loaded and linked with subroutines generated by Microsoft's FORTRAN-80 and COBOL-80 compilers and MACRO-80 macro assembler. The language includes double precision trigonometric functions, full PRINT USING for formatted output, extensive disk file capability, WHILE / WEND and IF / THEN / ELSE conditionals, error trapping, long variable names and a CALL statement to call FORTRAN, COBOL or assembly language subroutines. It comes on CP/M diskette with Microsoft's MAC-RO-80 macro assembler and LINK-80 linking loader. Single copy is \$395. Microsoft, 10800 NE 8th, Suite 819, Bellevue, WA 98004, (Tel: 206-455-8080).

TRS-80 Management System. Used by a TRS-80 Level-II with at least one disk drive, the Project Management System can be used by engineers, architects or general

contractors for project planning, bid preparation, budget control and cost management. \$69.95. Charles Mann & Associates, Micro Software Div., 7594 San Remo Trail, Yucca Valley, CA 92284 (Tel: 714-365-9718).

Elf Programs. Written for the 1802, the ASM4 is a free-field absolute assembler supporting symbolic addresses, operation codes and operands (manual \$12.95, with cassette \$19.95); ASM6 is an upgraded ASM4 that supports operand expressions and six pseudo ops (symbols may be as long and as many as space permits) (manual \$19.95, with cassette \$26.95); EDIT2 is a line-oriented text editor (manual \$12.95, with cassette \$19.95); CHECKOUT is a set of routines that permit saving, displaying, and restoring all programmable registers and dumping storage in hex (manual \$12.95, with cassette \$19.95); and TTYPRINT transliterates ASCII to Baudot and drives a teleprinter via the Q line (manual \$12.95, with cassette \$19.95). Cassettes are in KC form and a loader program is supplied. The Elfry, Box 802P, Clarksville, MD 21029.

**6502 Compiler.** XPLO is a simplified PAS-CAL-type language and is available for the 6502 user with less than 32K of memory. According to the 6502 Program Exchange, XPLO runs 2.5 to 16 times faster than OSI's speedy 8K BASIC. Versions for the 20K Apple II, KIM, TIM, and SYM systems are available for under \$70. The 6502 Program Exchange, 2920 Moana, Reno, NV 89509.

Apple Text Processor. The Apple II Personal Text Processor is a disk-based fast-operating package of chained BASIC programs that allows for the entry, editing and printing of letter and reports. The program includes page numbers and copy identification. It generates its own line feed, or may be operated with normal carriage returns. The

editing functions include line correction, under cursor control, string find routines, and embedded text replacement elements. The program also allows for text merging including text merge in both directions within the text body. Centering and tabulation are also provided. The Apple paddles are used to roll over text and control display speed. The system includes elements for use of multiple or single disk drives and lower case display. \$69.95. Charles Mann and Associates, Micro Software Div., 7594 San Remo Trail, Yucca Valley, CA 92284 (Tel: 714-365-9718).

CP/M Pascal. Pascal/M combines the language power of Pascal with the file-handling capabilities of CP/M. It allows the user to access data files in other languages (such as BASIC) stored under CP/M. Pascal programs can be invoked in CP/M SUBMIT files. The package includes diskette with compiler, interpreter and runtime library: Pascal User Manual, and Pascal/M User Reference Manual. Available on 5½- or 8-inch diskettes. \$350. Manuals only, \$35. Digital Marketing, 2670 Cherry Lane, Walnut Creek, CA 94596 (Tel: 415-938-2880).

TRS-80 Video Plotter. Written for Level-II BASIC, the SIMPLEX VIDEO PLOTTER accepts input in the form of one or two continuous functions, along with the various control parameters and option selections to produce a two-dimensional plot on the screen. Continuous interaction with the user is provided. Automatic scaling is a selectable option as are scan speed and direction. Two visual markers can be placed at any point and the options can be "called" at any time permitting parameters to be changed and a new plot produced. Plot resolution is selectable as is width and height and if zero is included, both x and y axes are displayed. Cassette plus manual is \$22.50. Stephen E. Gregory, 3217 Celanese Rd., Rock Hill, SC 29730.

# HE MICROCOMPONER MARK



# CALIFORNIA

Omega Microcomputers Quality Personal-Business Systems Apple 11 - Alpha Micro 3447 Torrance Boulevard Torrance, CA 91344 (213) 370-1589

Rainbow Computing Complete Apple 11 Line 9719 Rasceda Blvd Northridge. CA 91324 (213) 349-5560

# **FLORIDA**

Computer Age, Inc. Service, Support, Professionalism At a Very Affordable Price 1308 North Federal Highway Pompano Beach, FLA 33062 (305) 946-4999

Computer Center of The Palm Beaches The Microcomputer Specialists 2827 Exchange Court West Palm Beach, FLA 33409 (305) 689-3233

# **MARYLAND**

Comm. Center Inc. Exidy Sorcerer Call Toll Free Laurel Plaza - Rt. 198 Laurel, MD 20810 (800) 638-4486

The Computer Mart We Will Not Be Undersold 560 W 14 Mile Road Clawson, MI 48017 (313) 288-0040

# **NEW JERSEY**

Computer Mart of New Jersey The Microcomputer People (R) 501 Route 27 Iselin, NJ 08830 (201) 283-0600

Dealers: For information about how to have your store listed in THE MICROCOMPUTER MART, please contact POPULAR ELECTRONICS, One Park Ave., New York, N.Y. 10016 • (212) 725-3568



# OSCILLOSCOPE APPLICATIONS & EXPERIMENTS

by Edward M. Noll This book tells you how to get the most performance from your oscilloscope. It starts off with a review of fundamentals and a discussion of the basic types of instruments available. Next, it explains how the scope is used to check a typical audio amplifier and AM/FM receiver, TV receivers in general, and two-way communication systems. The last two chapters are devoted to aspects of dual-trace scopes and applications in digital electronic circuits. The text is well illustrated with equipment photos, circuit diagrams, and actual scope-trace photos.

Published by Howard W. Sams & Co., Inc., 4300 West 62 St., Indianapolis, IN 46268. Soft cover. 223 pages. \$8.95.

# MODERN AMATEUR RADIO LICENSE STUDY GUIDE FOR NOVICE, TECHNICIAN & GENERAL CLASS

by William A. Hunter Hundreds of detailed answers to questions covered by all FCC amateur radio exams in every subject area are given in this new book. In addition to providing help for taking the ham exam, it also provides a comprehensive general introduction to electronics. Part I deals with Novice class exam preparation, while Part II is devoted to Technician and General class exams. The text is profusely illustrated with schematic diagrams, illustrations, and tables and charts.

Published by Tab Books, Blue Ridge Summit, PA 17214. Soft cover. 335 pages. \$6.95.

# DESIGNING MICROCOMPUTER SYSTEMS

by Udo W. Pooch & Rahul Chattergy This microcomputer hardware book provides hobbyists and engineers with the background information needed to build and design microcomputer systems. It discusses microprocessor architecture, I/O ports, interrupt systems, programmable clocks, memory units, etc. Timing diagrams are provided to explain operating sequences in detail. Focus is on the popular 8080, Z80, and 6800 micro-processors. Also covered are designs of interfaces for peripheral devices and information on building microcomputer system kits.

Published by Hayden Book Co., Inc., 50 Essex St., Rochelle Park, NJ 07662. Soft cover. 214 pages. \$8.95.

# THE ARRL ANTENNA ANTHOLOGY

Contained in this large-format, soft-cover

book is a compilation of antenna construction articles for the beginner and experienced radio amateur interested in maximum performance at minimum cost. With the aid of clear and detailed photos and diagrams, the book conveys all the information necessary for building, tuning, and installing more than two dozen antennas. A section is devoted to related equipment, such as bridges, transmatches, etc.

Published by American Radio Relay League, 225 Main, Newington, CT 06111. Soft cover. 151 pages. \$4.00.

# HANDBOOK OF ELECTRONIC COMMUNICATION

by Gary M. Miller

This book covers the basics of radio communication. It leads off with a discussion of noise and bandwidth, proceeding to amplitude modulation transmission and reception. Single-sideband communication is then introduced, followed by frequency modulation transmission and reception. Next comes digital communication. The book closes with a long chapter on television. Fully illustrated throughout, the book has a number of questions and problems keyed to the appropriate chapters for review purposes.

Published by Prentice-Hall, Inc., Englewood Cliffs, NJ 07632. Hard cover. 338 pages. \$14.95.

#### IC CONVERTER COOKBOOK

by Walter G. Jung IC converters are being used in a variety of applications, ranging from digital meters to hospital thermometers. Presented in this book are a multitude of practical circuits to give the reader an understanding of the versatile IC converter. The text begins with data conversion fundamentals and includes explanations of binary and BCD numbering systems. It then proceeds through available data conversion ICs and their specifications. Next comes a focus on voltage and current references used with converters. This is followed by discussing peripheral components used in data conversion and D/A and A/D converters. Also covered are waveform generators, pulse converters, and programmed oscillators

Published by Howard W. Sams & Co., Inc., 4300 West 62 St., Indianapolis, IN 46268. Soft cover. 576 pages. \$13.95.

# **ALL ABOUT TELEPHONES**

by Van Waterford
Just about everything you should know about
your telephone is contained in this handy
new book. Among the subjects covered are
what the FCC says you can and cannot do,
what telephone equipment you can get now,
and what you need to know to use your telephone. As you read this book, you will learn
how each part of your telephone system
works, how telephones and computers work
together, and which FCC rules and regulations apply to you and which apply to the
telephone company and manufacturer.

Published by Tab Books, Blue Ridge Summit, PA 17214. Soft cover. 190 pages. \$4.95.



Ask Yourself . . . Would You Pay \$4,000 For A One-Piece Projection TV When You Can Get Ours For Less Than \$2,000?



- Fast computer designed F1.3 9"
   Fresnel lens with a 12" focal length.
- Walnut Finish Cabinet
- · Compact and easily portable
- Twin Speaker System
- Remote available
- Quality inspected
- 50" Screen
- 67" Screen
- Screen is washable and damage resistant

OTHER MODELS PRICED FROM \$995.00 AND UP

(Limited Dealerships Available)

# Distributed by

TEXAS WHOLESALE ELECTRONICS

A DIVISION OF BURKE INDUSTRIES, INC.

4303 Bryan Street DALLAS, TEXAS 75204

(214) 824-9204

<b></b>		
NAME/TITLE		
COMPANY _		
ADDRESS _		
CITY	STATE_	ZIP
PHONE (	J	

CIRCLE NO. 58 ON FREE INFORMATION CARD

# PROJECT OF THE MONTH

# BY FORREST M. MIMS

# PSEUDORANDOM NUMBER GENERATOR

ANY GAMES and statistical calculations require the generation of random numbers. Spinners and dice are often employed as mechanical random-number generators in games. Software routines are commonly used to generate random numbers for computer games and statistical computations.

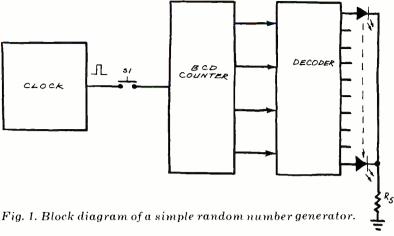
A simple way to generate random numbers electronically is to manually apply a brief burst of high-speed clock pulses to a counter as shown in Fig. 1. Although this method utilizes electronic components, the "random" number selection is in large part dependent upon the interval of time that the switch allowing clock pulses to reach the counter is pressed. Ideally, the clock pulses will occur much too rapidly for the person closing the switch to anticipate the output when the switch is opened.

Figure 2 is a working version of the block diagram shown in Fig. 1. The counter is a 4017 CMOS chip with a built-in decoder that activates one of ten LEDs numbered 0 through 9. The clock could be a 555-timer or simple, two-inverter astable multivibrator. I decided to use an LM331 voltage-to-frequency converter to permit the addition of a gradual slowdown feature that reinforces the impression of randomness in the twicel observer.

in the typical observer.

With a conventional clock circuit, the pulse train to the counter will be interrupted immediately upon the opening of SI, and the random number will be displayed before the operator's finger is lifted from the switch. In the circuit in Fig. 2, however, depressing SI for a second or two charges CI through RI to a voltage less than or equal to the supply voltage. The voltage across CI controls the output frequency of the LM331. Once SI has been released, R2 begins to discharge CI, and the decreasing voltage across CI decreases the oscillation frequency of the LM331.

When the frequency of the LM331 is high, the LEDs connected to the counter switch on and off so rapidly that to the human eye they all appear to be glowing. As the clock slows down, however, the LEDs begin to flicker. Only one LED glows at any instant when the clock rate slows to a few pulses per second. Eventually, C1 is completely discharged, the clock stops and a single LED remains glowing. If the LEDs are arranged in a circle, the overall visual effect is reminiscent of a wheel of fortune.



The critical components in this circuit are C1, R1 and R2. Larger values of C1 and R1 will increase the time required to charge C1 as well as the likelihood that C1 will have charged to a random voltage after S1 has been closed for an arbitrary time. Increasing the value of R2 will increase the time required for the flickering LEDs to gradually settle down, thus enhancing the visual impression of apparent randomness. If R2 is too large, however, C1 may take a long time to fully discharge.

Is the output of this circuit genuinely random? The average of 100 trials should be 4.5 if the resulting numbers are perfectly random. I obtained an average of 4.38, a difference of 2% on the low side. The standard deviation of a perfectly random sample would be 3.03. Mine was 2.95.

Actually, a more careful analysis will reveal that the results are not nearly as random as might be desired. If the results were perfectly random, each of the ten LEDs would be selected an equal number of times or ten times each for a sample of

100 trials. Here are my results:

LED Number: 0 1 2 3 4 5 6 7 8 9

Observed\*: 8 15 8 14 10 8 10 3 12 12

Expected\*: 10 10 10 10 10 10 10 10 10 10

\*Number of times observed or expected in 100 trials

As you can see, my operation of the circuit favored 1, 3, 8 and 9 and discriminated against 0, 2, 5 and especially 7. While Chisquare and other statistical tests can be used to determine how random the selected numbers are, clearly the results are not nearly as random as the simple averaging test initially indicated. Thus, the circuit is called a pseudorandom number generator.

Perhaps you can improve the randomness of the circuit's output by increasing the number of trials and experimenting with the values of *C1*, *R1* and *R2*. You might also want to add a digital readout to the circuit. This can be done by substituting a BCD counter, 7-segment decoder, and 7-segment LED display for the 4017 counter/decoder and string of LEDs.

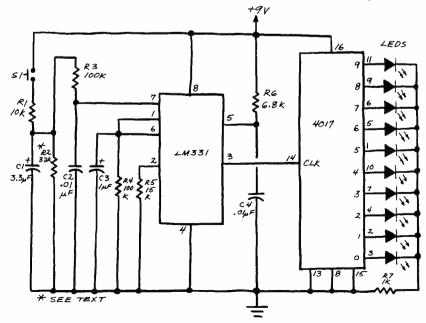


Fig. 2. Schematic diagram for a random generator circuit.

# Popular Electronics®

# **INDEX** VOLUMES 15 AND 16 JANUARY TO DECEMBER 1979

Mo /Pg

(Zitz)

(Burawa)

Audio Power Meter (Hunt)	Oct 62
Out of Tune Correction.	. Nov 6
Car Stereo, A Systems Approach (Rodgers)	Jun. 41
Clipping Indicator to Your Audio Amplifier,	
Add a (Parron)	Nov 75
DB Primer, A (Battle)	. Jul 44
Digital Audio. A Close Look at (Rodgers & Solomon)	Sept 39
Envelope Modification Unit, Build an	Зерт 39
(Barbarello)	Jul 65
Equalization, The Art of (Winer)	.Aug 49
FM Tuning Methods, How Accurate Are	
(Von Recklinghausen)	Jan. 50
	Mar 41
Interpreting Speaker Test Results (Hirsch)	. Mar 55
Polarity Protection for Mobile Equipment	
(Traister) Power Handling Capacity. The Importance	. Jun 49
of (Holl)	.Mar. 59
Signal-Seeking Car Radios. How They Work,	.Wai. 55
Electronic (Carr).	. Jun 51
Speaker Protection Circuit, Build a (Rogalski)	Aug 54
Stereo Parametric Equalizer, Tailor the Sound	
of Your Audio System with This (Roberts)	Sept. 47
Super Discs (Rodgers) Tape Bias Equalization Chart (Stark)	Dec. 71
Tape Bias Equalization Chart (Stark)	May 73
8-Track Timer Simplifies Recording (Farrar) .	Jul 57
COMMUNICATIONS	Mo /Pg
Antenna Gain, How to Determine (Miller)	Jul. 43
	. Jun 80
Antenna Selector Switch, Build a Remote	
(Weisberg)	. Jan 65
CB Antenna with a Field Strength Meter, Tune	
Your (Traister)	. Jun 59
FAX The Quiet Giant (Costigan)	. Dec 39
DB Primer, A (Battle)  Morse A Word, Part One Theory and System	Jul 44
Operation, The (Steber)	Mar. 35
Morse-A-Word, Part Two: Construction, Alignme	nt
	.Apr 57
	May 6
Computer-Aided Morse-Code Practice	
(Mayhugh)	Dec 65
Personal Microwave Communications System, T	
Mini-Wave, Part Two. A (Cooper & Richey)	
Radioteletype Reader for Shortwave Receivers,	
Part 1 Theory and Circuit Operation (Steber) Radioteletype Reader for Shortwave Receivers.	
Part 2 Construction, Calibration and Use	
(Steber)	Dec 75
Scanner Beam Pinpoints the Action (Grove)	.Aug. 44
SW Receiver Tuning Accuracy, How to Improve	
(Hall) .	Oct 80
Transmission-Line Transformers, Design of	
(Hartkopf)	. Apr 47
Upcoming New World of TV Reception, The	
(Solomon)	. May 49
Who's on Those Other Frequencies? (Grove)	Cast Ct
(Grove)	Sept 84
COMPLITEDS	
COMPUTERS	Mo./Pg
Add I O Ports to Microcomputers, How to	
(Mangieri)	Oct 50
DECEMBER 1979	
OLOLINULII 13/3	

**AUDIO** 

Audio Artist The (Barbarello)

Audio "Listening Room" Expanders (Hirsch) ... Feb 41

CP/M The Standard Microcomputer Software	
Interface? (Siegel)	Nov 67
Data Storage Bubble Memories, A New	1404 67
Approach to (Solomon)	Feb 74
Make Your Computer Work as a Control Center	160 /4
(Lewart)	Sept 80
Microcomputer I/O Board Buying Directory	Sept 60
(Staff)	Jun 76
Microcomputer RAM Board Buying Directory	3011 70
(Staff)	Apr 68
Microcomputer ROM Board Buying Directory	Apr 08
(Staff)	Jan 68
Microcomputer. The An Evolving Revolution	Jan 60
in Consumer Electronics (Van Tassel)	. Oct 44
Microcomputer Video Board Buying Directory	. OCI 44
(Staff)	May 74
Computer-Aided Morse Code Practice	IVIAY 74
(Mayhugh)	Dog 65
	Dec. 65 Nov 57
Personal Computers (Berger) TRS-80 Programs Solve Electronics Calculation	
0 . (0	Aug 47
Simple (Babylon)	Aug 47
CONSTRUCTION	Mo Pa
Antenna Selector Switch, Build a Remote	
(Weisberg)	Jan 65
Audio Artist, The (Barbarello)	Dec. 60
Audio Power Meter (Hunt)	Oct 62
Out of Tune Correction	.Nov 6
Clipping Indicator To Your Audio Amplifier, Add a	
(Parron)	Nov. 75
Make Your Computer Work as a Control Center	1404.73
(Lewart)	Sept 80
Controlling DC Power with Pulse-Width Modulation	20
(Kreuter)	.Jun 62
Out of Tune Correction	Sept 6
"Cruisealert" — A 55 MPH Speed-Limit Alarm.	оср. о
	.Feb 57
Dynamic Audio Noise Filter, Build a	.r eb 37
(McNeice & Cota)	Apr. 51
Envelope Modification Unit, Build an	Αрг. 5 г
(Barbarello)	Jul 65
"Fridge Alarm" Stops Food Spoilage, Open-Doo	Jul 05
(Rand)	May 68
Garage Door Closer, An Automatic (Vancura)	Mar 69
Out of Tune Correction	Jul 6
Gas Leak Meter. Portable (Lewart)	Aug 41
Humidity Control, Solid-State (Caristi).	.Nov. 81
In-Circuit Transistor Tester for \$10 Build an	.1404. 01
(Gilder)	Jul 54
Out of Tune Correction	Sept. 6
Out of Tune Correction	Oct 8
Impedance Measurements with This R-F Bridge.	Oct 0
Perform Complete (Morar)	May 63
Lazy-Leads, Build a Pair of (Francisco)	Jun 78
LED Spectrum Analyzer, Build a Hand-held	.Juli 76
	Cont 60
LED Traffic Light. A (Wilkins)	Sept. 62
	Dec 51
Level-Sensing Switch for Sump Pump, Solid State (Windolph)	
	Aug 31
Line-Voltage Compensator (Miller)	May 75
Low-Fuel Indicator, Vehicle (Albing).	.Aug 34
Morse-A-Word, Part One Theory and System	
Operation, The (Steber)	Mar 35
Out of Tune Correction	. ,May 6
Morse A Word, Part Two Construction, Alignmen and Use. The (Steber)	t Apr 57

Computer for a Very Small Business, Choosing a

Computer Printer How to Buy a

.... Nov 53


Nov 63

Multiple Choice Digital Multimeter, Build a		
	. Feb.	63
NASA Motor Control Circuit Cuts Electric Cost (Marks)	Oct.	30
Out of Tune Correction	. Nov	
	Dec	c. €
Pedometer For Joggers, Electronic (Modla)	Aug	42
Polarity Protection for Mobile Equipment		
(Traister)	Jun Jul	
Poor Man's Servant Build the (Lefkowitz) Out of Tune Correction	Sep	
Precision Power Supply for Your Work Bench, A	ОСР	
	Jun.	69
Personal Microwave Communications System, T	ne	
Mini-Wave, Part Two. A (Cooper & Richey)	. Jan	70
Play Video Games with "Scope-Ong"	D	
(Playcan)	Dec	Σt
Part 1 Theory and Circuit Operation (Steber)		39
Radioteletype Reader for Shortwave Receivers.		
Part 2 Construction, Calibration, and Use		
(Steber)		75
Scanner Beam Pinpoints the Action (Grove)	Aug	44
Scorekeeper for Recreation Rooms, Electronic (Fortuna)	Oct	74
Smart Switch, Build a (Fermoyle)	Sept	
Space-Age Electronic Projects For Boats, Part		
(Wright)	Jul	38
Space Age Electronic Projects For Boats, Part 2		
(Wright)	Aug	
Speaker Protection Circuit, Build a (Rogalski) . Stereo Parametric Equalizer Tailor the Sound	Aug	Э4
of Your Audio System with This (Roberts).	.Sept	47
'Super Marker' Build the (Lutus)	.Mar	
Surfer, Build the (Graden)	Jun	64
Timebase for Digital Electronic Clocks, Accurate		
(Kraengel)		76
8-Track Timer Simplifies Recording (Farrar) Transmission Line Transformers, Design of	Jul	5/
(Hartkopf)	. Apr	47
Transistor Tester, Build a Low-Cost	,	
(Miller)	Mar	67
Troubleshooting Analyzer for Automotive Electric		
Systems (Caristi)	Jan Feb	
True RMS Voltmeter, Build a (Metzger)	Apr	
Turn Indicators for Mopeds, Solid State		-
(Bresnick)	May	7 1
Universal Charger for Sealed Rechargeable		
Batteries (Schneider)	.Jul	
	.Jul Jan	
Batteries (Schneider)		
Batteries (Schneider) Universal Electronic Timer, Build a (Robbins)		
Batteries (Schneider) Universal Electronic Timer, Build a (Robbins)  DEPARTMENTS AND	Jan	58
Batteries (Schneider) Universal Electronic Timer, Build a (Robbins)		58
Batteries (Schneider) Universal Electronic Timer, Build a (Robbins)  DEPARTMENTS AND	Jan	58
Batteries (Schneider) Universal Electronic Timer, Build a (Robbins)  DEPARTMENTS AND	Jan	58
Batteries (Schneider) Universal Electronic Timer, Build a (Robbins)  DEPARTMENTS AND COLUMNS  Amateur Radio (Thurber) Setting up Your Station	Jan Mo / Jul	58 Pg
Batteries (Schneider) Universal Electronic Timer, Build a (Robbins)  DEPARTMENTS AND COLUMNS  Amateur Radio (Thurber) Setting up Your Station Those Golden Oldies.	Jan Mo /	58 Pg
Batteries (Schneider) Universal Electronic Timer, Build a (Robbins)  DEPARTMENTS AND COLUMNS  Amateur Radio (Thurber) Setting up Your Station Those Golden Oldies. Computer Bits (Chamberlin)	Jan Mo / Jul Oct.	58 Pg 82 93
Batteries (Schneider) Universal Electronic Timer, Build a (Robbins)  DEPARTMENTS AND COLUMNS  Amateur Radio (Thurber) Setting up Your Station Those Golden Oldies. Computer Bits (Chamberlin) Update on Graphics	Jan  Mo /  Jul  Oct.  Jan	58 Pg 82 93
Batteries (Schneider) Universal Electronic Timer, Build a (Robbins)  DEPARTMENTS AND COLUMNS  Amateur Radio (Thurber) Setting up Your Station Those Golden Oldies. Computer Bits (Chamberlin) Update on Graphics Random Number Generators	Jan  Mo /  Jul  Oct.  Jan  Mar	58 Pg 82 93 87 89
Batteries (Schneider) Universal Electronic Timer, Build a (Robbins)  DEPARTMENTS AND COLUMNS  Amateur Radio (Thurber) Setting up Your Station Those Golden Oldies. Computer Bits (Chamberlin) Update on Graphics Random Number Generators 16-Bit Microprocessors Audio Cassette Recording Formats	Jan  Mo /  Jul  Oct.  Jan  Mar  May  Jul	58 Pg 82 93 88 88 88
Batteries (Schneider) Universal Electronic Timer, Build a (Robbins)  DEPARTMENTS AND COLUMNS  Amateur Radio (Thurber) Setting up Your Station Those Golden Oldies. Computer Bits (Chamberlin) Update on Graphics Random Number Generators 16-Bit Microprocessors Audio Cassette Recording Formats Digital Magnetic Recording	Jan  Mo /  Jul  Oct.  Jan  Mar  May  Jul  Sept.	58 Pg 82 93 87 88 86 86 98
Batteries (Schneider) Universal Electronic Timer, Build a (Robbins)  DEPARTMENTS AND COLUMNS  Amateur Radio (Thurber) Setting up Your Station Those Golden Oldies. Computer Bits (Chamberlin) Update on Graphics Random Number Generators 16-Bit Microprocessors Audio Cassette Recording Formats Digital Magnetic Recording Computer Music	Jan  Mo /  Jul  Oct.  Jan  Mar  May  Jul	58 Pg 82 93 87 88 86 86 98
Batteries (Schneider) Universal Electronic Timer, Build a (Robbins)  DEPARTMENTS AND COLUMNS  Amateur Radio (Thurber) Setting up Your Station Those Golden Oldies. Computer Bits (Chamberlin) Update on Graphics Random Number Generators 16-Bit Microprocessors Audio Cassette Recording Formats Digital Magnetic Recording Computer Music Computer Bits (Solomon)	Jul Oct. Jan Mar . May . Jul Sept. Nov. 1	58 Pg 82 93 88 88 88 98
Batteries (Schneider) Universal Electronic Timer, Build a (Robbins)  DEPARTMENTS AND COLUMNS  Amateur Radio (Thurber) Setting up Your Station Those Golden Oldies. Computer Bits (Chamberlin) Update on Graphics Random Number Generators 16-Bit Microprocessors Audio Cassette Recording Formats Digital Magnetic Recording Computer Music Computer Bits (Solomon) APL S—A Better Language?	Jan  Mo /  Jul  Oct.  Jan  Mar  May  Jul  Sept.  Nov. 1	58 Pg 82 93 86 86 98 110
Batteries (Schneider) Universal Electronic Timer, Build a (Robbins)  DEPARTMENTS AND COLUMNS  Amateur Radio (Thurber) Setting up Your Station Those Golden Oldies. Computer Bits (Chamberlin) Update on Graphics Random Number Generators 16-Bit Microprocessors Audio Cassette Recording Formats Digital Magnetic Recording Computer Music Computer Bits (Solomon)	Jul Oct. Jan Mar . May . Jul Sept. Nov. 1	58 Pg 82 93 86 86 98 110 92 86
Batteries (Schneider) Universal Electronic Timer, Build a (Robbins)  DEPARTMENTS AND COLUMNS  Amateur Radio (Thurber) Setting up Your Station Those Golden Oldies. Computer Bits (Chamberlin) Update on Graphics Random Number Generators 16-Bit Microprocessors Audio Cassette Recording Formats Digital Magnetic Recording Computer Music Computer Bits (Solomon) APL/S—A Better Language? Language Translation Two Graphic Systems Windows in the CRT	Jul Jul Oct. Jan May Jul Sept. Nov. 1 Apr. Apr. Jun. Apr. Aug.	58 Pg 82 93 86 98 91 74
Batteries (Schneider) Universal Electronic Timer, Build a (Robbins)  DEPARTMENTS AND COLUMNS  Amateur Radio (Thurber) Setting up Your Station Those Golden Oldes. Computer Bits (Chamberlin) Update on Graphics Random Number Generators 16-Bit Microprocessors Audio Cassette Recording Formats Digital Magnetic Recording Computer Music Computer Bits (Solomon) APL/S — A Better Language? Language Translation Two Graphic Systems Windows in the CRT Modern Music	Jan  Mo /  Jul Oct.  Jan Mar May Sept. Nov. 1  Apr. Aug. Oct 1	58 Pg 82 93 88 88 86 91 74 100
Batteries (Schneider) Universal Electronic Timer, Build a (Robbins)  DEPARTMENTS AND COLUMNS  Amateur Radio (Thurber) Setting up Your Station Those Golden Oldies. Computer Bits (Chamberlin) Update on Graphics Random Number Generators 16-Bit Microprocessors Audio Cassette Recording Formats Digital Magnetic Recording Computer Music Computer Bits (Solomon) APL / S — A Better Language? Language Translation Two Graphic Systems Windows in the CRT Modern Music Progress on Bubble Memories	Jul Jul Oct. Jan May Jul Sept. Nov. 1 Apr. Apr. Jun. Apr. Aug.	58 Pg 82 93 88 88 86 91 74 100
Batteries (Schneider) Universal Electronic Timer, Build a (Robbins)  DEPARTMENTS AND COLUMNS  Amateur Radio (Thurber) Setting up Your Station Those Golden Oldies. Computer Bits (Chamberlin) Update on Graphics Random Number Generators 16-Bit Microprocessors Audio Cassette Recording Formats Digital Magnetic Recording Computer Music Computer Bits (Solomon) APL/S—A Better Language? Language Translation Two Graphic Systems Windows in the CRT Modern Music Progress on Bubble Memories DX Listening (Hauser)	Jul	58 Pg 82 93 88 88 98 91 74 100 92
Batteries (Schneider) Universal Electronic Timer, Build a (Robbins)  DEPARTMENTS AND COLUMNS  Amateur Radio (Thurber) Setting up Your Station Those Golden Oldies. Computer Bits (Chamberlin) Update on Graphics Random Number Generators 16-Bit Microprocessors Audio Cassette Recording Formats Digital Magnetic Recording Computer Music Computer Bits (Solomon) APL/S — A Better Language? Language Translation Two Graphic Systems Windows in the CRT Modern Music Progress on Bubble Memories DX Listening (Hauser) Fine Arts Shortwave Service	Jan  Mo /  Jul Oct.  Jan Mar May Sept. Nov. 1  Apr. Aug. Oct 1	58 Pg 82 93 87 88 88 98 91 74 100 92 86
Batteries (Schneider) Universal Electronic Timer, Build a (Robbins)  DEPARTMENTS AND COLUMNS  Amateur Radio (Thurber) Setting up Your Station Those Golden Oldies. Computer Bits (Chamberlin) Update on Graphics Random Number Generators 16-Bit Microprocessors Audio Cassette Recording Formats Digital Magnetic Recording Computer Music Computer Bits (Solomon) APL S—A Better Language? Language Translation Two Graphic Systems Windows in the CRT Modern Music Progress on Bubble Memories DX Listening (Hauser) Fine Arts Shortwave Service Intercontinental TV-DX How Many SWLs?	Jan  Mo /  Jul Oct. Jan Mar , Jul Sept. Nov. 1  Apr Jun , Aug , Oct 1 Oec Feb	58 Pg 82 93 87 88 88 98 110 92 86 85
Batteries (Schneider) Universal Electronic Timer, Build a (Robbins)  DEPARTMENTS AND COLUMNS  Amateur Radio (Thurber) Setting up Your Station Those Golden Oldies. Computer Bits (Chamberlin) Update on Graphics Random Number Generators 16-Bit Microprocessors Audio Cassette Recording Formats Digital Magnetic Recording Computer Music Computer Bits (Solomon) APL / Sr. — A Better Language? Language Translation Two Graphic Systems Windows in the CRT Modern Music Progress on Bubble Memories DX Listening (Hauser) Fine Arts Shortwave Service Intercontinental TV-DX How Many SWLs? WARC-79	Jan Mo / Jul Oct. Jan Mar , Jul Sept. Nov. 1 Jun Aug. Oct 1 Dec FebMar ,May Aug. Aug. Aug. Aug. Aug. Aug. Aug. Aug.	58 P9 82 93 88 88 91 74 100 92 86 85 70
Batteries (Schneider) Universal Electronic Timer, Build a (Robbins)  DEPARTMENTS AND COLUMNS  Amateur Radio (Thurber) Setting up Your Station Those Golden Oldies. Computer Bits (Chamberlin) Update on Graphics Random Number Generators 16-Bit Microprocessors Audio Cassette Recording Formats Digital Magnetic Recording Computer Music Computer Bits (Solomon) APL / S — A Better Language? Language Translation Two Graphic Systems Windows in the CRT Modern Music Progress on Bubble Memories DX Listening (Hauser) Fine Arts Shortwave Service Intercontinental TV-DX How Many SWLs? WARC-79 A Survey Of DX Programs	Jul	58 P9 82 93 88 88 91 100 92 86 85 70 92
DEPARTMENTS AND COLUMNS  Amateur Radio (Thurber) Setting up Your Station Those Golden Oldies. Computer Bits (Chamberlin) Update on Graphics Random Number Generators 16-Bit Microprocessors Audio Cassette Recording Formats Digital Magnetic Recording Computer Bits (Solomon) APL-S—A Better Language? Language Translation Two Graphic Systems Windows in the CRT Modern Music Progress on Bubble Memories DX Listening (Hauser) Fine Arts Shortwave Service Intercontinental TV-DX How Many SWLs? WARC-79 A Survey Of DX Programs Revolution By Radio	Jan Mo / Jul Oct. Jan Mar , Jul Sept. Nov. 1 Jun Aug. Oct 1 Dec FebMar ,May Aug. Aug. Aug. Aug. Aug. Aug. Aug. Aug.	58 P9 82 93 88 88 91 100 92 86 85 70 92
Batteries (Schneider) Universal Electronic Timer, Build a (Robbins)  DEPARTMENTS AND COLUMNS  Amateur Radio (Thurber) Setting up Your Station Those Golden Oldies. Computer Bits (Chamberlin) Update on Graphics Random Number Generators 16-Bit Microprocessors Audio Cassette Recording Formats Digital Magnetic Recording Computer Music Computer Bits (Solomon) APL / S — A Better Language? Language Translation Two Graphic Systems Windows in the CRT Modern Music Progress on Bubble Memories DX Listening (Hauser) Fine Arts Shortwave Service Intercontinental TV-DX How Many SWLs? WARC-79 A Survey Of DX Programs	Jul Jul Oct.  Jan Mar Jul Sept. Nov. 1 Jun	58 Pg 82 93 87 88 88 91 74 100 92 86 85 70 92 04
DEPARTMENTS AND COLUMNS  Amateur Radio (Thurber) Setting up Your Station Those Golden Oldies. Computer Bits (Chamberlin) Update on Graphics Random Number Generators 16-Bit Microprocessors Audio Cassette Recording Formats Digital Magnetic Recording Computer Bits (Solomon) APL / S — A Better Language? Language Translation Two Graphic Systems Windows in the CRT Modern Music Progress on Bubble Memories DX Listening (Hauser) Fine Arts Shortwave Service Intercontinental TV-DX How Many SWLs? WARC-79 A Survey Of DX Programs Revolution By Radio Editorial (Salsberg) FCC Power and Challenges A Visit to Japan	Jan Mo / Jul Oct. Jan Mar May Jul Sept. Nov. 1 Aug. Jun. Aug. Jun. Cet 1 Dec Feb Mar. May Aug. Sept. Nov 1	58 P9 82 93 88 88 91 74 100 92 86 85 70 92 04
Batteries (Schneider) Universal Electronic Timer, Build a (Robbins)  DEPARTMENTS AND COLUMNS  Amateur Radio (Thurber) Setting up Your Station Those Golden Oldies. Computer Bits (Chamberlin) Update on Graphics Random Number Generators 16-Bit Microprocessors Audio Cassette Recording Formats Digital Magnetic Recording Computer Music Computer Bits (Solomon) APL/S — A Better Language? Language Translation Two Graphic Systems Windows in the CRT Modern Music Progress on Bubble Memories DX Listening (Hauser) Fine Arts Shortwave Service Intercontinental TV-DX How Many SWLs? WARC-79 A Survey Of DX Programs Revolution By Radio Editorial (Salsberg) FCC Power and Challenges A Visit to Japan The Electronic Activist	Jul Jul Oct.  Jan Marr Jul Sept. Nov. 1  Apr Jun. Aug. Oct 1  Dec  Feb Apr Aug. Nov. 1  Nov. 1  Feb. Mar. May. Aug. Sept. Nov. 1	58 P9 82 93 86 91 92 86 91 92 86 91 92 86 91 92 94 94 94 94 94 94 94 94 94 94 94 94 94
Batteries (Schneider) Universal Electronic Timer, Build a (Robbins)  DEPARTMENTS AND COLUMNS  Amateur Radio (Thurber) Setting up Your Station Those Golden Oldies. Computer Bits (Chamberlin) Update on Graphics Random Number Generators 16-Bit Microprocessors Audio Cassette Recording Formats Digital Magnetic Recording Computer Music Computer Bits (Solomon) APL / S — A Better Language? Language Translation Two Graphic Systems Windows in the CRT Modern Music Progress on Bubble Memories DX Listening (Hauser) Fine Arts Shortwave Service Intercontinental TV-DX How Many SWLs? WARC-79 A Survey Of DX Programs Revolution By Radio Editorial (Salsberg) FCC Power and Challenges A Visit to Japan The Electronic Activist 1979¹,	Jan Mo / Jul Oct. Jan Mar May Jul Sept. Nov. 1 Local Topic Sept. Nov. 1	58 P9 82 93 86 91 92 86 91 92 86 91 92 94 94 94 94 94 94 94 94 94 94 94 94 94
Batteries (Schneider) Universal Electronic Timer, Build a (Robbins)  DEPARTMENTS AND COLUMNS  Amateur Radio (Thurber) Setting up Your Station Those Golden Oldies. Computer Bits (Chamberlin) Update on Graphics Random Number Generators 16-Bit Microprocessors Audio Cassette Recording Formats Digital Magnetic Recording Computer Music Computer Bits (Solomon) APL / S — A Better Language? Language Translation Two Graphic Systems Windows in the CRT Modern Music Progress on Bubble Memories DX Listening (Hauser) Fine Arts Shortwave Service Intercontinental TV-DX How Many SWLs? WARC-79 A Survey Of DX Programs Revolution By Radio Editorial (Salsberg) FCC Power and Challenges A Visit to Japan The Electronic Activist 1979¹; Holography-Video and Audio	Jul Jul Oct. Jan Mar Jul Sept. Nov. 1 Jun Sept. Nov. 1 Jun Jun Jun Sept. Aug. Aug. Sept. Sept. Mar Jun Sept. Aug. Aug. Aug. Aug. Aug. Aug. Aug. Aug	58 Pg 82 93 88 88 91 74 100 92 86 85 70 92 04 1.4 4 9.4 4 9.4 4 9.4
Batteries (Schneider) Universal Electronic Timer, Build a (Robbins)  DEPARTMENTS AND COLUMNS  Amateur Radio (Thurber) Setting up Your Station Those Golden Oldies. Computer Bits (Chamberlin) Update on Graphics Random Number Generators 16-Bit Microprocessors Audio Cassette Recording Formats Digital Magnetic Recording Computer Bits (Solomon) APL/S — A Better Language? Language Translation Two Graphic Systems Windows in the CRT Modern Music Progress on Bubble Memories DX Listening (Hauser) Fine Arts Shortwave Service Intercontinental TV-DX How Many SWLs? WARC-79 A Survey Of DX Programs Revolution By Radio Editorial (Salsberg) FCC Power and Challenges A Visit to Japan The Electronic Activist 1979''s Holography-Video and Audio Electronics Parts Dearth	Jul Oct.  Jun Marry Jul Sept. Nov. 1  Sept. Nov. 1  Jun. Aug. Oct 1  Dec  Feb. Mar. Nov 1  Jun. Aug. Aug. Aug. Aug. Aug. Aug. Aug. Aug	82 87 89 88 88 80 88 80 88 80 88 80 88 80 88 80 88 80 88 80 80
Batteries (Schneider) Universal Electronic Timer, Build a (Robbins)  DEPARTMENTS AND COLUMNS  Amateur Radio (Thurber) Setting up Your Station Those Golden Oldies. Computer Bits (Chamberlin) Update on Graphics Random Number Generators 16-Bit Microprocessors Audio Cassette Recording Formats Digital Magnetic Recording Computer Bits (Solomon) APL / S — A Better Language? Language Translation Two Graphic Systems Windows in the CRT Modern Music Progress on Bubble Memories DX Listening (Hauser) Fine Arts Shortwave Service Intercontinental TV-DX How Many SWLs? WARC-79 A Survey Of DX Programs Revolution By Radio Editorial (Salsberg) FCC Power and Challenges A Visit to Japan The Electronic Activist 1979¹, Holography-Video and Audio Electronics Parts Dearth Unsung Electronics inventors	Jan Mo / Jul Oct. Jan Mar May Jul Sept. Nov. 1 Dec Feb Mar. Nov. 1 Dec Feb Mar. Jun Jan Aug. Sept. Nov. 1 Jan Aug. Sept. Jan Jun Jun Jun Jun Jun Jun Jun Jun Jun Ju	82 82 82 83 84 84 85 86 86 86 87 87 87 87 87 87 87 87 87 87 87 87 87
Batteries (Schneider) Universal Electronic Timer, Build a (Robbins)  DEPARTMENTS AND COLUMNS  Amateur Radio (Thurber) Setting up Your Station Those Golden Oldies. Computer Bits (Chamberlin) Update on Graphics Random Number Generators 16-Bit Microprocessors Audio Cassette Recording Formats Digital Magnetic Recording Computer Music Computer Bits (Solomon) APL/S—A Better Language? Language Translation Two Graphic Systems Windows in the CRT Modern Music Progress on Bubble Memories DX Listening (Hauser) Fine Arts Shortwave Service Intercontinental TV-DX How Many SWLs? WARC-79 A Survey Of DX Programs Revolution By Radio Editorial (Salsberg) FCC Power and Challenges A Visit to Japan The Electronic Activist 1979') Holography-Video and Audio Electronics Parts Dearth Unsung Electronics Inventors The TV Piggybacking Furor	Jul Oct.  Jun Marry Jul Sept. Nov. 1  Sept. Nov. 1  Jun. Aug. Oct 1  Dec  Feb. Mar. Nov 1  Jun. Aug. Aug. Aug. Aug. Aug. Aug. Aug. Aug	82 82 82 83 84 84 85 86 86 86 87 87 87 87 87 87 87 87 87 87 87 87 87
DEPARTMENTS AND COLUMNS  Amateur Radio (Thurber) Setting up Your Station Those Golden Oldies. Computer Bits (Chamberlin) Update on Graphics Random Number Generators 16-Bit Microprocessors Audio Cassette Recording Formats Digital Magnetic Recording Computer Bits (Solomon) APL / S — A Better Language? Language Translation Two Graphic Systems Windows in the CRT Modern Music Progress on Bubble Memories DX Listening (Hauser) Fine Arts Shortwave Service Intercontinental TV-DX How Many SWLs? WARC-79 A Survey Of DX Programs Revolution By Radio Editorial (Salsberg) FCC Power and Challenges A Visit to Japan The Electronic Activist 1979¹; Holography-Video and Audio Electronics Parts Dearth Unsung Electronics Inventors The TV Piggybacking Furor Everything's Coming Up Computers A Sixty-Year Old Electronics Publishing	Jan Mo / Jul Oct. Jan Mar May Jul Sept. Nov. 1 Dec Feb Mar. Nov. 1 Lange Sept. Nov. 1 Aug. Sept. Nov. 1 Aug. Sept.	Pg 8290 889 88 88 86 86 88 86 86 88 86 86 86 86 87 92 86 87 92 92 93 94 94 94 94 94 94 94 94 94 94 94 94 94
DEPARTMENTS AND COLUMNS  Amateur Radio (Thurber) Setting up Your Station Those Golden Oldies. Computer Bits (Chamberlin) Update on Graphics Random Number Generators 16-Bit Microprocessors Audio Cassette Recording Formats Digital Magnetic Recording Computer Music Computer Bits (Solomon) APL'S—A Better Language? Language Translation Two Graphic Systems Windows in the CRT Modern Music Progress on Bubble Memories DX Listening (Hauser) Fine Arts Shortwave Service Intercontinental TV-DX How Many SWLs? WARC-79 A Survey Of DX Programs Revolution By Radio Editorial (Salsberg) FCC Power and Challenges A Visit to Japan The Electronic Activist 1979'; Holography-Video and Audio Electronics Parts Dearth Unsung Electronics Inventors The TV Piggybacking Furor Everything's Coming Up Computers A Sixty-Year Old Electronics Publishing Heritage	Jan Mo / Jul Oct. Jan Mar May Jul Sept. Nov. 1 Jun. Aug. Oct 1 Jun. Aug. Oct 1 Jun. Aug. Aug. Feb Mar Aug. Jun. Sept. Nov 1 Jan Aug. Sept. Jan Aug. Jun. Jun Aug. Sept. Oct	86 88 88 88 88 88 88 88 88 88 88 88 88 8
DEPARTMENTS AND COLUMNS  Amateur Radio (Thurber) Setting up Your Station Those Golden Oldies. Computer Bits (Chamberlin) Update on Graphics Random Number Generators 16-Bit Microprocessors Audio Cassette Recording Formats Digital Magnetic Recording Computer Bits (Solomon) APL / S — A Better Language? Language Translation Two Graphic Systems Windows in the CRT Modern Music Progress on Bubble Memories DX Listening (Hauser) Fine Arts Shortwave Service Intercontinental TV-DX How Many SWLs? WARC-79 A Survey Of DX Programs Revolution By Radio Editorial (Salsberg) FCC Power and Challenges A Visit to Japan The Electronic Activist 1979¹; Holography-Video and Audio Electronics Parts Dearth Unsung Electronics Inventors The TV Piggybacking Furor Everything's Coming Up Computers A Sixty-Year Old Electronics Publishing	Jan Mo / Jul Oct. Jan Mar May Jul Sept. Nov. 1 Dec Feb Mar. Nov. 1 Lange Sept. Nov. 1 Aug. Sept. Nov. 1 Aug. Sept.	82 86 85 86 87 87 88 88 88 85 87 88 88 88 88 85 87 89 88 88 88 85 87 89 89 88 88 85 87 89 89 89 89 89 89 89 89 89 89 89 89 89

Jun 87

Dec 88

(Hauser)



f you've missed any of the previously published issues of Popular Electronics Magazine a wide selection is still available. Copies may be ordered for issues published during the past 12 months. In the event a particular issue ordered is out of print your payment will be returned promptly.


Order by mailing \$3.00 per copy (postage & handling included) to Popular Electronics, P.O. Box 278, Pratt Station, Brooklyn, N.Y.

(Outside U.S.A copies are \$4.00 each)

Please be sure to enclose payment and identify the specific issues you wish



Experimenter's Corner (Mims)			Three-Dimensional Resistor Quiz	
Analog Computer Circuits, Part 1			(Seaver)	Sept. 88
Eavesdropping on Light			Upcoming New World of TV Reception, The (Solomon)	May 49
Analog Sample/Hold Circuit	Apr	. 76	TV-Receiver Problems, Ten Uncommon	
The Analog Comparator			(Davidson)	
The Digital Comparator LED Bargraph Display Chips	Jul	. 68	TRS-80 Programs Solve Electronics Calculations Simple (Babylon)	
LED Bargraph Display Chips	.Aug	. 60	What is the Voltage? (Fox)	.Mar. 72
Missing-Pulse Detectors	.Sept	. 89		
Voltage-To-Frequency Converters Frequency-To-Voltage Converters			PRODUCT TEST REPORTS	Mo./Pg
Modifying Calculators			PRODUCT TEST REPORTS	MO./Pg
Project Of The Month (Mims)			Ace Audio Model 4000 Subsonic Filter	Jul 3
A High-Resolution LED Display			Advent "Powered Advent" Speaker System	
Experimental Solid-State Oscilloscope Miniature DC-DC Converter			Aiwa Model AD-6900 Cassette Deck	.Sept. 2
Binary Hi-Lo Game			Akai Pro-1000 Stereo Tape Recorder	
High-Current LED Pulser	Jul	. 90	B.I.C. Model T-2 Cassette Deck B & K Precision Model DP50 Digital Probe	
A "Matchbox" LED Oscillioscope			Carver C-4000 Preamplifier with	. оор о
Tri-State LED Demonstrator			"Sonic Hologram" (Rodgers)	May 2
Universal Tri-State Tone Generator CMOS Tone Sequencer			Compucolor II Model 4 Personal Computer	
Pseudorandom Number Generator			System	
Solid State (Garner)			Denon DP-2500 Record Player	
Those Versatile Multis			Dynaco Stereo 150 Power Amplifier Kit	Jun. 2
Down Nostalgia Lane		. 00	Electra Bearcat 250 Scanning Monitor	
A New Tonearm	Jan	. 20	Empire EDR 9 Phono Cartridge Eumig Model CCD Cassette Deck	
Playing By the Numbers and Other	_		Fisher Model ST 460 Speaker System	
Ruminations			H H Scott Model 480A Integrated Amplifier	Mar. 2
The Automation of Tape			H.H Scott Model Pro 100B Speaker System	
Audio's Winter Wonderland			Hitachi HMA-7500 Stereo Power Amplifier	
On Facing the Music	Jun	. 20	Kenwood Model KT-917 FM Tuner	
Being Re-Created Equal			Out of Tune Correction	
Stereo Scene (Rodgers)	Aug	. 20	Koss CM / 530 "Mirror Image" Bookshelf	
Giving the System a Fighting Chance			Speaker System	
Adventures with Ambience			Lafayette BCR-101 AM/CW SSB Receiver	
Specifications and Beyond			Lectrotech Model PPI-400	
opecifications and beyond if	Dec	10	McKay Dymek Model DR33C Communication	
			Receiver	
FEATURES			Nakamichi Model T-100 Audio Analyzer	
	Mo./	D	Ohio Scientific Superboard II Computer	Mar. 76
AND TOTORIALS	MO./	Pg.	Ohm I Speaker System	Sept. 3
Add I/O Ports to Microcomputers, How to			Optonica Model SA-5901 AM/FM Stereo Reciever:	Sent 2
(Mangieri)	.Oct	50	Ortofon Concorde 30 Phono Cartridge	
Antenna Gain, How to Determine (Miller)	Jul.	43	Philips Model AF877 Semiautomatic Record	
Antenna Matching Quiz (Balin)			Player	
Audio "Listening-Room" Expanders (Hirsch) Calculating Capacitive Reactance Made Easy	.Feb.	. 41	Pioneer Model TVX-9500 TV Sound Tuner	
(Block)	Jun.	. 79	Realistic SCT-30 Stereo Cassette Deck	
Car Stereo, A Systems Approach (Rodgers)		41	Realistic Model DX-300 Communication	
Computer for A Very Small Business. Choosing a			Receiver	.Nov. 98
(Zitz)			Amplifier C3A	. Jan. 28
Data Storage Bubble Memories, A New Approach			Sabtronics Model 8100 Frequency Counter	.May 83
(Solomon)			Sanyo Model TP 1030 Direct-Drive Turntable	
DB Primer, A (Battle)			Shure M95HE Stereo Phono Cartridge	.Aug. 24
Determining ''555'' Duty Cycles (Walmann) Digital Audio, A Close Look at	Jun.	. 00	Headphones	.Jun. 32
(Rodgers & Solomon)	Sept.	39	Teac Model 124 Stereo Cassette Deck	
qualization, The Art of (Winer)			Technics Model RF-M33 Cassette Deck	
AX: The Quiet Giant (Costigan)	.Dec.	. 39	Yamaha Model C-4 Preamplifier	.Nov. 26
M Tuning Methods, How Accurate Are (Von Reklinghausen)	Jan.	50		
lome Projection Color TV, The Big Picture Is				
Here (Jensen)			TEST EQUIPMENT AND	
nnovations in Speaker Design (Tlamsa) nterpreting Speaker Test Results (Hirsch)			TV SERVICING	Mo /Pg
Aicrocomputer RAM Board Buying Directory	IVICII.	55		
(Staff)	Apr.	68	CB Anethna with a Field-Strength Meter,	
Microcomputer ROM Board Buying Directory			Tune Your (Traister)	
(Staff)	.Jan.	68	Gas Leak Meter, Portable (Lewart)	Aug. 4
Consumer Electronics (Van Tassel)	Oct.	44	Build an (Gilder)	Jul 5
Aicrocomputer I/O Board Buying Directory			Out of Tune Correcton	Sept.
(Staff)	Jun.	76	Out of Tune Correction	Oct
Aicrocomputer Video Board Buying Directory		7.4	Impedance Measurements With the R-F Bridge, Perform Complete (Morar)	May 6
(Staff)	. May	/ 4	Lazy-Leads, Build a Pair (Francisco)	
(Pepper)	Sept.	69	LED Spectrum Analyzer, Build a Hand-Held	
IASA Motor Control Circuit Cuts Electric Cost			(Pfeiffer & Eppler)	.Sept. 6
(Marks) Out of Tune Correction			Multiple-Choice Digital Multimeter, Build a (Bailey)	Feb 6
Out of Tune Correction Precision References for Current & Voltage	140	v. 0	Precision Power Supply for Your Work Bench.	
(Carr)	.Nov.	87	A Simple (Hoffart)	Jun. 6
Personal Computers (Berger)	.Nov.	57	Precision References for Current & Voltage	
Pot Quiz (Balin)	Jul	56	(Carr)	
Power-Handling Capacity, The Importance of (Holl)	.Mar	59	Transistor Tester, Build a Low-Cost	
Signal-Seeking Car Radios-How They Work,			(Miller)	
Electronic (Carr)			Troubleshooting Analyzer for Automotive Electric	3
Super Discs (Rodgers)	.Dec	7 1	System (Caristi)	
W Receiver Tuning Accuracy, How to improve (Hall)	Oct	80	TV-Reciever Problems, Ten Uncommon	د . ابل ۱ ع
est Your Electronics Ingenuity (Fleagle)			(Davidson)	Oct. 5





# ATTENTION ELF OWNERS: QUEST SUPER BASIC

Quest, the leader in inexpensive 1802 systems announces another first. Quest is the first com pany worldwide to ship a full size Basic for 1802 systems. A complete function Super Basic by Ron Cenker including floating point capability with scientific notation (number range  $\pm$  .17E<sup>38</sup>). 32 bit integer  $\pm$  2 billion, Multi dim arrays. String arrays. String manipulation, Cassette I/O, Save and load. Basic. Data and machine language programs and over 75 Statements, Functions and Operators

Easily adaptable on most 1802 systems. Requires 12K RAM minimum for Basic and user programs. Cassette version in stock now. ROM versions coming soon with exchange privilege allowing some credit for cassette version

\$40.00

Super Basic on Cassette

Tom Pittman's 1802 Tiny Basic Source listing now available. Find out how Tom Pittman wrote Tiny Basic and how to get the most out of it Never offered before \$19.00 S-100 Slot Expansion \$9.95

Coming Soon: Assembler and Editor; Elf II Adapter Board. High resolution alpha/numerics with color graphics expandable up to 256 x 192 resolution for less than \$100.

16K Dynam. RAM bd. expand. 32K; less than \$150

A 24 key HEX keyboard includes 16 HEX keys plus load, reset, run, wait, input, memory pro-tect, monitor select and single step. Large, on

board displays provide output and optional high and low address. There is a 44 pin standard connector slot for PC cards and a 50 pin connec-

tor slot for the Quest Super Expansion Board

Power supply and sockets for all IC's are included in the price plus a detailed 127 pg. instruction manual which now includes over 40 pgs. of software info. including a series of lessons to

help get you started and a music program and

Many schools and universities are using the Super Elf as a course of study. DEM's use it for

Remember, other computers only offer Super Elf features at additional cost or not at all. Compare

before you buy. Super Elf Kit \$106.95. High address option \$8.95, Low address option \$9.95. Custom Cabinet with drilled and labelled plexiglass front panel \$24.95. Expansion Cabinet

Battery Memory Saver Kit \$6.95. All kits and options also completely assembled and tested

Questdata, a 12 page monthly software publica-

tion for 1802 computer users is available by subscription for \$12.00 per year.

Tiny Basic Cassette \$10.00, on ROM \$38.00,

original Elf kit board \$14.95. 1802 software; Moews Video Graphics \$3.50, Games and Music

room for 4 S-100 boards \$41.00. NiCad

training and research and development

graphics target game

# RCA Cosmac Super Elf Computer \$106.95

Compare features before you decide to buy any other computer. There is no other computer on the market today that has all the desirable bene-fits of the **Super Elf** for so little money. The Super Elf is a small single board computer that does many big things. It is an excellent computer for training and for learning programming with its machine language and yet it is easily expanded with additional memory, Full Basic, ASCII Keyboards, video character generation, etc.

Before you buy another small computer, see if it includes the following features. ROM monitor State and Mode displays; Single step; Optional address displays. Power Supply: Audio Amplifier and Speaker: Fully socketed for all IC's: Real cost of in warranty repairs. Full documentation

The Super Elf includes a ROM monitor for proloading, editing and execution with SINGLE STEP for program debugging which is not included in others at the same price. With SINGLE STEP you can see the microprocessor chip operating with the unique Quest address and data bus displays before, during and after executing in-structions. Also, CPU mode and instruction cycle are decoded and displayed on 8 LED indicators.

An RCA 1861 video graphics chip allows you to connect to your own TV with an inexpensive video modulator to do graphics and games. There is a speaker system included for writing your own music or using many music programs already written. The speaker amplifier may also be used to drive relays for control purposes

# \$3.00, Chip 8 Interpreter \$5.50. Super Expansion Board with Cassette Interface \$89.95

This is truly an astounding value! This board has been designed to allow you to decide how you want it optioned. The Super Expansion Board comes with 4K of low power RAM fully addressable anywhere in 64K with built-in memory protect and a cassette interface. Provisions have been made for all other options on the same board and it fits neatly into the hardwood cabinet alongside the Super Elf. The board includes slots for up to 6K of EPROM (2708, 2758, 2716 or TI 2716) and is fully socketed. EPROM can be used for the monitor and Tiny Basic or other purposes.

A IK Super ROM Monitor \$19.95 is available as an on board option in 2708 EPROM which has been preprogrammed with a program loader/editor and error checking multi-file cassette read/write software, (relocatible cassette file) another exclusive from Quest. It includes register save and readout, block move capability and video graphics driver with blinking cursor. Break points can be used with the register save feature to isolate program bugs quickly, then follow with single step. The Super Monitor is written with

subroutines allowing users to take advantage of monitor functions simply by calling them up Improvements and revisions are easily done with the monitor. If you have the Super Expansion Board and Super Monitor the monitor is up and running at the push of a button

Other on board options include Parallel Input and Output Ports with full handshake. They allow easy connection of an ASCII keyboard to the input port. RS 232 and 20 ma Current Loop for teletype or other device are on board and if you more memory there are two \$-100 slots for static RAM or video boards. Also a 1K Super Monitor version 2 with video driver for full capability display with Tiny Basic and a video interface board Parallet I/O Ports \$9.85, RS 232 \$4.50, TTY 20 ma I/F \$1.95, S-100 \$4.50. A 50 pin connector set with ribbon cable is available at \$12.50 for easy connection between the Super Elf and the Super Expansion Board.

Power Supply Kit for the complete system (see Multi-volt Power Supply below).

Multi-volt Computer Power Supply By 5 amp,  $\pm$  18v .5 amp, 5v 1.5 amp, -5v.5 amp, 12v .5 amp, -12 option.  $\pm$  5v,  $\pm$  12v are regulated. Kit \$29.95. Kit with punched frame \$37, 45, \$4.00 shipping. Woodgrain case \$10.00, \$1.50 shipping

60 Hz Crystal Time Base Kit \$4.40

Converts digital clocks from AC line frequency to crystal time base. Outstanding accuracy. Kit includes: PC board, IC, crystal, resistors, capacitors and trimmer

Same day shipment. First line parts only Factory tested. Guaranteed money back Quality IC's and other components at factory prices.

# INTEGRATED CIRCUITS

7400TTL	LM320K-5 1 50	CD4021 1.25			EL	.EC	TRONICS
7400N 17 7402N 18	LM323K-5 5 95 LM320K-12 1 50	CD4021 1.25 CD4022 1.10 CD4023 28	21L02-1	1,18			RESISTORS 14 watt 5%
7404N 19 7409N 23	LM320K-15 1 50 LM320T-5 1 60	CD4024 75 CD4025 28	21F02	1.25	222		10 per type 03 1000 per type 012 25 per type 025 350 piece pack
7410N 18 7414N 70	LM320T-8 1 60 LM320T-12 1 50	CD4026 2 00 CD4027 .66	2104A-4 2107B 4	4.95		50 75	100 per type U15 5 per type 6 /5
7420N 18	LM320T-15 1 60 LM324N 1 15	CD4028 85 CD4029 1 02	2111-1 2112-2	3 75 3 95	N82S129 3	1.75 1.75	% watt 5% per type 05 KEYBOAROS
7422N 39 7430N 20	LM339N 1 55	CD4030 45 CD4035 1 02	2114L-1 2114L-3	7 40 7 90	N82S136 8	75	56 key ASCII keyboard kit \$67.50 Fully assembled 77.50
7442N 50 7445N 69	LM340K-5 1 35 LM340K-8 1 35	CD4040 1 02	4116 2513B	10 95 6 30	DMB577 2 8223 2	90	53 key ASCII keyboard kit 60 00 Fully assembled 70.00 Enclosure 14 95
7447N 60 7448N 69	LM340K-12 1.35 LM340K-15 1.35	CD4042 85 CD4043 85	MM5262 MM5280	3.00	OLLO .		LEDS
7450N 18 7474N 35	LM340K-24 1 35 LM340T-5 1 25	CD4044 85 CD4046 1 67	MM5320	9 95	CONNECTORS 30 pin edge 2	50	Red T018 15 Green, Yellow T018 20
7475N 49 7485N 88	LM340T-8 1 25	CD4049 45 CD4050 49	MM5330 PD411D-3	4 00	100 pin edge 4		Jumbo Bod 20
7489N 1.85 7490N 43	LM340T-15 1 25 LM340T-18 1 25 LM340T-24 1 25	CD4051 1 13 CD4060 1.42	PD411D-4 P5101L	5 00 13.95	100 pin edge WW 5	5 25	Green, Orange, Yellow Jumbo 25 Clipite LEO Mounting Clips 8/\$1.25
7492N 43 7493N 43	LM340T-24 1 25 LM343H 4 50	CD4066 71 CD4068 40	4200A 82S25	9 95 2 90	IC SOCKETS		(specify red, amber, green, yellow, clear)
7495N 69	LM350 7.50 LM370 1.15	CD4069 40 CD4070 50	91L02A HD0165-5	1 50 6 95	Solder Tin Low Pro	1UP	CONTINENTAL SPECIALTIES In stock Complete line of breadboard test equip
74100N 90 74107N 35	LM377 3.00 LM379 5.00	CD4071 28 CD4072 28	MM57100 GIAY38500-1	4 50 9 95	8 15 22 14 14 24	30 35 42	MAX-100 8 digit Freq. Ctr. \$128.95
74121N 34 74123N 59	LM380N 1.00	CD4073 28 CD4075 28	MCM6571A 9368	9 95 3 50	16 16 28	.42 58	OK WIRE WRAP TOOLS in stock Portable Mullimeter \$18.00
74125N 45 74145N 69	LM381 1 60 LM382 1 60	CD4076 1 45	410D 416	10.00	18 27 36 20 29 40 2 level 14 pil 44 20	57	SPECIAL PRODUCTS
74150N 95 74151N 69	LM703H 40 LM709H 28	CD4078 40 CD4081 .28		10 00			MM5865 Stopwatch Timer 9 00 PC board 7 50
74154N 1 00 74157N 69	LM723H/N 50 LM733N 67	CD4082 28 CD4116 47	MM5314	3 <b>90</b> 4 00	PIN PIN		Switches Mam Pushbutton 27
74161N 87 74162N 87	LM741CH 35 LM741N 32	CD4490 5.50 CD4507 1.00	MM5315 MM5369	2 10		86	Encoder HD0165-5 6 95
74163N 87 74174N 96	LM747H/N 75 LM748N 35	CD4508 4 25 CD4510 1 02	MM5841 MM5865	7 95	18 57 40	1 23	3 Digit Universal Counter Board Kit
74175N 90	LM1303N 1 75 LM1304 1 10	CD4511 94 CD4515 2.52	CT7001 CT7010	5.80	CRYSTALS		Operates 5- 18 Wolt DC to 5 MHz typ 125" LED display 10.50
74190N 1 15 74192N 87	LM1305 1 27 LM1307 2.00	CD4516 1 10 CD4518 1 02	CT7015 MM5375AA.N	7 25	2 MHz	4 50 4 50	Paratronics 100A Legic Analyzer Kit 5224.00
74193N 85 74221N 2.00	LM1310 2.75	CD4520 1 02	MM5375AG/N 7205	4 90	4 MHz 5 MHz	4 25 4 25	Model 10 Trigger
74298N 1.65 74365N 66	LM1800 1 75	CD4528 79	7207 7208	16.50 7.50 15.95	10 MHz 18 MHz	4 25	Model 150 Bus
74366N 66 74367N 66	LM1812 7 50 LM1889 3 00	CD4553 3 50 CD4566 2 25	7209 DS0026CN	4 95		3 90	Grabber Kit \$369.00 Sinclair 3½ Digli
74LS00 TTL	LM2111 1 75 LM2902 1 50	CD4583 4 50 CD4585 1 10	DS0056CN MM53104	3 75 2 50	32758 MHz	4 00	Multimeter \$59 95 Clock Calendar Kit \$23 95
74LS00N 35 74LS02N 35	LM3900N 60 LM3905 1.75	CD40192 3 00 74C00 28	MICROPROCI		3 5795 MHz 2 0100 MHz	1 20	2.5 MHz Fraquency Counter Kil \$37.50
74LS04N 35 74LS05N 35	LM3909N .89 MC1458V 50	74C04 40 74C10 28	6800	17 50 18 75	2 097152 MHz	4 50	30 MHz Frequency Counter Kil \$47.75
74LS08N 35 74LS10N 35	NE550N 1 00 NE555V 39	74C14 2 10 74C20 28	6802 8080A	8 95	3 2768 MHz	4 50 4 50	TRANSFORMERS 6V 300 ma 3 25
74LS13N 55 74LS14N 1 10	NE556A 85 NE565A 1.00	74C30 28 74C48 1 95	8065 2 <b>80</b>	14.75	5 185 MHz	4 50	12 Volt 300 ma transformer 1 25
74LS20N 35 74LS22N 35	NE566V 1 50 NE567V 1 00	74C74 75 74C76 1.40	Z80A 8212	19 75 2 90	6 5536 MHz	4 50 4 50	12 6V CT 600 ma 3 75 12V 250 ma wall plug 2 95
74LS28N 41	NE570B 5 00 781.05 60	74C90 1 15 74C93 1 40	8214 8215	8 00 2 90	18 432 MHz	4 25 4 50	12V CT 250 ma wall plug 3 50 24V CT 400 ma 3 95
74LS30N 35 74LS33N 75	78L08 60 78M05 85	74C154 3.00 74C160 1.44	8224 8228	2 90 5 35	22 1184 MHz	4 50	10V 1 2 amp wall plug 4 85 12V 6 amp 12 95 12V 500 ma wall plug 4 75
74LS38N 55 74LS74N 1 25	75108 1 75 75491CN 50	74C175 1 35 74C192 1 65	8251 8253	8 50 15 00	KEYBOARO ENCOC	DERS	12V 1 amp wall plup 6 50
74LS75N 1 00 74LS90N 85	75492CN 55	74C221 2 00	8255 8257	9 25	AY5-2376 AY5-3600	\$12 50 17 95	12V 3 amp wall plug 8 50
74LS93N 70 74LS95N 1 10	75494CN 89	74C906 75	8259 1802CP	19.50	74C922 74C923	5 50	DISPLAY LEOS MAN1 CA 270 2 90
74LS107N 45 74LS112N 45	A to D CONVERTER 80388 4 50		plas 1802DP	13 95	HD0165-5	6 95	MAN3 CC 125 39 MAN72/74 CA/CA 300 1 00
74LS113N 35 74LS132N 89	8700CJ 13 95 8701CN 22 00	74C923 5 50 74C925 6 95	plas 1861P	17 95	D Connectors RS2	32	DL704 CC 300 1 25 DL707/DL707R CA 300 1 00
74LS136N 45 74LS151N 85	8750CJ 13 95 LD130 9 95	74C926 6 95 74C927 6 95	CDP1802CD	19 95	OB25P DB25S	2 95 3 95	DL727/728 CA CC 500 1 90 DL747/750 CA CC 600 1 95
74LS155N 85 74LS157N 85	9400CJV/F 7 40	INTERFACE	CDP1802D CDP1861	25 00 12 <b>9</b> 5	Cover	1 50	DL75D CC 600 1 95 FND359 CC 357 70
74LS162N 1 15 74LS163N 1 15	ICL7103 9 50 ICL7107 14 25	8095 65 8096 65	6820 6850	9 95 12 95	RS232 Complete S DE9S	1.95	FND500/507 CC/CA 500 1 35 FND503/510 CC/CA 500 90
74LS174N 2 00 74LS190N 1 06	CMOS CD34001 Fair. 50	8097 55 8098 65	6502 6504	12 50 16 50	DA15P DA15S	2 10 3 10	FND800:807 CC/CA 800 2 20 3 digit Bubble 60
74LS221N 1 95	CD4000 15	8T09 1 25 8T10 4 50	6522	13 60	TRANSISTORS		4 digit Bubble 80
74LS258N .67 74LS367N 1.35	CD4001 28 CD4002 28	8T13 3 00 8T20 5 50	UART/FIFO AY5-1013	5 50	2N1893 2N222A	40 27	DG8 Fluorescent 1 75 DG10 Fluorescent 1 75
LINEAR	CD4006 1 10 CD4007 28	8T23 3 10	AY5-1014 3341	5 50 7 50 6 95	2N2369 2N2904A	30 20	5 digit 14 pin display 1 90 NSN69 9 digit display 60
CA3045 90 CA3046 1 10	CD4008 28 CD4009 45	BT25 3 20	PROM	0 33	2N2907A	25 40	7520 Clairex photocells 39 TIL311 Hex 9 50
CA3081 1 80 CA3082 1 90	CD4010 45 CD4011 28	8726 1.69 8728 2.75	1702A	3 95	2N3053 2N3638	25	MAN3640 CC 30 1 10 MAN4610 CA 40 1 20
CA3089 2 95 LM301AN/AH 35	CD4012 .28 CD4013 .39	8T97 1 69 8T98 1 69	2708 2716T1	10 50 29 50	2N3643 2N3904	25 18	MAN4640 CC 40 1 20 MAN4710 CA 40 96
LM305H 87 LM307N 35	CD4014 1 00 CD4015 1 00	MOS MEMORY	2716 Intel 2732	48 00 115 00	2N3906 2N3055	18 69	MAN4740 CC 40 1 20 MAN664D CC 56 2 95
LM308N 89 LM308K 1.50	CD4016 45 CD4017 1 05	RAM 2101-1 3.95	2758 8741A	22 50 85 00	2N4400 2N4401	.75	MAN6710 GA 60 1 35 MAN6740 CC 60 1 35
LM311H/N 90	CD4018 94 CD4019 45	2102-1 95	8748 8748-8	75.00 60.00	2N4402 TIP31	20 60	MA1002A 8.95
LM317T/K 3.75 LM318 1.35	CD4020 1 02	2102AL-4 1 25 2102AN-2L 1 60 21L02-1 1 18	8755A N82S23	65 00 2 95	TIP33A	1 00	MA1012A 8.95 102P3 transformer 2.25
		F.FDE.1 1 10					

# Rockwell AIM 65 Computer

6502 based single board with full ASCII keyboard and 20 column thermal printer. 20 char. al-phanumeric display. ROM monitor, fully expand-able. \$375.00. 4K version \$450.00. 4K Assem-bler \$85.00. 8K Basic Interpreter \$100.00. Power supply assy. in case \$60.00. AIM 65 in thin briefcase with power supply \$485.00

Not a Cheap Clock Kit \$14.95 Includes everything except case, 2-PC boards, 6-.50" LED Displays, 5314 clock chip, trans-

former, all components and full instructions.

Orange displays also avail. Same kit w/.80' displays. Red only. \$21.95 Case \$11.75

Video Modulator Kit Convert your TV set into a high quality monitor without affecting normal usage. Complete kit with full instructions

# S-100 Computer Boards

8K Static RAM Kit Godbout	\$135.00
16K Static RAM Kit	265.00
24K Static RAM Kit	423.00
32K Dynamic RAM Kit	310 00
32K Static RAM Kit	\$475.00
64K Dynamic RAM Kit	470.00
8K/16K Eprom Kit (less PROMS)	\$89.00
Video Interface Kit	\$139.00
Motherboard \$39. Extender B	oard \$8.99

79 IC Update Master Manual \$35.00 Complete IC data selector, 2500 pg. master reference guide. Over 50,000 cross references. Free update service through 1979. Domestic postage \$3.50. No foreign orders.

Auto Clock Kit

DC clock with 4,50° displays. Uses National MA-1012 module with alarm option. Includes light dimmer, crystal timebase PC boards. Fully regulated, comp. instructs. Add \$3.95 for beau-

\$17.95

\$26 95 Stopwatch Kit Full six digit battery operated 2-5 volts 3.2768 MHz crystal accuracy. Times to 59 min., 59 sec., 99 1/100 sec. Times std., split and Taylor, 7205 chip, all components minus

tiful dark gray case. Best value anywhere

P.O. Box 4430C Santa Clara, CA 95054 For will call only: (408) 988-1640

2322 Walsh Ave

NiCad Battery Fixer/Charger Kit

Opens shorted cells that won't hold a charge and then charges them up. all in one kit w/full parts and instructions

PROM Eraser

case. Full instructions

Will erase 25 PROMs in 15 minutes. Ultraviolet, assembled

Hickok 31/2 Digit LCD Multimeter

Batt/AC oper. 0.1mv-1000v. 5 ranges. 0.5% accur. Resistance 6 low power ranges 0.1 ohm-20M ohm. DC curr. 01 to 100ma. Hand CD displays, auto zero, polarity, overrange \$69.95

Digital Temp. Meter Kit \$34.00 Indoor and outdoor. Switches back and forth Beautiful. 50" LED readouts. Nothing like it available. Needs no additional parts for complete, full operation. Will measure - 100° to +200°F, tenths of a degree, air or liquid Beautiful woodgrain case w/bezel \$11.7 \$11.75

TERMS: \$5.00 min. order U.S. Funds. Calif residents add 6% tax. BankAmericard and Master Charge accepted. Shipping charges will be added on charge cards.

FREE: Send for your copy of our NEW 1979 QUEST CATALOG. Include 28¢ stamp.



# Zilog Z8000/1 \$195.00 16 Bil CPU with segmented address space to 6 Megabytes. Z8000/2 \$150.00 16 Bil CPU with non segmented address space to 64K bytes. Z80-CPU 2.5 Mhz \$.9.95 | Z80-DMA 2.5 MHz \$26.85 | Z80-CPU 4.0 MHz \$11.95 | Z80A-DMA 4.0 MHz \$33.60 | Z80A-PIO 4.0 MHz \$53.40 | Z80A-SiO/O 1.0 MHz \$39.50 | Z80A-DMA 4.0 MHz \$39.50 | Z80A-DMA 4.0 MHz \$39.50 | Z80A-DMA 4.0 MHz \$39.50 | Z80A-CPC 2.5 MHz \$3.6.00 | Z80A-CPC 4.0 MHz \$3.6.00 | Z80A-CPC 4.

# MICROPROCESSOR CHIP SETS

Part No	Price	Part No	Price
8080A	B-95 \$5.	95 6800	6.95
8085	12.95	6802	11.95
8212	3.45	6810	3.95
8214	3.95	6820	3.95
8216	3.25	6821	3.95
8224	2.95	6850	4.25
8226	2.25	6852	3.95
8228	3.98	SCP1802LE	0.05
8238	4.75	SCP1824LE	9.95 3.50
8251	5.75	SCP1852LE	1.50
8253	14.95	SCP1853LE	1.45
8255	5.75	SCP1854LE	6.95
8257	10.95	SCP1856LE	1.95
8259	14.95	SCP1858LE SCP1859LE	1.95 1.50

# Metal Power Transistors Homotaxial - Best Quality

.65	60V	NPN	TO-66
.69	70V	NPN	TO-3
1.50	160V	NPN	TO-3
1.95	50V	NPN	TO-3
1.95	100V	NPN	TO-3
2.50	160V	NPN	TO-3
	.69 1.50 1.95 1.95	.69 70V 1.50 160V 1.95 50V 1.95 100V	.69 70V NPN 1.50 160V NPN 1.95 50V NPN 1.95 100V NPN

Universal SCR C106D .34 5.0 AMP 400V TO-220

# EPROM'S **Special**of the Month

C1/UZA-6	34.95
256 x 8 1.5 us	
C2708	\$9.95
1K x 8 450 ns	

TMS2716 \$34.95 \$29.95 16K (2K x 8) 450 ns (3 power supplies) T.I. Version

C2716/TMS2516 \$49.95 \$47.95 16K (2K x 8) 450 ns

(Single 5V supply - Intel version)

# "TTL" We are overstocked - SPECIAL OFFER Major Manutaclurer TTL

7401N	09	Quad 2 Input Nand gate o c
7430N	16	8 Input nand gate
7437N	19	Quad 2 input nand buffer
7440N	12	Dual 4 input nand buffer
7443N	35	Excess 3 to decimal decoder
7450N	12	Exp. dual 2 i 2 input and or invertigate
7453N	12	Exp. 4 - 2 input and or invertigate
7460N	12	Dual 4 inpui expander
7464N	09	4-2-3-2 Input and or invertigate
7465N	09	4-2-3-2 Input and or invertigate o/c
7482N	29	2 Bit binary full adder
74156N	24	Dual 2 to 4 line decoder/demultiple er o/c
74176N	29	Presettable decade counter
74182N	29	Look ahead carry generator
74195N	29	4 Bit Parallel in parrallel out s/r
74H02N	09	Quad 2 input nor gate
74H03N	09	Qual 2 input nand gate o/c
74H05N	09	Hex inverter o c
74H12N	09	Triple 3 input hand gate o c
74H15N	09	Triple 3 input and gate 0/c
74H73N	09	Dual J K Master slave flip flop
74H65N	09	4-2-3-2 Input and or invert
74H113N	15	Dual J-K neg edge trig flip flop
74H114N	15	Dual J-K neg edge frig flip flop
74H181N	15	4 Bit arithmetic logic unit

# 1979 IC MASTER

Complete integrated Circuit data selector Master guide to the latest LC sincluding microprocessors and consumer circuits

\$29.95

2500 pages

pages "New Special Offer" \$27.95

# MOS MEMORIES

Z80-SIO/2 2.5 MHz \$36.00 Z80A-SIO/2 4.0 MHz \$39.50

MOS Stati	c RAM's	
Part No.	Pric	e
2101 1K 22 PIN	\$21-08	\$1.95
2102LFPC K 350NS (Low Power)		\$1.19
2102-1PC 1K 450NS	\$.89	0.94
P2111-25 250 ns (256 x 4)		\$2.50
P2112-35 350 ns (256 x 4)		\$2.50
2114	\$3.99	\$ 5.75

MOS Dynamic RAM's		
Part No.	Price	
4K 4027 4K (4K ± 1) 300NS 16 PIN	\$3.50	
16K 416-5	\$10.95	
TMS4060-30 4K (300 NS) 22 PIN	\$3.95	
TMS4060-20 4K (200 NS) 22 PIN	\$4.95	

Part No. Price
AY5-1013A \$4.50
AY3-1015 \$5.50
1K CMOS RAM

Part No. Price 5101 \$4:50 \$3.95

SHIFT REGISTERS

341PC \$4.95 3342PC \$4.9

341APC \$5.95 3347PC \$4.9

# L.E.D. LAMPS LED209 T-1 3mm Red LED211 T-1 3mm Green LED212 T-1 3mm Yellow

LEDE	16	1 - 1 Simili Tello	9.9	. 13
LED2	222	T = 1 3/4 5mm R T = 1 3/4 5mm G T = 1-3/4 5mm Y	reen	
		DISPLAYS		
MAN74A	300	Common Cathode		\$0.99
FND357	375	Common Cathode	5.1 RE	\$1.09
FND500	500	Common Cathode	51 90	\$1.09
FND507	500	Common Anode	SLHC	51 09
FND560	500	Common Anode (high brightness)	SLAC	\$1.29
FND567	500	Common Cathode (high brightness)		51 29
DL 747	630	Common Anode	DIS	\$2 30

# Texas Instruments Low Profile Sockets

Lowest prices anywhere for the highest quality, an unbeatable combination.

Over one million pieces in stock				
Price	Contacts	Price		
08	22 PIN	22		
12	24 PIN	24		
14	28 PIN	28		
18	40 PIN	40		
.20				
	98 12 14 18	Price Contacts 08 22 PIN 12 24 PIN 14 28 PIN 18 40 PIN		

# VOLTAGE REGULATORS

7800UC Series Positive 1 AMP (TO-220 Plastic) 5 6, 8, 12, 15, 18, 24, Voll

50 99

Data Available on Request

## High Current (TO-3)

MINIMUM ORDER \$10.00 • ADD \$2.00 TO COVER POSTAGE & HANDLING

	78H05SC	54 92	5 volts/5 amps
	78H12SC	\$5.07	12 volls/5 amps
	78H15SC	\$5 07	15 volts/5 amps
	78P05SC	\$7.56	5 volts/10 amps
its	78HGKC	\$5.75	5V-24V/5A Positive Adjustable
115	79HGKC	\$8 32	- 24V to 2 11V/5A Negative Adjustable
	SH1605	\$12 22	3V-30V/5A Adj Step Down Switching
est	SH1705	\$7.56	5V/5A Fixed Positive

Prices in this ad are valid only until Nov. 30 1979



# P.O. BOX 1035 FRAMINGHAM, MASSACHUSETTS 01701


Over-The-countersales, 12 Mercer Rd, Natick, Mass 01760 Behind Zayres on Rte, 9 Telephone Orders & Enquiries (617)879-0077

IN CANADA

5651 FERRIER ST MONTREAL, QUEBEC H4P 2K5 Tel:(514)735-6425 4800 DUFFERIN ST. DOWNSVIEW. ONTARIO M3H 5S9 Tel: (416) 661-1115 BAXTER CENTRE 105C BAXTER ROAD OTTAWA. ONTARIO K2C:3P2 Tel: i613i820-9471

3070 KINGSWAY VANCOUVER. B.C. V5R 5J7 Tel: (604) 438-3321





# We bought 350,000 LED's. And you get the savings. greens, yellows, orange.

medium, large. Bags of 25 - mixed \$2.75. That's only 11¢ each. Compare this bargain up to twice our price

#### **FACTORY PRIME**

5BI - Polar LED 59¢ ea. or 10 for \$5

# LAB-BENCH VARIABLE POWER SUPPLY KIT

5 to 20 VDC at 1 AMP. Short circuit protected by current limit. Uses IC regulator and 10 AMP Power Darlington Very good regulation and low ripple. Kit includes PC Board, all parts, large heatsink and shielded transformer, 50 MV, TYP Regulation. \$15.99 KIT

### LED BAR GRAPH AND ANALOG METER DRIVER

New from National Semi. #LM3914. Drives 10 LED directly for making bar graphs, audio power meters, analog meters. LED oscilloscopes, etc. Units can be stacked for more LED's. A super versatile and truly remarkable IC. Just out!

SPECIAL PRICE: \$3.99 INCLUDES 12 Page Spec. Sheet

#### **CLOCK MODULE OPTIONS** MA1008 A and D MA1013

es and opt for all options Includes:

push huttons

toggle

1 10K pot

Alarm Parts (including high impedence transducer) Much more efficient that

Transducer Only (unbelievably loud!) \$1.10

# WORKS IN TRS-80 OR APPLE II

16K X 1 Bits 16 Pin Package Same as Mostek 4116-4, 250 NS access, 410 NS cycle time. Our best price yet for this state of the art RAM 32K and 64K RAM boards using this Chip are readily available. These are new fully guaranteed devices by a

**VERY LIMITED STOCK!** 

# 16K DYNAMIC RAM CHIP

major m

MAGAZINE SPECIAL" - 8/\$79.50

MA1013

BRAND NEW!

# NATIONAL SEMICONDUCTOR COLOSSUS JR." JUMBO CLOCK MODULE

\$8.50 ASSEMBLEDI NOT A KIT!

PANUFACTURER'S CLOSEOUT!

ASSEMBLEDI NOT A KIT!

PERFECT FOR USE WITH A TIMEBASE.

WITH A TIMEBASE.

Bright 4 digit 0.7" LED Display Complete-Add only Transformer and Switches 24 Hour Alarm Signal Output 12 Hour Real Time Format 50 or 60 Hz Operation

# **Digital Research: Parts**

P.O. BOX 401247 • GARLAND, TEXAS 75041 • (214) 271-2461

### SONY 23 WATT AUDIO AMP MODULE

#STK-054, 23 WATTS SUPER CLEAN AUDIO, 20 HZ to 100 KHZ ± 2 DB. HYBRID, SILICON, SELF-CONTAINED MODULE. ONLY 134 x 21/2 IN. WITH DATA

COMPARE AT UPTO TWICE OUR PRICE! \$899 each

#### 60 Hz CRYSTAL TIME BASE \$4.95 (Complete Kil)

Uses MM5369 CMOS divider IC with high accuracy 3.579545 MHZ Crystal. Use with all MOS Clock Chips or Modules, Draws only 1.5 MA. All parts, data and PC Board included, 100 Hz. same as above, except \$5.95

#### FAIRCHILD PNP

SUPER TRANSISTOR" 2N4402 TO-92 Plastic, Silicon PNP Driver High Current, VCEO-40 HFE-50 to 150 at 150 MA. FT-150 MHZ. A super "BEEFED-UP" Version of the 8 FOR \$1 19

### MICRO MINI TOGGLE SWITCHES 6 for \$5 with hardware.

Sound Activated Switch not a kit. Already assembled. Clap your hands and turn on lights music boxes, coffee pots, etc. Full spec, sheet with each unit.

69¢ ea. 10 for \$5.50

# JUMBO IC ASSORTMENT

All new not rejects. BIG computer mfg. Surplus. Some standard marked, many house numbered, TTL, DTL, LINEAR. All prime. 1st line

50 for \$1.59 500 for \$12.95

# TOSHIBA POWER AUDIO AMP

5.8 WATTS RMS Typical Output. 50 to 30,000 HZ ±3 DB. For CB's, tape decks, PA's, etc. Works off of a single supply voltage from 10.5 to 18 VDC, 10 Pin plastic DIP with special built in heat sink tab. Perfect for use on 12VDC. \$399 With Data.

TERMS: Add 50¢ postage, we pay balance. Orders under \$15 add 75¢ handling. No C.O.D. We accept Visa, MasterCharge and American Express cards. Tex. Res. add 5% Tax. Foreign orders (except Canada) add 20% P&H. 90 Day Money Back Guarantee on

Write for our free catalog full of many useful bargains

# Radio Shack — Your No. 1 Parts Place The Company of the Property of the Proper Low Prices and New Items Every Day

Low-Power Schottky ICs

Low

- 100% Prime
- Guaranteed Specs

mproved 5-volt logic devices use Schottky diode technology for minimum propagation delay and high speed at minimum power.

Туре	Cat. No.	ONLY
74LS00 74LS02 74LS04 74LS04 74LS10 74LS10 74LS13 74LS20 74LS32 74LS31 74LS73 74LS74 74LS75 74LS76 74LS93 74LS76 74LS93 74LS123 74LS161 74LS157	276-1900 276-1902 276-1904 276-1908 276-1910 276-1911 276-1913 276-1913 276-1915 276-1915 276-1917 276-1918 276-1919 276-1921 276-1921 276-1922 276-1922 276-1923 276-1924 276-1924 276-1925 276-1925 276-1925 276-1927 276-1930 276-1931 276-1932 276-1932 276-1932 276-1932 276-1932 276-1932 276-1932 276-1932 276-1932 276-1932 276-1932 276-1934 276-1934 276-1936 276-1936 276-1937 276-1938 276-1938 276-1938 276-1938 276-1944	49 59 59 59 59 59 59 59 59 69 59 1 29 99 1 149 149 149 149 15 19 239

# 4000-Series CMOS ICs

Type	Cat. No.	EACH
4001 4011 4012 4013 4017 4020 4021 4023 4028 4028 4046 4511 4049 4050 4050 4050 4070 4070 4070 4070 4070	276-2401 276-2411 276-2413 276-2413 276-2417 276-2420 276-2420 276-2423 276-2428 276-2449 276-2449 276-2449 276-2449 276-2450 276-2450 276-2450 276-2450 276-2450 276-2450 276-2450 276-2450 276-2450 276-2450 276-2450 276-2450 276-2450 276-2450	.69 .69 .79 .169 .1.69 .1.69 .1.29 .1.29 .1.89 .1.89 .1.89 .1.39 .79 .1.49 .1.39

All Prime from Major Semiconductor Manufacturers. Specs and Pin Out Diagram Included with Each Device.

# MC14553 3-Digit BCD Counter IC

199

CMOS chip replaces over 8 separate ICs in a digital display circuit. Input pulse shaping. Master reset pin. 16-pin DIP 276-2498

# RAM Memory ICs

2102 1024 x 1 Array. Low-cost static memory chip 16-pin DIP. Buy 8 and save! 2 49 Fa or 8/14 95 2114L 1024 x 4 Array, NMOS static RAM, 18-pin DIP, 276-2504 10.99

# **NEW!** Silicon Solar Cells





Convert light to electrical power. All deliver 0.45V at rated current. Use several in series/ parallel for higher voltages or current 276-122. ½ 3" cell. Rated 500 mA 276-123. Full 3" cell. Rated 1 amp

# **NEW!** Switches



69



Submini Push Switches. One red. one black. SPST momentary contacts rated 0.5A, 125VAC. Normally open. 275-1571 Pkg. 2/1.69

 B
 Compact Lever Switches. 6A at 125VAC SPST. 275-257.
 2

 DPDT. 275-259.
 2

# **NEW!** BNC Connectors



B Type UG-88 Male BNC. No soldering!

Screws onto standard coax cable. Plated

For RG-58/U Cable. 278-103. For RG-59/U Cable. 278-104.

# **Hall-Effect Sensors**



98 Pkg. of 3

# Open-Collector Output

Detects magnetic fields electronically, 750 gauss 'on' threshold. Constant amplitude independent of frequency. Similar to type ULN 3006. Ideal for tachs, position sensing, pulse counting 5 to 16V supply TD-92 case. With data. Pkg. nt 3/

Pkg. nf 3/1.98

# **BIFET Op Amps**





Low As

Feature very high input impedance, low noise. Fast 13VµS slew rate is ideal for low TIM distortion audio amplifiers. Internally compensated. Up to ± 18V supply.

[A] LF 353N. Dual BIFET Op amp 8-pin DIP 276-1715. 1.

B TL 084C. Quad BIFET Op amp. 14-pin
DIP. 276-1714. 2.

# SN-76477 "Music Synthesizer" IC



# Unique LEDs



A Tri-Color. Displays red, green, yellow. Uniform light output of 0.6 mcd. Forward voltage 2.2VDC. Max. current 25mA. T1-3/4

276-035

Red Flasher. Operates directly from 5VDC power source. Pulse rate: 3 Hz. Max current. 20 mA at 5VDC 276-036

1.6

# LED Bar/Dot Display Driver



LM3914N. Features 10 adjustable analog steps. bar or dot display mode. Current-regulated LED ouputs. 8 to 25VDC supply. 18-pin DIP. 276-1707 . . . . . . . . . 3.49

18-pin DIP. 270-1707.

LM3915N. As above but with 3 dB log steps. 3.49

# AC and DC Relays



SPST Solid State AC Relay. Handles 24 to 280VAC at up to 1.5A compatible control input. 1500VRMS isolation

199

B 12VDC SPDT. Silver-plated contacts: 1A

# Manufacturer's Data Books



Low As

Need Info? — Find it at Radio Shack!

A) Motorola RF Data Manual. Power and small-signal RF transistors hybrid amplifier modules more. 62-1380 4.95
B) Motorola Low-Power Schottky TTL. Data and diagrams plus selection guide for choosing best device. 62-1381 3.95
C) Linear Applications, Vol. 2. Latest data, diagrams, applications briefs and articles Indexed. 62-1374 2.95
D) CMOS Integrated Circuits, Covers 74C. CD4000-series with complete data, diagrams. Cross referenced. 62-1375 3.95
E) Memory Data Book. Complete into on MOS and bipolar memory components, support circuits. 62-1376 3.95

# 4" Cooling Fan

Super Quiet Operation



Ideal for cooling power supplies, microcomputers, hi-fi and Ham gear. Delivers up to 70 CFM. Diecast venturi. U.L. recognized motor. For 120VAC, 60 Hz. 273-241

12/24-Hr. LCD Clock Module



24-Hour Alarm Shows Time/Day/Date


**Actual Size** 

Complete clock module — just add switches and battery! 0.25° LCD display has built-in backlight, alarm set, PM and snooze indicators. Operates up to a year on single 1.5V battery. Accuracy: ± 13 seconds per month. 277-1005. 19.95

WHY WAIT FOR MAIL ORDER DELIVERY? IN STOCK NOW AT OUR STORE NEAR YOU!



**OVER 7000 LOCATIONS IN 40 COUNTRIES** 



# ETCON AC/DC Voltage Tester

- High visibility voltage Indicator 120, 208 to 240, 277, 440 to 600 VAC, 120, 240, 400, 600 VDC.
- Positive or negative DC pole identified by neon lamps.
- Provision for quick prod storage in
- Case serves as prod holder for one-hand operation. Self-extinguishing, high-impact case for long life.
- · Continuous duty rated thru 480V. Dimensions: 4 9/16" x 2-1/16"x 7/8". Color: Orange.

VT200



\$12.95

25 PIN-D SUBMINIATURE

# **Custom Cables & Jumpers**



DB 25 S	eries Cables	6
Cable Length	Connectors	Price
4 Ft.		\$15 95 ea.
4 Ft	1-DP25P/1-25S	\$16.95 ea
4 ft	2-DP25S	\$17.95 ea
Din J	umpers	

Part No.	Cable Length	Connectors	Price
DB25P-4-P	4 Ft.	2-DP25P	\$15 95 ea.
DB25P-4-S	4 Ft	1-DP25P/1-25S	\$16.95 ea
DB25S-4-S	4 ft	2-DP25\$	\$17.95 ea
	Dip J	umpers	
DJ14-1	1 11.	1 14 Pin	\$1.59 ea
DJ16-1	1 ft	1-16 Pin	1 79 ea
DJ24-1	1 11	1-24 Pin	2 79 ea
DJ14-1-14	1 11.	2-14 Pin	2.79 ea.
DJ16-1-16	1 ft.	2-16 Pin	3 19 ea
DJ24-1-24	1 ft	2-24 Pin	4.95 ea
For Custom C	ables & Jumpers S	ee JAMECO 1979 (	ataing for Price

4	(Meets RS232)		
PART NO.	DESCRIPTION	PRICE	
0825P	PLUG (as pictured)	\$2.95	
08255	SOCKET	3.50	
0851226-1	CABLE COVER for DB25P or DB25S	1.75	
D825P-831	PLUG - Right Angle - P.C. Mount	4.95	
DR25S-831	SDCKET - Right Angle - P.C. Mount	5 25	



.156 Spacing-Tin-Double Read-Out Bifurcated Contacts Fits .054 to .070 P.C. Boards

PART NO.	DESCRIPTION	PRICE
15/30 SE	15/30 Contacts - solder eyelet	
18/36 SE	18/36 Contacts - solder eyelet	
22/44 SE	22/44 Contacts - solder eyelet	2.95
22/44 WW	22/44 Contacts — wire wrap	3.95
50/100 WW	50/100 Contacts - wire wrap (R681-1).	
	(.125 Spacing)	6.95

# Jumbo 6-Digit Clock Kit

- . Four .630"ht, and two .300"ht. common anode displays
  Uses MM5314 clock chip
  Switches for hours, minutes and
  Hours easily viewable to 30 feet
  Simulated wainut case

- Simulated walnut case 115 VAC operation 12 or 24 hour operation includes all componen Sizes 6% x 3% x 1%

JE747.....\$29.95



- **JE701**
- Bright 300 ht. comm, cath-odd display
  Uses MMS314 clock chip
  Switches for hours, minutes and hold modes
  Hrs, easily viewable to 20 ft,
  Simulated walnut case
   115 V AC operation
   12 or 24 hr, operation
   Incl. all components, case & wall transformer
   Size, 6 X" x 3-1/8" x 1 X"

# 6-Digit Clock Kit \$19.95

# new Micro-Miniature



- · Printed Circuit Board Mount
- Size: 1" x 1-3/16" x 1-3/16"

Micro-Miniature Joystick ....\$4.95

Land Artic

# Digital Stopwatch Kit

- Use Intersit 7205 Chip
- · Plated thru double-sided P.C. Board · LED display (red)
- Times to 59 min. 59.59 sec. with auto reset
- · Quartz crystal controlled
- Guarta Crystal Controlled

   Three StoDwatches in one: single event, split (cummulative) & taylor (sequential timing)

   Uses 3 penilte batteries

   Size: 4.5" x 2.15" x .90"

JE900 \$39.95

# solida/addos SUPPORT DEVIC CPU B- Bit Input/Output Princhy Interrupt Control Bi- Directional Bus Driver Clock Generator/Bliver Sus Driver System Controller Prog. Comm 120 (USART) Prog. Johannia Timer \$ 7.95 3,49 4 95 5.95 7.95 7.95 MM5230N 8228 8251 8251 8253 8255 8257 8259 MC681 MC682 MC686 MC688 Z80(78

2554	CIOCK GENELATOLIBRIAL	2-32			- ROM'S
8226	Bus Driver	3,49	2513(2140)	Character I	Generator(upper case)
8228	System Controller Bus Driver	4 95	2513(3021)		Generator(lower case)
8238	System Controller	5.95	2516	Character !	
8251	Prog. Comm 1/0 (USART)	7.95	MM5230N		lead Only Memory
8253	Prog. Interval Timer	14 95	WHITE SOM	2000 01 7	ideo only members
8255	Prog Periph 1/0 (PPI)	9.95			RAM'S
9257	Prog DMA Control	19.95	1101	256X1	Static
1259	Prog Interrupt Control	19.95	1103	102411	Dynamic
	- 6800 6800 SUPPORT DEVICES		2101(8101)	256X4	Static
IC6800	MPU	\$14.95	2102	1D24x1	Static
1C6802CP	MPU with Clock and Ram	24.95	21102	1024X1	Static
#C6810AP1	128x8 Static Ram	5,95	2111(8111)	25684	Stanc
4C6821	Periph Inter Adapt (MC6820)	7.49	2117	256x4	Static MOS
AC6828	Priority Interrupt Controller	12.95	2114	102414	Static 450ns
AC6830L6	1024X8 Bit ROM (MC68A30 8)	14.95	2114L	102484	Static e50ns low power
AC6850	Asynchronous Comm Adapter	7.95	2110-3	1024X4	Static 300ns low power
C6852	Synchronous Serial Data Adapt.	9.95	2114L-3	1D24X4	
MC6860	0-600 pps Oinital MODEM	12.95	5101		Static 300ns tow power
PC6862	2400 bps Modulator	14 95		256x4 4096x1	Static
(C6880A	Quad 3-State Bus Trans (MC8T26)	2.25	5280/2107		Dynamic
- MICA	OPROCESSOR CHIPS-MISCELLANEO		7489	16K4	Static
80(780C)	CPU	\$14.95	74\$200	256×1	Static Tristate
80A(780-1)		16 95	93421	256X1	Static
OP1802	CPU	19.95	UPD414	460	Dynamic 16 pin
650	MPU	19.95	(MK4027)		
502	CPII	11.95	UP0416	16K	Dynamic 16 pin 250ns
035	8-Bit MPU w. clock. RAM, 1/0 lines	19 95	(MK4116)	410	Static
8085	CPU	19 95	TM54044-	48	STATIC
M59900JL	16-Bit MPU w haidware, multiply	19 93	45NL TMS4045	1024X4	Static
WOSSOME	& divide	49 95	2117		
	SHIFT REGISTERS	-9 93	2117	16,384×1	
IM500H			A 44 - F D C C	Destro	(house marked) Dynamic
	Dual 25 Bit Dynamic	\$.50	MM5262	2KX1	Dynamic
IM503H	Dual 50 Bri Dynamic	.50			PROM'S
M504H	Qual 16 Bit Static	.50	1702A	2048	FAMOS
tM506H	Dual 100 Bit Static	.50			
IM510H	Dual 64 Bit Accumulator	.50	2716 INTEL	16K*	EPROM
MM5016H	500/512 Bit Dynamic	.89	TMS2516	16K.	EPROM
504T	1024 Dynamic	3.95	(2716)		single +5V power supply
518	Hex 32 Bit Static	4.95	TMS2532	41008	EPROM
522	Qual 132 Bit Static	2.95	2708	8K	EPROM
524	512 Static	99	2716 T.I	16K**	EPROM
525	1024 Dynamic	2 95			ortages5V - 5V 12
527	Dual 256 Bit Static	2 95	5203	2048	FAMOS
528	Dual 250 Static	4,00	6301-1(7611)		Tristate Bipolar
529	Dual 240 Bit Static	4.00	6330-1(7602)		Open C Bipolar
532	Quad 80 Bit Static	2.95	82523	32×8	Open Collector
341	Fifto	6.95	82S115	4096	Bipotar
74LS670	4X4 Register File (TriState)	2.49	825123	32X8	Tristate
			74186	512	TTL Open Collector

74186 74188 74\$28

MICROPROCESSOR COMPONENTS

M-Z80 M-CDP1802 M-2650

MICROPROCESSOR MANUAL

- ROM'S -

\$1 49

9 95

14 95

#### JE600 HEXADECIMAL **ENCODER KIT**

UART'S -



- FEATURES:
   Full 8 bit latched output for micro

FULL 8 BIT LATCHED DUTPUT-19 KEYBOARD

....\$59.95 Hexadecimal Keypad only ... . \$14.95

#### DIGITAL THERMOMETER KIT



- •Dual sensors—switching control for in-door/outdoor or dual monitoring «Continuous LED. 8" in: display «Continuous LED. 8" in: display «Accuracy: 2.1" nominal •Set for Fahrenheit or Celsius reading •Sim. walnut case. AC well adapter incl. Size 3.114" A +6.518" WAI 1.318" D

JE300 ......\$39.95

# 62-Key ASCII Encoder Keyboard Kit



The JE610 62-Key ASCII Encoder Keyboard Kit can be Interfaced into most any computer system. The JE610 Kit comes computer system. The JE610 Kit comes complete with an industrial grade keyboard switch assembly (62 keys), IC's, sockets, connector, electronic components and a double-sided printed wiring board. The keyboard assembly requires +5V @ 150mA and −12V @ 10mA for operation.

- Fully buffered
- Fully buffered
   2 user-define keys provided for custom applications
   Caps lock for upper case only alpha characters
   Utilizes a 2376 (40 pin) encoder read only memory chip

- Outputs directly compatible with TTL/DTL or MOS logic arrays

  Easy Interfacing with a 16-pin dip or 18-pin edge connector

# JE610 .... \$79.95

62-Key Keyboard only . . \$34.95

#### REGULATED POWER SUPPLY 5V-1 AMP JE205 ADAPTER BOARD

# **JE200**

# POWER SUPPLY







- \*PC Board construction
  Provides a solld 1 amp
  © 5 volts
  \*Can supply up to ±5V,
  ±9V and ±12V with
  JE205 Adapter
- Includes components

hardware & instruction JE200 \$14.95 •Size: 31/2" x5" x2"H



- Adapts to JE200 -±5V, ±9V and ±12V ·DC/DC converter w

+5V input •Toriodal hi-speed \*Toriodal hi-speed switching XMFR \*Short circ. protection \*PC Brd. construction \*Piggy-back to JE200 board \*Size: 3%"x2"x9/16"h

PHONE

ORDERS

WELCOME

\$12.95 JE205 Spec Sheets - 25¢ 1980 Catalog Available - Send 41¢ stamp

# \$10.00 Min. Order — U.S. Funds Only Calif. Residents Add 6% Sales Tax Postage — Add 5% plus \$1 Insurance (If desired)

MM FREE 1980 CATALOG

(415) 592-8097

MAIL ORDER ELECTRONICS - WORLDWIDE 1021 HOWARD AVENUE, SAN CARLOS, CA 94070 ADVERTISED PRICES GOOD THRU DECEMBER

ELECTRONICS

CIRCLE NO. 35 ON FREE INFORMATION CARD

# The Incredible

# Pennywhistle 103' \$139.95 Kit Only



The Pennywhistie 103 is capable of recording data to and from audio tape without fact speed requirements for the recorder and it is able to communicate directly we another modern and terminal for telephone. "In mimming," and communications addition, it is free of critical adjustments and is built with non-precision, readily available.

Data Transmission Method	Frequency-Shift Keying, full-duplex (half-duplex selectable)
Masimum Data Rele	300 Baud
Data Format	. Asynchronous Serial (return to mark level required
	between each character!
Receive Channel Frequencies .	,2025 Hz for space, 2225 Hz for mark,
Transmit Channel Frequencies	. Switch selectable Low (normal) = 1070 space, 1270 mark, High = 025 space, 2225 mark
Receive Sansitivity	46 dbm accoustically coupled
Transmit Level	15 dbm nominal Adjustable from -6 dbm to -20 dbm
Receive Frequency Tolerance	Frequency reference automatically adjusts to allow for operation between 1800 Hz and 2400 Hz
Digital Data Interface	.EIA RS-232C or 20 mA current loop (receiver is obtoisolated and non-polar)
Power Requirements	.120 VAC, single phase, 10 Watts
Physical .	.4II components mount on a single 5" by 9" printed circuit board. All components included
Requires a VOM Audio Oscillato	r. Frequency Counter and/or Oscilloscope to align

# **TRS-80** 16K Conversion Kit

Expand your 4K TRS-80 System to 16K.
Kit comes complete with:

\*8 each UPD416-1 (16K Dynamic Rams ) 250NS

\*\*Documentation for conversion \$75.00 TRS-16K





- .025" square posts
   Built-in cut off
   Includes 50 ft. wire stripping or stitting

	4414.0	
Part No.	Color	Price
JW-1-B	Blue	\$14.95
JW-1-W	White	14.95
JW-1-Y	Yellow	14.95
JW-1-R	Red	14.95

# JUST WRAP Replacement Wire

1	Pert No.	Color	Price
ł	R-JW-B	Blue 50 ft. roll	\$2.98
ı	R-JW-W	White 50 ft. roll	2.98
İ	R-JW-Y	Yellow 50 ft. roll	2.98
ı	Pert No. R-JW-B R-JW-W R-JW-Y R-JW-R	Red 50 ft. roll	2.98

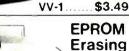
JUST WRAP" Unwrap Tool \$3.49



JUST WRAP Tool •50 ft. es.: blue, white, red. yellow wire •Unwrapping Tool

\$24,95 JWK-6





**EPROM Erasing** Lamp

\$69.95

Erases 2708, 2716, 1702A, 5203Q, 5204Q, etc.
 Erases up to 4 chips within 20 minutes.
 Maintains constant exposure distance of one inch
 Special conductive foam liner eliminates static build-up

Built-in safety lock to prevent UV exposure

Compact — only 7-5/8" x 2-7/8" x 2"

Complete with holding tray for 4 chips

UVS-11E........ CASSETTE CONTROLLER **IDEAL FOR TRS 80** 

Plugijack interface to any emputer system requiring emote control of cassette

functions."

The CC100 controls cassette motor functions, monitors tape location with This Internal speaker and requires no power. Eliminates the plugging and unplugging of cables during computer loading operation from cassette.



LEDS:

# WE'RE BACK WITH OUR WORLD FAMOUS INFLATION FIGHTIN'

# ONE CENTE



LEDS:

YOUR CHOICE 5 tor \$1.29

Type
MICRO TOPHAT RED
MICRO SINGLE PIN RED
MICRO YELLOW
JUMBO RED
JUMBO TAPER RED
MICRO RED

LEDS:



# HY - GAIN BANDIT MIKES


Only Take one hand command of your mobile or base rig with Hy-Gain's One Arm Bandit Mike. ON/OFF, VOLUME. SQUELCH, CHANNEL SELECTOR. SPEAKER, and DIGITAL DISPLAY are all conveniently located where your fingers do the talking Comes with 6 ft. multi conductor, color-coded, coiled cashe, isaparatel for easy integration into any type of rig Size 445" x 2½" x 1½". Wt. 9 oz. No. 92CUS886 \$14.99 2 FOR \$15



so you gain? Boards have Heatsinked 9 Watt Amp Chip. RF and Mod Transistors, and Motorola MC series PLL May be used for 10 meter conversion. Sec continuing series. "CB to 10" in 73 magazine." The parts alone make it an offer you can't refuse. Wt. 9 oz. Cat. No. 92005554.









ULTRASONIC TRANSDUCER \$3.98 \$3.99

is and Receives! 1" ard RCA type phono diameter, %" deep, with standard jack. Wt 2 oz. Cet. No. 92CU5375

# FANTASTIC? YOU BET IT IS! LOOK WHAT YOU GET FOR 1¢ MORE!

1.4.ASCR OPTO COUPLER, hype H11C3, mini dip, (#3780)
3.11NE CORDS, 6 11. 18 gauge, 2 cond. white w/plug, (#3787)
3.11NE CORDS, 6 11. 18 gauge, 2 cond. white w/plug, (#3787)
3.11NE CORDS, 6 11. 18 gauge, 2 cond. white w/plug, (#3787)
3.11NE CORDS, 6 11. 18 gauge, 2 cond. white w/plug, (#3787)
3.11NE CORDS, 6 11. 18 gauge, 2 cond. white w/plug, (#3787)
4.64-ELSTHUL APRICTORS, used for hams, R. Uff. creat/poi/A1
4.64-ELSTHUL APRICTORS, 100%, assif d values and voltages, (#5900)
4.64-ELSTHUL APRICTORS, 100%, assif d values and voltages, (#5900)
4.05-EMI-CON SUPRISE, geners, rectifiers, transistors, etc. U-test, (#2226)
6.5-STABISTORS, axial, for regulators & computers, U-test, (#3140)
4.05-EMI-CON SUPRISE, geners, rectifiers, transistors, etc. U-test, (#2226)
6.5-STABISTORS, axial, for regulators & computers, U-test, (#3140)
4.05-EMI-CON SUPRISE, geners, rectifiers, transistors, etc. U-test, (#2226)
6.6-ONG LEAD DISCS, 100% prime, marked capacitors, (#5899)
6.6-ONG LEAD DISCS, 100% prime, marked capacitors, (#5899)
6.6-MINI TRANSFORMERS, saif doulputs, interstage & audio, 1" sq. (#2225)
1.1-TV/AUDIO SHIPLED CABLE, 2 cond. 15 ft. w/RCA phone plugs, (#3812)
1.2-GE 3W AUDIO AMP, 19pc PA-263 I Cchip, mono, et 1522
1.1-MERCURY TILT SWITCH, N. C. rated 24VDC & 05A w/leads, (#5686)
6.POWER TAB STRACS, 100% prime, 100V, TO-220, (#5904)
2-WATCH ICD's, 3) digit, asst, types, size: 1" x 1"y', lappro.) (#5066)
1.4-TV INTERLOCK JACKS for TV/power mt. ctr, solder tab terms, (#35519)
1.4-MOS FETS, 3N128, by Estrichild & RCA, TO-18, some duals, (#1666)
1.4-MOS FETS, 3N128, by Estrichild & RCA, TO-18, some duals, (#1666)
1.4-MOS FETS, 3N128, by Estrichild & RCA, TO-18, some duals, (#1666)
1.4-PMOTO ELECTRIC DARILINGTON TRANSISTORS, 2N5777, (#3276)
6-O-MICR DARICTORS, tubular, assif volt. to 1 mt. axial leads (\*9.4864)
1.5-NE-2 LAMPS, moon red. for 110VAC, less resistor, (#1435)
1.5-NE-2 LAMPS, moon red. for 110VAC, less resistor, (#1435)
1.5-NE-2 LAMPS, moon red. for 110VAC, less resistor, (#1435)
1.5-NE-2 LAMPS, moon red. for 110V 

4 for 1.30 • 2 for 1.30 • 120 for 1.30 • 12 for 1.30 • 12 for 1.30 • 12 for 1.30 • 120 for 1.30 • 120 for 1.30 • 120 for 1.30 • 12 for 1.30 • 130 for 1.30 •

# FOREIGN AND CANADIAN POSTAGE CANADIANS ADD \$5.00 (U. S. Funds) FOREIGN ADD \$10.00 EXCESS WILL BE RETURNED

accept



# 'SKINNY-TRIMS **POTENTIOMETERS**

ER 92CU3866 AND VALUE
Type-63
SINGLE TURN FLAT 10 100 1K 5K 25K 20 200 2K 10K 50K 50 500 2.5K 20K 100K



HOW TO **ORDER** 



01940 Terms: Add Postage Phone: (617) 245-3828 Retail: 16-18 Del Carmine Si MINIMUM ORDER: \$8 Wakefield, MA \*\*\*\*\*\*\*\*\*\*\*\*\*\*\*\*\*\*\*

# rd Generation 5-1

We're expanding the options for professional level S-100 systems by using the experience we've acquired in the past, mixing in the best technology offered by the present, and building products for the future . . . products that meet, and often exceed, the demands of a new wave of S-100 users. When you move up to S-100, move up to the CompuPro™ line from Godbout Elec

# **NEW!** HIGH-PERFORMANCE S-100 MOTHERBOARDS

19 slot: \$174 unkit, \$214 assm 12 slot: \$129 unkit. \$169 assm 6 slot: \$89 unkit, \$129 assm

(Unkits have edge connectors and termination resistors pre-soldered in place for easy assembly.)

These 3rd generation motherboards are shielded, terminated, and designed to work with the latest 5 and 10 MHz CPUs coming on line. Fits in Godbout, Vector, IMSAI, TEI, and similar enclosures. These high quality products are a welcome addition to any system — or the start of a great one.

# 2S "Interfacer" S-100 I/O board \$189 unkit, \$249 assm. \$324 CSC\*

Dual serial port with 2 full duplex parallel ports for RS-232 handshake. Crystal timebase, Baud rates to 19.2 KBaud selectable for each port, much more. This no excuses serial board does things the others only dream

# **NEW!** 3P + S "Interfacer II" S-100 I/O board \$189 unkit, \$249 assm, \$324 CSC\*

Incorporates 1 channel of serial I/O (with **all** the features of a port from the 2S "Interfacer"), along with 3 full duplex parallel ports with attention/enable/strobe bits for each parallel port and individual interrupts. The versatility of each port contributes to a very versatile, and extremely flexible, I/O board.

# **NEW!** Memory Manager \$59 kit, \$85 assm, \$100 CSC\*

Add bank select and extended addressing to older S-100 machines — boost memory capacity beyond 64K, up to 1/2 megabyte! Use our new extended addressing memories, or retrofit existing memories that have phar tom or extra qualifier lines,

SEND FOR OUR HOT-OFF-THE-PRESSES CATALOGUE

# ... AND DON'T FORGET **OUR MEMORIES!**

All our memory boards are fully static, are zip along with 5 MHz systems, include a 1 year warranty, and are available in 3 different configurations. Here are just some selections from our roster of 14 Econorams

Name	Buss & notes	Unkit	Assm	csc*
8K Econoram II A	S-100	\$149	\$179	\$239
32K Econoram X	S-100	S529	S649	S789
24K Econoram XII	S-100 (1)	<b>S329</b>	S419	S519
16K Econoram XIV	S-100 (2)	S289	S349	\$448
16K Econoram XV-16	Heath H8 (3)	\$329	S395	n/a
32K Econoram XV-32	Heath H8 (3)	\$599	\$729	n/a
	• '			

- Notes
  (1) Bank select board 2 independent banks addressable on
- 8K boundaries
  (2) Extended addressing (24 address lines)
- (3) Bank select option for implementing memory systems
- greater than 64K CSC boards are qualified under our high-reliability Certified System component program (200 hour burn-in, replace-ment in event of failure within 1 year of invoice date)
- Econoram is a trademark of Godbout Electronics.

# lt's **time** for a holiday special...

The MA1003 is a superior clock module, with built-in timebase, that needs no introduction. Put it in our case (designed specifically for this module), and you've got a real winner. The price? \$19.95 for both clock and case - while they last.

# 0 GODBOUT ELECTRONICS Bldg. 725, Oakland Airport, CA 94614

TERMS: Cal res add tax. Allow 5% for shipping, excess refunded. VISA "Mastercharge" call our 24 hour order desk at (415) 562-0636. COD OK with street address for UPS. Prices good through cover month of magazine.

**SEASON'S GREETINGS!** 

CIRCLE NO. 28 ON FREE INFORMATION CARD



For more information on advertised products, equipment tested, etc., circle appropriate number on postpaid Free Information Card.



### **ELECTRIFY YOUR BIKE!**

PEDALPOWER exciting new bike drive tames tough hills. Be independent. Shop when you want. Fits all Bikes, Adult Trikes, Installs in minutes. Thousands sold. Recharges overnite. Travels 100 miles for a dime.

MONEY BACK GUARANTEE.

Call toll free 800-257-7955\* Or send today for

FREE ILLUSTRATED PEDALPOWER BOOKLET Plus free information on complete line of Electric Cars. Electric Bikes and Trikes.

> General Engines Co. 5559 Mantua Blvd. Sewell, N.J. 08080

\*In N.J. Alaska, or HI Call Collect: (609) 468-0270 DEALER INQUIRIES INVITED

CIRCLE NO. 27 ON FREE INFORMATION CARD



HEWLETT



#### ALL AT GREAT PRICES!

rders to DEPT

49 95 39 95 (14 95 Ea module) 89 95

WE WILL BEAT OR MEET ANY COMPETITOR'S PRICE ON MOST ITEMS IF HE HAS MERCHANDISE ON HAND outs shipped in original factory cartons with accessories according to manufacturers specifications (CALL TOLL FREE (800) 8540523 (outside CA) or 1714) 549 7373 (within CA) Visa MasterCharge, money arder, Pers check I2 Wiks to clear). COD accepted Min S4 95 for shipping in USA All interchandings subject to availability. Price good with this ad for limited time only. Send mail

WRITE OR CALL FOR FREE CATALOG

# טוווטטוועט ווט

3211 South Harbor Blvd., Santa Ana, CA 92704 6 Stores in California - CALL

(714) 549-7373 (800) 854-0523 CIRCLE NO. 17 ON FREE INFORMATION CARD

FEL. (617) 388-4705

# **Operation Assist**

If you need information on outdated or rare equipment—a schematic parts list, etc.—another reader might be able to assist. Simply send a postcard to Operation Assist. Popular Electronics. I Park Ave. New York NY 10016. For those who can nelp readers, please respond frectly to them. They if appreciate it (Only those items regar ting equipment not available from normal sources are published.)

Sylvania model 800D camera. Need repair manual or any information. Dennis Polito, 2411 Lincoln Ave., Belmont, CA 94002

U.S. Signat Corps, R:100/URR. Need manual. Farnsworth Radio model EK-083 changer C:193. Need schematic. Precision Apparatus Co., model 10-12 tube tester. Need schematic and tube charts. Rex Berry, 1912 Winding Ridge Terrace. Knoxville, TN 37922.

Conar model 250 oscilloscope. Need manual, schematic and probe. Eric Isotalo, 1066 McCoy, Walleo Lake, MI 48088.

Dumont Labs type 208-B cathode-ray oscillograph. Need manual and schematic. David Ormand. 8124 Springfield Village Dr., Springfield, VA 22152.

Akai X-500VT tape recorder or Roberts 1000XVT tape recorder. Need service manuals. Andre Preiean. Box 52783, OCS, Lafayette, LA 70505

Accurate Instrument Co., model 257 tube tester. Need operation manual and booklet of switch settings. John F. Browning, 39-C First St., Worcester, MA 01602.

Krohn-Hite model 430-A audio oscillator. Need instruction manual, schematic or any available information. J. Dunlap, 325 N. Ridgeland Ave., Oak Park, IL 60302.

Hickok, model 4956 volt-ohmmeter. Need schematic and service manual. Lester Harlow W6PSD, 5034 Mt. Gaywas Dr., San Diego. CA 92117.

Lavoie model LA260 scope with D-60 dual trace plug-in. Manual needed. J.C. Corliss, 2445 Vista Drive, Upland, CA 91786.

Hallicrafters model SP44 panadaptor. Need schematic. Robin Krause, 136-69th St., Guttenberg, NJ 07093.

Webcor model 2150 stereo tape deck. Need schematic and Service instructions. H.J. Ammeraal, Jr., 710 Forest Ave., New Port Richey, FL 33552

Marconiphone model T26A radio Need schematic and other data. Edward H. Joseph. 20701 Reef Lane. Huntington Beach, CA 92646.

Hickock model 870 dynamic beta transistor tester. Need instruction manual and updated test data sheets. S.H. Heffner, 1269 Lititz Pike, Lancaster, PA 17601.

Philco model 37-602 radio. Need schematic. Paco model G-30 rf signal generator. Need schematic and operating manual. Henry M. Cantor. 21 Friendly Court. Babylon. NY 11702.

H.H. Scott model 399 transformer. Need information on how to rebuild unit. Steve VamPelt. 370 E. Brookdale Dr., Merced, CA 95340.

Ampex model FR-1100 tape deck, Need service manual, schematic and parts list, Bill Stottlemver, Box A, Trezevant, TN 38258.

Fisher 450T stereo receiver. Need schematic and commercial cross-reference for transistors, James Stanionis, 12 Edgemont, Presque Isle, ME 04769.

Slytron model 405 oscilloscope Need schematic. T. Million. Box 3215. Centerling. MI 48015.

Atwater Kent model 33 radio. Need schematic. Earl Larsen. 7530 1st Ave. S., Richfield, MN 55423

Zenith model 6-G-601M "Wavemagnet" AM radio and Hallicrafters model S-240 SW radio Need alignment and schematics. Charles T. Huth. 146 Schonhardt St., Tiffin, OH 44883.

Amphenol model 855 CRT commander tester and rejuvenator and **B & K** model 850 color analyst. Need operating manuals, schematics, and any information available. Pace McDonald, III, 503 Crockett Rd., Palestine, TX 75801.

Jeol model C-60 1970 spectrometer. Need schematic, operation manual and parts list. J. Simon, Box 123, Midwood Station, Brooklyn, NY 11250.

Clare-Pender I.D. #97564 keyboard. Need schematic and pin hook-up connections. Jim Jamison, Rt. 6, 2304 Tucker Lane N.E., Northfort Myers, FL 33903.

Superior Instruments model TV-50 genometer and Military surplus electronic switch TS-433 B/U. Schematics and manuals needed. Ron Wiedeman. 1225 N E. 73rd. Portland. OR 97213.

Stromberg-Carlson 7 tube superheterodyne table model. Need schematic. W. Stanier, 725 Langside St., Apl. #8, Winnipeg, Manitoba, Can. R3B 2V1.

**Eoholelle** type NG51 echo unit. Need operation manual and parts list. Paul Bissonnette, Box 1977, Innistail, Alberta, Can. TOM 1A0.

**Tektronix** model 105 square wave generator. Need schematic and recalibration procedure Douglas Davis, FAA AFS, 2150 W. 700 N., Salt Lake City, UT 84116.

#### CIRCUITS DIGITAL INTEGRATED Resistor Center STACKPOLE THIS MONTH I.C.C. INTRODUCES QUALITY ALLENBRADLEY AND STACKPOLE, TYPE RCR, MILITARY GRADE RESISTORS, WITH ESTABLISHED RELIABILITY OF ONLY 0.01% TO 0.001% FAILDRES PER THOUSAND HOURS OF OPERATION AT 50% RATED WAITTAGE! THESE HOT MOLDED CARBON COMPOSITION RESISTORS OFFER UNIFORM DIMENSIONS DUE TO EXCLUSIVE MOLDING PROCESS AND ARE RECOGNIZED AS THE MOST RELIABLE OF ALL ELECTRONIC COMPONENTS. Price Per Euch 10°, ¼ Or ¼ Watt Resistor. 4xxx S0.06 Price Per Each 5%, ¼ Or ½ Watt Resistor . . . . . \$0.09 PLEASE NOTE: RESISTORS ARE SOLD IN MULTIPLES OF 5 PER VALUE ONLY. CATALOG NUMBER 1/4 WATT 1/2 WATT 0.36 74C48 0.36 74C78 0.38 74C74 0.35 74C76 0.38 74C83 0.38 74C83 0.38 74C83 0.35 74C86 0.35 74C80 0.35 74C90 0.35 74C90 0.35 74C90 0.35 74C90 0.36 74C154 0.58 74C156 0.58 74C156 0.58 74C156 0.58 74C156 0.58 74C156 0.58 74C166 0.58 74C166 14 68220 15 682 3000 2-68207 2 15507 1 7 14 15520 1 12 18507 1 14-18520 15 14 10320 2-2250 / 1 14 22520 2 12307 13 12307 14 12320 2 15307 13 12 33507 12 39507 13 39507 14 39520 1 13 43507 1 12 47507 13 47507 14 47520 1 2 22307 13 7443 7444 7445 7446 7447 2 2/307 13 27307 14-27320 15 273 13 75507 15 765 12 82507 13 82507 14 82520 15 825 2 30307 13 39307 14 39320 15 3932 13 9150; 12-10607 13 10607 13-11607 4040 4041 2 56307 13 563 1 37 4041 1.37 4042 1 08 4043 7 50 4044 1.89 4046 0.48 4048 0.59 4049 0.59 4050 07 14-56320 1 12 12607 13 17607 14 12620 15 1263 33107 12 18602 74LS193 0 97 74S298 74LS194 0 87 74S280 74LS196 0 85 74S280 74LS197 0.85 74S300 74LS271 1 90 74S305 74LS253 0 99 74S310 74LS257 0 74 74S312 74LS258 0.74 74S316 12-22607 24/10/13 4710 7 14 42 120 15 47 74LSxx 24607 - 15 /80s-27607 14 27620 15 27620 7 14-12420 2.22602 2 19407 13 2-33607 6810 14 68120 19 2 15407 2.39607 14-39620 15-396 VOLUME DISCOUNT SCHEDULE STANDARD SHIPPING CHARGES. 2-47607 2 22407 13 2 56607 14 56620 15 2 27407 11 07 14-82**6**20 15-82**6**3 2.10707 13 -17407 INTERNATIONAL COMPONENTS CORPORATION 14 33220 15 382 15 362 2 68 107 13-6H40 / 14-68-120 15-68-2 7-58:107 13-90% 13-75407 2-82407 13-82407 14-82420 15-824 13-91407 13-91407 14-10520 15-105 15-118 12-15707 13 P. O. BOX 1837 14 47220 15 4 2-22707(13 22707 14 22720 15-2272 COLUMBIA, MO 65205 PHONE: (314) 474-9485

# **Popular Electronics**

	ADV	ERTISE	RS IN	DEX		
REA SER	DER VICE NO.	ADVE	RTISER	P	AGE 1	١٥.
3 4 6 7 8 9 2	Aaron-Gar Active Elec Adva Elec Amelect, I American Anciona C AP Produc Audio-Tec	ctronics : tronics . Inc Antenna Corporations	Sales Co	rp		03 .80 .88 . 4 17
10 11 12	B & K Pre Beckman Bullet Ele	cision, Dy Instrume ctronics	ynascan nts, Inc.	Corp.		.81 6 .82
14 1 15	Camelot E Chandler's Chaney El Cleveland Electronic Communi Communi Computer Computiq Continent Custom C	s lectronics Institute s, Inc cations E cations T Compon ue	of lectroni echnolo ents	.42, 43 cs	3, 44, oup 1	8 .92 2 .17 .62
22 23 24 59 21	DAK Indu Delta Elec Digi-Key ( Digital Re Discwashe DSI Instru	Corp	orp			.01 .04 .70 .46
25 26	Exidy, Ind					
	Fidelity E Fordham					
	General E Godbout					
5 29 30	Heath Co. Hewlett P Hickock E	ackard .			.Cove	er 3
31 32 33 61	Illinois At Interface Internatio Internatio	nal Comp	onents	Corp.	1	12
34 35	J & R Mu Jameco E JS & A Na	sic World lectronics ational Sa	ies Gro	 up	 106, 1	.86 .07 1
39 36 37 38 63	Maxell Co	rp. of An rketing puter Ma o Mart	nerica rt			.87 .69 .96
40 41 42	National I Netronics Netronics NRI Scho	_ocksmitl R & D L R & D L ols	ning Suitd td	oply C	o1  5, 26,	.00 .65 .93
43	Ohio Scie OK Machi OK Machi Olson Ele	ine & Tod ine & Tod	of Corp.			.67 .49
49	PAIA Elec PAL "Fire Percom D Poly Paks	ata Comp	any, In	c		.50
51	Quest Ele	ctronics			1	02
64	Radio Sha Regency (	nck Electronic	5		.59,1 36,	.05 37
54	Sabtronic Sams, How Schober C Self Resea Sharper In Shure Bro Sony Studer-Re Symmetri	Organ Con arch mage, The theis,	p			.80 .95 .23 .12 19
55 56 58	Tab Book Technics I Texas Wh	by Panasc	nic		 .Cove	r 2
68 69	Wersi Elec Weston In	tionics , strument	5			.84 .13

# PLANNING TO

Let us know 8 weeks in advance so that you won't miss a single issue of POPULAR ELECTRONICS.

Attach old label where indicated and print new address in space provided. Also include your mailing label whenever you write concerning your subscription. It helps us serve

Write to: P.O. Box 2774. Boulder, CO 80322 giving the following information

Change address only Extend my subscription

# **ENTER NEW SUBSCRIPTION**

- 1 year \$13.00 Allow 30-60 days for delivery.
- Payment enclosed (1 extra BONUS issue)
- ☐ Bill me later

AFFIX OLD LABEL If you have no label handy, print OLD address here. please print City NEW ADDRESS HERE 0393 please print Address. State -Zin. Additional postage on foreign orders, add \$3 a year for Canada, \$5 a year for all other countries outside the U.S. and its possessions Cash only on foreign orders, payable in U.S. currency

# BEARFINDER RADAR DETECTOR



Reg. 339

- Sensitivity Control •Lighter Plug
   Detects Stationary & Moving Radar
   For 12 Volt Systems•Easy mount/dismount
- '•Śhpg. Wt 2 lbs (Prohibited in some States)

# **RECORDING TAPES**



TA-907



Pkg. \$ of 3

# **FULL RANGE** SPEAKER SYSTEM



SP-638

Mar-Proof Walnut Vinyl Finish Over Particle Board Complete With 9 Hook-Up Cable W/ RCA Pin Plug 1774 x 10 x 4%"

•8 Ohms •17 lbs.



31/2" PIEZO ELECTIC SUPER TWEETER

> Reg. 799 SP-403

Maximum driving voltage of 35V RMS continuously. 20 watts. 31/2x21/4". Wt. 2 lbs.

# AM TRANSISTOR RADIO



XM-857

Pocket Type ◆All Are in Need of Repairs
 Great for Parts Bargain ◆Styles May Vary
 No Instructions or Schematic ◆Wt. 1 lb.

# 6 x 9" 5.5 OZ. MAGNET **HEAVY-DUTY SPEAKER** Reg. 688 SP-626

•4-8 Ohms •Dust Cover •For Auto, Van, RV and Home Use •Wt. 3 lbs.

**PARTS BARGAIN** 20 lb. SURPRISE KIT



·You Could Find Capacitors, Motors, Resistors, Parts & Hardware Needed By Hobbyists

NA NA	ME	60 S. Forge St. A	AMON, ONO	
AD.	DRESS			
CIT	Υ			
ST.	ATE		ZIP	
S1 01	y Stk =	Description	Price Ea	Total
CI	ARCE CARE	ORDERS OVER 12	5	
CALL	EDEE	-ROO-221-2	194 Tax Postage	
	1111	BALABO/418/4		
OHIO	DECLINENTS	CALL 1-216-535-18	Total	

CIRCLE NO. 46 ON FREE INFORMATION CARD

# Electronics

REGULAR CLASSIFIED: COMMERCIAL RATE: For firms or individuals offering commercial products or services, \$2.75 per word. Minimum order \$41.25. EX-PAND-AD\* CLASSIFIED RATE: \$4.10 per word. Minimum order \$61.50. Frequency discount: 5% for 6 months; 10% for 12 months paid in advance. PERSONAL RATE: For individuals with a personal item to buy or sell, \$1.60 per word. No minimum! DISPLAY CLASSIFIED: 1" by 1 column (2-1/4" wide), \$330. 2" by 1 column. \$660.00.3" by 1 column, \$990.00. Advertiser to supply film positives. For frequency rates, please inquire. GENERAL INFORMATION: Ad copy must be typewritten or clearly printed. Payment must accompany copy except when ads are to be billed on credit cards — American Express, Diners Club, Master Charge, VISA (supply expiration date) — or when ads are placed by accredited advertising agencies. First word in all ads set in caps. All copy subject to publisher's approval. All advertisers using Post Office Boxes in their addresses MUST supply publisher with permanent address and telephone number before ad can be run. Advertisements will not be published which advertise or promote the use of devices for the surreptitious interception of communications. Ads are not acknowledged. They will appear in first issue to go to press after closing date. Closing Date: 1st of the 2nd month preceding cover date (for example, March issue closes January 1st). Send order and remittance to Classified Advertising, POPULAR ELECTRONICS, One Park Avenue, New York, N.Y. 10016. For inquiries, contact Linda Lemberg at (212) 725-7686.

#### FOR SALE

FREE! Bargain Catalog - I.C. s, LED's, readouts, fiber optics calculators parts & kits, semiconductors, parts. Poly Paks. Box 942PE. Lynnfield. Mass. 01940.

GOVERNMENT and industrial surplus receivers, transmitters snooperscopes, electronic parts. Picture Catalog 25 cents. Meshna, Nahant, Mass, 01908.

LOWEST Prices Electronic Parts. Confidential Catalog Free KNAPP, 4750 96th St N., St. Petersburg, FL 33708.

ELECTRONIC PARTS, semiconductors, kits. FREE FLYER Large catalog \$1.00 deposit BIGELOW ELECTRONICS Bluffton, Ohio 45817.

RADIO — T.V. Tubes — 36 cents each. Send for free catalog. Cornell. 4213 University, San Diego. Calif. 92105.

AMATEUR SCIENTISTS, Electronics Experimenters, Science Fair Students . . . Construction plans — Complete. including drawings, schematics, parts list with prices and sources . . . Robot Man — Psychedelic shows — Lasers — Emotion Lie Detector — Touch Tone Dial — Quadraphonic Adapter — Transistorized Ignition — Burglar Alarm — Sound Meter . . . over 60 items. Send \$1.00 (no stamps) for complete catalog. Technical Writers Group. Box 5994. University Station, Raleigh, N.C. 27650.

SOUND SYNTHESIZER KITS - Surf \$16.95. Wind \$16.95. Wind Chimes \$22.95, Musical Accessories, many more, Catalog free. PAIA Electronics. Box J14359. Oklahoma City. OK

HEAR POLICE FIRE Dispatchers! Catalog shows exclusive directories of "confidential" channels, scanners. Send postage stamp. Communications, Box 56-PE. Commack, N.Y.

TELETYPE EQUIPMENT: Copy Military. Press, Weather. Amateur, Commercial Transmissions, Catalog \$1,00. WEATHER MAP RECORDERS: Copy Satellite Photographs. National-Local Weather Maps. Learn How! \$1.00. Atlantic Sales, 3730 Nautilus Ave., Brooklyn, NY 11224, Phone. (212) 372-0349

WHOLESALE C.B., Scanners, Antennas, Catalog 25 cents Crystals: Special cut. \$4.95. Monitor \$3.95. Send make, model, frequency, G. Enterprises, Box 461P, Clearfield, UT 84015.

BUILD AND SAVE TELEPHONES. TELEVISION. DETEC-TIVE. BROADCAST Electronics. We sell construction plans with an Engineering Service. Speakerphones, Answering Machines, Carphones, Phonevision, Dialers, Color TV Converters. VTR. Games. \$25 TV Camera, Electron Microscope. Special Effects Generator, Time Base Corrector, Chroma Key. Engineering Courses in Telephone. Integrated Circuits. Detective Electronics, PLUS MUCH MORE, NEW Super Hobby Catalog PLUS year's subscription to Electronic News Letter. \$1.00. Don Britton Enterprises. 6200 Wilshire Blvd., Los Angeles, Calif. 90048.

NAME BRAND Test Equipment. Up to 50% discount. Free catalog. Salen Electronics. Box 82. Skokie, Illinois 60077

NAME BRAND TEST EQUIPMENT at discount prices, 72 page catalogue free. Write: Dept. PE, North American Electronics. 1468 West 25th Street. Cleveland. OH 44113.

UNSCRAMBLE CODED MESSAGES from Police, Fire and Medical Channels. Same day service. Satisfaction guaranteed. Don Nobles Electronics. Inc., Rt. 7. Box 610, Hot Springs. Arkansas 71901. (501) 623-6027

UNSCRAMBLERS FOR any scanner. Several models available. Free literature. Capri Electronics, 8753T Windom. St. Louis, MO 63114.

CB RADIOS, VHF-UHF Scanners, Crystal, Antennas, Radar Detectors. Wholesale. Southland. Box 3591. Baytown. TX 77520

UNSCRAMBLER KIT. Tunes all scramble frequencies, may be built-in most scanners. 2-3 4 x 2-1 4 X 1 2 \$19 95. Factory Box 445, Bentonville, Ark. 72712. (501) 273-5340.

built Code-Breaker, \$29.95, Free Catalog; KRYSTAL KITS,

SpeakerGu<sup>1</sup>

The absolute latest in advanced speaker technology Wave Aperature 

Drivers, the Patented
Nestrovic Woofer System, raw

Nestrovic Wooter system, raw speaker components selected for their excellence. Horns, crossovers, subwooters, wooters, midranges, horn and dome tweeters. Over 30 in all. Build your own speaker system and we'll provide top quality speakers and design information. Send for FREE 48 page color catalog from the largest most experienced speaker kit manufacturer in the world. DON'T DELAY. Write today



POLICE FIRE SCANNERS, crystals, antennas CBs, Radar Detectors. HPR. Box 19224. Denver. CO 80219.

PRINTED CIRCUIT supplies, chemicals, tools, artwork, plating solutions. Major credit cards. Catalog \$1,00, refundable CIRCOLEX, Box 198, Marcy, NY 13403

BECONDITIONED TEST FOUIPMENT \$1.00 for catalog WALTER'S TEST EQUIPMENT, 2697 Nickel, San Pablo, CA

NEGATIVE ION GENERATORS AND ACCESSORIES, (Kits). Fascinating details—\$1.00. Golden Enterprises, Box 1282-PE. Glendale, Arizona 85311.

# Telephone Listening Device

8

\$18.95

Record telephone conversations in your office or home. Connects between any cassette or tape recorder and your telephone or telephone LINE Starts automatically when phone is answered Records both sides of phone conversation Stops recorder when phone is hung up This device is not an answering service

# Super Powerful Wireless Mic

10 times more powerful than other mics Transmits up to ¼ mile to any FM radio Easy to assemble kit 15V battery (not incl.)

Call (305) 725-1000 or send \$18.95 + \$1.00 shipping per them to USI Corp. P.O. Box PE-2052, Melbourne, FL 32901, COD's accept. For catalog of transmitters, voice scramblers and other specialty items, enclose \$2 00 to USI Corp

PRINTED CIRCUIT BOARDS, your artwork, 45¢ sq. in. single sided, 60¢ sq. in. double sided. Mail your order now, or send for free details. Digitronics. P.O. Box 2494, Toledo, OH 43606.

AUDIO NOISE REDUCTION KIT - 318 SILENCER for tapes, records, FM. Free brochure. LOGICAL SYS-TEMS, 3314 'H' St., Vancouver, Washington 98663.

LATEST AND BEST in electronic components, books and supplies. Write for big free catalogue. TRI-TEK, 7808 N 27 Ave., Phoenix, AZ 85021.

BARGAINS GALORE! Monthly swap sheet for radio collectors, hams, experimenters, etc. Send long SASE for sample. Electronics Trader, Box 2377, Argus, CA 93562. FREE SAMPLE of optical fiber if you send for our catalog of fiber optic and electronic supplies. FIBERTRONICS. Box 322. Primos, PA 19018



Supersharp Reception-Color Like Never Before

Get over 50 channels of television directly from the satellite! HBO, Showtime, the

Superstations, and sports from around the world!

Works Anywhere!

Buy complete or build and save. Our book tells everything! Send \$7.95 today or call our 24 hr. C.O.D. Hotline! (305) 869-4283

SPACECOAST RESEARCH P.O. Box 442, Dept. H, Altamonte Springs, FL 32701



Dial Telephone "SUPER BUY"

Save us the labor costs of cleaning and Save us the labor costs of cleaning and polishing and save \$555 cm standard dai telephones. Work on any commercial system. Complete. (no parts missing.) in good working order. Your choice of desk or wall models. These are take-outs from commercial service. (not toys.). Instructions furnished.

Wall Model #315 WPE Desk Mode: #115 PE 



ECTROMICS ECTRICAL ALARM SISTEMS FINONIS
BINGCULARS GEAR MOTORS WINCKES SURVEYING INSTRU
CENTRATORS COMPRESSORS HIDRAUKICS FORKET TOOLS FORKER PLANTS CHRIMICAL SPRATING TARPAULINS MANY Surplus Center Box 82209-PE Lincoln, No. 68501

LOW, LOW Component Prices! Ask for free flyer. Write: EEP. 11 Revere Place, Tappan, NY 10983.

NEW ELECTRONIC PARTS. Continuously stocked Stamp brings catalog. Daytapro Electronics. 3029 N. Wilshire Ln. Arlington Hts., IL 60004.

ELECTRONICS COMPLETED KITS. No wiring. FM mic. VU meter. Touch control switch programmable music block. Wheel fortune game, etc. Save up to 50%. Write for free catalog today. Postcard will do. Superfronics Inc., 39 Bowery. Box 88, New York, NY 10002.

SATELITE TELEVISION - MOVIES, SPORTS, etc. Build or buy earth station. Send \$3.00 for information. Satellite T.V., Box 140, Oxford, NY 13830.

TEST EQUIPMENT AND INSTRUMENTATION at factory direct prices. FREE literature, Dealer inquiries invited. Woodland, Box 735, Mansfield, MA 02048.

B&K Test Equipment 18% discount. Free catalog. Free Shipping. Spacetron-AC, 948 Prospect. Elmhurst, IL 60126.

MEASURE CAPACITORS DIGITALLY to ± 1% with your counter using our Capacitance-to-Period Converter, \$16.95 Free Brochure, Hall Engineering, Dept. PE, PO Box 506, Mar tinsville, NJ 08836

HOW TO BUILD CROSSOVERS. Design and construction book, \$5.00 Book of tables showing component valves for 2590 discreet impedance-frequency points, 6 dB oct \$8.00, 12 dB-oct \$8.00, Mesalab. 3942 Mesa Ave., Sarasota. FL 33583.

NEW CATALOG of low cost electronic parts. Send for FREE copy. ALL ELECTRONICS CORP., Dept. F. 905 S. Vermont Ave , Los Angeles, CA 90006

FIX CB RADIOS for yourself, friends or profit. Complete manual now \$10.95 from A.P. SYSTEMS, P.O. Box 488 PE, Milford, PA 18337. (717) 686-5900

POLICE SCANNERS AT WHOLESALE PRICES: From one of the nation's largest scanner dealers. Over 25 models at up to 35% below list Bearcat 250, \$269.95 Bearcat 220, \$289.95. Bearcat 300. \$379.95. Regency M 100. \$229.95. Free catalogue VISA Mastercharge accepted Phone (415) 573-1624. SAME DAY SHIPPING. Scanners Unlimited. 1326 El Camino Real. Belmont. CA 94002

SCANNER CRYSTALS PPD \$2.99. Lifetime warranty. VISA, Master Charge, phone orders welcome (315) 788-8790, 24 Hrs. Dealer inquiries welcome. Ham Shack Electronics, 7080 Bradley St., Watertown, NY





\*\*AI FOR BEGINNERS SWL S AND AMATEURS CONNECTS TO YOUR RECE VER SPEAKE - IT! CHI CHARACTER BEA (1) INDIA HAVE S2493 KIT SIEGO 95 NEWD HETK OR MOMEY ORDER USE YOUR VISA OR MASTER CHARG-ADD \$350 FOR SHPP MG

# Microcraft P.O. Box 513 PE. Thiensyllie, Wisconsin 53082

GIANT-SCREEN TV. Projection system kit includes lens, plans, instructions, \$16.00. Guaranteed, ADP Enterprises, Box AW-2. Brisbane, CA 94005

RF POWER TRANSISTORS — MRF 455A — \$17.95, MRF 454A — \$24.95.2N5591 — \$8 90.2N6084 — \$14.50. more TV. audio, radio. VTR transistors, IC s. diodes. SG 613 - \$5.90. STK 013 — \$8.40. AN 239 — \$4.90. more Send for free catalog. B & D Enterprizes. P.O. Box 32, Mt. Jewett, PA16740. (814) 837-6820. 24 hours.

STUDIO II CONVERSION TO MICROCOMPUTER — Plans \$5.00. Kits available. Aresco. Box 1142, Columbia. MD21044

PAYROLL in tiny basic, calculates deductions, needs 2K, peek & poke. \$3.95. R. Berrick Engineering. Box 81065. Pittsburgh. PA 15217

PARTS AT LESS THAN WHOLESALE. Send \$1.00 to Komponent Kits, Box 5095, Neffsville, PA 17601 for sample pack and price list of over 800 Digital RF and Electronic Hardware

BUY DIRECT! TV semiconductors, parts, chemicals at distrib utor's cost. Free catalog. MIDWEST SEMICONDUCTOR. Dept. P. 4411 W. North Ave. Milwaukee. WI 53208

AMAZING No-Touch Light Switch A wave of your hand activates lights. lamps. radio. appliances etc. Free brochure. DMD Scientific, Box 6251-F, Flint, MI 48508.

ANTIGRAVITY PROPULSION DEVICE! Free brochure. RDA Box 873, Concord, NC 28081

# PLANS AND KITS

# AMAZING ELECTRONIC PRODUCTS N

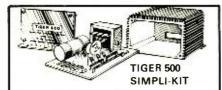
LASERS SUPER POWERED. RIFLE PISTOL POCNET SEE IN OARK PYRO TECHNICAL, DE BUGGING UNCRAMBLERS GIANT TESTA STUMMAND TV DISRUPTER - REMEY PRODUCING, SCIENTIFIC ELETERION, ELECTRIPTING CHEMICAL, ULTRASONIC, CB, AERO AUTO AND MECH DEVICES, HUNDREDS MORE ALL NEW PLUS INFO UNILTO PARTS SERVICE

INFORMATION unlimited CATALOG \$1 Dept. £8, Box 716, Amherst, NH 0303

FREE KIT Catalog contains Test and Experimenter's Equipment. Dage Scientific Instruments, Box 1054P, Livermore, CA 94550.

PRINTED CIRCUIT Boards from sketch or artwork. Kit projects. Free details. DANOCINTHS Inc., Box 261, Westland MI

ELECTRONICS KITS: For information, send self addressed stamped envelope. GI Kits, Box 2329, Garland, TX 75041



## FOR THE DO-IT-YOURSELFER NOW! a high quality CD ELECTRONIC

IGNITION SYSTEM in kit form.

Contains all components and solder to build complete Solid-State Electronic CD Ignition System for your car. Assembly requires less than 3 hours.

- Increases MPG 15%
- · Eliminates 4 or 5 tune-ups Increases horsepower 15% • Instant starting, any
- Plugs and Points last 50 000 miles
- weather

  Dual system switch

Fits only 12 volt neg. ground Only \$26.95 postpaid

# Tri-Star Corporation P.O. Box 1727 Grand Junction, Colorado 81501

TV-OSCILLOSCOPE CONVERTER externally adapts TV into audio frequency oscilloscope. Info. \$1.00, Plans \$7.50, with P.C. \$15.00, complete kit \$60.00, Evoluctionics, Box 855-N. San Rafael, CA 94902.

HI FI STEREO AMPLIFIER. Construct your own. complete pc mounts and instructions. Info \$1.00. Otech, P.O. Box 1245.Des Plaines, IL 60018

ELECTRONICS KITS including wireless microphones. alarms, clocks, sound effects, etc. Brochure, Electrokit, Box 568, Milford, Mass 01757,

DOLBY DECODER now assembled for \$100 Also Kit encode decode. Reviews. PD INTEGREX. Box 747. Havertown, PA 19083

PROJECTION TV KITI Ready to assemble REAL walnut finish. 4.4 screen, projector kit...\$599. Master Charge and VISA accepted. For Catalogue send 50c to: VIDEO PROJECTION. P.O. Box 158, Lake Zurich, III. 60047

NR-2 ADAPTIVE NOISE FILTER KIT as featured in Radio Electronics August. September issues. Reduces audio noise 12db! Works with all program sources: tape or FM broadcast. Even works with Dolby systems. \$69.95. Free information Dealer inquiries invited. Mastercharge VISA. Advanced Audio Systems, Dept. NR-2, P.O. Box 24, Los Altos, CA 94022, (408) 377-7148

YOUR TRS-80 controls any AC appliance. Build expandable interface for less than \$12.00. Complete plans only \$4.95. KRAUSE & VANGELDER. Box 6204, Newport News. VA 23606

MAKE YOUR AUTOMOBILE SELF-START AUTOMATICAL LY for heating, cooling, defrosting, etc. before you enter. Low cost common components, \$5.00, M O and SASE brings plans immediately! Jack Curran, 59 Adlai Circle, S.I., NY 10312

UNUSUAL SCIENTIFIC CREATIONS. Catalog \$1.00. Robotics — Ultra-high powered lasers — High voltage equipment — Chemicals — etc.!!! Advanced Research Scientific, P.O. Box 19041, Detroit, MI 48219

ZENER DIODE DESIGN KIT. Includes new programmable Zener diode, 5 pamphlets of schematics and information, \$2.75 plus 75c postage W. Babcock, Collamer Road, East Syracuse, NY 13057

NEW — PLANS TO BUILD UNSCRAMBLER. Totally integrated circuit design based on available IC's. Includes instructions, drawings, schematics, and parts list, \$3.95. Unscrambler, P.O. Box 7577. Huntington, West Virginia 25777.

# **ALARMS**

## Burglar · Fire Protection Protect Your Life, Home, Business, Auto, etc. FIRE Our catalog shows how Install your alorm systems and devices and save \$555 We offer FREE write-in engineering service FREE CATALOG Lowest Prices on Reliable, High-Burdex Security Co. Box 82802-PE Lincoln, Ne. 68501

QUALITY BURGLAR-FIRE ALARM EQUIPMENT at discount prices. Free Catalog! Steffens. Box 624L, Cranford, N.J.

## **TELEPHONES & PARTS**

TELEPHONES UNLIMITED. EQUIPMENT SUPPLIES. ALL TYPES, REGULAR, KEYED, MODULAR, FREE CATALOG, Call now toll free, (800) 824-7888. In California (800) 852-7777. Alaska-Hawaii (800) 824-7919. Ask for operator 738.

#### **HIGH FIDELITY**

DIAMOND NEEDLES and Stereo Cartridges at Discount prices for Shure, Pickering, Stanton, Empire, Grado Audio Technica. Osawa. Satin and ADC. Send for free catalog LYLE CARTRIDGES. Dept. P. Box 69. Kensington Station. Brooklyn. New York 11218. Toll Free 800-221-0906 9AM -8PM except Sunday.

# WANTED

GOLD, Silver, Platinum, Mercury, Tantalum wanted, Highest prices paid by refinery. Ores assayed. Free circular. Mercury Terminal. Norwood, MA 02062

#### TURES

RADIO & T.V. Tubes - 36 cents each. Send for free Catalog. Cornell, 4213 University, San Diego, Calif. 92105

TUBES: "Oldies", Latest Supplies, components, schematics. Catalog Free (stamp appreciated) Steinmetz. 7519-PE Maplewood. Hammond. Ind 46324.

TUBES-RECEIVING, Industrial and Semiconductors Factory Boxed. Free price sheet including TV. Radio and audio parts list. Transleteronic. Inc., 1365-39th St., Brooklyn, New York 11218. Telephone: (212) 633-2800 Toll free: 800-221-5802 RADIO AND TV TUBES 1938 to 1978 \$1.00 ea. PRELLER TV. Augusta. AR 72006. (501) 347-2281.

#### **GOVERNMENT SURPLUS**

MANUALS for Govt Surplus radios, test sets, scopes, List 50 cents (coin). Books. 7218 Roanne Drive, Washington, D.C.

JEEPS-\$59.30"- CARS-\$33.50"-450.000 ITEMS"-GOVERNMENT SURPLUS!! — Most COMPREHENSIVE DI-RECTORY AVAILABLE tells how, where to buy!' — YOUR AREA — \$2.00!! — MONEYBACK GUARANTEE!! — Government Information Services", Department GE-110, Box 99249. San Francisco. California 94109

GOVERNMENT SURPLUS Buy your Area. How. where. Send \$2.00. SURPLUS HEADQUARTERS BUILDING. Box 30177-PE. Washington. D.C. 20014

GOVERNMENT SURPLUS DIRECTORY Buy 500.000 items (including Jeeps) . . low as 2c on dollar! Mostcomplete information available — \$2.00 (guaranteed) Surplus Disposal. Box 19107-HL, Washington, DC 20036.

SURPLUS Government Property. Bookiet tells how, where, Moneyback Guarantee. \$1.00 ADP Enterprises. Box AW-7. Brisbane, CA 94005.

## **PERSONALS**

MAKE FRIENDS WORLDWIDE through international correspondence, illustrated brochure free, Hermes-Verlag, Box 110660 Z. D-1000 Berlin 11, W. Germany.

MAILORDER SUCCESS<sup>1</sup> Interested<sup>2</sup> Free expose. TWP-V. Box 6226, Toledo, Ohio 43614

LOFTINESS MUSIC? Connoisseur s recommendations--\$2 Box 5600. Jax. Fl 32207.

# INSTRUCTION

UNIVERSITY DEGREES BY MAIL! Bachelors Masters, Ph.D's. Free revealing details. Counseling, Box 317-PE12, Tustin, California 92680.

LEARN WHILE ASLEEP! HYPNOTIZE! Astonishing details. strange catalog free! Autosuggestion. Box 24-ZD. Olympia. Washington 98507

INTENSIVE 5 week course for Broadcast Engineers. FCC First Class license. Student rooms at the school. Radio Engineering Inc. 61 N. Pineapple Ave., Sarasota, FL 33577.

**DECEMBER 1979** 115 RADIO BROADCASTING: Become DJ. engineer Start your own station — investment experience unnecessary! Receive free equipment, records. Free details Broadcasting, Box 130-A12, Paradise, CA 95969.

LEARN ELECTRONIC ORGAN SERVICING at home Completely revised course covers latest models including digital. LSI's, synthesizers, etc. NILES BRYANT SCHOOL, PO Box 20153. Sacramento. CA 95820

COLLEGE DEGREES BY MAIL! No classes Fast. Economical. Accredited. FREE Revealing details. Success. Box 131511-R12. Columbus. Ohio 43213

FIX CB RADIOS for yourself, friends or profit. Complete manual now \$10.95 from A.P. SYSTEMS, Box 488P, Milford,PA 18337, (717) 686-5900



UNIVERSITY DEGREES, correspondence or residence. Accredited. St. John's Univ., P.O. Box 3721 New Orleans. LA 70177, Catalog \$1. Not a diploma mill.

BEGINNERSI Learn to Design and Trouble Shoot Electronic Circuits. New Book Tells How Send \$7.95 to Chapel Company, Department PE-12, 3724 Colonial Ave., Erie, PA 16506

#### FOR INVENTORS

PATENT AND DEVELOP Your invention. Registered Patent Agent and Licensed Professional Engineer. Send for FREE PATENT INFORMATION every inventor should have Richard L. Miller. P.E.. 3612 Woolworth Building. New York, NY 10007. (212) 267-5252.

# INVENTIONS WANTED

FREE CONSULTATION . NO IDEA TOO SMALL

Disclosure protection. Cash or royallies from manufacturers seeking new ideas. For free information on how to protect your ideas.

Call or Write.

# American Inventors Corp.

59 Interstate Dr. Dept PE
West Springfield, MA 01089 (413) 737-5376
A Fee Based Service Company

NEW! Patenting Your Invention Yourself! \$29.95. Money-back Guarantee! Registered Patent Attorney. 7400 Benjamin Franklin Sta., Washington, DC 20044.

### **BUSINESS OPPORTUNITIES**

I MADE \$40.000.00 Year by Mailorder<sup>1</sup> Helped others make money! Details 25c. Torrey. Box 318-NN, Ypsilanti. Michigan 48197.

FREE CATALOGS. Repair air conditioning, refrigeration. Tools, supplies, full instructions, Doolin, 2016 Canton, Dallas, Texas, 75201

NEW LUXURY CAR WITHOUT COST! Free Report Codex-ZZ. Box 6073. Toledo. Ohio 43614. (419) 865-5657.

MECHANICALLY INCLINED individuals desiring ownership of Small Electronics Manufacturing Business — without investment. Write: BUSINESSES. 92-K2 Brighton 11th. Brooklyn. New York 11235.

MILLIONS in Mail<sup>11</sup> Free Secrets. Transworld-17. Box 6226. Toledo, OH 43614.

# MECHANICALLY INCLINED INDIVIDUALS

Assemble electronic devices in your home. Investment, knowledge, or experience not neces sary. Get started in spare time. Above average profits. \$300 - \$600/Wk possible. Sales handled by others. Write for free details.

# ELECTRONIC DEVELOPMENT LAB Drawar 1560 PE, Pinellas Park, FL 33565.

EARN EXTRA MONEY — Homeworkers Needed Stuffing Envelopes¹ Free Defails. Write: Jadeway, Box 186-ZD, Gaines. MI 48436

ERASE DEBTS with little-known law — create wealth!! Details FREE — Blueprints, No. EE12. Box 900, Bronx. NY 10471.

SPARE TIME fortune in Vinyl Repair. Huge demand creates exceptional profits. Two small \$20 jobs earn you \$1.000 a month. We supply everything. Details free. VIP. 2012 Montrose. Chicago, IL 61618.

BORROW\$25.000 OVERNIGHT. Any purpose. Keep indefnitely! Free Report! Success Research. Box 29263-GL. Indianapolis. Indiana 46229.

BIG MONEY! Interested? Free disclosure, Febre-V. Box 6073. Toledo. Ohio 43614. (419) 865-5657.

EARN \$750 1000 STUFFING ENVELOPES WEEKLY<sup>1</sup> Rush stamped, return envelope, - 25c, ASHCO, Box 4394-PE12, Corpus Christi, TX 78408.

BECOME A SEMICONDUCTOR DISTRIBUTOR. FULL OR PART TIME Here is a rare opportunity to engage yourself with one of America's leading suppliers of original JAPANESE SEMICONDUCTORS and EXACT REPLACEMENT PARTS. Sell directly to retail outlets, repair shops service technicians and manufacturers. Complete product line, backed up by a 40 million dollar inventory, priced to sell up to 50°s lower than the leading replacement line. All product guaranteed. No investment required. Live wires only! Write to: New-Tone Electronics International. P.O. Box 1739. Bloomfield. NJ 07003

# **EMPLOYMENT OPPORTUNITIES**

ELECTRONICS AVIONICS EMPLOYMENT OPPORTUNITIES. Report on jobs now open. Details FREE Aviation Employment Information Service. Box 240E. Northport. New York 11768.

ELECTRONIC FIELD SERVICE — Nationwide positions. Employer pays fees (312) 398-5535 Field Service Search. PO Box 544, Arlington Hts., IL 60004.

#### DO-IT-YOURSELF

AUDIO ANALOG SYNTHESIS. Plans, parts, kits, etc, for the most exciting sound projects ever. Get on our mailing list, send 25c to: CFR Associates Inc., Newton, N H 03858

#### **REAL ESTATE**

BIG.. FREE ... SPRING CATALOG¹ Over 2.600 topvalues coast to coast!! UNITED FARM AGENCY. 612-EP. West 47th. Kansas City. MO 64112.

# **MICROCOMPUTERS**

TRS-80 MICRO COMPUTERS by Radio Shack\* at 15% discount! Also have software for business systems. Micro Management Systems. Downtown Shopping Center. Plaza. Cairo. GA 31728. (912) 377-7120.

### **RUBBER STAMPS**

RUBBER STAMPS, BUSINESS CARDS. Many new products. Catalog. Jackson s, E-100, Brownsville Rd . Mt. Vernon. III. 62864.

### **HYPNOTISM**

FREE Hypnotism. Self-Hypnosis. Sleep Learning Catalog Drawer H400. Ruidoso. New Mexico 88345.

### **BOOKS AND MAGAZINES**

FREE book prophet Elijah coming before Christ. Wonderful bible evidence. MEGIDDO Mission. Dept 64, 481 Thurston Rd., Rochester, N.Y. 14619.

POPULAR ELECTRONICS INDEXES For 1977 now available. Prepared in cooperation with the Editors of PE. this index contains hundreds of references to product tests, construction projects, circuit tips and theory and is an essential companion to your magazine collection. 1977 Edition. \$1.50 per copy. All editions from 1972 onward still available at the same price. Add \$.25 per order for postage and handling. \$.50 per copy, foreign orders, INDEX, 6195 Deer Path, Manassas.

CB TECHNICIANS — now available — SSB Engineering Practice Manual, Most comprehensive book on how to modify and expand any CB radio for maximum performance and range. Includes the newest PLL radios. Free fact sheet or send \$14.95. SSB Publications. Box 960. Hyannis, MA 02601.

ELECTRONIC MUSIC and home recording in Polyphony magazine. Advanced applications, interviews, projects, computer music Sample \$1.50. Subscription (6 issues), \$8.00 US \$10.00 foreign. POLYPHONY, Box P20305, Okla, City, OK 73156.

MARINE ELECTRONICS AND WIRING An encyclopedia of boating electronics. \$3 95 + 50c handling. OMAR. 177-F Riverside. Newport Beach. CA 92663.

### MOTION PICTURE/VIDEO FILMS

YOUR DOLLARS GO FURTHER this Xmas with Sportlite Films! Compare these prices: Columbia Pictures travel subjects. 'Wonders of Africa' & Wonderful Israel . ea. 200 . Std 8 B&W, only \$2,45 per reel Canadian American friendship special: NHL Stanley Cup playoff films for 1970. 71 & 72 STD 8 Eastman color 200 , only \$3.95; B & W \$1.95 Includes 71 NHL Hilites Sam Snead Cuts (golf) Strokes, 200 Columbia release Std 8, \$1.95; S-8 \$2 75 PPD RFK--Story of his Life & Cowboy' w Jack Lemmon & Glenn Ford, 200 S-8 B & W \$6.95 ea del (list \$10.95), W. C. Fields Much Ado about Golf 16mm B & W Sd classic 400°, \$30 del. Ali Williams & Johnson Ketchel 16mm B & W Sd (10 min) Ali s 1st fight on film. \$32 95 \$1 ship. Ali vs Spinks I, biggest upset in boxing history. 4 reels full length S-8 Col Sd only \$155, for 64 min 70 Indy 500 vivid color action 200 Al Unser, Std 8, \$10.95, S-8 \$16.95 (save \$6.). Mickey Wright shows how to hit long ball & cut slice. 50 Std 8 B & W \$3.00 ea. Out of space special. Apollo XV Ride of Rover S-8 200 B & W \$4.95. Illinois residents add 5% sales tax. Exciting 64-pg Universal Cat. \$1 25: new 45-pg Columbia sports cat. \$1.25 (\$2. foreign). Marketing Films (full length Paramount Pics) flyers 50c Columbia, Universal, Sportlite. Ring Classics order forms, 40c ea. SPORTLITE FILMS, Elect-12. Box 24-500. Speedway. IN 46224

#### **MISCELLANEOUS**

MPG INCREASED¹ Bypass Pollution Devices easily. RE-VERSIBLY¹¹ Free details — Posco GEE12. 453 W. 256. NYC 10471.

NEW CAR FREE YEARLY¹ Workable secret method — free information: Supercar. Box 28101-N. St. Louis. MO 63119.

GASOLINE MILEAGE INCREASED DRAMATICALLY" Details FREE" Toll-free recording, 1-800-446-8289 anytime. Techneering, Box 12191 ZD, Norfolk, VA 23502

FREE PROMOTIONAL ALBUMS, concert tickets, stereos, etc. Information: Barry Publications, 477 82nd Street, Brooklyn, NY 11209.

### FOR THE PERFECT HUMAN BEING



1 1/8" Diameter (Chain not included) A quality piece of jewelry for the est graduate to wear as a symbol of perfection, and to recognize others who have experienced transformation.

Sterling Silver -\$22.50


14 Kt. Yellow Gold - \$90.00

(Subject to price fluctuation)

Gift Boxed, Money refunded in 10 days if not satisifed. Order from:

QUEST CREATIONS, DEPT. PEl2 P.O. BOX 100, ORANGEBURG, N.Y. 10962

New York State residents add applicable sales tax. Allow 3 weeks for delivery  $% \left( 1\right) =\left( 1\right) \left(  



#### 1980 STEREO DIRECTORY & BUYING GUIDE

All the latest information on stereo and quadra phonic systems and components for your home. A complete guide to more than 2500 products in all—with complete specifications, descriptions and

prices. PLUS bonus teature articles. A must for anyone concerned with good sound

Order from STEREO DIRECTORY, Dept. 01251 P.O. Box 278, Pratt Station, Brooklyn, NY 11205 Enclose \$3,50° (postage and handling included)

\*Residents of CA, CO, DC, FL, IL, MI MO NY STATE, and VT add applicable sales tax







The all-new line of ACE All-Circuit

Evaluators

The all-new line of County SPECIAL ONLY SPECIAL

POWERACE 103 POWERACE 101 POWERACE 102 MODEL 923103 \$124.95 923101 \$79.95 923102 \$124.95 923101 \$79.95 923102 \$124.95 9224A Priple-output power The general purpose The complete digital supply for prototyping model for prototyping prototyping lab with both linear and digital all types of circuits. FREE logic probe built circuits.

Intersil LED or LCD 31/2 DIGIT PANEL METER KITS

JILD A WORKING DPM IN 1/2 HOUR WITTERSE COMPLETE EVALUATION KITS ICL7106EV (LCD) \$29.95 ICL7107 (LED) \$24.95





\$239.00

NEW

- 1 NEW LOW

XR2206KB SINGLE 12V SUPPLY
 16V SPLIT SUPPLY

Fully Assembled

& Tested

\$17900

\$19.95 POWER SUPPLY



# FUNCTION GENERATOR KIT

KIM-1 MICROCOMPUTER



8K, 16K or 32K PET COMPUTER and receive with purchase one FREE KX-338 Micro Computer. Offer expires after first 100 orders or December 31, 1979 whichever comes first.

**KX-33B MICROCOMPUTER** 



NEW 30 MEGAHERTZ PORTABLE, DUAL TRACE MINI SCOPE - MS 235



15 MEGANE RTZ
MS-215 Dual Trace
MS-15 Single Trace \$435.00 \$318.00

41-140 Leather Case (MS 15/215 41-141 10 to 1 Probe (10 megahir in 41-180 Leather Case (MS-230)

TUCSON **CULVER CITY** 518 £ Broadwa-ucson AZ 8571 16021 881 2348 1213) 390-3595 CANADA, B.C ANCRONA 5656 Freser St SUNNYVALE 1054 F E C 2 9408 (408) 243 4121

V5W2V4 (604) 324-0707

P.O. Box 2208P, Culver City, CA 90230. California residents add 6% sales tax. Minimum Order; \$10.00. Add \$1.00 to cover postage and handling. Master Charge and PHONE ORDERS (213) 641-4064 SANTA ANA


Houston, 7 x 7709. (713) 529-3489

Sente Ana CA 92705 (714) 547 8424 (503) 254-5541 ATLANTA HOUSTON

Atlanta GA 30305 (404) 261 7100

# Personal Electronics News

- Electronic game purchases will increase 22% per annual through 1983, according to a forecast made in a "Home and Coin-Operated Electronic Games" study by Frost & Sullivan, Inc., New York City. The \$518-million market in 1978 is expected to jump to \$802 million this year and increase to \$1.4 billion within five years. The submarkets to generate the greatest growth will include programmable-games cartridges (539%), programmable-games consoles (178%), and norvideo electronic games (159%).
  - Ovideotaping from TV is legal for noncommercial use. This was the decision handed down by a judge in a ruling against Universal Studios and Walt Disney Studios in their suit against Sony Corp., maker of the Betamax recorder, to stop viewers from taping movies off the airwaves. The decision is expected to be appealed.
- A patent for a reversing 8-track cartridge has been granted to E. Rey Smith, President of KRS Magnetics, Los Altos, CA. The company's REV8 cartridge's ability to rewind is expected to set a standard in the cartridge tape market. List prices for the 45- and 90-minute REV8 cartridges are \$4.50 and \$5.00, respectively.
  - U.S. color-IV receiver production rose 3.7% during the second quarter of 1979, while imports dropped 83.9%, according to an International Trade Commission study. The bad news is that prices were also up, ranging from 3.8% to 8%, depending on screen size. Decline in imports was most pronounced in 18" and larger screen receivers.
- REACT is in the red, which may seriously curtail answering CB and traffic highway emergency services unless a nationwide appeal for funds is successful. The CB emergency organization whose income is derived from members and private contributions, is expected to fall almost 20% short of that needed to meet munimum operating expenses. Tax-deductible contributions to the nonprofit organization can be sent to: Emergency Fund, REACT International, Inc., 75 E. Wacker Dr., Chicago, IL 60601.
  - Data processing jobs skyrocket, according to a Fox-Morris Personnel Consultants study. Demand for applications programmers jumped 41% over 1978 levels, software programmers grew 35.1%, and system analysts rose 28.9%. Salaries were up, too--ranging from 5.2% to 29% higher, depending on job category. Greatest increase was in the Midwest. Entry-level scientific programmers are being offered starting salaries as high as \$19,300.
- Heath sold to Zenith Radio for \$64.5-million. A Zenith Data Systems division has been set up to market fully-assembled Heath personal computers through computer retail stores. OFMs, chain stores, as well as Heathkit Electronic Centers and Heath's mail-order catalog. Heath, operated as a wholly-owned Zenith subsidiary, will continue to sell computer and other electronic kits. Manufacturing and service will continue to be handled by Heath.



Ask for a Hewlett-Packard.

Whatever your particular calculator needs - business or science - Hewlett-Packard offers the professional's choice. There's a full range of advanced, programmable and printing calculators to choose from. Including the affordable Series E, that combines ease of use with HP quality. Series E gives you more power and features at a lower price than any comparable calculator HP has ever offered. And Series E suggested retail prices now start at just \$50\*

HP also offers a full array of accessories to go with your new HP calculator or to



CIRCLE NO. 29 ON FREE INFORMATION CARD

have. From DC Adapter/ Rechargers that work in a boat, a car or at home, to Reserve Power Pacs to Application Pacs and Solutions Books that give program solutions to thousands of problems.

So this Christmas ask for the calculator you really want. Ask for a Hewlett-Packard.

For the address of your nearest HP dealer, CALL TOLL-FREE 800-648-4711 except from Alaska or Hawaii. În Nevada, 800-992-5710. Or for more information write: Hewlett-Packard, 1000 N.E. Circle Blvd., Corvallis, OR 97330, Dept. 254M

619/19

\*Suggested retail price excluding applicable state and local taxes—Continental U.S.A., Alaska & Hawaii.